


CSS3 Animaties



Wim Vermost & Bart Meyvis
interactive multimedia Design @ Thomas MORE Mechelen





A stylized illustration of a computer monitor with a white bezel and a white stand. The screen is light blue and contains two lines of text. The top line is in black, and the bottom line is in red.

Download de start code

we.tl/7nGXmHk4ia

```
@keyframes square-to-circle {  
  0% {  
    /*Start*/  
  }  
  100% {  
    /*Finish*/  
  }  
}
```

```
@keyframes square-to-circle {  
  0% {  
    background-color: red;  
  }  
  100% {  
    background-color: orange;  
  }  
}
```

```
.rectangle{  
  
  animation-name: square-to-circle;  
  animation-iteration-count: infinite;  
  animation-duration: 1s;  
}
```

```
.rectangle{  
    animation: square-to-circle infinite 1s;  
}
```



```
.rectangle{  
  
    animation-name: square-to-circle;  
    animation-duration: 1s;  
    animation-delay: 1s;  
    animation-iteration-count: infinite;  
    animation-direction: alternate-reverse;  
}
```



```
.rectangle{  
  
    border-top-left-radius: 50%;  
    border-bottom-left-radius: 50%;  
  
    /* Hetzelfde maar korter. */  
    border-radius: 50% 0 0 50%;  
  
}
```

```
@keyframes square-to-circle {
```

```
  0% {
```

```
    border-radius:0 0 0 0;
```

```
    background-color: red;
```

```
  }
```

```
  25% {
```

```
    border-radius:50% 50% 0 0;
```

```
    background-color: green;
```

```
  }
```

```
  50%
```

```
{
```

```
  border-radius:50%;
```

```
  background-color: hotpink;
```

```
}
```

```
  75% {
```

```
    border-radius:50% 50% 0 0;
```

```
    background-color: purple;
```

```
  }
```


```
  100% {
```

```
    border-radius:0 0 0 0;
```

```
    background-color: red;
```

```
  }
```

```
}
```



CSS3 Transitions



KNOP 1



KNOP 2

Wat hebben we nodig?

- Transition op het element
- Een verandering zoals bijvoorbeeld een muis-hover


```
.button{  
    transition: 1s;  
}  
.knop1:hover {  
    /*--- Wat er moet veranderen bij een muis-hover ---*/  
}
```

KNOP 1



KNOP 2

```
.knop1:hover {  
    background: #39CA74;  
    transform: rotate(360deg);  
}
```

```
.knop2: hover {  
  /*--- Wat er moet veranderen ---*/  
}
```


KNOP 1

KNOP 2

```
.knop2:hover {  
  transform: translateY(-5px);  
  box-shadow: 0 5px 15px rgba(0,0,0,0.5);  
}
```

Problemen?
Vragen?

Probeer het zelf!





IMD - Interactive Multimedia Design

Thomas MORE Mechelen - Campus kruidtuin

- Web apps
- Smartphone applicaties
- Serverbeheer
- Websites
- Design (Logo's, posters, ..)
- En nog veel meer!

**Infodagen op zaterdag 24 juni en
woensdag 6 september**



this
is not
a gym