

1,1 mln

Total Revenue

477

Total Orders

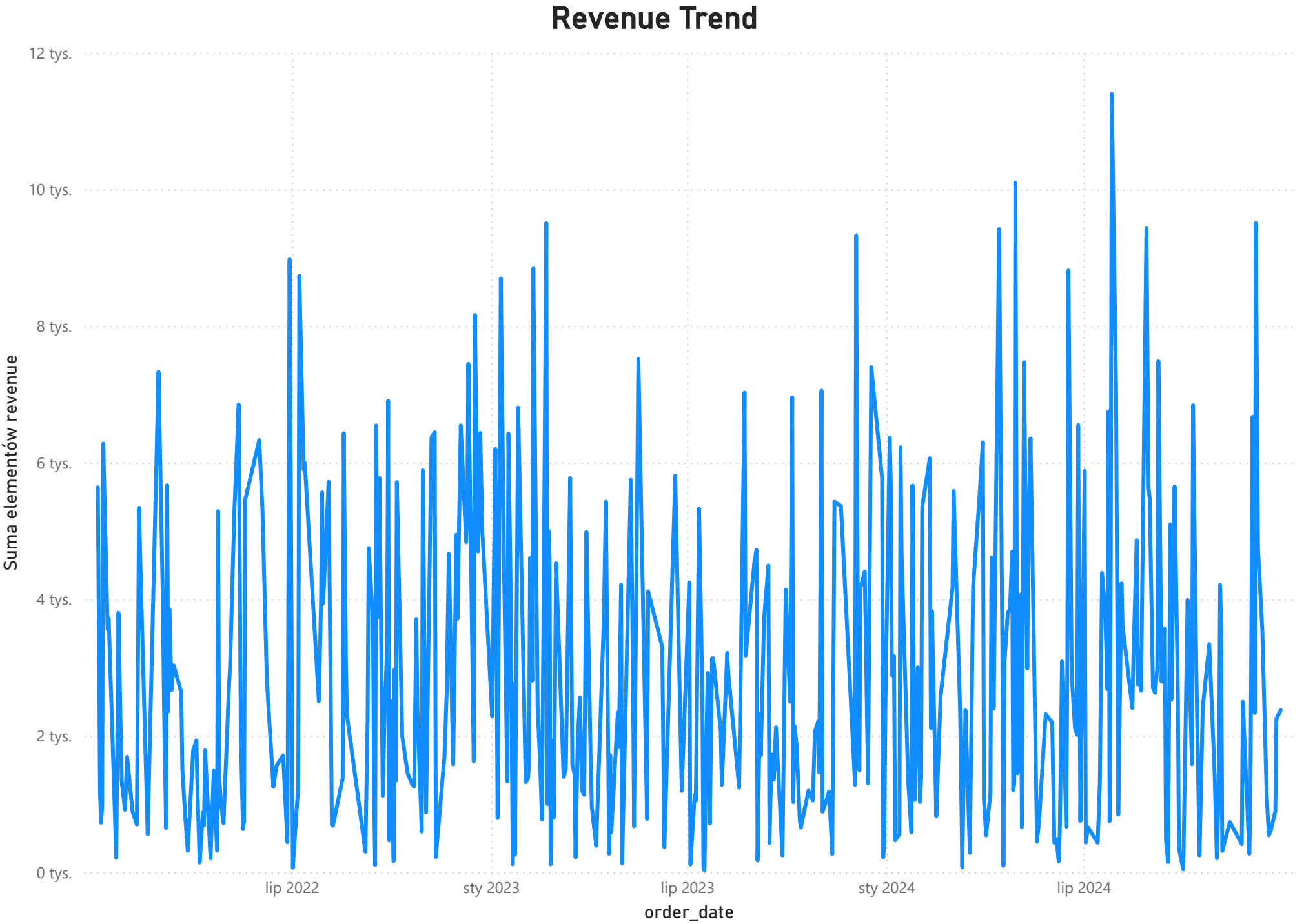
1451

Units Sold

Revenue by Date


2022-01-03

2024-12-30



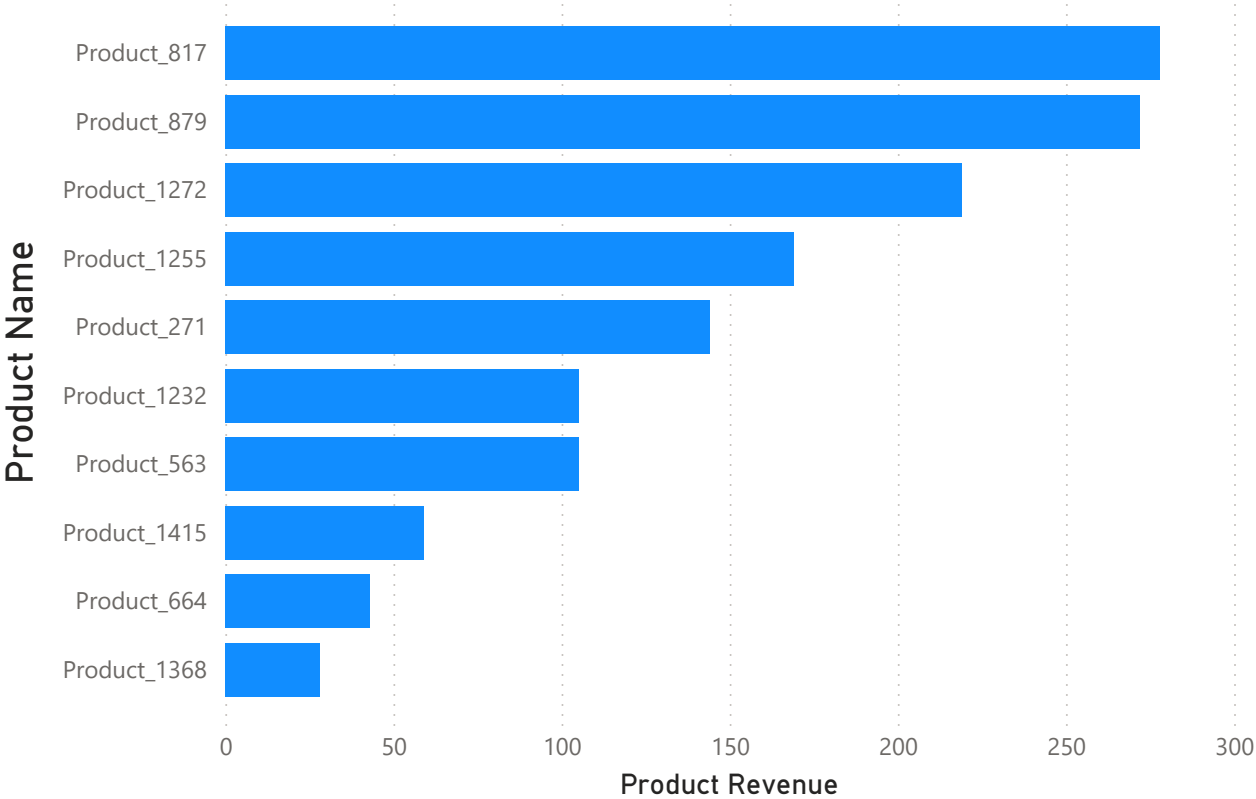
Data from: 01/03/2022 to: 30/12/2024

Revenue by Category

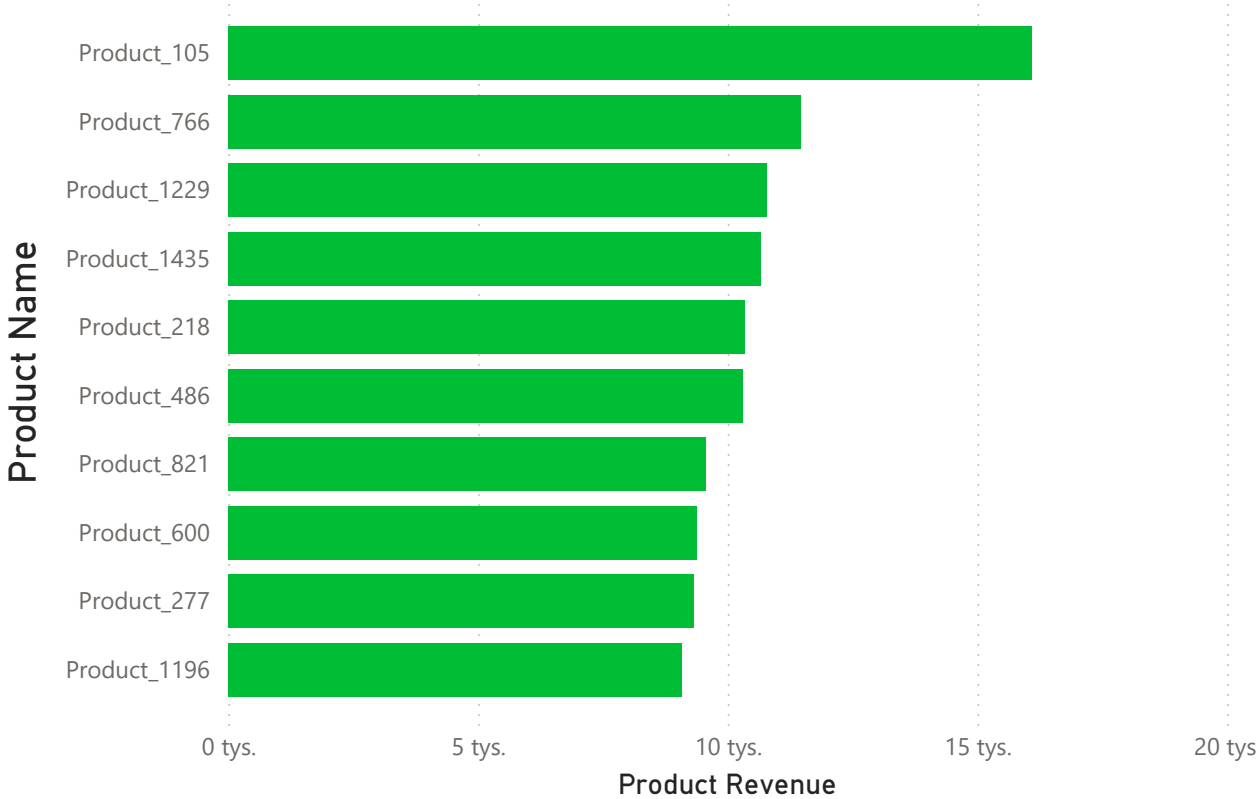


Product name	Product revenue	Share
Product_105	16090	0.5185
Product_766	11457	0.5409
Product_1229	10791	0.5613
Product_1435	10665	0.5695
Product_218	10345	0.5744
Product_486	10304	0.5759
Product_821	9559	0.5865
Product_600	9386	0.5909
Product_277	9321	0.5923
Product_1196	9087	0.5994
Suma	734812	

Bottom 20%



Top 80%



- Year, Month
- 2022
 - 2023
 - 2024

Return rate by country

Month and Year	Country	Orders count	Returns count	Return rate
wrz 2022	France	2	0	0,00
wrz 2022	Germany	2	1	0,50
wrz 2022	Poland	6	2	0,33
wrz 2022	United Kingdom	3	0	0,00
wrz 2022	Unknown	4	0	0,00
sty 2022	France	3	1	0,33
sty 2022	Germany	1	0	0,00
sty 2022	Poland	5	0	0,00
sty 2022	United Kingdom	2	0	0,00
sty 2022	Unknown	2	1	0,50
sie 2022	France	1	0	0,00
sie 2022	Germany	1	0	0,00
sie 2022	Poland	2	0	0,00
sie 2022	United Kingdom	1	0	0,00
sie 2022	Unknown	4	0	0,00
paź 2022	France	7	1	0,14
paź 2022	Germany	3	0	0,00
paź 2022	Poland	2	0	0,00
paź 2022	Unknown	2	1	0,50
Suma		149	16	0,11

