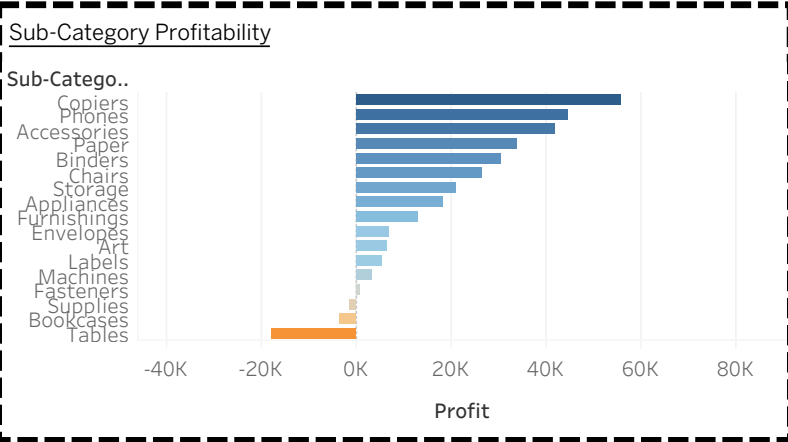
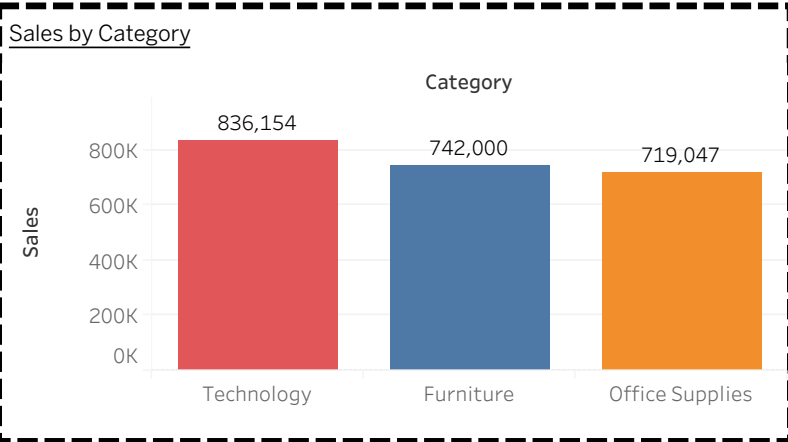
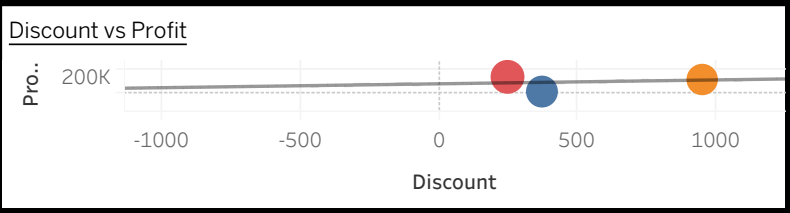
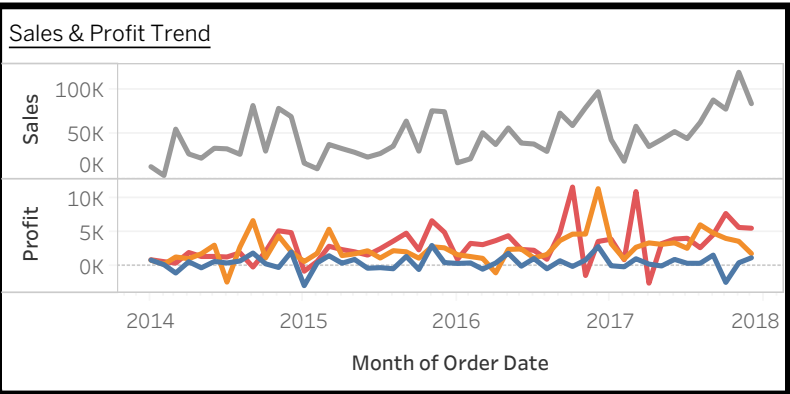


BYN SALES DASHBOARD



Year of Order Date

- ☒ 2014
- ☒ 2015
- ☒ 2016

Segment

- ☒ Consumer
- ☒ Corporate
- ☒ Home Office

Category

- ☒ Furniture
- ☒ Office Supplies
- ☒ Technology

Region

- ☒ Central
- ☒ East
- ☒ South

Category

- ☒ Furniture
- ☒ Office Supplies
- ☒ Technology

Profit

-25,729 76,381

Sales

- ☒ 719,047
- ☐ 750,000
- ☐ 800,000