

# Atliq Grands Hotels

Month

All

city

All

property\_name

All

week no

All

Revenue

₹1.71bn

Change % PM

0.00%

Average Rating

3.62

Change % PM

0.00%

% Occupancy

0.58

Change % PM

0.00%

Cancellation Rate

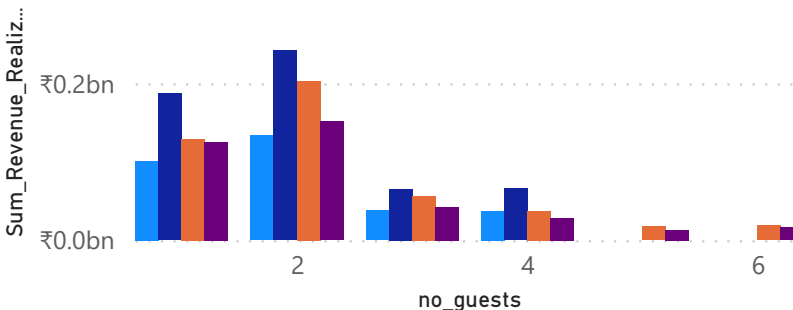
0.25

Change % PM

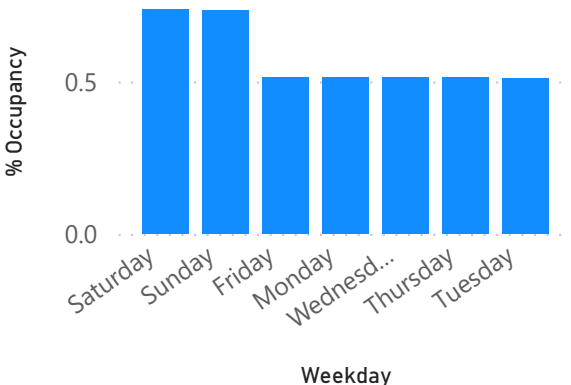
0.00%

Revenue by no of guests and room category

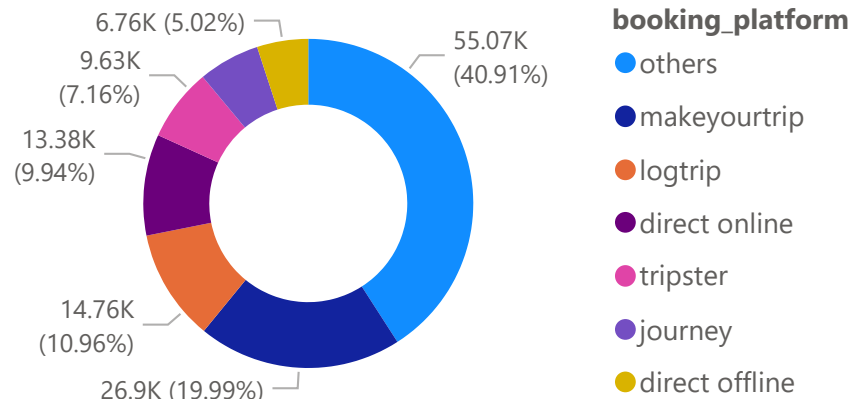
room\_category RT1 RT2 RT3 RT4



% Occupancy by Weekday

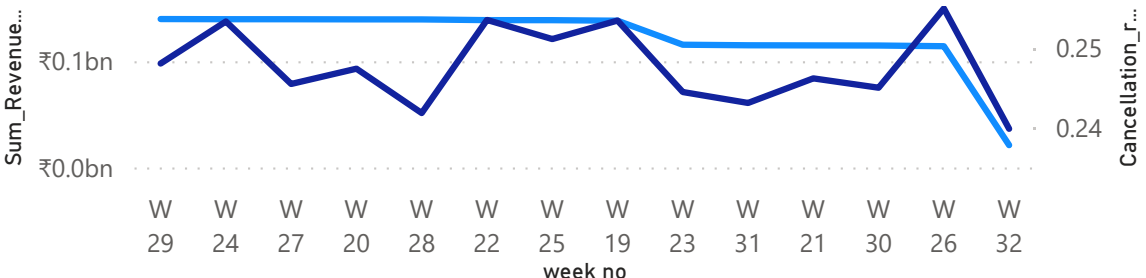


Booking Platforms



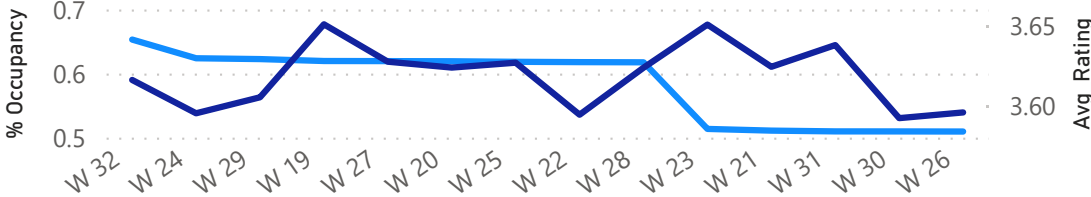
Revenue Cancellation\_rate by week nos

Sum\_Revenue\_Realized Cancellation\_rate



% Occupancy and Avg\_Rating by week no

% Occupancy Avg\_Rating



Revenue by City and Property

property\_name Atliq Bay Atliq Blu Atliq City Atliq Exotica

