

# Digital portfolio

***R. BAVYASRI***

**Astvu32132124u18011**

**B.Sc computer science**

**Muthurangam govt arts college-Thiruvalluvar university**

# MY DRAWING PORTFOLIO



"A JOURNEY THROUGH  
CREATIVITY AND ART"

# AGENDA

- 1.Portfolio design and Layout
- 2.Tools and Technologies
- 3.Problem Statement
- 4.Features and Functionality
- 5.Project Overview
- 6.Results and Screenshots
- 7.Conclusion
- 8.Github Link

# PROBLEM STATEMENT

- ❖ Artists struggle to showcase work professionally and accessibly.
- ❖ Physical sketchbooks or local exhibitions limit visibility and reach.
- ❖ Without a structured digital portfolio, presenting artworks effectively is difficult.
- ❖ Wider audience (clients, recruiters, art enthusiasts) cannot be reached.



# PROJECT OVERVIEW

- ❑ Digital drawing portfolio to showcase artworks.
- ❑ Main idea : Highlight creativity 🎨, art skills ✎, and achievements.
- ❑ Goal : 🌐 Connect with people who value art





# PROJECT OVERVIEW

## **Project contains**

---

- About Me – introduction and artistic journey
- Profile – passion, skills, specialization
- Projects – artworks collection
- Contact Me – connect and collaborate

# WHO ARE THE END USERS ?

-  **ART LOVERS & ENTHUSIASTS** – PEOPLE WHO ENJOY SEEING CREATIVE DRAWINGS.
-  **TEACHERS & STUDENTS** – USEFUL FOR LEARNING AND INSPIRATION.
-  **CLIENTS & RECRUITERS** – POTENTIAL CUSTOMERS WHO MAY HIRE FOR ART PROJECTS OR COMMISSIONS.
-  **GENERAL AUDIENCE (ONLINE VIEWERS)** – ANYONE EXPLORING MY WORK THROUGH THE PORTFOLIO.

# TOOLS AND TECHNIQUES USED

## Tools Used

- HTML, CSS, JavaScript → for creating the portfolio website
- VS Code → for coding
- GitHub → for hosting & sharing the project

## Techniques

- Applied Responsive design (works on different devices)
  - Organized sections (About Me, Profile, Projects, Contact)
  - Direct project images displayed in Projects section
  - Simple and user-friendly navigation
-



# PORTFOLIO DESIGN AND LAYOUT




## Sections Included:

- 🏠 Home / About Me – Introduction and personal details
- 📁 Projects – Images of completed works 💡
- Skills – Technical and creative strengths
- 📞 Contact – Easy way to reach out

Responsive Layout – Works smoothly on both mobile & desktop

---

# FEATURES AND FUNCTIONALITY

-  Navigation Bar – Smooth scrolling between sections
-  Project Showcase – Display projects with images/details 
- Contact Form – Allows visitors to connect easily

# RESULTS AND SCREENSHOTS

## HOMEPAGE-Before vs After

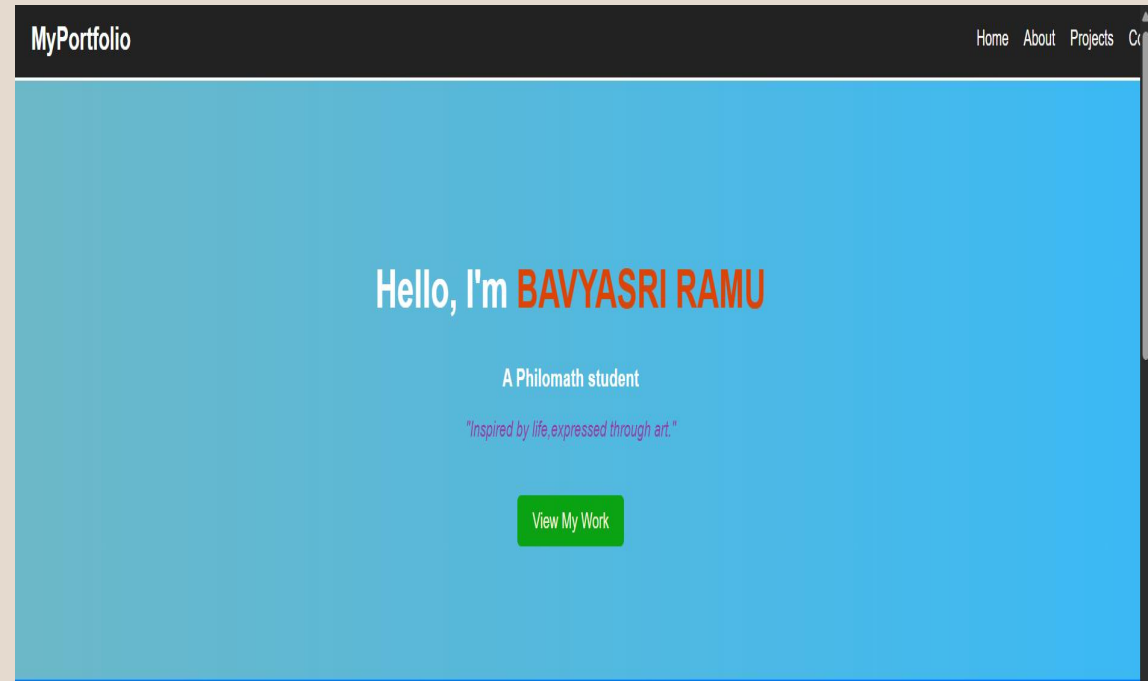
Hello, I'm **BAVYASRI RAMU**

A Philomath student

"Inspired by life,expressed through art."

[View My Work](#)

BEFORE




AFTER

# RESULTS AND SCREENSHOTS

## ABOUT ME-Before vs After

### About Me

 My Profile Picture

Hi,I'm Bavyasri ,A drawing artist.

Art has always been my passion,and i use my drawings to express creativity and emotions.I specialize in wall paintings and doodling.

Through my portfolio,i wish to showcase my journey as an artist and connected with people who appreciate creativity.

## BEFORE

### About Me



Hi,I'm Bavyasri ,A drawing artist.

Art has always been my passion,and i use my drawings to express creativity and emotions.I specialize in wall paintings and doodling.


Through my portfolio,i wish to showcase my journey as an artist and connected with people who appreciate creativity.

## AFTER

# RESULTS AND SCREENSHOTS

## PROJECTS-Before vs After

### Projects

 Portrait


### Portrait

A realistic portrait

 Wall Painting

### Wall Painting

creative mural design to add colors to walls

 Doodle Art

### Doodle Art

Fun doodles with creative expressions.

BEFORE

### Projects



### Portrait

A realistic portrait



### Wall Painting

creative mural design to add colors to walls



### Doodle Art

Fun doodles with creative expressions.

AFTER

# RESULTS AND SCREENSHOTS

## Contact Form-Before vs After

### Contact Me

BEFORE

### Contact Me

AFTER

# CONCLUSION

## HIGHLIGHTS OF MY PROJECT

- Built a personal portfolio website
- Used HTML and CSS.
- Added Home, About, Projects, and Contact pages.
- Simple and user-friendly design.

# CONCLUSION

## FINAL SUMMARY

- The project shows my skills in web development.
- Helps me present my work in a professional way.
- A useful step for personal growth and career opportunities.



# CONCLUSION

## BENEFITS TO THE SOCIETY

- Allows artists and students to share their work online.
- Easy access for recruiters, clients, and art lovers.
- Encourages others to create their own portfolios.

*Thanking you*

