

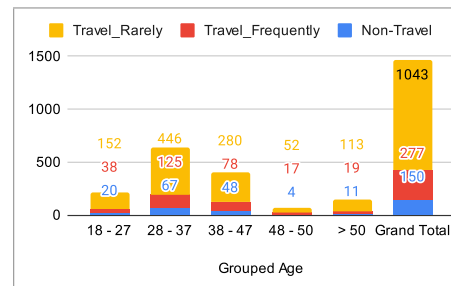
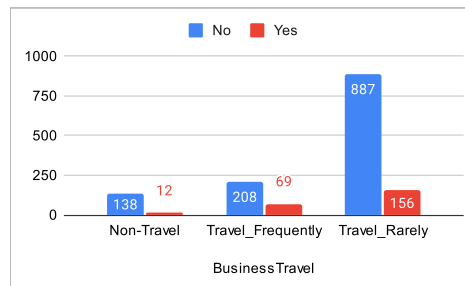
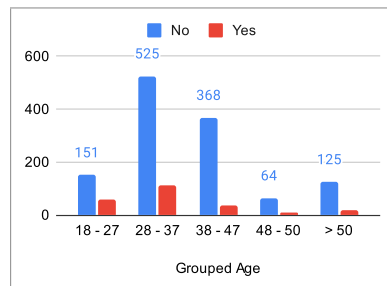
# HR ATTRITION ANALYSIS DASHBOARD

- Gender All
- Department All
- JobRole All

TOTAL EMPLOYEES  
1470

AVERAGE AGE  
37

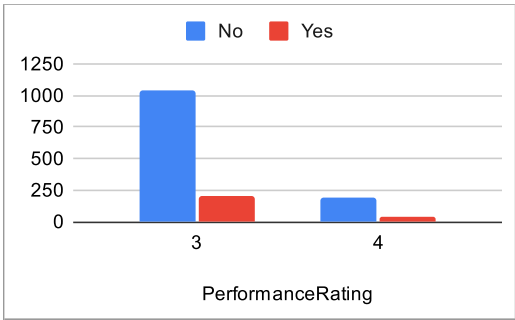
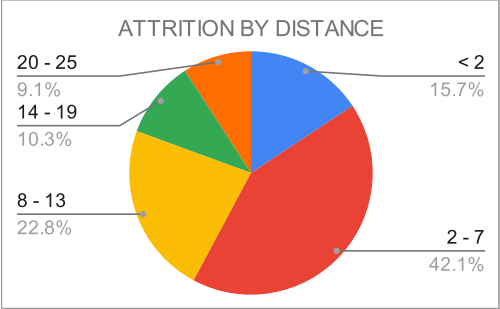
AVERAGE MONTHLY INCOME  
\$6,502.93



COUNTA of Attrit Attrition			
Grouped Age	No	Yes	
18 - 27	151	59	
28 - 37	525	113	
38 - 47	368	38	
48 - 50	64	9	
> 50	125	18	

COUNTA of Attrit Attrition			
BusinessTravel	No	Yes	
Non-Travel	138	12	
Travel_Frequently	208	69	
Travel_Rarely	887	156	

COUNTA of Attrit BusinessTravel				
Grouped Age	Non-Travel	Travel_Frequently	Travel_Rarely	Grand Total
18 - 27	20	38	152	210
28 - 37	67	125	446	638
38 - 47	48	78	280	406
48 - 50	4	17	52	73
> 50	11	19	113	143
Grand Total	150	277	1043	1470



COUNTA of Attrit Attrition				
Department	No	Yes	Grand Total	
	0		0	
Human Resources		51	12	63
Research & Development		828	133	961
Sales		354	92	446
Grand Total	0	1233	237	1470

Gender All

EducationField All

COUNTA of Attrit Attrition			
Grouped Distance	No	Yes	Grand Total
< 2	182	26	208
2 - 7	488	79	567
8 - 13	264	55	319
14 - 19	119	28	147
20 - 25	106	36	142
26 - 30	74	13	87

COUNTA of Attrit Attrition		
PerformanceRating	No	Yes
3	1044	200
4	189	37