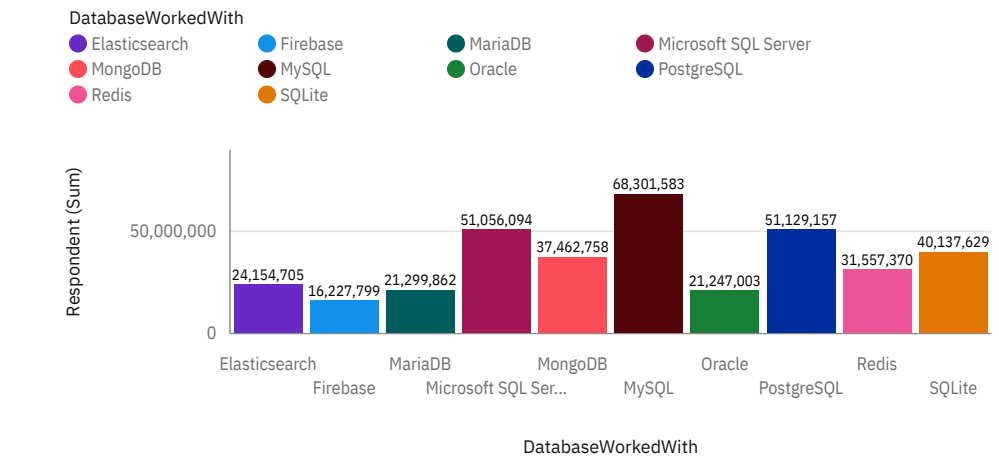
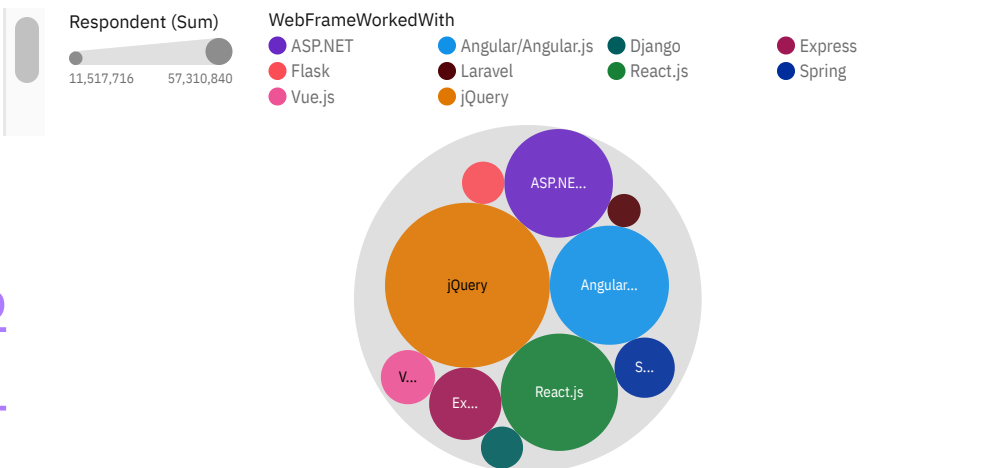


1 Top 10 Databases Worked by Respondent

2



3 Top 10 Web Frame Worked by Respondent

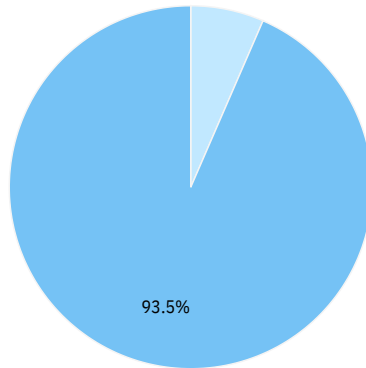


Demographics

Respondent Classified by Gender.

Gender

● Woman ● Man

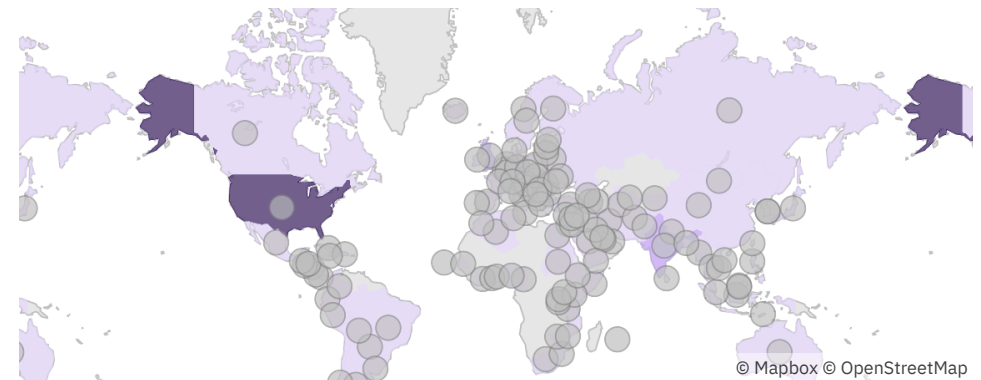


9 Respondent Count for Countries

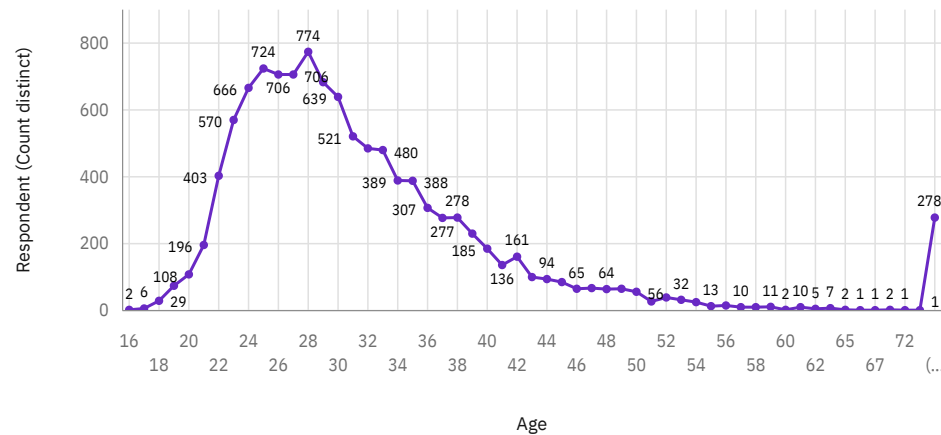
10

Respondent (Count)

| | |
|---|-------|
| 1 | 3,058 |
|---|-------|



Respondent Count by Age



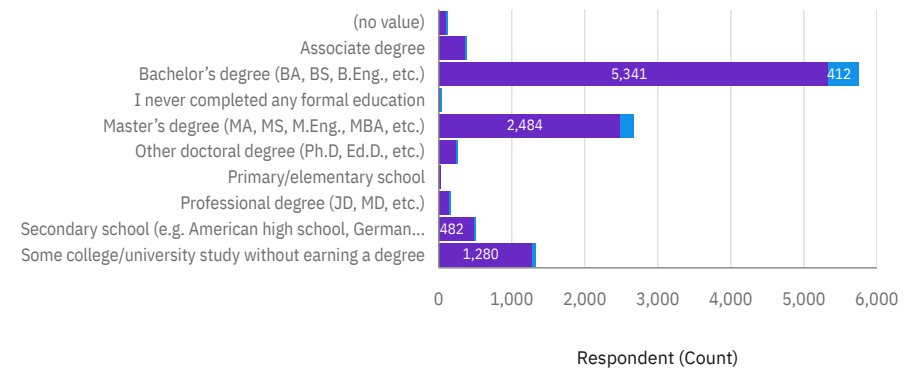
11 Respondent by Gender, classified by Formal Education Level.

12

Gender

● Man ● Woman

EdLevel



Widget 1

Respondent Top 10

DatabaseWorkedWith Excludes: (no value)

Respondent Top 10

PlatformWorkedWith Excludes: (no value)

WebFrameWorkedWith Excludes: (no value), (no value)

Respondent Top 10

LanguageDesireNextYear Excludes: (no value)

Respondent Top 10

DatabaseDesireNextYear Excludes: (no value)

Respondent Top 10

PlatformDesireNextYear Excludes: Docker, (no value)

WebFrameDesireNextYear Excludes: (no value), (no value)

Respondent Top 10

Gender Includes: Man, Woman

Gender Includes: Man, Woman

Gender Includes: Man, Woman

Gender Includes: Man, Woman

Widget 12

Gender Includes: Man, Woman

Widget 13

Gender Includes: Man, Woman

Gender Includes: Man, Woman

Widget 14

Gender Includes: Man, Woman

Widget 15

Gender Includes: Man, Woman

Widget 16

Gender Includes: Man, Woman