

# Presidential General Election Statement of Vote



November 8, 2016

# TABLE OF CONTENTS

Statement of Votes Cast  
Presidential General Election  
November 8, 2016

## **Contents** **Section - Page**

Certification of Results

Turnout by Precinct..... 1-1

### **FEDERAL**

President & Vice President ..... 2-1

US Senator ..... 2-1

US Representative in Congress

21<sup>st</sup> District..... 2-14

22<sup>nd</sup> District..... 2-16

23<sup>rd</sup> District ..... 2-24

### **STATE**

State Assembly

23<sup>rd</sup> District ..... 2-29

26<sup>th</sup> District ..... 2-31

### **SCHOOL** **Unified Schools**

Alpaugh Unified School District ..... 2-44

Cutler-Orosi Unified School District Area 1 ..... 2-45

Farmersville Unified School District ..... 2-46

Visalia Unified School District Trustee Area 5 ..... 2-47

Exeter Unified School District Governing Board Member 3 ..... 2-48

Woodlake Unified School District

Governing Board Member C ..... 2-60

Governing Board Member F ..... 2-61

### **High Schools**

Delano Joint Union High School District ..... 2-49

Tulare Joint Union High School District Area 4 ..... 2-50

### **Elementary Schools**

Burton Elementary School District

Governing Board Member 2 ..... 2-51

Governing Board Member 5 ..... 2-52

# TABLE OF CONTENTS

Statement of Votes Cast  
Presidential General Election  
November 8, 2016

Earlimart Union Elementary School District.....	2-53
Hot Springs Elementary School District.....	2-54
Richgrove Elementary School District .....	2-55
Sunnyside Union Elementary School District	
Governing Board Member 1 .....	2-56
Governing Board Member 5 .....	2-57
Waukena Joint Union Elementary School District .....	2-58
Woodville Union Elementary School District .....	2-59

## COUNTY

County Supervisor District 1 .....	2-62
------------------------------------	------

## CITY

Dinuba City Council Ward 5 .....	2-66
Farmersville City Council.....	2-67
Porterville City Council .....	2-68
Tulare City Council	
Council Member 1 .....	2-70
Council Member 3 .....	2-71
Council Member 5 .....	2-72
Visalia City Council	
Council Member 1 .....	2-73
Council Member 2 .....	2-74
Woodlake City Council.....	2-75

## SPECIAL DISTRICTS

Goshen Community Service District .....	2-76
Poplar Community Service District – Short Term.....	2-77
Kings River Conservation Director 6 .....	2-78
Kaweah Delta Health Care District	
Director Zone 1 .....	2-79
Director Zone 3 .....	2-81
Director Zone 5 .....	2-83
Lindsay Hospital District .....	2-84
N Kern – S Tulare Hospital .....	2-85
Sierra View District Hospital.....	2-86
Tulare Local Healthcare District	
Director 2 .....	2-90
Director 4 .....	2-91
Porterville Irrigation	
Director 1 .....	2-92
Director 5 .....	2-93

## **TABLE OF CONTENTS**

Statement of Votes Cast  
Presidential General Election  
November 8, 2016

### **SPECIAL DISTRICTS (cont.)**

Orosi Memorial District – Director 4, Veteran .....	2-94
Cutler Public Utility – Director 2.....	2-95
Deer Creek Storm Water.....	2-96

### **STATE PROPOSITIONS**

Proposition 51 – School Bond Funding .....	2-97
Proposition 52 – Medi-Cal Hospital Fee Program.....	2-97
Proposition 53 – Revenue Bonds Constitutional Amendment .....	2-97
Proposition 54 – Legislature. Legislation and Proceedings.....	2-97
Proposition 55 – Tax Extension to fund Education and Healthcare .....	2-110
Proposition 56 – Cigarette Tax .....	2-110
Proposition 57 – Criminal Sentences. Parole.....	2-110
Proposition 58 – English Proficiency .....	2-110
Proposition 59 – Corporations. Political Spending.....	2-123
Proposition 60 – Adult Films. Condoms. Health Requirements.....	2-123
Proposition 61 – State Prescription Drug Purchases.....	2-123
Proposition 62 – Death Penalty.....	2-123
Proposition 63 – Firearms. Ammunition Sales .....	2-136
Proposition 64 – Marijuana Legalization.....	2-136
Proposition 65 – Carryout bags. Charges .....	2-136
Proposition 66 – Death Penalty Procedures.....	2-136
Proposition 67 – Ban on Single-Use Plastic Bags .....	2-149

### **LOCAL MEASURES**


J – Kern Community College Bond.....	2-162
K – Exeter Unified School District Bond .....	2-166
W – Hanford Joint Union High School Bond.....	2-168
L – Burton Elementary School District Bond.....	2-169
M – Earlimart Elementary School District Bond.....	2-170
N – City of Visalia Transactions and Use Tax Ordinance.....	2-171
B – Kingsburg Health Care District Bond .....	2-174

# **TABLE OF CONTENTS**

Statement of Votes Cast  
Presidential General Election  
November 8, 2016

## **APPENDIX SECTIONS**

APPENDIX A – List of Qualified Write-Ins .....	A-1
APPENDIX B – Election Summary Report .....	B-1
APPENDIX C – Precinct Cross Reference List .....	C-1
APPENDIX D – Polling Place List .....	D-1
APPENDIX E – How do I read the Statement of Vote?.....	E-1



5951 South Mooney Blvd. – Visalia, CA 93277  
TEL: (559) 624-7300 FAX: (559) 737-4498  
[www.tularecollections.org](http://www.tularecollections.org)

RITA A. WOODARD  
Registrar of Voters

Ann Turner, Elections Division Manager  
Emily Oliveira, Deputy Elections Supervisor

**Office Hours:**

*Monday - Thursday 7:30 AM to 5:30 PM and Friday 8:00 AM to Noon*


**CERTIFICATION OF RESULTS**  
PRESIDENTIAL GENERAL ELECTION  
NOVEMBER 8, 2016

[illegible]

I, Rita A. Woodard, Registrar of Voters of said County, do hereby certify that, pursuant to section 15301 and following sections of the Elections Code, I did canvass the returns of the votes cast in the said County at the Presidential General Election held on November 8, 2016 and that the Statement of Votes Cast, to which this certificate is attached, shows the total number of votes cast in said County and in each of the respective precincts therein are full, true, and correct.

WITNESS my hand and Official Seal this 5<sup>th</sup> day of December, 2016.



  
RITA A. WOODARD  
REGISTRAR OF VOTERS

**TULARE COUNTY  
REGISTRAR OF VOTERS**

5951 South Mooney Blvd. – Visalia, CA 93277  
TEL: (559) 624-7300 FAX: (559) 737-4498  
www.tularecounty.ca.gov/registrarofvoters



**RITA A. WOODARD**  
Registrar of Voters

Ann Turner, Elections Division Manager  
Kari McCully, Deputy Elections Supervisor  
Office Hours:  
Monday - Thursday 7:30 AM to 5:30 PM and Friday 8:00 to Noon

**CERTIFICATION OF ELECTIONS OFFICIAL**


**MANUAL TALLY OF ELECTION RESULTS  
PURSUANT TO CALIFORNIA ELECTION CODE § 15360**

I, Rita A. Woodard, Tulare County Registrar of Voters do hereby declare that a 1% public manual tally of the ballots tabulated by Electronic Sequoia Optech Insights pursuant to Elections Code § 15360 was completed on November 28, 2016

I further declare that each vote that was manually tallied for each contest reflected accurate and true representation of the ballots tabulated during the semi-official canvass on November 8, 2016 using voting systems, as defined in California Elections Code § 362. Any variances in the machine count versus the manual count have been resolved.

Dated this 5<sup>th</sup> day of December, 2016



  
RITA A. WOODARD  
REGISTRAR OF VOTERS  
County of Tulare  
State of California

# CERTIFICATION OF ELECTIONS OFFICIAL

STATE OF CALIFORNIA


COUNTY OF TULARE

} ss.

Pursuant to the statewide voter registration list requirements set forth in the Help America Vote Act of 2002 (HAVA) (Pub. L. No. 107-252 (2002) 116 Stat. 1666, 42 U.S.C. § 15483), I, Rita A. Woodard, Registrar of Voters for the County of Tulare, State of California, hereby certify that I complied with all provisions of Chapter 2 of Division 7 of Title 2 of the California Code of Regulations for the Presidential General Election held on the 8<sup>th</sup> day of November, 2016, in the County of Tulare, State of California, and all elections consolidated therewith.

I hereby set my hand and official seal this 5<sup>th</sup> day of December, 2016 in the County of Tulare.



  
RITA A. WOODARD  
REGISTRAR OF VOTERS  
County of Tulare  
State of California



# Section 1

## Votes Cast By Precinct

TUL\_20161108\_E  
November 8, 2016  
Precinct Turnout Report  
TULARE COUNTY

1-1

Precinct	Total	Election Day	Vote by Mail	All-Mail Precincts
102004	684	390	294	0
102022	226	125	101	0
102801	2,206	232	1	1,973
102802	250	16	0	234
102803	0	0	0	0
103003	685	434	251	0
103801	1,249	117	2	1,130
106002	1,558	781	777	0
106003	1,290	625	662	3
106004	1,883	865	1,015	3
106007	1,153	548	601	4
106801	171	8	1	162
106802	329	41	0	288
106803	301	26	0	275
106804	79	18	0	61
106901	1,615	823	790	2
106907	1,449	688	760	1
108005	1,315	687	628	0
108801	390	37	0	353
108802	0	0	0	0
199307	293	150	143	0
199320	834	330	503	1
199801	63	4	0	59
199802	811	76	0	735
199803	77	9	0	68
199804	160	17	0	143
199805	569	66	0	503
199806	691	67	0	624
199807	26	2	0	24
199808	23	0	0	23
199809	155	16	0	139
199810	1	1	0	0
199811	90	7	0	83
199812	212	46	1	165
199813	0	0	0	0
199814	0	0	0	0
199815	0	0	0	0
199816	3	0	0	3
199817	375	51	0	324
199818	32	5	0	27
199819	52	6	0	46
199820	0	0	0	0
199821	80	9	0	71
199822	37	2	0	35
199823	5	1	0	4
199824	111	15	0	96
199825	0	0	0	0
199826	464	38	0	426
199827	263	39	0	224
199828	368	36	0	332
199829	10	2	0	8
199830	289	48	0	241
199831	52	6	0	46

TUL\_20161108\_E  
November 8, 2016  
Precinct Turnout Report  
TULARE COUNTY

1-2

Precinct	Total	Election Day	Vote by Mail	All-Mail Precincts
199832	2	0	0	2
199833	0	0	0	0
199834	8	1	0	7
199835	148	27	0	121
199836	0	0	0	0
199837	904	124	0	780
199838	18	2	0	16
199839	272	25	0	247
199840	5	1	0	4
199841	83	19	0	64
199842	45	12	0	33
199843	6	1	0	5
199844	127	16	0	111
199845	9	1	0	8
199846	0	0	0	0
199847	39	0	0	39
199848	5	0	0	5
199849	2	2	0	0
199850	0	0	0	0
205105	913	523	386	4
205106	649	341	308	0
205201	1,309	697	601	11
205302	262	143	119	0
205304	1,163	553	603	7
205308	774	401	369	4
205401	1,245	640	597	8
205406	1,093	493	596	4
205418	263	126	134	3
205501	1,522	637	862	23
205502	1,279	616	655	8
205507	1,311	640	668	3
205515	392	205	186	1
205801	404	53	0	351
205802	124	22	0	102
205803	29	6	0	23
205804	907	139	0	768
205805	416	37	0	379
205806	700	111	0	589
205807	105	11	0	94
205808	182	25	0	157
205809	111	17	0	94
205810	302	62	0	240
205811	474	52	0	422
205812	9	0	0	9
299701	364	204	158	2
299748	683	438	244	1
299801	366	39	1	326
299802	1,082	102	1	979
299803	2	0	0	2
299804	650	73	0	577
299805	822	107	1	714
299806	191	20	0	171
299807	14	2	0	12

TUL\_20161108\_E  
November 8, 2016  
Precinct Turnout Report  
TULARE COUNTY

1-3

Precinct	Total	Election Day	Vote by Mail	All-Mail Precincts
299808	9	1	0	8
299809	22	1	0	21
299810	119	8	0	111
299811	0	0	0	0
299812	34	5	0	29
299813	352	50	0	302
299814	1	0	0	1
299815	0	0	0	0
299816	2	0	0	2
299817	39	8	0	31
299818	0	0	0	0
299819	52	6	0	46
299820	47	3	0	44
299821	1	0	0	1
299822	147	20	0	127
299823	0	0	0	0
299824	1	0	0	1
299825	0	0	0	0
306001	1,663	717	939	7
306003	946	420	526	0
306008	919	468	450	1
306009	1,585	754	829	2
306013	1,134	542	587	5
306014	1,389	678	705	6
306017	1,133	581	550	2
306019	1,261	543	711	7
306021	1,537	692	843	2
306029	1,052	497	552	3
306036	1,347	620	720	7
306037	610	317	292	1
306040	1,133	518	611	4
306043	1,038	438	600	0
306801	93	15	0	78
306802	427	46	0	381
306803	494	86	0	408
306804	644	86	1	557
306805	9	1	0	8
306806	175	22	1	152
306807	492	92	1	399
306808	461	74	0	387
306910	1,065	497	567	1
306912	1,660	802	852	6
306914	1,302	567	730	5
306915	880	482	396	2
306918	423	207	215	1
306923	1,490	645	844	1
306931	1,472	623	848	1
306933	1,644	713	929	2
306955	1,320	576	740	4
399801	3	1	0	2
399802	25	3	0	22
399803	442	46	0	396
399804	7	1	0	6

TUL\_20161108\_E  
November 8, 2016  
Precinct Turnout Report  
TULARE COUNTY

1-4

Precinct	Total	Election Day	Vote by Mail	All-Mail Precincts
399805	28	1	0	27
399806	43	2	0	41
399807	2	0	0	2
399808	0	0	0	0
401101	471	242	229	0
401203	1,000	530	470	0
401306	741	392	346	3
401801	1,246	133	0	1,113
401802	1,095	113	1	981
406801	204	41	0	163
406905	395	187	208	0
406917	1,196	550	646	0
406920	582	287	294	1
407001	254	133	121	0
407004	698	406	292	0
407801	216	26	0	190
407802	149	18	0	131
499006	370	237	133	0
499044	315	180	135	0
499102	718	303	415	0
499126	249	134	115	0
499132	337	196	141	0
499249	492	272	219	1
499801	1,860	170	0	1,690
499802	124	12	0	112
499803	36	2	0	34
499804	628	83	0	545
499805	2	2	0	0
499806	1,304	130	0	1,174
499807	94	13	1	80
499808	195	32	0	163
499809	75	14	0	61
499810	505	30	1	474
499811	798	87	0	711
499812	111	11	0	100
499813	279	37	0	242
499814	9	0	0	9
499815	577	51	0	526
499816	127	18	0	109
499817	48	2	0	46
499818	189	28	0	161
499819	1	1	0	0
499820	85	6	0	79
499821	78	7	0	71
499822	412	37	0	375
499823	137	12	0	125
499824	211	26	0	185
504001	902	545	355	2
504002	815	442	370	3
504005	334	147	187	0
504013	265	158	107	0
504801	2,330	250	2	2,078
504802	190	20	0	170

TUL\_20161108\_E  
November 8, 2016  
Precinct Turnout Report  
TULARE COUNTY

1-5

Precinct	Total	Election Day	Vote by Mail	All-Mail Precincts
504803	6	0	0	6
504804	229	24	0	205
504805	312	45	0	267
504806	955	106	1	848
504901	459	253	206	0
504904	432	243	185	4
504905	1,271	651	618	2
504907	1,054	529	524	1
504920	518	297	221	0
504930	983	553	430	0
504935	923	507	415	1
504945	776	404	371	1
599306	774	402	371	1
599361	985	467	517	1
599634	316	165	151	0
599693	325	189	134	2
599801	1	0	0	1
599802	1,334	191	2	1,141
599803	175	27	0	148
599804	34	3	0	31
599805	2,136	257	1	1,878
599806	1,129	119	0	1,010
599807	0	0	0	0
599808	12	2	0	10
599809	5	1	0	4
599810	151	15	0	136
599811	7	1	0	6
599812	65	5	0	60
599813	108	16	0	92
599814	14	2	0	12
599815	21	3	0	18
599816	56	3	0	53
599817	15	0	0	15
599818	0	0	0	0
599819	1	0	0	1
599820	0	0	0	0
599821	38	7	0	31
599822	6	1	0	5
599823	87	9	0	78
599824	6	0	0	6
Total:	116,106	41,001	36,993	38,112

# Section 2

## Statement of Votes Cast

## TUL\_20161108\_E

	CALIFORNIA														
	Registration	Ballots Cast	Turnout (%)		PRESIDENT AND VICE PRESIDENT JILL STEIN	HILLARY CLINTON	GLORIA ESTELA LA RIVA	DONALD J. TRUMP	GARY JOHNSON		US SENATOR LORETTA L. SANCHEZ	KAMALA D. HARRIS			
102004 EXETER MEM 1	724	390	53.87		4	138	3	224	10		142	157			
102004 - Vote by Mail	724	294	40.61		10	80	2	165	11		91	125			
102004 - All-Mail Precincts	724	0	0.00		0	0	0	0	0		0	0			
102022 EXETER MEM 2	308	125	40.58		2	41	1	73	4		40	54			
102022 - Vote by Mail	308	101	32.79		4	42	0	50	3		37	43			
102022 - All-Mail Precincts	308	0	0.00		0	0	0	0	0		0	0			
102801 MB EXETER	2797	232	8.29		4	80	1	130	9		73	84			
102801 - Vote by Mail	2797	1	0.04		0	0	0	1	0		1	0			
102801 - All-Mail Precincts	2797	1973	70.54		23	566	19	1213	70		623	849			
102802 MB EXETER	332	16	4.82		0	4	0	11	1		8	4			
102802 - Vote by Mail	332	0	0.00		0	0	0	0	0		0	0			
102802 - All-Mail Precincts	332	234	70.48		1	52	0	148	17		62	104			
102803 MB EXETER	0	0	0.00		0	0	0	0	0		0	0			
102803 - Vote by Mail	0	0	0.00		0	0	0	0	0		0	0			
102803 - All-Mail Precincts	0	0	0.00		0	0	0	0	0		0	0			
103003 LINDSAY MEM	715	434	60.70		4	293	2	102	18		239	140			
103003 - Vote by Mail	715	251	35.10		2	171	2	67	5		127	91			
103003 - All-Mail Precincts	715	0	0.00		0	0	0	0	0		0	0			
103801 MB LINDSAY	1978	117	5.92		2	79	0	21	7		57	45			
103801 - Vote by Mail	1978	2	0.10		0	2	0	0	0		0	2			
103801 - All-Mail Precincts	1978	1130	57.13		15	760	15	261	38		593	408			
106002 SIERRA BAPTIST 2	1930	781	40.47		17	285	3	418	33		282	339			
106002 - Vote by Mail	1930	777	40.26		14	249	4	442	30		224	343			
106002 - All-Mail Precincts	1930	0	0.00		0	0	0	0	0		0	0			
106003 CAL FIRE 1	1707	625	36.61		11	219	1	362	17		217	264			
106003 - Vote by Mail	1707	662	38.78		10	246	1	358	30		215	298			
106003 - All-Mail Precincts	1707	3	0.18		0	0	0	3	0		2	0			
106004 SIERRA BAPTIST 1	2504	865	34.54		8	337	3	458	25		327	363			
106004 - Vote by Mail	2504	1015	40.54		10	337	5	585	41		326	442			
106004 - All-Mail Precincts	2504	3	0.12		0	2	0	1	0		1	2			
106007 CAL FIRE 2	1320	548	41.52		5	165	0	341	17		167	239			
106007 - Vote by Mail	1320	601	45.53		5	195	0	344	41		170	276			
106007 - All-Mail Precincts	1320	4	0.30		0	1	0	2	0		0	1			
106801 MB VISALIA	212	8	3.77		0	3	0	5	0		0	4			
106801 - Vote by Mail	212	1	0.47		0	0	0	1	0		1	0			
106801 - All-Mail Precincts	212	162	76.42		2	45	1	104	4		50	63			
106802 MB VISALIA	433	41	9.47		1	16	0	19	4		13	22			
106802 - Vote by Mail	433	0	0.00		0	0	0	0	0		0	0			
106802 - All-Mail Precincts	433	288	66.51		8	101	2	146	15		110	114			
106803 MB VISALIA	421	26	6.18		0	11	0	9	3		13	9			
106803 - Vote by Mail	421	0	0.00		0	0	0	0	0		0	0			
106803 - All-Mail Precincts	421	275	65.32		13	108	1	130	13		95	119			
106804 MB VISALIA	153	18	11.76		0	9	0	6	0		10	6			
106804 - Vote by Mail	153	0	0.00		0	0	0	0	0		0	0			
106804 - All-Mail Precincts	153	61	39.87		1	39	2	16	2		28	27			
106901 GRACE COMMUNITY 1	2193	823	37.53		26	348	3	377	31		323	345			
106901 - Vote by Mail	2193	790	36.02		12	342	1	368	25		274	341			
106901 - All-Mail Precincts	2193	2	0.09		0	0	0	2	0		0	1			
106907 GRACE COMMUNITY 2	2117	688	32.50		13	292	4	329	26		245	317			
106907 - Vote by Mail	2117	760	35.90		16	322	3	373	21		275	314			
106907 - All-Mail Precincts	2117	1	0.05		0	1	0	0	0		0	0			
108005 FARMERSVILLE CI HAL	2072	687	33.16		14	411	9	200	25		350	237			
108005 - Vote by Mail	2072	628	30.31		15	419	3	159	23		330	227			
108005 - All-Mail Precincts	2072	0	0.00		0	0	0	0	0		0	0			
108801 MB FARMERSVILLE	661	37	5.60		2	28	0	7	0		19	14			
108801 - Vote by Mail	661	0	0.00		0	0	0	0	0		0	0			
108801 - All-Mail Precincts	661	353	53.40		3	234	1	100	11		186	120			
108802 MB FARMERSVILLE	0	0	0.00		0	0	0	0	0		0	0			
108802 - Vote by Mail	0	0	0.00		0	0	0	0	0		0	0			
108802 - All-Mail Precincts	0	0	0.00		0	0	0	0	0		0	0			
199307 THREE RIVERS MEM 2	317	150	47.32		7	60	0	67	6		44	69			



TUL\_20161108\_E

	CALIFORNIA														
	Registration	Ballots Cast	Turnout (%)		PRESIDENT AND VICE PRESIDENT JILL STEIN	HILLARY CLINTON	GLORIA ESTELA LA RIVA	DONALD J. TRUMP	GARY JOHNSON		US SENATOR LORETTA L. SANCHEZ	KAMALA D. HARRIS			
199307 - Vote by Mail	317	143	45.11		4	63	3	69	3		33	77			
199307 - All-Mail Precincts	317	0	0.00		0	0	0	0	0		0	0			
199320 THREE RIVERS MEM 1	937	330	35.22		11	139	1	157	10		76	175			
199320 - Vote by Mail	937	503	53.68		11	229	0	222	16		133	238			
199320 - All-Mail Precincts	937	1	0.11		0	0	0	1	0		0	0			
199801 MB LINDSAY	70	4	5.71		0	0	0	3	0		1	0			
199801 - Vote by Mail	70	0	0.00		0	0	0	0	0		0	0			
199801 - All-Mail Precincts	70	59	84.29		2	11	0	44	1		14	23			
199802 MB LINDSAY	944	76	8.05		1	20	1	52	1		26	28			
199802 - Vote by Mail	944	0	0.00		0	0	0	0	0		0	0			
199802 - All-Mail Precincts	944	735	77.86		2	148	1	535	23		226	276			
199803 MB EXETER	93	9	9.68		0	5	0	4	0		3	4			
199803 - Vote by Mail	93	0	0.00		0	0	0	0	0		0	0			
199803 - All-Mail Precincts	93	68	73.12		0	13	0	51	2		19	27			
199804 MB FARMERSVILLE	210	17	8.10		0	2	0	15	0		6	9			
199804 - Vote by Mail	210	0	0.00		0	0	0	0	0		0	0			
199804 - All-Mail Precincts	210	143	68.10		2	28	0	103	4		41	60			
199805 MB FARMERSVILLE	682	66	9.68		0	18	0	44	0		26	20			
199805 - Vote by Mail	682	0	0.00		0	0	0	0	0		0	0			
199805 - All-Mail Precincts	682	503	73.75		9	82	2	380	11		161	197			
199806 MB LINDSAY	934	67	7.17		0	39	0	24	1		33	20			
199806 - Vote by Mail	934	0	0.00		0	0	0	0	0		0	0			
199806 - All-Mail Precincts	934	624	66.81		7	319	6	263	12		274	228			
199807 MB SUNDALE	27	2	7.41		0	0	0	2	0		0	1			
199807 - Vote by Mail	27	0	0.00		0	0	0	0	0		0	0			
199807 - All-Mail Precincts	27	24	88.89		0	1	0	23	0		8	2			
199808 MB TULARE	26	0	0.00		0	0	0	0	0		0	0			
199808 - Vote by Mail	26	0	0.00		0	0	0	0	0		0	0			
199808 - All-Mail Precincts	26	23	88.46		0	1	0	21	0		4	7			
199809 MB STRATHMORE	248	16	6.45		0	8	0	5	2		6	6			
199809 - Vote by Mail	248	0	0.00		0	0	0	0	0		0	0			
199809 - All-Mail Precincts	248	139	56.05		3	66	0	66	2		57	47			
199810 MB TULARE	0	1	0.00		0	0	0	1	0		0	1			
199810 - Vote by Mail	0	0	0.00		0	0	0	0	0		0	0			
199810 - All-Mail Precincts	0	0	0.00		0	0	0	0	0		0	0			
199811 MB STRATHMORE	106	7	6.60		0	2	0	5	0		1	2			
199811 - Vote by Mail	106	0	0.00		0	0	0	0	0		0	0			
199811 - All-Mail Precincts	106	83	78.30		0	17	0	56	5		22	18			
199812 MB WOODVILLE	283	46	16.25		0	33	0	8	1		25	17			
199812 - Vote by Mail	283	1	0.35		0	1	0	0	0		1	0			
199812 - All-Mail Precincts	283	165	58.30		5	99	1	51	5		77	68			
199813 MB WOODVILLE	0	0	0.00		0	0	0	0	0		0	0			
199813 - Vote by Mail	0	0	0.00		0	0	0	0	0		0	0			
199813 - All-Mail Precincts	0	0	0.00		0	0	0	0	0		0	0			
199814 MB VISALIA	0	0	0.00		0	0	0	0	0		0	0			
199814 - Vote by Mail	0	0	0.00		0	0	0	0	0		0	0			
199814 - All-Mail Precincts	0	0	0.00		0	0	0	0	0		0	0			
199815 MB WOODVILLE	0	0	0.00		0	0	0	0	0		0	0			
199815 - Vote by Mail	0	0	0.00		0	0	0	0	0		0	0			
199815 - All-Mail Precincts	0	0	0.00		0	0	0	0	0		0	0			
199816 MB FARMERSVILLE	6	0	0.00		0	0	0	0	0		0	0			
199816 - Vote by Mail	6	0	0.00		0	0	0	0	0		0	0			
199816 - All-Mail Precincts	6	3	50.00		0	1	0	2	0		1	2			
199817 MB VISALIA	466	51	10.94		0	20	0	27	2		21	18			
199817 - Vote by Mail	466	0	0.00		0	0	0	0	0		0	0			
199817 - All-Mail Precincts	466	324	69.53		4	97	0	213	2		133	125			
199818 MB FARMERSVILLE	40	5	12.50		0	2	0	2	0		4	0			
199818 - Vote by Mail	40	0	0.00		0	0	0	0	0		0	0			
199818 - All-Mail Precincts	40	27	67.50		3	7	0	17	0		9	9			
199819 MB FARMERSVILLE	55	6	10.91		0	2	0	4	0		2	2			
199819 - Vote by Mail	55	0	0.00		0	0	0	0	0		0	0			

## TUL\_20161108\_E

	CALIFORNIA														
	Registration	Ballots Cast	Turnout (%)		PRESIDENT AND VICE PRESIDENT JILL STEIN	HILLARY CLINTON	GLORIA ESTELA LA RIVA	DONALD J. TRUMP	GARY JOHNSON		US SENATOR LORETTA L. SANCHEZ	KAMALA D. HARRIS			
199819 - All-Mail Precincts	55	46	83.64		0	5	1	34	3		9	17			
199820 MB FARMERSVILLE	0	0	0.00		0	0	0	0	0		0	0			
199820 - Vote by Mail	0	0	0.00		0	0	0	0	0		0	0			
199820 - All-Mail Precincts	0	0	0.00		0	0	0	0	0		0	0			
199821 MB FARMERSVILLE	99	9	9.09		0	6	0	2	1		5	4			
199821 - Vote by Mail	99	0	0.00		0	0	0	0	0		0	0			
199821 - All-Mail Precincts	99	71	71.72		0	46	0	24	0		36	19			
199822 MB YOKOHL VALLEY	46	2	4.35		0	2	0	0	0		0	2			
199822 - Vote by Mail	46	0	0.00		0	0	0	0	0		0	0			
199822 - All-Mail Precincts	46	35	76.09		0	11	0	21	2		12	17			
199823 MB EXETER	4	1	25.00		0	1	0	0	0		0	1			
199823 - Vote by Mail	4	0	0.00		0	0	0	0	0		0	0			
199823 - All-Mail Precincts	4	4	100.00		0	4	0	0	0		4	0			
199824 MB YOKOHL VALLEY	158	15	9.49		1	8	0	6	0		9	4			
199824 - Vote by Mail	158	0	0.00		0	0	0	0	0		0	0			
199824 - All-Mail Precincts	158	96	60.76		1	34	0	55	4		36	30			
199825 MB THREE RIVERS	0	0	0.00		0	0	0	0	0		0	0			
199825 - Vote by Mail	0	0	0.00		0	0	0	0	0		0	0			
199825 - All-Mail Precincts	0	0	0.00		0	0	0	0	0		0	0			
199826 MB LEMON COVE	555	38	6.85		1	11	0	22	3		11	14			
199826 - Vote by Mail	555	0	0.00		0	0	0	0	0		0	0			
199826 - All-Mail Precincts	555	426	76.76		7	100	1	286	17		131	175			
199827 MB LEMON COVE	298	39	13.09		0	15	0	23	1		11	17			
199827 - Vote by Mail	298	0	0.00		0	0	0	0	0		0	0			
199827 - All-Mail Precincts	298	224	75.17		3	98	0	103	10		61	108			
199828 MB THREE RIVERS	413	36	8.72		0	10	0	25	1		7	16			
199828 - Vote by Mail	413	0	0.00		0	0	0	0	0		0	0			
199828 - All-Mail Precincts	413	332	80.39		0	84	1	222	13		108	113			
199829 MB THREE RIVERS	11	2	18.18		0	1	0	1	0		0	1			
199829 - Vote by Mail	11	0	0.00		0	0	0	0	0		0	0			
199829 - All-Mail Precincts	11	8	72.73		0	2	0	5	0		2	4			
199830 MB LINDSAY	358	48	13.41		1	16	0	30	0		19	12			
199830 - Vote by Mail	358	0	0.00		0	0	0	0	0		0	0			
199830 - All-Mail Precincts	358	241	67.32		3	84	1	141	5		91	83			
199831 MB LINDSAY	64	6	9.38		0	2	0	4	0		2	2			
199831 - Vote by Mail	64	0	0.00		0	0	0	0	0		0	0			
199831 - All-Mail Precincts	64	46	71.88		0	9	0	34	2		17	9			
199832 MB EXETER	2	0	0.00		0	0	0	0	0		0	0			
199832 - Vote by Mail	2	0	0.00		0	0	0	0	0		0	0			
199832 - All-Mail Precincts	2	2	100.00		0	2	0	0	0		2	0			
199833 MB WOODLAKE	0	0	0.00		0	0	0	0	0		0	0			
199833 - Vote by Mail	0	0	0.00		0	0	0	0	0		0	0			
199833 - All-Mail Precincts	0	0	0.00		0	0	0	0	0		0	0			
199834 MB WOODLAKE	9	1	11.11		0	0	0	1	0		1	0			
199834 - Vote by Mail	9	0	0.00		0	0	0	0	0		0	0			
199834 - All-Mail Precincts	9	7	77.78		0	0	0	7	0		0	2			
199835 MB EXETER	167	27	16.17		0	5	0	20	0		9	10			
199835 - Vote by Mail	167	0	0.00		0	0	0	0	0		0	0			
199835 - All-Mail Precincts	167	121	72.46		0	24	0	91	3		34	39			
199836 MB YOKOHL VALLEY	0	0	0.00		0	0	0	0	0		0	0			
199836 - Vote by Mail	0	0	0.00		0	0	0	0	0		0	0			
199836 - All-Mail Precincts	0	0	0.00		0	0	0	0	0		0	0			
199837 MB STRATHMORE	1197	124	10.36		1	59	1	51	4		56	45			
199837 - Vote by Mail	1197	0	0.00		0	0	0	0	0		0	0			
199837 - All-Mail Precincts	1197	780	65.16		8	347	1	384	26		351	279			
199838 MB LINDSAY	22	2	9.09		0	1	0	1	0		1	0			
199838 - Vote by Mail	22	0	0.00		0	0	0	0	0		0	0			
199838 - All-Mail Precincts	22	16	72.73		0	5	0	10	0		2	12			
199839 MB STRATHMORE	343	25	7.29		1	9	2	13	0		13	5			
199839 - Vote by Mail	343	0	0.00		0	0	0	0	0		0	0			
199839 - All-Mail Precincts	343	247	72.01		1	78	1	156	2		98	81			

	CALIFORNIA														
	Registration	Ballots Cast	Turnout (%)		PRESIDENT AND VICE PRESIDENT JILL STEIN	HILLARY CLINTON	GLORIA ESTELA LA RIVA	DONALD J. TRUMP	GARY JOHNSON		US SENATOR LORETTA L. SANCHEZ	KAMALA D. HARRIS			
199840 MB LINDSAY	5	1	20.00		0	0	1	0	0		1	0			
199840 - Vote by Mail	5	0	0.00		0	0	0	0	0		0	0			
199840 - All-Mail Precincts	5	4	80.00		0	2	0	1	0		0	3			
199841 MB LINDSAY	109	19	17.43		0	11	0	6	0		7	10			
199841 - Vote by Mail	109	0	0.00		0	0	0	0	0		0	0			
199841 - All-Mail Precincts	109	64	58.72		0	16	0	41	6		25	25			
199842 MB WOODVILLE	69	12	17.39		0	12	0	0	0		12	0			
199842 - Vote by Mail	69	0	0.00		0	0	0	0	0		0	0			
199842 - All-Mail Precincts	69	33	47.83		2	23	1	6	0		20	8			
199843 MB PORTERVILLE	6	1	16.67		0	0	0	1	0		0	1			
199843 - Vote by Mail	6	0	0.00		0	0	0	0	0		0	0			
199843 - All-Mail Precincts	6	5	83.33		0	1	0	4	0		3	0			
199844 MB STRATHMORE	157	16	10.19		0	5	0	10	0		3	10			
199844 - Vote by Mail	157	0	0.00		0	0	0	0	0		0	0			
199844 - All-Mail Precincts	157	111	70.70		2	41	0	65	2		39	40			
199845 MB STRATHMORE	12	1	8.33		0	0	0	1	0		0	0			
199845 - Vote by Mail	12	0	0.00		0	0	0	0	0		0	0			
199845 - All-Mail Precincts	12	8	66.67		0	2	0	6	0		0	4			
199846 MB PORTERVILLE	0	0	0.00		0	0	0	0	0		0	0			
199846 - Vote by Mail	0	0	0.00		0	0	0	0	0		0	0			
199846 - All-Mail Precincts	0	0	0.00		0	0	0	0	0		0	0			
199847 MB PORTERVILLE	53	0	0.00		0	0	0	0	0		0	0			
199847 - Vote by Mail	53	0	0.00		0	0	0	0	0		0	0			
199847 - All-Mail Precincts	53	39	73.58		0	7	0	31	0		8	15			
199848 MB STRATHMORE	5	0	0.00		0	0	0	0	0		0	0			
199848 - Vote by Mail	5	0	0.00		0	0	0	0	0		0	0			
199848 - All-Mail Precincts	5	5	100.00		0	1	0	4	0		0	3			
199849 MB STRATHMORE	2	2	100.00		0	2	0	0	0		1	1			
199849 - Vote by Mail	2	0	0.00		0	0	0	0	0		0	0			
199849 - All-Mail Precincts	2	0	0.00		0	0	0	0	0		0	0			
199850 MB WOODVILLE	0	0	0.00		0	0	0	0	0		0	0			
199850 - Vote by Mail	0	0	0.00		0	0	0	0	0		0	0			
199850 - All-Mail Precincts	0	0	0.00		0	0	0	0	0		0	0			
205105 MISSIONARY BAPTIST	1347	523	38.83		5	290	3	179	14		244	211			
205105 - Vote by Mail	1347	386	28.66		4	202	4	149	16		178	153			
205105 - All-Mail Precincts	1347	4	0.30		0	0	0	4	0		0	4			
205106 TULARE CHURCH OF C	1038	341	32.85		3	213	2	98	5		190	114			
205106 - Vote by Mail	1038	308	29.67		6	212	3	66	10		177	105			
205106 - All-Mail Precincts	1038	0	0.00		0	0	0	0	0		0	0			
205201 CHURCH OF CHRIST 1	1955	697	35.65		20	359	3	266	27		331	267			
205201 - Vote by Mail	1955	601	30.74		8	355	5	206	16		264	236			
205201 - All-Mail Precincts	1955	11	0.56		0	7	0	2	0		7	2			
205302 WAYSIDE NAZ 1	338	143	42.31		0	60	2	77	2		54	59			
205302 - Vote by Mail	338	119	35.21		2	46	0	62	3		40	47			
205302 - All-Mail Precincts	338	0	0.00		0	0	0	0	0		0	0			
205304 WAYSIDE NAZ 2	1571	553	35.20		8	203	5	311	18		236	226			
205304 - Vote by Mail	1571	603	38.38		7	211	7	326	33		203	259			
205304 - All-Mail Precincts	1571	7	0.45		0	4	0	3	0		1	2			
205308 TULARE CO AG	1165	401	34.42		4	241	3	125	18		195	161			
205308 - Vote by Mail	1165	369	31.67		2	227	3	122	6		166	151			
205308 - All-Mail Precincts	1165	4	0.34		0	1	0	3	0		2	1			
205401 CHURCH OF CHRIST 2	1583	640	40.43		11	221	1	360	26		212	280			
205401 - Vote by Mail	1583	597	37.71		12	193	0	363	14		160	272			
205401 - All-Mail Precincts	1583	8	0.51		0	4	0	3	1		2	4			
205406 TULARE COMM CHURCH	1337	493	36.87		2	136	2	330	11		138	214			
205406 - Vote by Mail	1337	596	44.58		6	143	2	414	13		154	276			
205406 - All-Mail Precincts	1337	4	0.30		0	1	0	3	0		0	0			
205418 PROSPERITY BAPTIST	291	126	43.30		0	34	0	80	9		51	52			
205418 - Vote by Mail	291	134	46.05		0	29	1	99	3		34	60			
205418 - All-Mail Precincts	291	3	1.03		0	0	0	3	0		0	2			
205501 PROSPERITY BAPTIST	1903	637	33.47		9	199	5	393	16		216	274			

	CALIFORNIA														
	Registration	Ballots Cast	Turnout (%)		PRESIDENT AND VICE PRESIDENT JILL STEIN	HILLARY CLINTON	GLORIA ESTELA LA RIVA	DONALD J. TRUMP	GARY JOHNSON		US SENATOR LORETTA L. SANCHEZ	KAMALA D. HARRIS			
205501 - Vote by Mail	1903	862	45.30		7	257	1	543	22		299	334			
205501 - All-Mail Precincts	1903	23	1.21		0	2	0	19	1		3	15			
205502 TULARE MEM 1	1663	616	37.04		6	208	1	352	25		205	294			
205502 - Vote by Mail	1663	655	39.39		7	187	1	411	24		220	289			
205502 - All-Mail Precincts	1663	8	0.48		0	2	0	5	0		5	3			
205507 TULARE MEM 2	1570	640	40.76		4	206	5	395	14		202	285			
205507 - Vote by Mail	1570	668	42.55		7	212	1	406	21		209	296			
205507 - All-Mail Precincts	1570	3	0.19		0	0	0	3	0		2	0			
205515 WAYSIDE NAZ 3	481	205	42.62		4	71	1	123	2		77	85			
205515 - Vote by Mail	481	186	38.67		0	72	3	95	11		64	87			
205515 - All-Mail Precincts	481	1	0.21		0	1	0	0	0		0	1			
205801 MB TULARE	576	53	9.20		1	35	0	16	1		25	23			
205801 - Vote by Mail	576	0	0.00		0	0	0	0	0		0	0			
205801 - All-Mail Precincts	576	351	60.94		4	166	5	151	17		174	133			
205802 MB TULARE	192	22	11.46		0	15	0	7	0		12	6			
205802 - Vote by Mail	192	0	0.00		0	0	0	0	0		0	0			
205802 - All-Mail Precincts	192	102	53.13		1	69	0	27	1		57	33			
205803 MB TULARE	64	6	9.38		0	2	0	2	1		3	2			
205803 - Vote by Mail	64	0	0.00		0	0	0	0	0		0	0			
205803 - All-Mail Precincts	64	23	35.94		0	14	0	9	0		14	4			
205804 MB TULARE	1246	139	11.16		3	71	1	50	6		70	39			
205804 - Vote by Mail	1246	0	0.00		0	0	0	0	0		0	0			
205804 - All-Mail Precincts	1246	768	61.64		12	330	8	366	30		296	290			
205805 MB TULARE	514	37	7.20		0	10	0	24	1		8	17			
205805 - Vote by Mail	514	0	0.00		0	0	0	0	0		0	0			
205805 - All-Mail Precincts	514	379	73.74		1	116	0	231	12		119	161			
205806 MB TULARE	1098	111	10.11		4	62	0	38	2		51	46			
205806 - Vote by Mail	1098	0	0.00		0	0	0	0	0		0	0			
205806 - All-Mail Precincts	1098	589	53.64		13	295	7	244	16		250	239			
205807 MB TULARE	157	11	7.01		1	5	0	4	0		7	4			
205807 - Vote by Mail	157	0	0.00		0	0	0	0	0		0	0			
205807 - All-Mail Precincts	157	94	59.87		4	31	0	54	2		35	39			
205808 MB TULARE	257	25	9.73		0	10	1	13	0		10	8			
205808 - Vote by Mail	257	0	0.00		0	0	0	0	0		0	0			
205808 - All-Mail Precincts	257	157	61.09		3	56	1	86	4		52	68			
205809 MB TULARE	167	17	10.18		0	12	0	4	0		6	8			
205809 - Vote by Mail	167	0	0.00		0	0	0	0	0		0	0			
205809 - All-Mail Precincts	167	94	56.29		1	41	2	43	3		33	44			
205810 MB TULARE	478	62	12.97		2	38	1	18	1		34	17			
205810 - Vote by Mail	478	0	0.00		0	0	0	0	0		0	0			
205810 - All-Mail Precincts	478	240	50.21		3	121	1	97	16		99	101			
205811 MB TULARE	593	52	8.77		0	18	0	30	0		20	21			
205811 - Vote by Mail	593	0	0.00		0	0	0	0	0		0	0			
205811 - All-Mail Precincts	593	422	71.16		2	136	1	253	18		120	204			
205812 MB TULARE	16	0	0.00		0	0	0	0	0		0	0			
205812 - Vote by Mail	16	0	0.00		0	0	0	0	0		0	0			
205812 - All-Mail Precincts	16	9	56.25		0	1	0	6	2		3	4			
299701 TIPTON MEM	439	204	46.47		3	122	2	65	6		102	75			
299701 - Vote by Mail	439	158	35.99		4	103	1	45	4		77	56			
299701 - All-Mail Precincts	439	2	0.46		0	1	0	1	0		1	1			
299748 EARLIMART MEM	912	438	48.03		6	367	3	44	6		250	151			
299748 - Vote by Mail	912	244	26.75		4	205	1	32	1		148	80			
299748 - All-Mail Precincts	912	1	0.11		0	1	0	0	0		0	0			
299801 MB TULARE	444	39	8.78		0	10	2	26	1		14	14			
299801 - Vote by Mail	444	1	0.23		0	0	0	1	0		0	0			
299801 - All-Mail Precincts	444	326	73.42		1	67	2	238	6		119	103			
299802 MB TULARE	1408	102	7.24		2	45	1	47	3		45	34			
299802 - Vote by Mail	1408	1	0.07		0	0	0	1	0		0	0			
299802 - All-Mail Precincts	1408	979	69.53		15	316	2	596	34		382	379			
299803 MB TULARE	3	0	0.00		0	0	0	0	0		0	0			
299803 - Vote by Mail	3	0	0.00		0	0	0	0	0		0	0			

TUL\_20161108\_E

	CALIFORNIA														
	Registration	Ballots Cast	Turnout (%)		PRESIDENT AND VICE PRESIDENT JILL STEIN	HILLARY CLINTON	GLORIA ESTELA LA RIVA	DONALD J. TRUMP	GARY JOHNSON		US SENATOR LORETTA L. SANCHEZ	KAMALA D. HARRIS			
299803 - All-Mail Precincts	3	2	66.67		0	0	0	2	0		0	1			
299804 MB TULARE	831	73	8.78		0	25	0	43	2		27	27			
299804 - Vote by Mail	831	0	0.00		0	0	0	0	0		0	0			
299804 - All-Mail Precincts	831	577	69.43		7	120	0	418	17		187	202			
299805 MB TULARE	1190	107	8.99		3	62	0	36	3		49	39			
299805 - Vote by Mail	1190	1	0.08		0	1	0	0	0		0	1			
299805 - All-Mail Precincts	1190	714	60.00		6	285	7	377	23		281	258			
299806 MB WAUKENA	244	20	8.20		0	7	0	11	1		8	3			
299806 - Vote by Mail	244	0	0.00		0	0	0	0	0		0	0			
299806 - All-Mail Precincts	244	171	70.08		1	44	1	118	4		63	60			
299807 MB TULARE	17	2	11.76		0	0	0	2	0		0	1			
299807 - Vote by Mail	17	0	0.00		0	0	0	0	0		0	0			
299807 - All-Mail Precincts	17	12	70.59		0	0	0	10	0		1	4			
299808 MB WOODVILLE	10	1	10.00		0	0	0	0	0		0	0			
299808 - Vote by Mail	10	0	0.00		0	0	0	0	0		0	0			
299808 - All-Mail Precincts	10	8	80.00		0	1	0	7	0		3	2			
299809 MB DUCOR	33	1	3.03		0	1	0	0	0		1	0			
299809 - Vote by Mail	33	0	0.00		0	0	0	0	0		0	0			
299809 - All-Mail Precincts	33	21	63.64		0	13	0	7	0		11	3			
299810 MB DUCOR	155	8	5.16		0	1	0	6	1		2	1			
299810 - Vote by Mail	155	0	0.00		0	0	0	0	0		0	0			
299810 - All-Mail Precincts	155	111	71.61		0	16	2	92	1		48	22			
299811 MB POPLAR	0	0	0.00		0	0	0	0	0		0	0			
299811 - Vote by Mail	0	0	0.00		0	0	0	0	0		0	0			
299811 - All-Mail Precincts	0	0	0.00		0	0	0	0	0		0	0			
299812 MB EARLIMART	54	5	9.26		0	2	0	3	0		4	1			
299812 - Vote by Mail	54	0	0.00		0	0	0	0	0		0	0			
299812 - All-Mail Precincts	54	29	53.70		0	13	0	12	1		15	12			
299813 MB EARLIMART	531	50	9.42		0	29	0	21	0		26	11			
299813 - Vote by Mail	531	0	0.00		0	0	0	0	0		0	0			
299813 - All-Mail Precincts	531	302	56.87		6	190	0	96	3		149	116			
299814 MB POPLAR	2	0	0.00		0	0	0	0	0		0	0			
299814 - Vote by Mail	2	0	0.00		0	0	0	0	0		0	0			
299814 - All-Mail Precincts	2	1	50.00		0	1	0	0	0		0	1			
299815 MB ALPAUGH	0	0	0.00		0	0	0	0	0		0	0			
299815 - Vote by Mail	0	0	0.00		0	0	0	0	0		0	0			
299815 - All-Mail Precincts	0	0	0.00		0	0	0	0	0		0	0			
299816 MB EARLIMART	12	0	0.00		0	0	0	0	0		0	0			
299816 - Vote by Mail	12	0	0.00		0	0	0	0	0		0	0			
299816 - All-Mail Precincts	12	2	16.67		0	2	0	0	0		2	0			
299817 MB ALLENSWORTH	68	8	11.76		1	5	0	1	0		4	2			
299817 - Vote by Mail	68	0	0.00		0	0	0	0	0		0	0			
299817 - All-Mail Precincts	68	31	45.59		2	24	0	5	0		10	19			
299818 MB ALPAUGH	0	0	0.00		0	0	0	0	0		0	0			
299818 - Vote by Mail	0	0	0.00		0	0	0	0	0		0	0			
299818 - All-Mail Precincts	0	0	0.00		0	0	0	0	0		0	0			
299819 MB CORCORAN	61	6	9.84		0	0	0	5	1		0	3			
299819 - Vote by Mail	61	0	0.00		0	0	0	0	0		0	0			
299819 - All-Mail Precincts	61	46	75.41		0	4	0	41	0		16	11			
299820 MB TIPTON	53	3	5.66		0	0	0	2	0		0	2			
299820 - Vote by Mail	53	0	0.00		0	0	0	0	0		0	0			
299820 - All-Mail Precincts	53	44	83.02		0	8	0	36	0		14	13			
299821 MB ALPAUGH	1	0	0.00		0	0	0	0	0		0	0			
299821 - Vote by Mail	1	0	0.00		0	0	0	0	0		0	0			
299821 - All-Mail Precincts	1	1	100.00		0	1	0	0	0		1	0			
299822 MB ALPAUGH	220	20	9.09		1	8	0	11	0		5	8			
299822 - Vote by Mail	220	0	0.00		0	0	0	0	0		0	0			
299822 - All-Mail Precincts	220	127	57.73		0	49	0	65	2		58	41			
299823 MB ALPAUGH	0	0	0.00		0	0	0	0	0		0	0			
299823 - Vote by Mail	0	0	0.00		0	0	0	0	0		0	0			
299823 - All-Mail Precincts	0	0	0.00		0	0	0	0	0		0	0			

	CALIFORNIA														
	Registration	Ballots Cast	Turnout (%)		PRESIDENT AND VICE PRESIDENT JILL STEIN	HILLARY CLINTON	GLORIA ESTELA LA RIVA	DONALD J. TRUMP	GARY JOHNSON		US SENATOR LORETTA L. SANCHEZ	KAMALA D. HARRIS			
299824 MB CORCORAN	1	0	0.00		0	0	0	0	0		0	0			
299824 - Vote by Mail	1	0	0.00		0	0	0	0	0		0	0			
299824 - All-Mail Precincts	1	1	100.00		0	1	0	0	0		1	0			
299825 MB CORCORAN	0	0	0.00		0	0	0	0	0		0	0			
299825 - Vote by Mail	0	0	0.00		0	0	0	0	0		0	0			
299825 - All-Mail Precincts	0	0	0.00		0	0	0	0	0		0	0			
306001 VISALIA COMM CHURCH	2125	717	33.74		5	259	4	396	26		235	313			
306001 - Vote by Mail	2125	939	44.19		9	339	5	509	34		286	421			
306001 - All-Mail Precincts	2125	7	0.33		0	2	0	4	0		4	2			
306003 VISALIA NAZ 1	1153	420	36.43		6	159	3	219	17		161	173			
306003 - Vote by Mail	1153	526	45.62		5	193	2	291	15		176	227			
306003 - All-Mail Precincts	1153	0	0.00		0	0	0	0	0		0	0			
306008 VISALIA CONV CTR	1298	468	36.06		6	187	3	219	23		155	212			
306008 - Vote by Mail	1298	450	34.67		15	182	6	212	14		138	218			
306008 - All-Mail Precincts	1298	1	0.08		0	0	0	1	0		0	1			
306009 SEVENTH DAY ADVENTIST	2043	754	36.91		9	278	1	397	35		271	331			
306009 - Vote by Mail	2043	829	40.58		11	294	4	446	31		227	404			
306009 - All-Mail Precincts	2043	2	0.10		0	1	0	1	0		0	1			
306013 GATEWAY CHURCH VICTORY	1403	542	38.63		9	192	1	306	20		169	241			
306013 - Vote by Mail	1403	587	41.84		8	171	4	351	22		194	244			
306013 - All-Mail Precincts	1403	5	0.36		0	1	0	2	0		1	4			
306014 VISALIA COMM CHURCH	1750	678	38.74		8	195	1	416	29		217	294			
306014 - Vote by Mail	1750	705	40.29		8	250	2	375	37		229	295			
306014 - All-Mail Precincts	1750	6	0.34		0	1	0	4	1		3	3			
306017 CHRIST LUTHERAN 1	1575	581	36.89		11	202	3	318	21		200	250			
306017 - Vote by Mail	1575	550	34.92		15	215	3	272	19		188	235			
306017 - All-Mail Precincts	1575	2	0.13		0	0	0	2	0		0	2			
306019 CHRIST LUTHERAN 2	1679	543	32.34		6	220	1	278	13		177	250			
306019 - Vote by Mail	1679	711	42.35		7	287	2	361	26		245	314			
306019 - All-Mail Precincts	1679	7	0.42		0	2	0	5	0		1	6			
306021 FIRST ASSEMBLY 1	1832	692	37.77		9	221	3	399	31		218	318			
306021 - Vote by Mail	1832	843	46.02		19	278	6	478	28		249	399			
306021 - All-Mail Precincts	1832	2	0.11		0	1	0	1	0		2	0			
306029 THE ROAD	1391	497	35.73		7	168	3	271	28		187	218			
306029 - Vote by Mail	1391	552	39.68		5	193	6	298	33		185	251			
306029 - All-Mail Precincts	1391	3	0.22		0	1	0	1	1		2	0			
306036 VISALIA NAZ 2	1817	620	34.12		9	245	3	318	22		212	275			
306036 - Vote by Mail	1817	720	39.63		7	245	4	395	35		237	305			
306036 - All-Mail Precincts	1817	7	0.39		0	3	0	2	0		2	3			
306037 HEART OF THE VALLEY	751	317	42.21		6	97	4	186	12		117	131			
306037 - Vote by Mail	751	292	38.88		4	115	4	147	19		108	117			
306037 - All-Mail Precincts	751	1	0.13		0	0	0	1	0		1	0			
306040 SEQUOIA BAPTIST	1434	518	36.12		2	208	4	270	14		169	244			
306040 - Vote by Mail	1434	611	42.61		10	223	0	329	19		174	299			
306040 - All-Mail Precincts	1434	4	0.28		0	1	0	3	0		0	4			
306043 FIRST ASSEMBLY 2	1178	438	37.18		6	105	0	296	22		141	179			
306043 - Vote by Mail	1178	600	50.93		5	168	1	381	23		181	242			
306043 - All-Mail Precincts	1178	0	0.00		0	0	0	0	0		0	0			
306801 MB VISALIA	144	15	10.42		0	4	0	10	0		2	10			
306801 - Vote by Mail	144	0	0.00		0	0	0	0	0		0	0			
306801 - All-Mail Precincts	144	78	54.17		1	27	0	45	4		31	37			
306802 MB VISALIA	476	46	9.66		0	7	0	34	2		15	12			
306802 - Vote by Mail	476	0	0.00		0	0	0	0	0		0	0			
306802 - All-Mail Precincts	476	381	80.04		1	81	0	284	4		92	150			
306803 MB VISALIA	682	86	12.61		1	39	1	38	2		24	40			
306803 - Vote by Mail	682	0	0.00		0	0	0	0	0		0	0			
306803 - All-Mail Precincts	682	408	59.82		12	167	2	193	18		131	187			
306804 MB VISALIA	885	86	9.72		3	30	0	42	5		28	43			
306804 - Vote by Mail	885	1	0.11		0	1	0	0	0		1	0			
306804 - All-Mail Precincts	885	557	62.94		13	195	2	305	18		202	238			
306805 MB VISALIA	23	1	4.35		0	0	0	1	0		0	1			

## TUL\_20161108\_E

	CALIFORNIA														
	Registration	Ballots Cast	Turnout (%)		PRESIDENT AND VICE PRESIDENT JILL STEIN	HILLARY CLINTON	GLORIA ESTELA LA RIVA	DONALD J. TRUMP	GARY JOHNSON		US SENATOR LORETTA L. SANCHEZ	KAMALA D. HARRIS			
306805 - Vote by Mail	23	0	0.00		0	0	0	0	0		0	0			
306805 - All-Mail Precincts	23	8	34.78		0	3	1	4	0		4	1			
306806 MB VISALIA	220	22	10.00		0	9	0	13	0		5	9			
306806 - Vote by Mail	220	1	0.45		0	0	0	1	0		0	0			
306806 - All-Mail Precincts	220	152	69.09		1	66	0	69	8		46	71			
306807 MB VISALIA	646	92	14.24		1	40	1	40	3		37	32			
306807 - Vote by Mail	646	1	0.15		0	1	0	0	0		0	1			
306807 - All-Mail Precincts	646	399	61.76		9	203	2	158	15		121	202			
306808 MB VISALIA	802	74	9.23		1	53	0	14	2		43	24			
306808 - Vote by Mail	802	0	0.00		0	0	0	0	0		0	0			
306808 - All-Mail Precincts	802	387	48.25		11	270	3	87	7		200	139			
306910 ST. PAULS PARISH	1303	497	38.14		12	153	2	275	25		155	223			
306910 - Vote by Mail	1303	567	43.51		8	207	1	291	32		168	267			
306910 - All-Mail Precincts	1303	1	0.08		0	1	0	0	0		0	1			
306912 SONS OF ITALY 1	2053	802	39.06		9	286	1	435	37		241	394			
306912 - Vote by Mail	2053	852	41.50		6	299	1	474	33		273	342			
306912 - All-Mail Precincts	2053	6	0.29		0	3	0	3	0		1	3			
306914 FIRST CHRISTIAN VISA	1531	567	37.03		7	183	3	321	17		173	244			
306914 - Vote by Mail	1531	730	47.68		10	214	1	443	29		208	312			
306914 - All-Mail Precincts	1531	5	0.33		0	2	0	2	0		2	2			
306915 ANTHONY COMM CEN	1611	482	29.92		17	337	4	97	7		263	164			
306915 - Vote by Mail	1611	396	24.58		21	263	10	79	14		198	148			
306915 - All-Mail Precincts	1611	2	0.12		0	2	0	0	0		0	1			
306918 MANUEL HERNANDEZ	583	207	35.51		6	116	2	74	4		92	78			
306918 - Vote by Mail	583	215	36.88		8	114	2	77	5		89	89			
306918 - All-Mail Precincts	583	1	0.17		0	1	0	0	0		0	1			
306923 SONS OF ITALY 3	1909	645	33.79		10	278	5	304	28		255	265			
306923 - Vote by Mail	1909	844	44.21		9	395	6	386	26		310	370			
306923 - All-Mail Precincts	1909	1	0.05		0	0	0	1	0		0	0			
306931 WYNDHAM HOTEL	1744	623	35.72		3	186	3	378	20		231	251			
306931 - Vote by Mail	1744	848	48.62		4	260	2	511	35		239	386			
306931 - All-Mail Precincts	1744	1	0.06		0	0	0	1	0		0	1			
306933 SONS OF ITALY 4	2032	713	35.09		13	263	1	390	22		247	317			
306933 - Vote by Mail	2032	929	45.72		16	298	2	547	27		296	430			
306933 - All-Mail Precincts	2032	2	0.10		0	1	0	0	1		1	1			
306955 SONS OF ITALY 2	1581	576	36.43		6	182	3	342	17		183	247			
306955 - Vote by Mail	1581	740	46.81		4	230	4	457	29		225	328			
306955 - All-Mail Precincts	1581	4	0.25		0	1	0	3	0		0	0			
399801 MB VISALIA	3	1	33.33		0	0	0	1	0		0	0			
399801 - Vote by Mail	3	0	0.00		0	0	0	0	0		0	0			
399801 - All-Mail Precincts	3	2	66.67		1	0	0	1	0		1	0			
399802 MB GOSHEN	28	3	10.71		1	1	0	1	0		1	2			
399802 - Vote by Mail	28	0	0.00		0	0	0	0	0		0	0			
399802 - All-Mail Precincts	28	22	78.57		1	4	0	17	0		9	10			
399803 MB VISALIA	504	46	9.13		1	14	0	28	3		16	15			
399803 - Vote by Mail	504	0	0.00		0	0	0	0	0		0	0			
399803 - All-Mail Precincts	504	396	78.57		1	94	2	287	9		114	162			
399804 MB GOSHEN	9	1	11.11		0	0	0	1	0		0	0			
399804 - Vote by Mail	9	0	0.00		0	0	0	0	0		0	0			
399804 - All-Mail Precincts	9	6	66.67		0	0	0	6	0		2	0			
399805 MB VISALIA	30	1	3.33		0	0	0	1	0		0	1			
399805 - Vote by Mail	30	0	0.00		0	0	0	0	0		0	0			
399805 - All-Mail Precincts	30	27	90.00		0	2	0	24	0		8	7			
399806 MB VISALIA	45	2	4.44		0	0	0	2	0		1	0			
399806 - Vote by Mail	45	0	0.00		0	0	0	0	0		0	0			
399806 - All-Mail Precincts	45	41	91.11		0	7	0	31	2		9	11			
399807 MB VISALIA	2	0	0.00		0	0	0	0	0		0	0			
399807 - Vote by Mail	2	0	0.00		0	0	0	0	0		0	0			
399807 - All-Mail Precincts	2	2	100.00		0	0	0	1	0		2	0			
399808 MB GOSHEN	0	0	0.00		0	0	0	0	0		0	0			
399808 - Vote by Mail	0	0	0.00		0	0	0	0	0		0	0			

	CALIFORNIA														
	Registration	Ballots Cast	Turnout (%)		PRESIDENT AND VICE PRESIDENT JILL STEIN	HILLARY CLINTON	GLORIA ESTELA LA RIVA	DONALD J. TRUMP	GARY JOHNSON		US SENATOR LORETTA L. SANCHEZ	KAMALA D. HARRIS			
399808 - All-Mail Precincts	0	0	0.00		0	0	0	0	0		0	0			
401101 DINUBA COMMUNITY	617	242	39.22		7	155	3	70	3		147	69			
401101 - Vote by Mail	617	229	37.12		3	131	4	80	5		106	101			
401101 - All-Mail Precincts	617	0	0.00		0	0	0	0	0		0	0			
401203 DINUBA MEM	1359	530	39.00		8	338	5	148	15		294	175			
401203 - Vote by Mail	1359	470	34.58		5	328	5	114	10		250	176			
401203 - All-Mail Precincts	1359	0	0.00		0	0	0	0	0		0	0			
401306 DINUBA CHRISTIAN	986	392	39.76		11	198	2	163	5		198	144			
401306 - Vote by Mail	986	346	35.09		6	170	5	137	8		140	150			
401306 - All-Mail Precincts	986	3	0.30		0	3	0	0	0		2	1			
401801 MB DINUBA	2151	133	6.18		3	79	2	37	3		75	42			
401801 - Vote by Mail	2151	0	0.00		0	0	0	0	0		0	0			
401801 - All-Mail Precincts	2151	1113	51.74		19	741	11	286	29		554	432			
401802 MB DINUBA	1536	113	7.36		2	67	0	33	4		51	36			
401802 - Vote by Mail	1536	1	0.07		0	1	0	0	0		1	0			
401802 - All-Mail Precincts	1536	981	63.87		14	457	5	455	25		430	386			
406801 MB VISALIA	294	41	13.95		0	30	0	5	1		21	15			
406801 - Vote by Mail	294	0	0.00		0	0	0	0	0		0	0			
406801 - All-Mail Precincts	294	163	55.44		5	99	1	50	5		72	70			
406905 BOY SCOUTS 2	617	187	30.31		2	89	2	83	5		77	83			
406905 - Vote by Mail	617	208	33.71		2	92	0	94	13		62	106			
406905 - All-Mail Precincts	617	0	0.00		0	0	0	0	0		0	0			
406917 MANUEL HERNANDEZ	1547	550	35.55		5	229	1	260	16		209	227			
406917 - Vote by Mail	1547	646	41.76		10	251	4	310	34		207	298			
406917 - All-Mail Precincts	1547	0	0.00		0	0	0	0	0		0	0			
406920 BOY SCOUTS 1	965	287	29.74		9	203	1	53	13		170	86			
406920 - Vote by Mail	965	294	30.47		6	220	4	55	6		144	125			
406920 - All-Mail Precincts	965	1	0.10		0	1	0	0	0		0	1			
407001 WOODLAKE MEM 1	395	133	33.67		4	92	0	33	2		69	41			
407001 - Vote by Mail	395	121	30.63		3	80	0	32	2		64	45			
407001 - All-Mail Precincts	395	0	0.00		0	0	0	0	0		0	0			
407004 WOODLAKE MEM 2	963	406	42.16		7	267	6	92	13		207	138			
407004 - Vote by Mail	963	292	30.32		7	187	5	79	3		153	102			
407004 - All-Mail Precincts	963	0	0.00		0	0	0	0	0		0	0			
407801 MB WOODLAKE	346	26	7.51		0	22	2	2	0		18	6			
407801 - Vote by Mail	346	0	0.00		0	0	0	0	0		0	0			
407801 - All-Mail Precincts	346	190	54.91		4	136	2	38	5		109	64			
407802 MB WOODLAKE	232	18	7.76		0	12	0	6	0		13	5			
407802 - Vote by Mail	232	0	0.00		0	0	0	0	0		0	0			
407802 - All-Mail Precincts	232	131	56.47		3	83	1	36	5		71	44			
499006 GOSHEN CSD	573	237	41.36		4	155	3	59	7		130	75			
499006 - Vote by Mail	573	133	23.21		3	89	2	26	7		75	44			
499006 - All-Mail Precincts	573	0	0.00		0	0	0	0	0		0	0			
499044 KINGS RIVER SCHOOL	305	180	59.02		2	44	0	119	7		64	62			
499044 - Vote by Mail	305	135	44.26		2	20	1	96	2		42	44			
499044 - All-Mail Precincts	305	0	0.00		0	0	0	0	0		0	0			
499102 VALLEY OAK	821	303	36.91		1	74	0	203	11		97	124			
499102 - Vote by Mail	821	415	50.55		2	93	3	282	13		123	167			
499102 - All-Mail Precincts	821	0	0.00		0	0	0	0	0		0	0			
499126 CUTLER SCHOOL	338	134	39.64		1	110	1	15	3		72	47			
499126 - Vote by Mail	338	115	34.02		1	97	1	14	2		66	44			
499126 - All-Mail Precincts	338	0	0.00		0	0	0	0	0		0	0			
499132 OROSI MEM	371	196	52.83		4	152	0	28	1		110	67			
499132 - Vote by Mail	371	141	38.01		0	81	0	53	5		81	44			
499132 - All-Mail Precincts	371	0	0.00		0	0	0	0	0		0	0			
499249 IVANHOE MEM	724	272	37.57		5	173	2	77	7		160	84			
499249 - Vote by Mail	724	219	30.25		9	143	2	56	3		128	67			
499249 - All-Mail Precincts	724	1	0.14		1	0	0	0	0		1	0			
499801 MB MONSON SULTANA	2622	170	6.48		2	68	1	82	5		64	56			
499801 - Vote by Mail	2622	0	0.00		0	0	0	0	0		0	0			
499801 - All-Mail Precincts	2622	1690	64.45		8	535	8	1030	38		692	565			



TUL\_20161108\_E

	CALIFORNIA														
	Registration	Ballots Cast	Turnout (%)		PRESIDENT AND VICE PRESIDENT JILL STEIN	HILLARY CLINTON	GLORIA ESTELA LA RIVA	DONALD J. TRUMP	GARY JOHNSON		US SENATOR LORETTA L. SANCHEZ	KAMALA D. HARRIS			
499802 MB GOSHEN	170	12	7.06		0	2	0	8	1		6	4			
499802 - Vote by Mail	170	0	0.00		0	0	0	0	0		0	0			
499802 - All-Mail Precincts	170	112	65.88		4	45	1	55	6		40	45			
499803 MB GOSHEN	52	2	3.85		0	2	0	0	0		0	2			
499803 - Vote by Mail	52	0	0.00		0	0	0	0	0		0	0			
499803 - All-Mail Precincts	52	34	65.38		0	16	0	18	0		9	20			
499804 MB VISALIA	819	83	10.13		1	51	1	25	2		47	22			
499804 - Vote by Mail	819	0	0.00		0	0	0	0	0		0	0			
499804 - All-Mail Precincts	819	545	66.54		4	226	3	278	16		245	196			
499805 MB VISALIA	0	2	0.00		0	2	0	0	0		1	1			
499805 - Vote by Mail	0	0	0.00		0	0	0	0	0		0	0			
499805 - All-Mail Precincts	0	0	0.00		0	0	0	0	0		0	0			
499806 MB VISALIA	1620	130	8.02		1	38	0	81	6		51	39			
499806 - Vote by Mail	1620	0	0.00		0	0	0	0	0		0	0			
499806 - All-Mail Precincts	1620	1174	72.47		8	231	3	858	41		416	417			
499807 MB VISALIA	107	13	12.15		0	4	0	7	1		4	8			
499807 - Vote by Mail	107	1	0.93		0	0	0	1	0		0	1			
499807 - All-Mail Precincts	107	80	74.77		0	20	0	50	5		16	51			
499808 MB WOODLAKE	287	32	11.15		0	12	0	17	1		12	9			
499808 - Vote by Mail	287	0	0.00		0	0	0	0	0		0	0			
499808 - All-Mail Precincts	287	163	56.79		0	75	2	74	7		69	74			
499809 MB GOSHEN	138	14	10.14		0	10	0	3	1		3	5			
499809 - Vote by Mail	138	0	0.00		0	0	0	0	0		0	0			
499809 - All-Mail Precincts	138	61	44.20		2	40	0	17	1		36	19			
499810 MB TRAVER	656	30	4.57		0	7	0	20	1		10	14			
499810 - Vote by Mail	656	1	0.15		0	0	1	0	0		1	0			
499810 - All-Mail Precincts	656	474	72.26		4	122	3	322	9		207	133			
499811 MB CUTLER OROSI	1162	87	7.49		0	59	1	24	1		47	30			
499811 - Vote by Mail	1162	0	0.00		0	0	0	0	0		0	0			
499811 - All-Mail Precincts	1162	711	61.19		7	387	4	282	18		355	252			
499812 MB CUTLER OROSI	142	11	7.75		1	9	0	0	0		7	2			
499812 - Vote by Mail	142	0	0.00		0	0	0	0	0		0	0			
499812 - All-Mail Precincts	142	100	70.42		1	45	0	51	2		33	42			
499813 MB CUTLER OROSI	481	37	7.69		0	26	0	6	0		28	4			
499813 - Vote by Mail	481	0	0.00		0	0	0	0	0		0	0			
499813 - All-Mail Precincts	481	242	50.31		3	197	1	32	3		152	77			
499814 MB CUTLER OROSI	26	0	0.00		0	0	0	0	0		0	0			
499814 - Vote by Mail	26	0	0.00		0	0	0	0	0		0	0			
499814 - All-Mail Precincts	26	9	34.62		0	9	0	0	0		7	1			
499815 MB CUTLER OROSI	924	51	5.52		0	37	2	4	2		30	17			
499815 - Vote by Mail	924	0	0.00		0	0	0	0	0		0	0			
499815 - All-Mail Precincts	924	526	56.93		4	404	14	77	15		323	167			
499816 MB EXETER	140	18	12.86		1	5	0	10	2		5	8			
499816 - Vote by Mail	140	0	0.00		0	0	0	0	0		0	0			
499816 - All-Mail Precincts	140	109	77.86		2	27	0	73	2		28	43			
499817 MB WOODLAKE	64	2	3.13		0	1	0	1	0		1	1			
499817 - Vote by Mail	64	0	0.00		0	0	0	0	0		0	0			
499817 - All-Mail Precincts	64	46	71.88		1	12	0	32	1		23	17			
499818 MB WOODLAKE	223	28	12.56		0	7	1	16	2		11	11			
499818 - Vote by Mail	223	0	0.00		0	0	0	0	0		0	0			
499818 - All-Mail Precincts	223	161	72.20		2	42	0	106	9		59	65			
499819 MB BADGER	0	1	0.00		0	0	0	1	0		0	0			
499819 - Vote by Mail	0	0	0.00		0	0	0	0	0		0	0			
499819 - All-Mail Precincts	0	0	0.00		0	0	0	0	0		0	0			
499820 MB WOODLAKE	100	6	6.00		0	3	0	3	0		4	2			
499820 - Vote by Mail	100	0	0.00		0	0	0	0	0		0	0			
499820 - All-Mail Precincts	100	79	79.00		0	21	0	56	1		37	21			
499821 MB CUTLER OROSI	84	7	8.33		0	2	0	3	2		3	1			
499821 - Vote by Mail	84	0	0.00		0	0	0	0	0		0	0			
499821 - All-Mail Precincts	84	71	84.52		0	13	0	56	0		22	30			
499822 MB WOODLAKE	477	37	7.76		4	12	0	18	0		14	11			

## TUL\_20161108\_E

	CALIFORNIA														
	Registration	Ballots Cast	Turnout (%)		PRESIDENT AND VICE PRESIDENT JILL STEIN	HILLARY CLINTON	GLORIA ESTELA LA RIVA	DONALD J. TRUMP	GARY JOHNSON		US SENATOR LORETTA L. SANCHEZ	KAMALA D. HARRIS			
499822 - Vote by Mail	477	0	0.00		0	0	0	0	0		0	0			
499822 - All-Mail Precincts	477	375	78.62		2	100	2	242	6		120	153			
499823 MB WOODLAKE	180	12	6.67		0	4	0	7	1		6	4			
499823 - Vote by Mail	180	0	0.00		0	0	0	0	0		0	0			
499823 - All-Mail Precincts	180	125	69.44		1	32	0	84	4		44	42			
499824 MB WOODLAKE	260	26	10.00		1	8	0	17	0		9	13			
499824 - Vote by Mail	260	0	0.00		0	0	0	0	0		0	0			
499824 - All-Mail Precincts	260	185	71.15		4	54	1	122	1		73	58			
504001 FIRST BAPTIST CHURCH	1296	545	42.05		11	367	3	134	18		323	159			
504001 - Vote by Mail	1296	355	27.39		2	223	5	102	11		203	118			
504001 - All-Mail Precincts	1296	2	0.15		0	2	0	0	0		1	1			
504002 1ST UNITED METHODIST	1186	442	37.27		14	214	6	172	18		174	193			
504002 - Vote by Mail	1186	370	31.20		11	185	5	146	9		133	161			
504002 - All-Mail Precincts	1186	3	0.25		0	0	0	3	0		1	2			
504005 PORTERVILLE MEM 3	381	147	38.58		0	43	0	93	5		47	61			
504005 - Vote by Mail	381	187	49.08		1	45	0	127	7		49	94			
504005 - All-Mail Precincts	381	0	0.00		0	0	0	0	0		0	0			
504013 PORTERVILLE MEM 4	399	158	39.60		0	73	3	69	6		69	69			
504013 - Vote by Mail	399	107	26.82		2	50	0	49	1		42	49			
504013 - All-Mail Precincts	399	0	0.00		0	0	0	0	0		0	0			
504801 MB PORTERVILLE	3466	250	7.21		1	131	1	96	9		116	86			
504801 - Vote by Mail	3466	2	0.06		0	1	0	1	0		0	2			
504801 - All-Mail Precincts	3466	2078	59.95		33	1084	17	821	54		853	869			
504802 MB PORTERVILLE	251	20	7.97		1	9	0	10	0		10	2			
504802 - Vote by Mail	251	0	0.00		0	0	0	0	0		0	0			
504802 - All-Mail Precincts	251	170	67.73		1	61	0	100	5		68	69			
504803 MB PORTERVILLE	7	0	0.00		0	0	0	0	0		0	0			
504803 - Vote by Mail	7	0	0.00		0	0	0	0	0		0	0			
504803 - All-Mail Precincts	7	6	85.71		0	0	0	6	0		2	2			
504804 MB PORTERVILLE	266	24	9.02		1	10	0	12	0		4	13			
504804 - Vote by Mail	266	0	0.00		0	0	0	0	0		0	0			
504804 - All-Mail Precincts	266	205	77.07		1	88	0	94	8		71	90			
504805 MB PORTERVILLE	461	45	9.76		0	10	0	30	2		11	23			
504805 - Vote by Mail	461	0	0.00		0	0	0	0	0		0	0			
504805 - All-Mail Precincts	461	267	57.92		6	107	4	125	11		99	106			
504806 MB PORTERVILLE	1308	106	8.10		2	42	0	51	7		42	47			
504806 - Vote by Mail	1308	1	0.08		0	0	0	1	0		0	1			
504806 - All-Mail Precincts	1308	848	64.83		8	332	4	453	24		277	388			
504901 SOUTHERN BAPTIST	635	253	39.84		4	104	2	128	9		107	100			
504901 - Vote by Mail	635	206	32.44		2	99	1	94	4		79	79			
504901 - All-Mail Precincts	635	0	0.00		0	0	0	0	0		0	0			
504904 GRAND AVE METHODIST	511	243	47.55		1	106	2	122	5		82	110			
504904 - Vote by Mail	511	185	36.20		1	76	0	92	9		54	91			
504904 - All-Mail Precincts	511	4	0.78		0	0	0	4	0		1	2			
504905 FIRST CHRISTIAN PORTERVILLE	1710	651	38.07		13	290	5	300	23		257	262			
504905 - Vote by Mail	1710	618	36.14		8	259	4	309	17		216	286			
504905 - All-Mail Precincts	1710	2	0.12		0	1	0	1	0		0	2			
504907 HENDERSON BAPTIST	1367	529	38.70		3	190	2	293	15		182	229			
504907 - Vote by Mail	1367	524	38.33		7	180	3	295	15		159	230			
504907 - All-Mail Precincts	1367	1	0.07		0	0	0	1	0		0	1			
504920 PORTERVILLE MEM 2	665	297	44.66		1	158	5	112	9		141	120			
504920 - Vote by Mail	665	221	33.23		3	122	0	85	6		88	96			
504920 - All-Mail Precincts	665	0	0.00		0	0	0	0	0		0	0			
504930 HENDERSON BAPTIST	1361	553	40.63		8	242	4	254	18		225	230			
504930 - Vote by Mail	1361	430	31.59		9	204	2	187	15		164	199			
504930 - All-Mail Precincts	1361	0	0.00		0	0	0	0	0		0	0			
504935 TRINITY LUTHERAN	1246	507	40.69		11	220	3	234	17		205	208			
504935 - Vote by Mail	1246	415	33.31		6	195	4	178	17		168	173			
504935 - All-Mail Precincts	1246	1	0.08		0	1	0	0	0		1	0			
504945 1ST UNITED METHODIST	1103	404	36.63		4	210	0	170	10		180	162			
504945 - Vote by Mail	1103	371	33.64		5	178	1	162	7		160	149			

	CALIFORNIA														
	Registration	Ballots Cast	Turnout (%)		PRESIDENT AND VICE PRESIDENT JILL STEIN	HILLARY CLINTON	GLORIA ESTELA LA RIVA	DONALD J. TRUMP	GARY JOHNSON		US SENATOR LORETTA L. SANCHEZ	KAMALA D. HARRIS			
504945 - All-Mail Precincts	1103	1	0.09		0	0	0	1	0		0	1			
599306 SPRINGVILLE MEM 1	810	402	49.63		1	103	0	266	24		123	167			
599306 - Vote by Mail	810	371	45.80		3	99	1	242	10		96	163			
599306 - All-Mail Precincts	810	1	0.12		0	0	0	1	0		0	0			
599361 SPRINGVILLE MEM 2	1138	467	41.04		7	81	1	360	7		137	186			
599361 - Vote by Mail	1138	517	45.43		6	121	1	365	13		123	242			
599361 - All-Mail Precincts	1138	1	0.09		0	0	0	1	0		0	0			
599634 PORTERVILLE MEM 1	370	165	44.59		4	72	0	73	11		73	65			
599634 - Vote by Mail	370	151	40.81		9	81	0	50	9		63	62			
599634 - All-Mail Precincts	370	0	0.00		0	0	0	0	0		0	0			
599693 RICHGROVE MEM	383	189	49.35		1	155	1	15	6		114	66			
599693 - Vote by Mail	383	134	34.99		2	112	0	10	8		76	50			
599693 - All-Mail Precincts	383	2	0.52		0	1	0	1	0		2	0			
599801 MB WOODVILLE	0	0	0.00		0	0	0	0	0		0	0			
599801 - Vote by Mail	0	0	0.00		0	0	0	0	0		0	0			
599801 - All-Mail Precincts	0	1	0.00		0	0	0	1	0		1	0			
599802 MB TERRA BELLA	1695	191	11.27		1	90	1	86	4		93	45			
599802 - Vote by Mail	1695	2	0.12		0	1	0	1	0		1	1			
599802 - All-Mail Precincts	1695	1141	67.32		10	419	5	648	25		482	356			
599803 MB POPLAR	281	27	9.61		0	19	0	3	2		12	9			
599803 - Vote by Mail	281	0	0.00		0	0	0	0	0		0	0			
599803 - All-Mail Precincts	281	148	52.67		1	106	2	31	7		83	49			
599804 MB INYOKERN	38	3	7.89		0	2	0	1	0		0	2			
599804 - Vote by Mail	38	0	0.00		0	0	0	0	0		0	0			
599804 - All-Mail Precincts	38	31	81.58		1	7	1	22	0		5	12			
599805 MB PORTERVILLE	2913	257	8.82		5	131	2	92	13		115	97			
599805 - Vote by Mail	2913	1	0.03		0	0	0	1	0		1	0			
599805 - All-Mail Precincts	2913	1878	64.47		18	706	7	1019	54		706	738			
599806 MB SPRINGVILLE	1451	119	8.20		5	22	2	82	4		39	41			
599806 - Vote by Mail	1451	0	0.00		0	0	0	0	0		0	0			
599806 - All-Mail Precincts	1451	1010	69.61		18	254	7	658	35		327	372			
599807 MB THREE RIVERS	0	0	0.00		0	0	0	0	0		0	0			
599807 - Vote by Mail	0	0	0.00		0	0	0	0	0		0	0			
599807 - All-Mail Precincts	0	0	0.00		0	0	0	0	0		0	0			
599808 MB YOKOHL VALLEY	12	2	16.67		0	1	0	1	0		0	0			
599808 - Vote by Mail	12	0	0.00		0	0	0	0	0		0	0			
599808 - All-Mail Precincts	12	10	83.33		0	4	0	6	0		4	4			
599809 MB YOKOHL VALLEY	5	1	20.00		0	0	0	1	0		0	1			
599809 - Vote by Mail	5	0	0.00		0	0	0	0	0		0	0			
599809 - All-Mail Precincts	5	4	80.00		0	1	0	3	0		0	3			
599810 MB CA HOT SPRINGS	169	15	8.88		0	4	0	10	0		3	5			
599810 - Vote by Mail	169	0	0.00		0	0	0	0	0		0	0			
599810 - All-Mail Precincts	169	136	80.47		1	37	0	95	1		35	54			
599811 MB SPRINGVILLE	8	1	12.50		0	0	0	1	0		0	1			
599811 - Vote by Mail	8	0	0.00		0	0	0	0	0		0	0			
599811 - All-Mail Precincts	8	6	75.00		0	1	0	3	0		0	3			
599812 MB SPRINGVILLE	75	5	6.67		0	3	0	2	0		1	3			
599812 - Vote by Mail	75	0	0.00		0	0	0	0	0		0	0			
599812 - All-Mail Precincts	75	60	80.00		0	16	0	40	2		8	32			
599813 MB PORTERVILLE	137	16	11.68		0	6	0	10	0		10	5			
599813 - Vote by Mail	137	0	0.00		0	0	0	0	0		0	0			
599813 - All-Mail Precincts	137	92	67.15		1	26	0	63	0		29	34			
599814 MB PORTERVILLE	15	2	13.33		0	0	0	2	0		1	0			
599814 - Vote by Mail	15	0	0.00		0	0	0	0	0		0	0			
599814 - All-Mail Precincts	15	12	80.00		0	0	0	12	0		3	2			
599815 MB PORTERVILLE	23	3	13.04		0	2	0	1	0		0	2			
599815 - Vote by Mail	23	0	0.00		0	0	0	0	0		0	0			
599815 - All-Mail Precincts	23	18	78.26		0	3	0	10	2		4	7			
599816 MB PORTERVILLE	71	3	4.23		0	1	0	1	0		2	1			
599816 - Vote by Mail	71	0	0.00		0	0	0	0	0		0	0			
599816 - All-Mail Precincts	71	53	74.65		0	6	0	46	1		15	16			

	CALIFORNIA														
	Registration	Ballots Cast	Turnout (%)		PRESIDENT AND VICE PRESIDENT JILL STEIN	HILLARY CLINTON	GLORIA ESTELA LA RIVA	DONALD J. TRUMP	GARY JOHNSON		US SENATOR LORETTA L. SANCHEZ	KAMALA D. HARRIS			
599817 MB WOODVILLE	18	0	0.00		0	0	0	0	0		0	0			
599817 - Vote by Mail	18	0	0.00		0	0	0	0	0		0	0			
599817 - All-Mail Precincts	18	15	83.33		0	4	0	11	0		7	4			
599818 MB WOODVILLE	0	0	0.00		0	0	0	0	0		0	0			
599818 - Vote by Mail	0	0	0.00		0	0	0	0	0		0	0			
599818 - All-Mail Precincts	0	0	0.00		0	0	0	0	0		0	0			
599819 MB POPLAR	1	0	0.00		0	0	0	0	0		0	0			
599819 - Vote by Mail	1	0	0.00		0	0	0	0	0		0	0			
599819 - All-Mail Precincts	1	1	100.00		0	0	0	1	0		1	0			
599820 MB POPLAR	0	0	0.00		0	0	0	0	0		0	0			
599820 - Vote by Mail	0	0	0.00		0	0	0	0	0		0	0			
599820 - All-Mail Precincts	0	0	0.00		0	0	0	0	0		0	0			
599821 MB PORTERVILLE	41	7	17.07		0	3	0	3	0		3	3			
599821 - Vote by Mail	41	0	0.00		0	0	0	0	0		0	0			
599821 - All-Mail Precincts	41	31	75.61		1	5	0	23	1		9	13			
599822 MB PORTERVILLE	5	1	20.00		0	0	0	0	1		0	1			
599822 - Vote by Mail	5	0	0.00		0	0	0	0	0		0	0			
599822 - All-Mail Precincts	5	5	100.00		0	0	0	5	0		1	2			
599823 MB PORTERVILLE	96	9	9.38		0	3	0	6	0		3	4			
599823 - Vote by Mail	96	0	0.00		0	0	0	0	0		0	0			
599823 - All-Mail Precincts	96	78	81.25		0	31	0	45	0		22	40			
599824 MB PORTERVILLE	6	0	0.00		0	0	0	0	0		0	0			
599824 - Vote by Mail	6	0	0.00		0	0	0	0	0		0	0			
599824 - All-Mail Precincts	6	6	100.00		0	4	0	2	0		4	2			
Precinct Totals	154003	41001	26.62		615	17580	219	19613	1380		16191	16624			
Vote by Mail Totals	154003	36993	24.02		539	15002	199	18582	1302		12973	15923			
All-Mail Precincts Totals	154003	38112	24.75		466	15003	218	20104	1118		14880	14598			
Grand Totals	154003	116106	75.39		1620	47585	636	58299	3800		44044	47145			
California	154003	116106	75.39		1620	47585	636	58299	3800		44044	47145			
21st Congressional District	6171	4612	74.74		57	2461	25	1838	101		2183	1539			
22nd Congressional District	116300	87416	75.16		1226	35427	485	44123	2966		32973	35774			
23rd Congressional District	31532	24078	76.36		337	9697	126	12338	733		8888	9832			
8th State Senate District	2430	2143	88.19		48	806	8	1134	55		606	973			
14th State Senate District	57822	41699	72.12		565	20592	282	17716	1171		18512	15530			
16th State Senate District	93751	72264	77.08		1007	26187	346	39449	2574		24926	30642			
23rd State Assembly District	3324	2886	86.82		51	1031	8	1602	81		855	1254			
26th State Assembly District	150679	113220	75.14		1569	46554	628	56697	3719		43189	45891			
1st Equalization Board	154003	116106	75.39		1620	47585	636	58299	3800		44044	47145			
1st Supervisorial District	32185	24652	76.59		380	9808	118	12616	844		9090	9970			
2nd Supervisorial District	28289	20938	74.01		261	8613	116	10695	634		8163	8389			
3rd Supervisorial District	40275	31348	77.83		455	11495	150	16791	1180		10457	13696			
4th Supervisorial District	25874	18613	71.94		248	9014	135	8048	511		8433	6790			
5th Supervisorial District	27380	20555	75.07		276	8655	117	10149	631		7901	8300			
Tulare County	154003	116106	75.39		1620	47585	636	58299	3800		44044	47145			
City of Dinuba	6649	4553	68.48		78	2668	42	1523	107		2248	1712			
City of Exeter	4161	3366	80.89		48	1003	26	2015	125		1077	1420			
City of Farmersville	2733	1705	62.39		34	1092	13	466	59		885	598			
City of Lindsay	2693	1934	71.82		23	1305	19	451	68		1016	686			
City of Porterville	17619	12754	72.39		181	5912	86	5717	391		5064	5335			
City of Tulare	21600	15938	73.79		199	6463	92	8172	514		6039	6632			
City of Visalia	56067	43003	76.70		661	16260	195	22499	1637		14624	18748			
City of Woodlake	1936	1317	68.03		28	879	16	318	30		704	445			
Unincorporated	40545	31536	77.78		368	12003	147	17138	869		12387	11569			

	NON-PARTISAN US REPRESENTATIVE 21ST DISTRICT															
	Registration	Ballots Cast	Turnout (%)		DAVID VALADAO	EMILIO HUERTA										
199812 MB WOODVILLE	283	46	16.25		10	19										
199812 - Vote by Mail	283	1	0.35		0	1										
199812 - All-Mail Precincts	283	165	58.30		72	90										
199815 MB WOODVILLE	0	0	0.00		0	0										
199815 - Vote by Mail	0	0	0.00		0	0										
199815 - All-Mail Precincts	0	0	0.00		0	0										
199842 MB WOODVILLE	69	12	17.39		1	7										
199842 - Vote by Mail	69	0	0.00		0	0										
199842 - All-Mail Precincts	69	33	47.83		8	23										
199850 MB WOODVILLE	0	0	0.00		0	0										
199850 - Vote by Mail	0	0	0.00		0	0										
199850 - All-Mail Precincts	0	0	0.00		0	0										
299701 TIPTON MEM	439	204	46.47		103	90										
299701 - Vote by Mail	439	158	35.99		59	94										
299701 - All-Mail Precincts	439	2	0.46		1	1										
299748 EARLIMART MEM	912	438	48.03		139	275										
299748 - Vote by Mail	912	244	26.75		83	160										
299748 - All-Mail Precincts	912	1	0.11		0	1										
299805 MB TULARE	1190	107	8.99		37	48										
299805 - Vote by Mail	1190	1	0.08		1	0										
299805 - All-Mail Precincts	1190	714	60.00		446	239										
299808 MB WOODVILLE	10	1	10.00		1	0										
299808 - Vote by Mail	10	0	0.00		0	0										
299808 - All-Mail Precincts	10	8	80.00		7	1										
299809 MB DUCOR	33	1	3.03		0	1										
299809 - Vote by Mail	33	0	0.00		0	0										
299809 - All-Mail Precincts	33	21	63.64		10	9										
299810 MB DUCOR	155	8	5.16		7	1										
299810 - Vote by Mail	155	0	0.00		0	0										
299810 - All-Mail Precincts	155	111	71.61		97	9										
299812 MB EARLIMART	54	5	9.26		3	2										
299812 - Vote by Mail	54	0	0.00		0	0										
299812 - All-Mail Precincts	54	29	53.70		22	7										
299813 MB EARLIMART	531	50	9.42		26	21										
299813 - Vote by Mail	531	0	0.00		0	0										
299813 - All-Mail Precincts	531	302	56.87		138	156										
299815 MB ALPAUGH	0	0	0.00		0	0										
299815 - Vote by Mail	0	0	0.00		0	0										
299815 - All-Mail Precincts	0	0	0.00		0	0										
299816 MB EARLIMART	12	0	0.00		0	0										
299816 - Vote by Mail	12	0	0.00		0	0										
299816 - All-Mail Precincts	12	2	16.67		0	2										
299817 MB ALLENSWORTH	68	8	11.76		1	7										
299817 - Vote by Mail	68	0	0.00		0	0										
299817 - All-Mail Precincts	68	31	45.59		6	25										
299818 MB ALPAUGH	0	0	0.00		0	0										
299818 - Vote by Mail	0	0	0.00		0	0										
299818 - All-Mail Precincts	0	0	0.00		0	0										
299819 MB CORCORAN	61	6	9.84		5	0										
299819 - Vote by Mail	61	0	0.00		0	0										
299819 - All-Mail Precincts	61	46	75.41		42	3										
299820 MB TIPTON	53	3	5.66		2	0										
299820 - Vote by Mail	53	0	0.00		0	0										
299820 - All-Mail Precincts	53	44	83.02		40	4										
299821 MB ALPAUGH	1	0	0.00		0	0										
299821 - Vote by Mail	1	0	0.00		0	0										
299821 - All-Mail Precincts	1	1	100.00		1	0										
299822 MB ALPAUGH	220	20	9.09		13	5										
299822 - Vote by Mail	220	0	0.00		0	0										
299822 - All-Mail Precincts	220	127	57.73		83	36										
299823 MB ALPAUGH	0	0	0.00		0	0										



	NON-PARTISAN US REPRESENTATIVE 22ND DISTRICT															
	Registration	Ballots Cast	Turnout (%)		DEVIN G. NUNES	LOUIE J. CAMPOS										
102004 EXETER MEM 1	724	390	53.87		268	100										
102004 - Vote by Mail	724	294	40.61		210	73										
102004 - All-Mail Precincts	724	0	0.00		0	0										
102022 EXETER MEM 2	308	125	40.58		85	33										
102022 - Vote by Mail	308	101	32.79		63	36										
102022 - All-Mail Precincts	308	0	0.00		0	0										
102801 MB EXETER	2797	232	8.29		161	54										
102801 - Vote by Mail	2797	1	0.04		1	0										
102801 - All-Mail Precincts	2797	1973	70.54		1460	432										
102802 MB EXETER	332	16	4.82		11	5										
102802 - Vote by Mail	332	0	0.00		0	0										
102802 - All-Mail Precincts	332	234	70.48		175	46										
102803 MB EXETER	0	0	0.00		0	0										
102803 - Vote by Mail	0	0	0.00		0	0										
102803 - All-Mail Precincts	0	0	0.00		0	0										
103003 LINDSAY MEM	715	434	60.70		180	214										
103003 - Vote by Mail	715	251	35.10		118	114										
103003 - All-Mail Precincts	715	0	0.00		0	0										
103801 MB LINDSAY	1978	117	5.92		44	60										
103801 - Vote by Mail	1978	2	0.10		1	1										
103801 - All-Mail Precincts	1978	1130	57.13		484	591										
106002 SIERRA BAPTIST 2	1930	781	40.47		508	231										
106002 - Vote by Mail	1930	777	40.26		535	204										
106002 - All-Mail Precincts	1930	0	0.00		0	0										
106003 CAL FIRE 1	1707	625	36.61		412	161										
106003 - Vote by Mail	1707	662	38.78		452	186										
106003 - All-Mail Precincts	1707	3	0.18		3	0										
106004 SIERRA BAPTIST 1	2504	865	34.54		550	270										
106004 - Vote by Mail	2504	1015	40.54		695	275										
106004 - All-Mail Precincts	2504	3	0.12		1	2										
106007 CAL FIRE 2	1320	548	41.52		406	119										
106007 - Vote by Mail	1320	601	45.53		431	151										
106007 - All-Mail Precincts	1320	4	0.30		4	0										
106801 MB VISALIA	212	8	3.77		6	2										
106801 - Vote by Mail	212	1	0.47		1	0										
106801 - All-Mail Precincts	212	162	76.42		120	37										
106802 MB VISALIA	433	41	9.47		27	13										
106802 - Vote by Mail	433	0	0.00		0	0										
106802 - All-Mail Precincts	433	288	66.51		185	89										
106803 MB VISALIA	421	26	6.18		13	8										
106803 - Vote by Mail	421	0	0.00		0	0										
106803 - All-Mail Precincts	421	275	65.32		168	95										
106804 MB VISALIA	153	18	11.76		11	4										
106804 - Vote by Mail	153	0	0.00		0	0										
106804 - All-Mail Precincts	153	61	39.87		29	28										
106901 GRACE COMMUNITY 1	2193	823	37.53		491	286										
106901 - Vote by Mail	2193	790	36.02		478	274										
106901 - All-Mail Precincts	2193	2	0.09		2	0										
106907 GRACE COMMUNITY 2	2117	688	32.50		410	230										
106907 - Vote by Mail	2117	760	35.90		458	266										
106907 - All-Mail Precincts	2117	1	0.05		0	1										
108005 FARMERSVILLE CI HAL	2072	687	33.16		309	328										
108005 - Vote by Mail	2072	628	30.31		259	342										
108005 - All-Mail Precincts	2072	0	0.00		0	0										
108801 MB FARMERSVILLE	661	37	5.60		20	13										
108801 - Vote by Mail	661	0	0.00		0	0										
108801 - All-Mail Precincts	661	353	53.40		166	174										
108802 MB FARMERSVILLE	0	0	0.00		0	0										
108802 - Vote by Mail	0	0	0.00		0	0										
108802 - All-Mail Precincts	0	0	0.00		0	0										
199801 MB LINDSAY	70	4	5.71		4	0										





[illegible]

	NON-PARTISAN US REPRESENTATIVE 22ND DISTRICT														
	Registration	Ballots Cast	Turnout (%)		DEVIN G. NUNES	LOUIE J. CAMPOS									
205806 MB TULARE	1098	111	10.11		57	49									
205806 - Vote by Mail	1098	0	0.00		0	0									
205806 - All-Mail Precincts	1098	589	53.64		314	233									
205807 MB TULARE	157	11	7.01		4	7									
205807 - Vote by Mail	157	0	0.00		0	0									
205807 - All-Mail Precincts	157	94	59.87		59	32									
205808 MB TULARE	257	25	9.73		17	7									
205808 - Vote by Mail	257	0	0.00		0	0									
205808 - All-Mail Precincts	257	157	61.09		109	40									
205809 MB TULARE	167	17	10.18		10	4									
205809 - Vote by Mail	167	0	0.00		0	0									
205809 - All-Mail Precincts	167	94	56.29		62	30									
205810 MB TULARE	478	62	12.97		23	32									
205810 - Vote by Mail	478	0	0.00		0	0									
205810 - All-Mail Precincts	478	240	50.21		135	95									
205811 MB TULARE	593	52	8.77		39	10									
205811 - Vote by Mail	593	0	0.00		0	0									
205811 - All-Mail Precincts	593	422	71.16		323	86									
205812 MB TULARE	16	0	0.00		0	0									
205812 - Vote by Mail	16	0	0.00		0	0									
205812 - All-Mail Precincts	16	9	56.25		8	1									
299801 MB TULARE	444	39	8.78		32	5									
299801 - Vote by Mail	444	1	0.23		1	0									
299801 - All-Mail Precincts	444	326	73.42		282	42									
299802 MB TULARE	1408	102	7.24		69	27									
299802 - Vote by Mail	1408	1	0.07		1	0									
299802 - All-Mail Precincts	1408	979	69.53		738	215									
299803 MB TULARE	3	0	0.00		0	0									
299803 - Vote by Mail	3	0	0.00		0	0									
299803 - All-Mail Precincts	3	2	66.67		2	0									
299804 MB TULARE	831	73	8.78		50	19									
299804 - Vote by Mail	831	0	0.00		0	0									
299804 - All-Mail Precincts	831	577	69.43		484	76									
299806 MB WAUKENA	244	20	8.20		12	7									
299806 - Vote by Mail	244	0	0.00		0	0									
299806 - All-Mail Precincts	244	171	70.08		140	29									
299807 MB TULARE	17	2	11.76		2	0									
299807 - Vote by Mail	17	0	0.00		0	0									
299807 - All-Mail Precincts	17	12	70.59		12	0									
306001 VISALIA COMM CHURCH	2125	717	33.74		474	202									
306001 - Vote by Mail	2125	939	44.19		630	270									
306001 - All-Mail Precincts	2125	7	0.33		6	1									
306003 VISALIA NAZ 1	1153	420	36.43		274	124									
306003 - Vote by Mail	1153	526	45.62		372	135									
306003 - All-Mail Precincts	1153	0	0.00		0	0									
306008 VISALIA CONV CTR	1298	468	36.06		302	145									
306008 - Vote by Mail	1298	450	34.67		285	143									
306008 - All-Mail Precincts	1298	1	0.08		1	0									
306009 SEVENTH DAY ADVEN	2043	754	36.91		488	225									
306009 - Vote by Mail	2043	829	40.58		557	236									
306009 - All-Mail Precincts	2043	2	0.10		1	0									
306013 GATEWAY CHURCH VI	1403	542	38.63		376	142									
306013 - Vote by Mail	1403	587	41.84		432	143									
306013 - All-Mail Precincts	1403	5	0.36		4	0									
306014 VISALIA COMM CHURCH	1750	678	38.74		496	146									
306014 - Vote by Mail	1750	705	40.29		481	196									
306014 - All-Mail Precincts	1750	6	0.34		5	1									
306017 CHRIST LUTHERAN 1	1575	581	36.89		399	143									
306017 - Vote by Mail	1575	550	34.92		344	183									
306017 - All-Mail Precincts	1575	2	0.13		2	0									
306019 CHRIST LUTHERAN 2	1679	543	32.34		335	180									

	NON-PARTISAN US REPRESENTATIVE 22ND DISTRICT															
	Registration	Ballots Cast	Turnout (%)		DEVIN G. NUNES	LOUIE J. CAMPOS										
306019 - Vote by Mail	1679	711	42.35		442	234										
306019 - All-Mail Precincts	1679	7	0.42		6	1										
306021 FIRST ASSEMBLY 1	1832	692	37.77		500	163										
306021 - Vote by Mail	1832	843	46.02		598	202										
306021 - All-Mail Precincts	1832	2	0.11		2	0										
306029 THE ROAD	1391	497	35.73		326	144										
306029 - Vote by Mail	1391	552	39.68		378	154										
306029 - All-Mail Precincts	1391	3	0.22		3	0										
306036 VISALIA NAZ 2	1817	620	34.12		400	189										
306036 - Vote by Mail	1817	720	39.63		474	210										
306036 - All-Mail Precincts	1817	7	0.39		3	3										
306037 HEART OF THE VALLEY	751	317	42.21		224	80										
306037 - Vote by Mail	751	292	38.88		197	83										
306037 - All-Mail Precincts	751	1	0.13		1	0										
306040 SEQUOIA BAPTIST	1434	518	36.12		335	156										
306040 - Vote by Mail	1434	611	42.61		405	182										
306040 - All-Mail Precincts	1434	4	0.28		3	1										
306043 FIRST ASSEMBLY 2	1178	438	37.18		332	82										
306043 - Vote by Mail	1178	600	50.93		460	128										
306043 - All-Mail Precincts	1178	0	0.00		0	0										
306801 MB VISALIA	144	15	10.42		11	4										
306801 - Vote by Mail	144	0	0.00		0	0										
306801 - All-Mail Precincts	144	78	54.17		53	21										
306802 MB VISALIA	476	46	9.66		40	6										
306802 - Vote by Mail	476	0	0.00		0	0										
306802 - All-Mail Precincts	476	381	80.04		301	62										
306803 MB VISALIA	682	86	12.61		42	37										
306803 - Vote by Mail	682	0	0.00		0	0										
306803 - All-Mail Precincts	682	408	59.82		244	144										
306804 MB VISALIA	885	86	9.72		50	29										
306804 - Vote by Mail	885	1	0.11		1	0										
306804 - All-Mail Precincts	885	557	62.94		367	172										
306805 MB VISALIA	23	1	4.35		1	0										
306805 - Vote by Mail	23	0	0.00		0	0										
306805 - All-Mail Precincts	23	8	34.78		4	3										
306806 MB VISALIA	220	22	10.00		15	7										
306806 - Vote by Mail	220	1	0.45		1	0										
306806 - All-Mail Precincts	220	152	69.09		89	51										
306807 MB VISALIA	646	92	14.24		52	26										
306807 - Vote by Mail	646	1	0.15		0	1										
306807 - All-Mail Precincts	646	399	61.76		207	173										
306808 MB VISALIA	802	74	9.23		33	40										
306808 - Vote by Mail	802	0	0.00		0	0										
306808 - All-Mail Precincts	802	387	48.25		164	199										
306910 ST. PAULS PARISH	1303	497	38.14		351	124										
306910 - Vote by Mail	1303	567	43.51		387	164										
306910 - All-Mail Precincts	1303	1	0.08		0	1										
306912 SONS OF ITALY 1	2053	802	39.06		563	205										
306912 - Vote by Mail	2053	852	41.50		604	218										
306912 - All-Mail Precincts	2053	6	0.29		3	3										
306914 FIRST CHRISTIAN VISA	1531	567	37.03		395	147										
306914 - Vote by Mail	1531	730	47.68		553	153										
306914 - All-Mail Precincts	1531	5	0.33		2	3										
306915 ANTHONY COMM CEN	1611	482	29.92		179	269										
306915 - Vote by Mail	1611	396	24.58		132	245										
306915 - All-Mail Precincts	1611	2	0.12		0	1										
306918 MANUEL HERNANDEZ	583	207	35.51		98	87										
306918 - Vote by Mail	583	215	36.88		105	98										
306918 - All-Mail Precincts	583	1	0.17		1	0										
306923 SONS OF ITALY 3	1909	645	33.79		385	233										
306923 - Vote by Mail	1909	844	44.21		508	299										

	NON-PARTISAN US REPRESENTATIVE 22ND DISTRICT															
	Registration	Ballots Cast	Turnout (%)		DEVIN G. NUNES	LOUIE J. CAMPOS										
306923 - All-Mail Precincts	1909	1	0.05		1	0										
306931 WYNDHAM HOTEL	1744	623	35.72		455	143										
306931 - Vote by Mail	1744	848	48.62		640	174										
306931 - All-Mail Precincts	1744	1	0.06		1	0										
306933 SONS OF ITALY 4	2032	713	35.09		487	190										
306933 - Vote by Mail	2032	929	45.72		680	222										
306933 - All-Mail Precincts	2032	2	0.10		0	2										
306955 SONS OF ITALY 2	1581	576	36.43		423	130										
306955 - Vote by Mail	1581	740	46.81		563	157										
306955 - All-Mail Precincts	1581	4	0.25		3	0										
399801 MB VISALIA	3	1	33.33		1	0										
399801 - Vote by Mail	3	0	0.00		0	0										
399801 - All-Mail Precincts	3	2	66.67		2	0										
399802 MB GOSHEN	28	3	10.71		1	2										
399802 - Vote by Mail	28	0	0.00		0	0										
399802 - All-Mail Precincts	28	22	78.57		19	3										
399803 MB VISALIA	504	46	9.13		32	10										
399803 - Vote by Mail	504	0	0.00		0	0										
399803 - All-Mail Precincts	504	396	78.57		320	63										
399804 MB GOSHEN	9	1	11.11		1	0										
399804 - Vote by Mail	9	0	0.00		0	0										
399804 - All-Mail Precincts	9	6	66.67		6	0										
399805 MB VISALIA	30	1	3.33		1	0										
399805 - Vote by Mail	30	0	0.00		0	0										
399805 - All-Mail Precincts	30	27	90.00		25	2										
399806 MB VISALIA	45	2	4.44		2	0										
399806 - Vote by Mail	45	0	0.00		0	0										
399806 - All-Mail Precincts	45	41	91.11		36	2										
399807 MB VISALIA	2	0	0.00		0	0										
399807 - Vote by Mail	2	0	0.00		0	0										
399807 - All-Mail Precincts	2	2	100.00		2	0										
399808 MB GOSHEN	0	0	0.00		0	0										
399808 - Vote by Mail	0	0	0.00		0	0										
399808 - All-Mail Precincts	0	0	0.00		0	0										
401101 DINUBA COMMUNITY	617	242	39.22		103	116										
401101 - Vote by Mail	617	229	37.12		112	108										
401101 - All-Mail Precincts	617	0	0.00		0	0										
401203 DINUBA MEM	1359	530	39.00		238	257										
401203 - Vote by Mail	1359	470	34.58		204	248										
401203 - All-Mail Precincts	1359	0	0.00		0	0										
401306 DINUBA CHRISTIAN	986	392	39.76		230	145										
401306 - Vote by Mail	986	346	35.09		195	131										
401306 - All-Mail Precincts	986	3	0.30		1	2										
401801 MB DINUBA	2151	133	6.18		54	72										
401801 - Vote by Mail	2151	0	0.00		0	0										
401801 - All-Mail Precincts	2151	1113	51.74		480	563										
401802 MB DINUBA	1536	113	7.36		57	48										
401802 - Vote by Mail	1536	1	0.07		0	1										
401802 - All-Mail Precincts	1536	981	63.87		616	326										
406801 MB VISALIA	294	41	13.95		13	27										
406801 - Vote by Mail	294	0	0.00		0	0										
406801 - All-Mail Precincts	294	163	55.44		76	82										
406905 BOY SCOUTS 2	617	187	30.31		103	68										
406905 - Vote by Mail	617	208	33.71		131	68										
406905 - All-Mail Precincts	617	0	0.00		0	0										
406917 MANUEL HERNANDEZ	1547	550	35.55		343	182										
406917 - Vote by Mail	1547	646	41.76		419	200										
406917 - All-Mail Precincts	1547	0	0.00		0	0										
406920 BOY SCOUTS 1	965	287	29.74		98	172										
406920 - Vote by Mail	965	294	30.47		117	162										
406920 - All-Mail Precincts	965	1	0.10		0	1										

	NON-PARTISAN US REPRESENTATIVE 22ND DISTRICT														
	Registration	Ballots Cast	Turnout (%)		DEVIN G. NUNES	LOUIE J. CAMPOS									
407001 WOODLAKE MEM 1	395	133	33.67		56	66									
407001 - Vote by Mail	395	121	30.63		43	66									
407001 - All-Mail Precincts	395	0	0.00		0	0									
407004 WOODLAKE MEM 2	963	406	42.16		177	191									
407004 - Vote by Mail	963	292	30.32		115	161									
407004 - All-Mail Precincts	963	0	0.00		0	0									
407801 MB WOODLAKE	346	26	7.51		7	17									
407801 - Vote by Mail	346	0	0.00		0	0									
407801 - All-Mail Precincts	346	190	54.91		72	108									
407802 MB WOODLAKE	232	18	7.76		8	10									
407802 - Vote by Mail	232	0	0.00		0	0									
407802 - All-Mail Precincts	232	131	56.47		60	64									
499006 GOSHEN CSD	573	237	41.36		98	119									
499006 - Vote by Mail	573	133	23.21		50	76									
499006 - All-Mail Precincts	573	0	0.00		0	0									
499044 KINGS RIVER SCHOOL	305	180	59.02		153	22									
499044 - Vote by Mail	305	135	44.26		115	20									
499044 - All-Mail Precincts	305	0	0.00		0	0									
499102 VALLEY OAK	821	303	36.91		245	49									
499102 - Vote by Mail	821	415	50.55		333	66									
499102 - All-Mail Precincts	821	0	0.00		0	0									
499126 CUTLER SCHOOL	338	134	39.64		45	73									
499126 - Vote by Mail	338	115	34.02		38	71									
499126 - All-Mail Precincts	338	0	0.00		0	0									
499132 OROSI MEM	371	196	52.83		79	102									
499132 - Vote by Mail	371	141	38.01		76	60									
499132 - All-Mail Precincts	371	0	0.00		0	0									
499249 IVANHOE MEM	724	272	37.57		121	131									
499249 - Vote by Mail	724	219	30.25		86	122									
499249 - All-Mail Precincts	724	1	0.14		1	0									
499801 MB MONSON SULTANA	2622	170	6.48		118	39									
499801 - Vote by Mail	2622	0	0.00		0	0									
499801 - All-Mail Precincts	2622	1690	64.45		1249	385									
499802 MB GOSHEN	170	12	7.06		11	1									
499802 - Vote by Mail	170	0	0.00		0	0									
499802 - All-Mail Precincts	170	112	65.88		72	34									
499803 MB GOSHEN	52	2	3.85		1	1									
499803 - Vote by Mail	52	0	0.00		0	0									
499803 - All-Mail Precincts	52	34	65.38		25	9									
499804 MB VISALIA	819	83	10.13		39	38									
499804 - Vote by Mail	819	0	0.00		0	0									
499804 - All-Mail Precincts	819	545	66.54		334	187									
499805 MB VISALIA	0	2	0.00		0	2									
499805 - Vote by Mail	0	0	0.00		0	0									
499805 - All-Mail Precincts	0	0	0.00		0	0									
499806 MB VISALIA	1620	130	8.02		97	27									
499806 - Vote by Mail	1620	0	0.00		0	0									
499806 - All-Mail Precincts	1620	1174	72.47		951	184									
499807 MB VISALIA	107	13	12.15		9	3									
499807 - Vote by Mail	107	1	0.93		1	0									
499807 - All-Mail Precincts	107	80	74.77		65	13									
499808 MB WOODLAKE	287	32	11.15		19	10									
499808 - Vote by Mail	287	0	0.00		0	0									
499808 - All-Mail Precincts	287	163	56.79		94	62									
499809 MB GOSHEN	138	14	10.14		7	4									
499809 - Vote by Mail	138	0	0.00		0	0									
499809 - All-Mail Precincts	138	61	44.20		27	33									
499810 MB TRAVER	656	30	4.57		22	6									
499810 - Vote by Mail	656	1	0.15		0	1									
499810 - All-Mail Precincts	656	474	72.26		365	84									
499811 MB CUTLER OROSI	1162	87	7.49		43	40									

	NON-PARTISAN US REPRESENTATIVE 22ND DISTRICT															
	Registration	Ballots Cast	Turnout (%)		DEVIN G. NUNES	LOUIE J. CAMPOS										
499811 - Vote by Mail	1162	0	0.00		0	0										
499811 - All-Mail Precincts	1162	711	61.19		396	285										
499812 MB CUTLER OROSI	142	11	7.75		4	4										
499812 - Vote by Mail	142	0	0.00		0	0										
499812 - All-Mail Precincts	142	100	70.42		61	33										
499813 MB CUTLER OROSI	481	37	7.69		13	22										
499813 - Vote by Mail	481	0	0.00		0	0										
499813 - All-Mail Precincts	481	242	50.31		97	136										
499814 MB CUTLER OROSI	26	0	0.00		0	0										
499814 - Vote by Mail	26	0	0.00		0	0										
499814 - All-Mail Precincts	26	9	34.62		3	5										
499815 MB CUTLER OROSI	924	51	5.52		15	32										
499815 - Vote by Mail	924	0	0.00		0	0										
499815 - All-Mail Precincts	924	526	56.93		201	304										
499816 MB EXETER	140	18	12.86		13	5										
499816 - Vote by Mail	140	0	0.00		0	0										
499816 - All-Mail Precincts	140	109	77.86		87	17										
499817 MB WOODLAKE	64	2	3.13		2	0										
499817 - Vote by Mail	64	0	0.00		0	0										
499817 - All-Mail Precincts	64	46	71.88		35	11										
499818 MB WOODLAKE	223	28	12.56		22	5										
499818 - Vote by Mail	223	0	0.00		0	0										
499818 - All-Mail Precincts	223	161	72.20		127	27										
Precinct Totals	116300	32080	27.58		20028	10204										
Vote by Mail Totals	116300	30775	26.46		20065	9487										
All-Mail Precincts Totals	116300	24561	21.12		16082	7481										
Grand Totals	116300	87416	75.16		56175	27172										
California	116300	87416	75.16		56175	27172										
22nd Congressional District	116300	87416	75.16		56175	27172										
14th State Senate District	27639	19476	70.47		10692	7774										
16th State Senate District	88661	67940	76.63		45483	19398										
23rd State Assembly District	206	159	77.18		102	48										
26th State Assembly District	116094	87257	75.16		56073	27124										
1st Equalization Board	116300	87416	75.16		56175	27172										
1st Supervisorial District	26705	20136	75.40		12813	6325										
2nd Supervisorial District	24547	18243	74.32		12174	5273										
3rd Supervisorial District	40275	31348	77.83		20995	8952										
4th Supervisorial District	24773	17689	71.40		10193	6622										
Tulare County	116300	87416	75.16		56175	27172										
City of Dinuba	6649	4553	68.48		2290	2017										
City of Exeter	4161	3366	80.89		2434	779										
City of Farmersville	2733	1705	62.39		754	857										
City of Lindsay	2693	1934	71.82		827	980										
City of Tulare	21600	15938	73.79		10349	4853										
City of Visalia	56067	43003	76.70		28243	12764										
City of Woodlake	1936	1317	68.03		538	683										
Unincorporated	20461	15600	76.24		10740	4239										

	NON-PARTISAN US REPRESENTATIVE 23RD DISTRICT														
	Registration	Ballots Cast	Turnout (%)		WENDY REED	KEVIN MCCARTHY									
199307 THREE RIVERS MEM 2	317	150	47.32		65	75									
199307 - Vote by Mail	317	143	45.11		66	72									
199307 - All-Mail Precincts	317	0	0.00		0	0									
199320 THREE RIVERS MEM 1	937	330	35.22		139	168									
199320 - Vote by Mail	937	503	53.68		210	265									
199320 - All-Mail Precincts	937	1	0.11		0	0									
199822 MB YOKOHL VALLEY	46	2	4.35		1	0									
199822 - Vote by Mail	46	0	0.00		0	0									
199822 - All-Mail Precincts	46	35	76.09		9	26									
199823 MB EXETER	4	1	25.00		0	0									
199823 - Vote by Mail	4	0	0.00		0	0									
199823 - All-Mail Precincts	4	4	100.00		4	0									
199824 MB YOKOHL VALLEY	158	15	9.49		3	3									
199824 - Vote by Mail	158	0	0.00		0	0									
199824 - All-Mail Precincts	158	96	60.76		31	62									
199825 MB THREE RIVERS	0	0	0.00		0	0									
199825 - Vote by Mail	0	0	0.00		0	0									
199825 - All-Mail Precincts	0	0	0.00		0	0									
199826 MB LEMON COVE	555	38	6.85		4	16									
199826 - Vote by Mail	555	0	0.00		0	0									
199826 - All-Mail Precincts	555	426	76.76		89	319									
199827 MB LEMON COVE	298	39	13.09		14	16									
199827 - Vote by Mail	298	0	0.00		0	0									
199827 - All-Mail Precincts	298	224	75.17		101	113									
199828 MB THREE RIVERS	413	36	8.72		11	19									
199828 - Vote by Mail	413	0	0.00		0	0									
199828 - All-Mail Precincts	413	332	80.39		72	248									
199829 MB THREE RIVERS	11	2	18.18		1	1									
199829 - Vote by Mail	11	0	0.00		0	0									
199829 - All-Mail Precincts	11	8	72.73		2	6									
199830 MB LINDSAY	358	48	13.41		5	21									
199830 - Vote by Mail	358	0	0.00		0	0									
199830 - All-Mail Precincts	358	241	67.32		69	158									
199831 MB LINDSAY	64	6	9.38		2	2									
199831 - Vote by Mail	64	0	0.00		0	0									
199831 - All-Mail Precincts	64	46	71.88		8	36									
199833 MB WOODLAKE	0	0	0.00		0	0									
199833 - Vote by Mail	0	0	0.00		0	0									
199833 - All-Mail Precincts	0	0	0.00		0	0									
199835 MB EXETER	167	27	16.17		1	16									
199835 - Vote by Mail	167	0	0.00		0	0									
199835 - All-Mail Precincts	167	121	72.46		19	93									
199836 MB YOKOHL VALLEY	0	0	0.00		0	0									
199836 - Vote by Mail	0	0	0.00		0	0									
199836 - All-Mail Precincts	0	0	0.00		0	0									
199837 MB STRATHMORE	1197	124	10.36		34	61									
199837 - Vote by Mail	1197	0	0.00		0	0									
199837 - All-Mail Precincts	1197	780	65.16		304	448									
199838 MB LINDSAY	22	2	9.09		0	1									
199838 - Vote by Mail	22	0	0.00		0	0									
199838 - All-Mail Precincts	22	16	72.73		7	9									
199839 MB STRATHMORE	343	25	7.29		3	10									
199839 - Vote by Mail	343	0	0.00		0	0									
199839 - All-Mail Precincts	343	247	72.01		58	179									
199840 MB LINDSAY	5	1	20.00		1	0									
199840 - Vote by Mail	5	0	0.00		0	0									
199840 - All-Mail Precincts	5	4	80.00		2	1									
199843 MB PORTERVILLE	6	1	16.67		0	1									
199843 - Vote by Mail	6	0	0.00		0	0									
199843 - All-Mail Precincts	6	5	83.33		0	5									
199844 MB STRATHMORE	157	16	10.19		5	9									

**TULARE COUNTY Statement of Vote**  
**TUL\_20161108\_E**

[illegible]



[illegible]

[illegible]



	NON-PARTISAN STATE ASSEMBLY 23RD DISTRICT															
	Registration	Ballots Cast	Turnout (%)		JIM PATTERSON	GWEN L. MORRIS										
199307 THREE RIVERS MEM 2	317	150	47.32		78	36										
199307 - Vote by Mail	317	143	45.11		81	38										
199307 - All-Mail Precincts	317	0	0.00		0	0										
199320 THREE RIVERS MEM 1	937	330	35.22		173	82										
199320 - Vote by Mail	937	503	53.68		267	139										
199320 - All-Mail Precincts	937	1	0.11		0	0										
199822 MB YOKOHL VALLEY	46	2	4.35		0	1										
199822 - Vote by Mail	46	0	0.00		0	0										
199822 - All-Mail Precincts	46	35	76.09		28	2										
199827 MB LEMON COVE	298	39	13.09		15	11										
199827 - Vote by Mail	298	0	0.00		0	0										
199827 - All-Mail Precincts	298	224	75.17		126	53										
199828 MB THREE RIVERS	413	36	8.72		21	5										
199828 - Vote by Mail	413	0	0.00		0	0										
199828 - All-Mail Precincts	413	332	80.39		228	64										
199829 MB THREE RIVERS	11	2	18.18		1	0										
199829 - Vote by Mail	11	0	0.00		0	0										
199829 - All-Mail Precincts	11	8	72.73		6	0										
199836 MB YOKOHL VALLEY	0	0	0.00		0	0										
199836 - Vote by Mail	0	0	0.00		0	0										
199836 - All-Mail Precincts	0	0	0.00		0	0										
499812 MB CUTLER OROSI	142	11	7.75		2	3										
499812 - Vote by Mail	142	0	0.00		0	0										
499812 - All-Mail Precincts	142	100	70.42		69	13										
499817 MB WOODLAKE	64	2	3.13		0	1										
499817 - Vote by Mail	64	0	0.00		0	0										
499817 - All-Mail Precincts	64	46	71.88		33	10										
499821 MB CUTLER OROSI	84	7	8.33		4	1										
499821 - Vote by Mail	84	0	0.00		0	0										
499821 - All-Mail Precincts	84	71	84.52		54	8										
499822 MB WOODLAKE	477	37	7.76		16	5										
499822 - Vote by Mail	477	0	0.00		0	0										
499822 - All-Mail Precincts	477	375	78.62		273	53										
499823 MB WOODLAKE	180	12	6.67		3	1										
499823 - Vote by Mail	180	0	0.00		0	0										
499823 - All-Mail Precincts	180	125	69.44		90	17										
499824 MB WOODLAKE	260	26	10.00		15	2										
499824 - Vote by Mail	260	0	0.00		0	0										
499824 - All-Mail Precincts	260	185	71.15		140	23										
599807 MB THREE RIVERS	0	0	0.00		0	0										
599807 - Vote by Mail	0	0	0.00		0	0										
599807 - All-Mail Precincts	0	0	0.00		0	0										
599808 MB YOKOHL VALLEY	12	2	16.67		0	1										
599808 - Vote by Mail	12	0	0.00		0	0										
599808 - All-Mail Precincts	12	10	83.33		6	4										
599811 MB SPRINGVILLE	8	1	12.50		0	0										
599811 - Vote by Mail	8	0	0.00		0	0										
599811 - All-Mail Precincts	8	6	75.00		5	0										
599812 MB SPRINGVILLE	75	5	6.67		2	0										
599812 - Vote by Mail	75	0	0.00		0	0										
599812 - All-Mail Precincts	75	60	80.00		37	12										
Precinct Totals	3324	662	19.92		330	149										
Vote by Mail Totals	3324	646	19.43		348	177										
All-Mail Precincts Totals	3324	1578	47.47		1095	259										
Grand Totals	3324	2886	86.82		1773	585										
California	3324	2886	86.82		1773	585										
22nd Congressional District	206	159	77.18		104	27										



	NON-PARTISAN STATE ASSEMBLY 26TH DISTRICT															
	Registration	Ballots Cast	Turnout (%)		DEVON MATHIS	RUBEN MACARENO										
102004 EXETER MEM 1	724	390	53.87		244	126										
102004 - Vote by Mail	724	294	40.61		188	82										
102004 - All-Mail Precincts	724	0	0.00		0	0										
102022 EXETER MEM 2	308	125	40.58		76	40										
102022 - Vote by Mail	308	101	32.79		59	38										
102022 - All-Mail Precincts	308	0	0.00		0	0										
102801 MB EXETER	2797	232	8.29		148	65										
102801 - Vote by Mail	2797	1	0.04		1	0										
102801 - All-Mail Precincts	2797	1973	70.54		1421	469										
102802 MB EXETER	332	16	4.82		14	2										
102802 - Vote by Mail	332	0	0.00		0	0										
102802 - All-Mail Precincts	332	234	70.48		179	44										
102803 MB EXETER	0	0	0.00		0	0										
102803 - Vote by Mail	0	0	0.00		0	0										
102803 - All-Mail Precincts	0	0	0.00		0	0										
103003 LINDSAY MEM	715	434	60.70		134	258										
103003 - Vote by Mail	715	251	35.10		99	134										
103003 - All-Mail Precincts	715	0	0.00		0	0										
103801 MB LINDSAY	1978	117	5.92		38	71										
103801 - Vote by Mail	1978	2	0.10		0	2										
103801 - All-Mail Precincts	1978	1130	57.13		379	692										
106002 SIERRA BAPTIST 2	1930	781	40.47		500	222										
106002 - Vote by Mail	1930	777	40.26		510	216										
106002 - All-Mail Precincts	1930	0	0.00		0	0										
106003 CAL FIRE 1	1707	625	36.61		413	156										
106003 - Vote by Mail	1707	662	38.78		428	207										
106003 - All-Mail Precincts	1707	3	0.18		3	0										
106004 SIERRA BAPTIST 1	2504	865	34.54		524	276										
106004 - Vote by Mail	2504	1015	40.54		675	282										
106004 - All-Mail Precincts	2504	3	0.12		1	2										
106007 CAL FIRE 2	1320	548	41.52		396	122										
106007 - Vote by Mail	1320	601	45.53		416	155										
106007 - All-Mail Precincts	1320	4	0.30		4	0										
106801 MB VISALIA	212	8	3.77		6	1										
106801 - Vote by Mail	212	1	0.47		1	0										
106801 - All-Mail Precincts	212	162	76.42		117	38										
106802 MB VISALIA	433	41	9.47		24	17										
106802 - Vote by Mail	433	0	0.00		0	0										
106802 - All-Mail Precincts	433	288	66.51		183	87										
106803 MB VISALIA	421	26	6.18		11	11										
106803 - Vote by Mail	421	0	0.00		0	0										
106803 - All-Mail Precincts	421	275	65.32		160	100										
106804 MB VISALIA	153	18	11.76		6	11										
106804 - Vote by Mail	153	0	0.00		0	0										
106804 - All-Mail Precincts	153	61	39.87		26	32										
106901 GRACE COMMUNITY 1	2193	823	37.53		455	304										
106901 - Vote by Mail	2193	790	36.02		448	294										
106901 - All-Mail Precincts	2193	2	0.09		2	0										
106907 GRACE COMMUNITY 2	2117	688	32.50		361	265										
106907 - Vote by Mail	2117	760	35.90		431	284										
106907 - All-Mail Precincts	2117	1	0.05		0	1										
108005 FARMERSVILLE CI HAL	2072	687	33.16		260	372										
108005 - Vote by Mail	2072	628	30.31		222	382										
108005 - All-Mail Precincts	2072	0	0.00		0	0										
108801 MB FARMERSVILLE	661	37	5.60		8	25										
108801 - Vote by Mail	661	0	0.00		0	0										
108801 - All-Mail Precincts	661	353	53.40		131	204										
108802 MB FARMERSVILLE	0	0	0.00		0	0										
108802 - Vote by Mail	0	0	0.00		0	0										
108802 - All-Mail Precincts	0	0	0.00		0	0										
199801 MB LINDSAY	70	4	5.71		4	0										

	NON-PARTISAN STATE ASSEMBLY 26TH DISTRICT															
	Registration	Ballots Cast	Turnout (%)		DEVON MATHIS	RUBEN MACARENO										
199801 - Vote by Mail	70	0	0.00		0	0										
199801 - All-Mail Precincts	70	59	84.29		44	10										
199802 MB LINDSAY	944	76	8.05		50	19										
199802 - Vote by Mail	944	0	0.00		0	0										
199802 - All-Mail Precincts	944	735	77.86		599	104										
199803 MB EXETER	93	9	9.68		4	3										
199803 - Vote by Mail	93	0	0.00		0	0										
199803 - All-Mail Precincts	93	68	73.12		54	11										
199804 MB FARMERSVILLE	210	17	8.10		13	3										
199804 - Vote by Mail	210	0	0.00		0	0										
199804 - All-Mail Precincts	210	143	68.10		104	32										
199805 MB FARMERSVILLE	682	66	9.68		50	12										
199805 - Vote by Mail	682	0	0.00		0	0										
199805 - All-Mail Precincts	682	503	73.75		410	73										
199806 MB LINDSAY	934	67	7.17		28	33										
199806 - Vote by Mail	934	0	0.00		0	0										
199806 - All-Mail Precincts	934	624	66.81		314	282										
199807 MB SUNDALE	27	2	7.41		2	0										
199807 - Vote by Mail	27	0	0.00		0	0										
199807 - All-Mail Precincts	27	24	88.89		23	1										
199808 MB TULARE	26	0	0.00		0	0										
199808 - Vote by Mail	26	0	0.00		0	0										
199808 - All-Mail Precincts	26	23	88.46		19	2										
199809 MB STRATHMORE	248	16	6.45		6	9										
199809 - Vote by Mail	248	0	0.00		0	0										
199809 - All-Mail Precincts	248	139	56.05		82	53										
199810 MB TULARE	0	1	0.00		1	0										
199810 - Vote by Mail	0	0	0.00		0	0										
199810 - All-Mail Precincts	0	0	0.00		0	0										
199811 MB STRATHMORE	106	7	6.60		5	2										
199811 - Vote by Mail	106	0	0.00		0	0										
199811 - All-Mail Precincts	106	83	78.30		64	16										
199812 MB WOODVILLE	283	46	16.25		14	28										
199812 - Vote by Mail	283	1	0.35		0	0										
199812 - All-Mail Precincts	283	165	58.30		68	87										
199813 MB WOODVILLE	0	0	0.00		0	0										
199813 - Vote by Mail	0	0	0.00		0	0										
199813 - All-Mail Precincts	0	0	0.00		0	0										
199814 MB VISALIA	0	0	0.00		0	0										
199814 - Vote by Mail	0	0	0.00		0	0										
199814 - All-Mail Precincts	0	0	0.00		0	0										
199815 MB WOODVILLE	0	0	0.00		0	0										
199815 - Vote by Mail	0	0	0.00		0	0										
199815 - All-Mail Precincts	0	0	0.00		0	0										
199816 MB FARMERSVILLE	6	0	0.00		0	0										
199816 - Vote by Mail	6	0	0.00		0	0										
199816 - All-Mail Precincts	6	3	50.00		2	1										
199817 MB VISALIA	466	51	10.94		30	19										
199817 - Vote by Mail	466	0	0.00		0	0										
199817 - All-Mail Precincts	466	324	69.53		229	84										
199818 MB FARMERSVILLE	40	5	12.50		3	2										
199818 - Vote by Mail	40	0	0.00		0	0										
199818 - All-Mail Precincts	40	27	67.50		18	7										
199819 MB FARMERSVILLE	55	6	10.91		5	0										
199819 - Vote by Mail	55	0	0.00		0	0										
199819 - All-Mail Precincts	55	46	83.64		39	3										
199820 MB FARMERSVILLE	0	0	0.00		0	0										
199820 - Vote by Mail	0	0	0.00		0	0										
199820 - All-Mail Precincts	0	0	0.00		0	0										
199821 MB FARMERSVILLE	99	9	9.09		2	7										
199821 - Vote by Mail	99	0	0.00		0	0										

	NON-PARTISAN STATE ASSEMBLY 26TH DISTRICT															
	Registration	Ballots Cast	Turnout (%)		DEVON MATHIS	RUBEN MACARENO										
199821 - All-Mail Precincts	99	71	71.72		30	37										
199823 MB EXETER	4	1	25.00		0	1										
199823 - Vote by Mail	4	0	0.00		0	0										
199823 - All-Mail Precincts	4	4	100.00		0	4										
199824 MB YOKOHL VALLEY	158	15	9.49		6	9										
199824 - Vote by Mail	158	0	0.00		0	0										
199824 - All-Mail Precincts	158	96	60.76		65	27										
199825 MB THREE RIVERS	0	0	0.00		0	0										
199825 - Vote by Mail	0	0	0.00		0	0										
199825 - All-Mail Precincts	0	0	0.00		0	0										
199826 MB LEMON COVE	555	38	6.85		23	12										
199826 - Vote by Mail	555	0	0.00		0	0										
199826 - All-Mail Precincts	555	426	76.76		336	78										
199830 MB LINDSAY	358	48	13.41		32	15										
199830 - Vote by Mail	358	0	0.00		0	0										
199830 - All-Mail Precincts	358	241	67.32		158	70										
199831 MB LINDSAY	64	6	9.38		3	2										
199831 - Vote by Mail	64	0	0.00		0	0										
199831 - All-Mail Precincts	64	46	71.88		37	6										
199832 MB EXETER	2	0	0.00		0	0										
199832 - Vote by Mail	2	0	0.00		0	0										
199832 - All-Mail Precincts	2	2	100.00		0	2										
199833 MB WOODLAKE	0	0	0.00		0	0										
199833 - Vote by Mail	0	0	0.00		0	0										
199833 - All-Mail Precincts	0	0	0.00		0	0										
199834 MB WOODLAKE	9	1	11.11		1	0										
199834 - Vote by Mail	9	0	0.00		0	0										
199834 - All-Mail Precincts	9	7	77.78		7	0										
199835 MB EXETER	167	27	16.17		20	4										
199835 - Vote by Mail	167	0	0.00		0	0										
199835 - All-Mail Precincts	167	121	72.46		90	21										
199837 MB STRATHMORE	1197	124	10.36		64	53										
199837 - Vote by Mail	1197	0	0.00		0	0										
199837 - All-Mail Precincts	1197	780	65.16		444	305										
199838 MB LINDSAY	22	2	9.09		1	0										
199838 - Vote by Mail	22	0	0.00		0	0										
199838 - All-Mail Precincts	22	16	72.73		8	7										
199839 MB STRATHMORE	343	25	7.29		14	10										
199839 - Vote by Mail	343	0	0.00		0	0										
199839 - All-Mail Precincts	343	247	72.01		176	58										
199840 MB LINDSAY	5	1	20.00		1	0										
199840 - Vote by Mail	5	0	0.00		0	0										
199840 - All-Mail Precincts	5	4	80.00		3	0										
199841 MB LINDSAY	109	19	17.43		8	10										
199841 - Vote by Mail	109	0	0.00		0	0										
199841 - All-Mail Precincts	109	64	58.72		45	13										
199842 MB WOODVILLE	69	12	17.39		1	11										
199842 - Vote by Mail	69	0	0.00		0	0										
199842 - All-Mail Precincts	69	33	47.83		11	19										
199843 MB PORTERVILLE	6	1	16.67		1	0										
199843 - Vote by Mail	6	0	0.00		0	0										
199843 - All-Mail Precincts	6	5	83.33		5	0										
199844 MB STRATHMORE	157	16	10.19		9	6										
199844 - Vote by Mail	157	0	0.00		0	0										
199844 - All-Mail Precincts	157	111	70.70		79	25										
199845 MB STRATHMORE	12	1	8.33		0	0										
199845 - Vote by Mail	12	0	0.00		0	0										
199845 - All-Mail Precincts	12	8	66.67		5	1										
199846 MB PORTERVILLE	0	0	0.00		0	0										
199846 - Vote by Mail	0	0	0.00		0	0										
199846 - All-Mail Precincts	0	0	0.00		0	0										



	NON-PARTISAN STATE ASSEMBLY 26TH DISTRICT															
	Registration	Ballots Cast	Turnout (%)		DEVON MATHIS	RUBEN MACARENO										
199847 MB PORTERVILLE	53	0	0.00		0	0										
199847 - Vote by Mail	53	0	0.00		0	0										
199847 - All-Mail Precincts	53	39	73.58		35	3										
199848 MB STRATHMORE	5	0	0.00		0	0										
199848 - Vote by Mail	5	0	0.00		0	0										
199848 - All-Mail Precincts	5	5	100.00		4	1										
199849 MB STRATHMORE	2	2	100.00		0	2										
199849 - Vote by Mail	2	0	0.00		0	0										
199849 - All-Mail Precincts	2	0	0.00		0	0										
199850 MB WOODVILLE	0	0	0.00		0	0										
199850 - Vote by Mail	0	0	0.00		0	0										
199850 - All-Mail Precincts	0	0	0.00		0	0										
205105 MISSIONARY BAPTIST	1347	523	38.83		220	254										
205105 - Vote by Mail	1347	386	28.66		171	196										
205105 - All-Mail Precincts	1347	4	0.30		4	0										
205106 TULARE CHURCH OF C	1038	341	32.85		123	195										
205106 - Vote by Mail	1038	308	29.67		111	187										
205106 - All-Mail Precincts	1038	0	0.00		0	0										
205201 CHURCH OF CHRIST 1	1955	697	35.65		306	322										
205201 - Vote by Mail	1955	601	30.74		259	309										
205201 - All-Mail Precincts	1955	11	0.56		3	7										
205302 WAYSIDE NAZ 1	338	143	42.31		92	43										
205302 - Vote by Mail	338	119	35.21		72	40										
205302 - All-Mail Precincts	338	0	0.00		0	0										
205304 WAYSIDE NAZ 2	1571	553	35.20		338	168										
205304 - Vote by Mail	1571	603	38.38		383	181										
205304 - All-Mail Precincts	1571	7	0.45		5	1										
205308 TULARE CO AG	1165	401	34.42		162	208										
205308 - Vote by Mail	1165	369	31.67		167	183										
205308 - All-Mail Precincts	1165	4	0.34		4	0										
205401 CHURCH OF CHRIST 2	1583	640	40.43		387	199										
205401 - Vote by Mail	1583	597	37.71		414	144										
205401 - All-Mail Precincts	1583	8	0.51		6	1										
205406 TULARE COMM CHURCH	1337	493	36.87		359	106										
205406 - Vote by Mail	1337	596	44.58		443	124										
205406 - All-Mail Precincts	1337	4	0.30		3	0										
205418 PROSPERITY BAPTIST	291	126	43.30		88	36										
205418 - Vote by Mail	291	134	46.05		109	21										
205418 - All-Mail Precincts	291	3	1.03		3	0										
205501 PROSPERITY BAPTIST	1903	637	33.47		447	150										
205501 - Vote by Mail	1903	862	45.30		628	206										
205501 - All-Mail Precincts	1903	23	1.21		23	0										
205502 TULARE MEM 1	1663	616	37.04		425	165										
205502 - Vote by Mail	1663	655	39.39		474	158										
205502 - All-Mail Precincts	1663	8	0.48		6	2										
205507 TULARE MEM 2	1570	640	40.76		450	153										
205507 - Vote by Mail	1570	668	42.55		463	164										
205507 - All-Mail Precincts	1570	3	0.19		3	0										
205515 WAYSIDE NAZ 3	481	205	42.62		119	72										
205515 - Vote by Mail	481	186	38.67		122	53										
205515 - All-Mail Precincts	481	1	0.21		0	1										
205801 MB TULARE	576	53	9.20		18	29										
205801 - Vote by Mail	576	0	0.00		0	0										
205801 - All-Mail Precincts	576	351	60.94		177	157										
205802 MB TULARE	192	22	11.46		10	10										
205802 - Vote by Mail	192	0	0.00		0	0										
205802 - All-Mail Precincts	192	102	53.13		44	55										
205803 MB TULARE	64	6	9.38		3	2										
205803 - Vote by Mail	64	0	0.00		0	0										
205803 - All-Mail Precincts	64	23	35.94		8	12										
205804 MB TULARE	1246	139	11.16		66	55										

[illegible]

	NON-PARTISAN STATE ASSEMBLY 26TH DISTRICT															
	Registration	Ballots Cast	Turnout (%)		DEVON MATHIS	RUBEN MACARENO										
299810 - All-Mail Precincts	155	111	71.61		92	14										
299811 MB POPLAR	0	0	0.00		0	0										
299811 - Vote by Mail	0	0	0.00		0	0										
299811 - All-Mail Precincts	0	0	0.00		0	0										
299812 MB EARLIMART	54	5	9.26		2	3										
299812 - Vote by Mail	54	0	0.00		0	0										
299812 - All-Mail Precincts	54	29	53.70		21	8										
299813 MB EARLIMART	531	50	9.42		22	24										
299813 - Vote by Mail	531	0	0.00		0	0										
299813 - All-Mail Precincts	531	302	56.87		119	166										
299814 MB POPLAR	2	0	0.00		0	0										
299814 - Vote by Mail	2	0	0.00		0	0										
299814 - All-Mail Precincts	2	1	50.00		0	1										
299815 MB ALPAUGH	0	0	0.00		0	0										
299815 - Vote by Mail	0	0	0.00		0	0										
299815 - All-Mail Precincts	0	0	0.00		0	0										
299816 MB EARLIMART	12	0	0.00		0	0										
299816 - Vote by Mail	12	0	0.00		0	0										
299816 - All-Mail Precincts	12	2	16.67		0	2										
299817 MB ALLENSWORTH	68	8	11.76		2	6										
299817 - Vote by Mail	68	0	0.00		0	0										
299817 - All-Mail Precincts	68	31	45.59		7	24										
299818 MB ALPAUGH	0	0	0.00		0	0										
299818 - Vote by Mail	0	0	0.00		0	0										
299818 - All-Mail Precincts	0	0	0.00		0	0										
299819 MB CORCORAN	61	6	9.84		6	0										
299819 - Vote by Mail	61	0	0.00		0	0										
299819 - All-Mail Precincts	61	46	75.41		40	4										
299820 MB TIPTON	53	3	5.66		3	0										
299820 - Vote by Mail	53	0	0.00		0	0										
299820 - All-Mail Precincts	53	44	83.02		37	4										
299821 MB ALPAUGH	1	0	0.00		0	0										
299821 - Vote by Mail	1	0	0.00		0	0										
299821 - All-Mail Precincts	1	1	100.00		0	1										
299822 MB ALPAUGH	220	20	9.09		9	7										
299822 - Vote by Mail	220	0	0.00		0	0										
299822 - All-Mail Precincts	220	127	57.73		78	39										
299823 MB ALPAUGH	0	0	0.00		0	0										
299823 - Vote by Mail	0	0	0.00		0	0										
299823 - All-Mail Precincts	0	0	0.00		0	0										
299824 MB CORCORAN	1	0	0.00		0	0										
299824 - Vote by Mail	1	0	0.00		0	0										
299824 - All-Mail Precincts	1	1	100.00		0	0										
299825 MB CORCORAN	0	0	0.00		0	0										
299825 - Vote by Mail	0	0	0.00		0	0										
299825 - All-Mail Precincts	0	0	0.00		0	0										
306001 VISALIA COMM CHURCH	2125	717	33.74		446	220										
306001 - Vote by Mail	2125	939	44.19		621	266										
306001 - All-Mail Precincts	2125	7	0.33		5	2										
306003 VISALIA NAZ 1	1153	420	36.43		268	130										
306003 - Vote by Mail	1153	526	45.62		343	159										
306003 - All-Mail Precincts	1153	0	0.00		0	0										
306008 VISALIA CONV CTR	1298	468	36.06		275	168										
306008 - Vote by Mail	1298	450	34.67		269	148										
306008 - All-Mail Precincts	1298	1	0.08		1	0										
306009 SEVENTH DAY ADVEN	2043	754	36.91		472	236										
306009 - Vote by Mail	2043	829	40.58		544	242										
306009 - All-Mail Precincts	2043	2	0.10		1	0										
306013 GATEWAY CHURCH VI	1403	542	38.63		356	140										
306013 - Vote by Mail	1403	587	41.84		414	150										
306013 - All-Mail Precincts	1403	5	0.36		3	2										

	NON-PARTISAN STATE ASSEMBLY 26TH DISTRICT															
	Registration	Ballots Cast	Turnout (%)		DEVON MATHIS	RUBEN MACARENO										
306014 VISALIA COMM CHURCH	1750	678	38.74		459	166										
306014 - Vote by Mail	1750	705	40.29		470	207										
306014 - All-Mail Precincts	1750	6	0.34		5	1										
306017 CHRIST LUTHERAN 1	1575	581	36.89		376	161										
306017 - Vote by Mail	1575	550	34.92		341	179										
306017 - All-Mail Precincts	1575	2	0.13		2	0										
306019 CHRIST LUTHERAN 2	1679	543	32.34		321	189										
306019 - Vote by Mail	1679	711	42.35		449	224										
306019 - All-Mail Precincts	1679	7	0.42		5	2										
306021 FIRST ASSEMBLY 1	1832	692	37.77		470	179										
306021 - Vote by Mail	1832	843	46.02		584	212										
306021 - All-Mail Precincts	1832	2	0.11		1	1										
306029 THE ROAD	1391	497	35.73		322	141										
306029 - Vote by Mail	1391	552	39.68		377	154										
306029 - All-Mail Precincts	1391	3	0.22		2	1										
306036 VISALIA NAZ 2	1817	620	34.12		378	200										
306036 - Vote by Mail	1817	720	39.63		476	205										
306036 - All-Mail Precincts	1817	7	0.39		3	3										
306037 HEART OF THE VALLE	751	317	42.21		219	84										
306037 - Vote by Mail	751	292	38.88		187	91										
306037 - All-Mail Precincts	751	1	0.13		1	0										
306040 SEQUOIA BAPTIST	1434	518	36.12		314	175										
306040 - Vote by Mail	1434	611	42.61		399	187										
306040 - All-Mail Precincts	1434	4	0.28		3	0										
306043 FIRST ASSEMBLY 2	1178	438	37.18		322	92										
306043 - Vote by Mail	1178	600	50.93		463	118										
306043 - All-Mail Precincts	1178	0	0.00		0	0										
306801 MB VISALIA	144	15	10.42		11	3										
306801 - Vote by Mail	144	0	0.00		0	0										
306801 - All-Mail Precincts	144	78	54.17		47	27										
306802 MB VISALIA	476	46	9.66		40	3										
306802 - Vote by Mail	476	0	0.00		0	0										
306802 - All-Mail Precincts	476	381	80.04		292	62										
306803 MB VISALIA	682	86	12.61		38	40										
306803 - Vote by Mail	682	0	0.00		0	0										
306803 - All-Mail Precincts	682	408	59.82		238	157										
306804 MB VISALIA	885	86	9.72		49	30										
306804 - Vote by Mail	885	1	0.11		0	1										
306804 - All-Mail Precincts	885	557	62.94		368	167										
306805 MB VISALIA	23	1	4.35		1	0										
306805 - Vote by Mail	23	0	0.00		0	0										
306805 - All-Mail Precincts	23	8	34.78		4	3										
306806 MB VISALIA	220	22	10.00		14	7										
306806 - Vote by Mail	220	1	0.45		1	0										
306806 - All-Mail Precincts	220	152	69.09		94	48										
306807 MB VISALIA	646	92	14.24		39	39										
306807 - Vote by Mail	646	1	0.15		0	1										
306807 - All-Mail Precincts	646	399	61.76		196	176										
306808 MB VISALIA	802	74	9.23		19	53										
306808 - Vote by Mail	802	0	0.00		0	0										
306808 - All-Mail Precincts	802	387	48.25		136	224										
306910 ST. PAULS PARISH	1303	497	38.14		349	121										
306910 - Vote by Mail	1303	567	43.51		386	163										
306910 - All-Mail Precincts	1303	1	0.08		0	1										
306912 SONS OF ITALY 1	2053	802	39.06		526	227										
306912 - Vote by Mail	2053	852	41.50		560	242										
306912 - All-Mail Precincts	2053	6	0.29		3	3										
306914 FIRST CHRISTIAN VISALIA	1531	567	37.03		382	153										
306914 - Vote by Mail	1531	730	47.68		528	167										
306914 - All-Mail Precincts	1531	5	0.33		3	1										
306915 ANTHONY COMM CENT	1611	482	29.92		128	314										

	NON-PARTISAN STATE ASSEMBLY 26TH DISTRICT															
	Registration	Ballots Cast	Turnout (%)		DEVON MATHIS	RUBEN MACARENO										
306915 - Vote by Mail	1611	396	24.58		116	256										
306915 - All-Mail Precincts	1611	2	0.12		1	0										
306918 MANUEL HERNANDEZ	583	207	35.51		91	90										
306918 - Vote by Mail	583	215	36.88		89	111										
306918 - All-Mail Precincts	583	1	0.17		0	0										
306923 SONS OF ITALY 3	1909	645	33.79		342	261										
306923 - Vote by Mail	1909	844	44.21		469	337										
306923 - All-Mail Precincts	1909	1	0.05		1	0										
306931 WYNDHAM HOTEL	1744	623	35.72		445	145										
306931 - Vote by Mail	1744	848	48.62		612	191										
306931 - All-Mail Precincts	1744	1	0.06		1	0										
306933 SONS OF ITALY 4	2032	713	35.09		452	214										
306933 - Vote by Mail	2032	929	45.72		664	232										
306933 - All-Mail Precincts	2032	2	0.10		0	2										
306955 SONS OF ITALY 2	1581	576	36.43		407	140										
306955 - Vote by Mail	1581	740	46.81		555	163										
306955 - All-Mail Precincts	1581	4	0.25		3	0										
399801 MB VISALIA	3	1	33.33		1	0										
399801 - Vote by Mail	3	0	0.00		0	0										
399801 - All-Mail Precincts	3	2	66.67		2	0										
399802 MB GOSHEN	28	3	10.71		0	3										
399802 - Vote by Mail	28	0	0.00		0	0										
399802 - All-Mail Precincts	28	22	78.57		17	5										
399803 MB VISALIA	504	46	9.13		34	9										
399803 - Vote by Mail	504	0	0.00		0	0										
399803 - All-Mail Precincts	504	396	78.57		321	65										
399804 MB GOSHEN	9	1	11.11		0	0										
399804 - Vote by Mail	9	0	0.00		0	0										
399804 - All-Mail Precincts	9	6	66.67		6	0										
399805 MB VISALIA	30	1	3.33		1	0										
399805 - Vote by Mail	30	0	0.00		0	0										
399805 - All-Mail Precincts	30	27	90.00		25	2										
399806 MB VISALIA	45	2	4.44		2	0										
399806 - Vote by Mail	45	0	0.00		0	0										
399806 - All-Mail Precincts	45	41	91.11		33	3										
399807 MB VISALIA	2	0	0.00		0	0										
399807 - Vote by Mail	2	0	0.00		0	0										
399807 - All-Mail Precincts	2	2	100.00		2	0										
399808 MB GOSHEN	0	0	0.00		0	0										
399808 - Vote by Mail	0	0	0.00		0	0										
399808 - All-Mail Precincts	0	0	0.00		0	0										
401101 DINUBA COMMUNITY	617	242	39.22		80	136										
401101 - Vote by Mail	617	229	37.12		99	122										
401101 - All-Mail Precincts	617	0	0.00		0	0										
401203 DINUBA MEM	1359	530	39.00		177	309										
401203 - Vote by Mail	1359	470	34.58		155	292										
401203 - All-Mail Precincts	1359	0	0.00		0	0										
401306 DINUBA CHRISTIAN	986	392	39.76		196	173										
401306 - Vote by Mail	986	346	35.09		166	154										
401306 - All-Mail Precincts	986	3	0.30		1	1										
401801 MB DINUBA	2151	133	6.18		44	78										
401801 - Vote by Mail	2151	0	0.00		0	0										
401801 - All-Mail Precincts	2151	1113	51.74		379	653										
401802 MB DINUBA	1536	113	7.36		49	54										
401802 - Vote by Mail	1536	1	0.07		0	1										
401802 - All-Mail Precincts	1536	981	63.87		573	365										
406801 MB VISALIA	294	41	13.95		11	27										
406801 - Vote by Mail	294	0	0.00		0	0										
406801 - All-Mail Precincts	294	163	55.44		59	90										
406905 BOY SCOUTS 2	617	187	30.31		99	71										
406905 - Vote by Mail	617	208	33.71		131	66										

	NON-PARTISAN STATE ASSEMBLY 26TH DISTRICT															
	Registration	Ballots Cast	Turnout (%)		DEVON MATHIS	RUBEN MACARENO										
406905 - All-Mail Precincts	617	0	0.00		0	0										
406917 MANUEL HERNANDEZ	1547	550	35.55		323	195										
406917 - Vote by Mail	1547	646	41.76		405	206										
406917 - All-Mail Precincts	1547	0	0.00		0	0										
406920 BOY SCOUTS 1	965	287	29.74		64	202										
406920 - Vote by Mail	965	294	30.47		83	199										
406920 - All-Mail Precincts	965	1	0.10		0	1										
407001 WOODLAKE MEM 1	395	133	33.67		46	74										
407001 - Vote by Mail	395	121	30.63		31	82										
407001 - All-Mail Precincts	395	0	0.00		0	0										
407004 WOODLAKE MEM 2	963	406	42.16		142	213										
407004 - Vote by Mail	963	292	30.32		110	166										
407004 - All-Mail Precincts	963	0	0.00		0	0										
407801 MB WOODLAKE	346	26	7.51		3	20										
407801 - Vote by Mail	346	0	0.00		0	0										
407801 - All-Mail Precincts	346	190	54.91		60	120										
407802 MB WOODLAKE	232	18	7.76		8	10										
407802 - Vote by Mail	232	0	0.00		0	0										
407802 - All-Mail Precincts	232	131	56.47		50	70										
499006 GOSHEN CSD	573	237	41.36		69	144										
499006 - Vote by Mail	573	133	23.21		41	81										
499006 - All-Mail Precincts	573	0	0.00		0	0										
499044 KINGS RIVER SCHOOL	305	180	59.02		136	32										
499044 - Vote by Mail	305	135	44.26		115	17										
499044 - All-Mail Precincts	305	0	0.00		0	0										
499102 VALLEY OAK	821	303	36.91		231	57										
499102 - Vote by Mail	821	415	50.55		327	71										
499102 - All-Mail Precincts	821	0	0.00		0	0										
499126 CUTLER SCHOOL	338	134	39.64		29	83										
499126 - Vote by Mail	338	115	34.02		21	90										
499126 - All-Mail Precincts	338	0	0.00		0	0										
499132 OROSI MEM	371	196	52.83		52	128										
499132 - Vote by Mail	371	141	38.01		62	74										
499132 - All-Mail Precincts	371	0	0.00		0	0										
499249 IVANHOE MEM	724	272	37.57		93	159										
499249 - Vote by Mail	724	219	30.25		79	130										
499249 - All-Mail Precincts	724	1	0.14		1	0										
499801 MB MONSON SULTANA	2622	170	6.48		106	50										
499801 - Vote by Mail	2622	0	0.00		0	0										
499801 - All-Mail Precincts	2622	1690	64.45		1186	429										
499802 MB GOSHEN	170	12	7.06		11	1										
499802 - Vote by Mail	170	0	0.00		0	0										
499802 - All-Mail Precincts	170	112	65.88		59	42										
499803 MB GOSHEN	52	2	3.85		0	2										
499803 - Vote by Mail	52	0	0.00		0	0										
499803 - All-Mail Precincts	52	34	65.38		19	15										
499804 MB VISALIA	819	83	10.13		34	45										
499804 - Vote by Mail	819	0	0.00		0	0										
499804 - All-Mail Precincts	819	545	66.54		311	211										
499805 MB VISALIA	0	2	0.00		0	2										
499805 - Vote by Mail	0	0	0.00		0	0										
499805 - All-Mail Precincts	0	0	0.00		0	0										
499806 MB VISALIA	1620	130	8.02		93	32										
499806 - Vote by Mail	1620	0	0.00		0	0										
499806 - All-Mail Precincts	1620	1174	72.47		946	186										
499807 MB VISALIA	107	13	12.15		10	3										
499807 - Vote by Mail	107	1	0.93		1	0										
499807 - All-Mail Precincts	107	80	74.77		66	11										
499808 MB WOODLAKE	287	32	11.15		12	15										
499808 - Vote by Mail	287	0	0.00		0	0										
499808 - All-Mail Precincts	287	163	56.79		80	71										

[illegible]

	NON-PARTISAN STATE ASSEMBLY 26TH DISTRICT															
	Registration	Ballots Cast	Turnout (%)		DEVON MATHIS	RUBEN MACARENO										
504901 - Vote by Mail	635	206	32.44		113	87										
504901 - All-Mail Precincts	635	0	0.00		0	0										
504904 GRAND AVE METHODIST	511	243	47.55		145	90										
504904 - Vote by Mail	511	185	36.20		119	56										
504904 - All-Mail Precincts	511	4	0.78		4	0										
504905 FIRST CHRISTIAN PORTER	1710	651	38.07		348	251										
504905 - Vote by Mail	1710	618	36.14		381	215										
504905 - All-Mail Precincts	1710	2	0.12		1	1										
504907 HENDERSON BAPTIST	1367	529	38.70		352	143										
504907 - Vote by Mail	1367	524	38.33		358	153										
504907 - All-Mail Precincts	1367	1	0.07		1	0										
504920 PORTERVILLE MEM 2	665	297	44.66		141	137										
504920 - Vote by Mail	665	221	33.23		97	111										
504920 - All-Mail Precincts	665	0	0.00		0	0										
504930 HENDERSON BAPTIST	1361	553	40.63		322	206										
504930 - Vote by Mail	1361	430	31.59		225	188										
504930 - All-Mail Precincts	1361	0	0.00		0	0										
504935 TRINITY LUTHERAN	1246	507	40.69		273	194										
504935 - Vote by Mail	1246	415	33.31		232	161										
504935 - All-Mail Precincts	1246	1	0.08		0	1										
504945 1ST UNITED METHODIST	1103	404	36.63		191	191										
504945 - Vote by Mail	1103	371	33.64		192	161										
504945 - All-Mail Precincts	1103	1	0.09		1	0										
599306 SPRINGVILLE MEM 1	810	402	49.63		309	67										
599306 - Vote by Mail	810	371	45.80		274	80										
599306 - All-Mail Precincts	810	1	0.12		1	0										
599361 SPRINGVILLE MEM 2	1138	467	41.04		379	68										
599361 - Vote by Mail	1138	517	45.43		407	96										
599361 - All-Mail Precincts	1138	1	0.09		1	0										
599634 PORTERVILLE MEM 1	370	165	44.59		85	72										
599634 - Vote by Mail	370	151	40.81		66	80										
599634 - All-Mail Precincts	370	0	0.00		0	0										
599693 RICHGROVE MEM	383	189	49.35		31	138										
599693 - Vote by Mail	383	134	34.99		26	99										
599693 - All-Mail Precincts	383	2	0.52		0	2										
599801 MB WOODVILLE	0	0	0.00		0	0										
599801 - Vote by Mail	0	0	0.00		0	0										
599801 - All-Mail Precincts	0	1	0.00		1	0										
599802 MB TERRA BELLA	1695	191	11.27		101	73										
599802 - Vote by Mail	1695	2	0.12		2	0										
599802 - All-Mail Precincts	1695	1141	67.32		733	358										
599803 MB POPLAR	281	27	9.61		3	20										
599803 - Vote by Mail	281	0	0.00		0	0										
599803 - All-Mail Precincts	281	148	52.67		43	93										
599804 MB INYOKERN	38	3	7.89		1	2										
599804 - Vote by Mail	38	0	0.00		0	0										
599804 - All-Mail Precincts	38	31	81.58		21	6										
599805 MB PORTERVILLE	2913	257	8.82		125	122										
599805 - Vote by Mail	2913	1	0.03		1	0										
599805 - All-Mail Precincts	2913	1878	64.47		1183	605										
599806 MB SPRINGVILLE	1451	119	8.20		90	24										
599806 - Vote by Mail	1451	0	0.00		0	0										
599806 - All-Mail Precincts	1451	1010	69.61		746	235										
599809 MB YOKOHL VALLEY	5	1	20.00		1	0										
599809 - Vote by Mail	5	0	0.00		0	0										
599809 - All-Mail Precincts	5	4	80.00		4	0										
599810 MB CA HOT SPRINGS	169	15	8.88		11	3										
599810 - Vote by Mail	169	0	0.00		0	0										
599810 - All-Mail Precincts	169	136	80.47		100	31										
599813 MB PORTERVILLE	137	16	11.68		9	7										
599813 - Vote by Mail	137	0	0.00		0	0										



[illegible]

[illegible]

	NON-PARTISAN ALPAUGH USD GOV BRD MBR														
	Registration	Ballots Cast	Turnout (%)		JENNIFER SIXTOS	MICHAEL HOVE	BEAU CLARK	KRISTY LOUISE MITCHELL	BILL MITCHELL						
299815 MB ALPAUGH	0	0	0.00		0	0	0	0	0						
299815 - Vote by Mail	0	0	0.00		0	0	0	0	0						
299815 - All-Mail Precincts	0	0	0.00		0	0	0	0	0						
299818 MB ALPAUGH	0	0	0.00		0	0	0	0	0						
299818 - Vote by Mail	0	0	0.00		0	0	0	0	0						
299818 - All-Mail Precincts	0	0	0.00		0	0	0	0	0						
299822 MB ALPAUGH	220	20	9.09		3	2	0	6	6						
299822 - Vote by Mail	220	0	0.00		0	0	0	0	0						
299822 - All-Mail Precincts	220	127	57.73		32	22	32	83	66						
299823 MB ALPAUGH	0	0	0.00		0	0	0	0	0						
299823 - Vote by Mail	0	0	0.00		0	0	0	0	0						
299823 - All-Mail Precincts	0	0	0.00		0	0	0	0	0						
Precinct Totals	220	20	9.09		3	2	0	6	6						
Vote by Mail Totals	220	0	0.00		0	0	0	0	0						
All-Mail Precincts Totals	220	127	57.73		32	22	32	83	66						
Grand Totals	220	147	66.82		35	24	32	89	72						
California	220	147	66.82		35	24	32	89	72						
21st Congressional District	220	147	66.82		35	24	32	89	72						
14th State Senate District	220	147	66.82		35	24	32	89	72						
26th State Assembly District	220	147	66.82		35	24	32	89	72						
1st Equalization Board	220	147	66.82		35	24	32	89	72						
2nd Supervisorial District	220	147	66.82		35	24	32	89	72						
Tulare County	220	147	66.82		35	24	32	89	72						
Unincorporated	220	147	66.82		35	24	32	89	72						

	NON-PARTISAN CUTLER-OROSI USD GOV BRD MBR TA 1														
	Registration	Ballots Cast	Turnout (%)		SARAH RODRIGUEZ HERRERA	MARISOL RUBALCABA	RONNIE CASTILLO								
499814 MB CUTLER OROSI	26	0	0.00		0	0	0								
499814 - Vote by Mail	26	0	0.00		0	0	0								
499814 - All-Mail Precincts	26	9	34.62		3	1	6								
499815 MB CUTLER OROSI	924	51	5.52		18	21	20								
499815 - Vote by Mail	924	0	0.00		0	0	0								
499815 - All-Mail Precincts	924	526	56.93		217	260	182								
Precinct Totals	950	51	5.37		18	21	20								
Vote by Mail Totals	950	0	0.00		0	0	0								
All-Mail Precincts Totals	950	535	56.32		220	261	188								
Grand Totals	950	586	61.68		238	282	208								
California	950	586	61.68		238	282	208								
22nd Congressional District	950	586	61.68		238	282	208								
14th State Senate District	950	586	61.68		238	282	208								
26th State Assembly District	950	586	61.68		238	282	208								
1st Equalization Board	950	586	61.68		238	282	208								
4th Supervisorial District	950	586	61.68		238	282	208								
Tulare County	950	586	61.68		238	282	208								
Unincorporated	950	586	61.68		238	282	208								

	NON-PARTISAN FARMERSVILLE USD GOV BRD MBR														
	Registration	Ballots Cast	Turnout (%)		JOHN VASQUEZ	ALVIN VANDERSLICE	ALICE LOPEZ	DONALD N. MASON							
108005 FARMERSVILLE CI HAL	2072	687	33.16		359	194	246	203							
108005 - Vote by Mail	2072	628	30.31		351	167	255	201							
108005 - All-Mail Precincts	2072	0	0.00		0	0	0	0							
108801 MB FARMERSVILLE	661	37	5.60		20	10	17	1							
108801 - Vote by Mail	661	0	0.00		0	0	0	0							
108801 - All-Mail Precincts	661	353	53.40		205	101	132	77							
199818 MB FARMERSVILLE	40	5	12.50		1	1	0	1							
199818 - Vote by Mail	40	0	0.00		0	0	0	0							
199818 - All-Mail Precincts	40	27	67.50		4	12	4	15							
199819 MB FARMERSVILLE	55	6	10.91		0	0	1	1							
199819 - Vote by Mail	55	0	0.00		0	0	0	0							
199819 - All-Mail Precincts	55	46	83.64		11	16	4	18							
199820 MB FARMERSVILLE	0	0	0.00		0	0	0	0							
199820 - Vote by Mail	0	0	0.00		0	0	0	0							
199820 - All-Mail Precincts	0	0	0.00		0	0	0	0							
199821 MB FARMERSVILLE	99	9	9.09		2	4	1	3							
199821 - Vote by Mail	99	0	0.00		0	0	0	0							
199821 - All-Mail Precincts	99	71	71.72		32	19	24	31							
Precinct Totals	2927	744	25.42		382	209	265	209							
Vote by Mail Totals	2927	628	21.46		351	167	255	201							
All-Mail Precincts Totals	2927	497	16.98		252	148	164	141							
Grand Totals	2927	1869	63.85		985	524	684	551							
California	2927	1869	63.85		985	524	684	551							
22nd Congressional District	2927	1869	63.85		985	524	684	551							
14th State Senate District	2773	1737	62.64		940	485	654	498							
16th State Senate District	154	132	85.71		45	39	30	53							
26th State Assembly District	2927	1869	63.85		985	524	684	551							
1st Equalization Board	2927	1869	63.85		985	524	684	551							
1st Supervisorial District	2927	1869	63.85		985	524	684	551							
Tulare County	2927	1869	63.85		985	524	684	551							
City of Farmersville	2733	1705	62.39		935	472	650	482							
Unincorporated	194	164	84.54		50	52	34	69							

	NON-PARTISAN VISALIA USD GOV BRD MBR TA 5														
	Registration	Ballots Cast	Turnout (%)		MICHAEL G. WASHAM	PATRICIA M. GRISWOLD	NIESSEN E. FOSTER								
306008 VISALIA CONV CTR	1298	468	36.06		90	236	68								
306008 - Vote by Mail	1298	450	34.67		81	212	86								
306008 - All-Mail Precincts	1298	1	0.08		1	0	0								
306009 SEVENTH DAY ADVEN	2043	754	36.91		205	310	118								
306009 - Vote by Mail	2043	829	40.58		227	356	135								
306009 - All-Mail Precincts	2043	2	0.10		1	0	0								
306013 GATEWAY CHURCH VI	1403	542	38.63		103	240	104								
306013 - Vote by Mail	1403	587	41.84		126	261	102								
306013 - All-Mail Precincts	1403	5	0.36		1	3	0								
306014 VISALIA COMM CHURCH	1750	678	38.74		136	287	130								
306014 - Vote by Mail	1750	705	40.29		159	341	108								
306014 - All-Mail Precincts	1750	6	0.34		0	5	1								
306029 THE ROAD	1391	497	35.73		85	221	91								
306029 - Vote by Mail	1391	552	39.68		82	265	129								
306029 - All-Mail Precincts	1391	3	0.22		0	3	0								
306803 MB VISALIA	682	86	12.61		10	40	6								
306803 - Vote by Mail	682	0	0.00		0	0	0								
306803 - All-Mail Precincts	682	408	59.82		71	234	43								
306804 MB VISALIA	885	86	9.72		8	36	18								
306804 - Vote by Mail	885	1	0.11		0	1	0								
306804 - All-Mail Precincts	885	557	62.94		112	265	119								
Precinct Totals	9452	3111	32.91		637	1370	535								
Vote by Mail Totals	9452	3124	33.05		675	1436	560								
All-Mail Precincts Totals	9452	982	10.39		186	510	163								
Grand Totals	9452	7217	76.35		1498	3316	1258								
California	9452	7217	76.35		1498	3316	1258								
22nd Congressional District	9452	7217	76.35		1498	3316	1258								
16th State Senate District	9452	7217	76.35		1498	3316	1258								
26th State Assembly District	9452	7217	76.35		1498	3316	1258								
1st Equalization Board	9452	7217	76.35		1498	3316	1258								
3rd Supervisorial District	9452	7217	76.35		1498	3316	1258								
Tulare County	9452	7217	76.35		1498	3316	1258								
City of Visalia	9452	7217	76.35		1498	3316	1258								

	NON-PARTISAN EXETER USD GOV BRD MBR AREA 3														
	Registration	Ballots Cast	Turnout (%)		MARK HELLWIG	DEBORAH MORLEY									
102022 EXETER MEM 2	308	125	40.58		79	29									
102022 - Vote by Mail	308	101	32.79		56	39									
102022 - All-Mail Precincts	308	0	0.00		0	0									
102802 MB EXETER	332	16	4.82		7	7									
102802 - Vote by Mail	332	0	0.00		0	0									
102802 - All-Mail Precincts	332	234	70.48		172	43									
199803 MB EXETER	93	9	9.68		3	4									
199803 - Vote by Mail	93	0	0.00		0	0									
199803 - All-Mail Precincts	93	68	73.12		39	26									
199822 MB YOKOHL VALLEY	46	2	4.35		0	1									
199822 - Vote by Mail	46	0	0.00		0	0									
199822 - All-Mail Precincts	46	35	76.09		22	7									
199823 MB EXETER	4	1	25.00		0	0									
199823 - Vote by Mail	4	0	0.00		0	0									
199823 - All-Mail Precincts	4	4	100.00		0	4									
199824 MB YOKOHL VALLEY	158	15	9.49		4	3									
199824 - Vote by Mail	158	0	0.00		0	0									
199824 - All-Mail Precincts	158	96	60.76		60	29									
199832 MB EXETER	2	0	0.00		0	0									
199832 - Vote by Mail	2	0	0.00		0	0									
199832 - All-Mail Precincts	2	2	100.00		0	2									
599808 MB YOKOHL VALLEY	12	2	16.67		1	0									
599808 - Vote by Mail	12	0	0.00		0	0									
599808 - All-Mail Precincts	12	10	83.33		10	0									
599809 MB YOKOHL VALLEY	5	1	20.00		1	0									
599809 - Vote by Mail	5	0	0.00		0	0									
599809 - All-Mail Precincts	5	4	80.00		4	0									
Precinct Totals	960	171	17.81		95	44									
Vote by Mail Totals	960	101	10.52		56	39									
All-Mail Precincts Totals	960	453	47.19		307	111									
Grand Totals	960	725	75.52		458	194									
California	960	725	75.52		458	194									
22nd Congressional District	735	555	75.51		356	150									
23rd Congressional District	225	170	75.56		102	44									
14th State Senate District	6	7	116.67		0	6									
16th State Senate District	954	718	75.26		458	188									
23rd State Assembly District	58	49	84.48		33	8									
26th State Assembly District	902	676	74.94		425	186									
1st Equalization Board	960	725	75.52		458	194									
1st Supervisorial District	943	708	75.08		442	194									
5th Supervisorial District	17	17	100.00		16	0									
Tulare County	960	725	75.52		458	194									
City of Exeter	640	476	74.38		314	118									
Unincorporated	320	249	77.81		144	76									

	NON-PARTISAN DELANO JOINT UNION HS GOV BRD MBR														
	Registration	Ballots Cast	Turnout (%)		JOAN COLLINS	JESUS M. CARDENAS	ARNOLD W. MORRISON								
299748 EARLIMART MEM	912	438	48.03		121	259	169								
299748 - Vote by Mail	912	244	26.75		74	144	125								
299748 - All-Mail Precincts	912	1	0.11		0	1	0								
299809 MB DUCOR	33	1	3.03		0	1	0								
299809 - Vote by Mail	33	0	0.00		0	0	0								
299809 - All-Mail Precincts	33	21	63.64		9	6	11								
299812 MB EARLIMART	54	5	9.26		2	2	4								
299812 - Vote by Mail	54	0	0.00		0	0	0								
299812 - All-Mail Precincts	54	29	53.70		18	10	18								
299813 MB EARLIMART	531	50	9.42		21	20	25								
299813 - Vote by Mail	531	0	0.00		0	0	0								
299813 - All-Mail Precincts	531	302	56.87		127	137	163								
299816 MB EARLIMART	12	0	0.00		0	0	0								
299816 - Vote by Mail	12	0	0.00		0	0	0								
299816 - All-Mail Precincts	12	2	16.67		0	2	1								
299817 MB ALLENSWORTH	68	8	11.76		4	2	4								
299817 - Vote by Mail	68	0	0.00		0	0	0								
299817 - All-Mail Precincts	68	31	45.59		18	8	24								
599693 RICHGROVE MEM	383	189	49.35		50	106	85								
599693 - Vote by Mail	383	134	34.99		42	82	70								
599693 - All-Mail Precincts	383	2	0.52		1	1	1								
Precinct Totals	1993	691	34.67		198	390	287								
Vote by Mail Totals	1993	378	18.97		116	226	195								
All-Mail Precincts Totals	1993	388	19.47		173	165	218								
Grand Totals	1993	1457	73.11		487	781	700								
California	1993	1457	73.11		487	781	700								
21st Congressional District	1993	1457	73.11		487	781	700								
14th State Senate District	1993	1457	73.11		487	781	700								
26th State Assembly District	1993	1457	73.11		487	781	700								
1st Equalization Board	1993	1457	73.11		487	781	700								
2nd Supervisorial District	1610	1132	70.31		394	592	544								
5th Supervisorial District	383	325	84.86		93	189	156								
Tulare County	1993	1457	73.11		487	781	700								
Unincorporated	1993	1457	73.11		487	781	700								



TUL\_20161108\_E

	NON-PARTISAN TULARE JOINT UNION HS GOV BRD MBR AREA 4														
	Registration	Ballots Cast	Turnout (%)		LUKE A. SMITH	SARAH RAMIREZ	FRANK FERNANDES								
199807 MB SUNDALE	27	2	7.41		0	0	0								
199807 - Vote by Mail	27	0	0.00		0	0	0								
199807 - All-Mail Precincts	27	24	88.89		7	1	14								
199808 MB TULARE	26	0	0.00		0	0	0								
199808 - Vote by Mail	26	0	0.00		0	0	0								
199808 - All-Mail Precincts	26	23	88.46		0	1	20								
199815 MB WOODVILLE	0	0	0.00		0	0	0								
199815 - Vote by Mail	0	0	0.00		0	0	0								
199815 - All-Mail Precincts	0	0	0.00		0	0	0								
205304 WAYSIDE NAZ 2	1571	553	35.20		185	118	170								
205304 - Vote by Mail	1571	603	38.38		221	143	168								
205304 - All-Mail Precincts	1571	7	0.45		5	0	2								
205515 WAYSIDE NAZ 3	481	205	42.62		76	44	58								
205515 - Vote by Mail	481	186	38.67		63	43	61								
205515 - All-Mail Precincts	481	1	0.21		0	1	0								
205809 MB TULARE	167	17	10.18		3	5	4								
205809 - Vote by Mail	167	0	0.00		0	0	0								
205809 - All-Mail Precincts	167	94	56.29		38	23	23								
205812 MB TULARE	16	0	0.00		0	0	0								
205812 - Vote by Mail	16	0	0.00		0	0	0								
205812 - All-Mail Precincts	16	9	56.25		2	3	2								
299701 TIPTON MEM	439	204	46.47		38	82	58								
299701 - Vote by Mail	439	158	35.99		49	56	36								
299701 - All-Mail Precincts	439	2	0.46		1	1	0								
299804 MB TULARE	831	73	8.78		15	7	31								
299804 - Vote by Mail	831	0	0.00		0	0	0								
299804 - All-Mail Precincts	831	577	69.43		115	66	358								
299805 MB TULARE	1190	107	8.99		21	28	22								
299805 - Vote by Mail	1190	1	0.08		0	0	1								
299805 - All-Mail Precincts	1190	714	60.00		186	213	263								
299821 MB ALPAUGH	1	0	0.00		0	0	0								
299821 - Vote by Mail	1	0	0.00		0	0	0								
299821 - All-Mail Precincts	1	1	100.00		0	1	0								
Precinct Totals	4749	1161	24.45		338	284	343								
Vote by Mail Totals	4749	948	19.96		333	242	266								
All-Mail Precincts Totals	4749	1452	30.57		354	310	682								
Grand Totals	4749	3561	74.98		1025	836	1291								
California	4749	3561	74.98		1025	836	1291								
21st Congressional District	1630	1187	72.82		295	381	380								
22nd Congressional District	3119	2374	76.11		730	455	911								
14th State Senate District	1657	1213	73.20		302	382	394								
16th State Senate District	3092	2348	75.94		723	454	897								
26th State Assembly District	4749	3561	74.98		1025	836	1291								
1st Equalization Board	4749	3561	74.98		1025	836	1291								
1st Supervisorial District	53	49	92.45		7	2	34								
2nd Supervisorial District	4696	3512	74.79		1018	834	1257								
Tulare County	4749	3561	74.98		1025	836	1291								
City of Tulare	2235	1675	74.94		593	380	488								
Unincorporated	2514	1886	75.02		432	456	803								



[illegible]

	NON-PARTISAN EARLIMART ESD GOV BRD MBR															
	Registration	Ballots Cast	Turnout (%)		ABIGAIL SOLIS	YOLANDA DURAN	RUBY GARCIA	VICKI MENDOZA	VICTOR BUENO							
299748 EARLIMART MEM	912	438	48.03		192	152	126	106	76							
299748 - Vote by Mail	912	244	26.75		101	82	83	58	39							
299748 - All-Mail Precincts	912	1	0.11		0	1	0	0	0							
299813 MB EARLIMART	531	50	9.42		21	12	21	9	9							
299813 - Vote by Mail	531	0	0.00		0	0	0	0	0							
299813 - All-Mail Precincts	531	302	56.87		107	73	108	95	48							
299816 MB EARLIMART	12	0	0.00		0	0	0	0	0							
299816 - Vote by Mail	12	0	0.00		0	0	0	0	0							
299816 - All-Mail Precincts	12	2	16.67		0	1	2	0	0							
Precinct Totals	1455	488	33.54		213	164	147	115	85							
Vote by Mail Totals	1455	244	16.77		101	82	83	58	39							
All-Mail Precincts Totals	1455	305	20.96		107	75	110	95	48							
Grand Totals	1455	1037	71.27		421	321	340	268	172							
California	1455	1037	71.27		421	321	340	268	172							
21st Congressional District	1455	1037	71.27		421	321	340	268	172							
14th State Senate District	1455	1037	71.27		421	321	340	268	172							
26th State Assembly District	1455	1037	71.27		421	321	340	268	172							
1st Equalization Board	1455	1037	71.27		421	321	340	268	172							
2nd Supervisorial District	1455	1037	71.27		421	321	340	268	172							
Tulare County	1455	1037	71.27		421	321	340	268	172							
Unincorporated	1455	1037	71.27		421	321	340	268	172							

	NON-PARTISAN HOT SPRINGS ESD GOV BRD MBR														
	Registration	Ballots Cast	Turnout (%)		JEANIE ROSE	TIFFANY THORNTON	JEANETTE BISCHOFF								
599810 MB CA HOT SPRINGS	169	15	8.88		2	7	5								
599810 - Vote by Mail	169	0	0.00		0	0	0								
599810 - All-Mail Precincts	169	136	80.47		55	75	83								
Precinct Totals	169	15	8.88		2	7	5								
Vote by Mail Totals	169	0	0.00		0	0	0								
All-Mail Precincts Totals	169	136	80.47		55	75	83								
Grand Totals	169	151	89.35		57	82	88								
California	169	151	89.35		57	82	88								
23rd Congressional District	169	151	89.35		57	82	88								
16th State Senate District	169	151	89.35		57	82	88								
26th State Assembly District	169	151	89.35		57	82	88								
1st Equalization Board	169	151	89.35		57	82	88								
5th Supervisorial District	169	151	89.35		57	82	88								
Tulare County	169	151	89.35		57	82	88								
Unincorporated	169	151	89.35		57	82	88								

	NON-PARTISAN RICHGROVE ESD GOV BRD MBR															
	Registration	Ballots Cast	Turnout (%)		JOSEPHINE B. VALENCIA	YANELI VILLAGOMEZ CARRILLO	HIPOLITO "PAUL" CERVANTES	MARTHA MARTINEZ								
299809 MB DUCOR	33	1	3.03		0	1	0	1								
299809 - Vote by Mail	33	0	0.00		0	0	0	0								
299809 - All-Mail Precincts	33	21	63.64		7	5	8	3								
599693 RICHGROVE MEM	383	189	49.35		36	81	93	63								
599693 - Vote by Mail	383	134	34.99		27	61	61	65								
599693 - All-Mail Precincts	383	2	0.52		0	0	2	2								
Precinct Totals	416	190	45.67		36	82	93	64								
Vote by Mail Totals	416	134	32.21		27	61	61	65								
All-Mail Precincts Totals	416	23	5.53		7	5	10	5								
Grand Totals	416	347	83.41		70	148	164	134								
California	416	347	83.41		70	148	164	134								
21st Congressional District	416	347	83.41		70	148	164	134								
14th State Senate District	416	347	83.41		70	148	164	134								
26th State Assembly District	416	347	83.41		70	148	164	134								
1st Equalization Board	416	347	83.41		70	148	164	134								
2nd Supervisorial District	33	22	66.67		7	6	8	4								
5th Supervisorial District	383	325	84.86		63	142	156	130								
Tulare County	416	347	83.41		70	148	164	134								
Unincorporated	416	347	83.41		70	148	164	134								

[illegible]

[illegible]



	NON-PARTISAN WAUKENA JOINT UNION ESD GOV BRD MBR														
	Registration	Ballots Cast	Turnout (%)		MIKE A. LEWIS	CIRILA MORA	JOE MACHADO								
299806 MB WAUKENA	244	20	8.20		10	5	10								
299806 - Vote by Mail	244	0	0.00		0	0	0								
299806 - All-Mail Precincts	244	171	70.08		85	50	103								
299825 MB CORCORAN	0	0	0.00		0	0	0								
299825 - Vote by Mail	0	0	0.00		0	0	0								
299825 - All-Mail Precincts	0	0	0.00		0	0	0								
Precinct Totals	244	20	8.20		10	5	10								
Vote by Mail Totals	244	0	0.00		0	0	0								
All-Mail Precincts Totals	244	171	70.08		85	50	103								
Grand Totals	244	191	78.28		95	55	113								
California	244	191	78.28		95	55	113								
21st Congressional District	0	0	0.00		0	0	0								
22nd Congressional District	244	191	78.28		95	55	113								
14th State Senate District	0	0	0.00		0	0	0								
16th State Senate District	244	191	78.28		95	55	113								
26th State Assembly District	244	191	78.28		95	55	113								
1st Equalization Board	244	191	78.28		95	55	113								
2nd Supervisorial District	244	191	78.28		95	55	113								
Tulare County	244	191	78.28		95	55	113								
Unincorporated	244	191	78.28		95	55	113								

	NON-PARTISAN WOODVILLE UNION ESD GOV BRD MBR														
	Registration	Ballots Cast	Turnout (%)		DIANA OCEGUERA- MARTINEZ	ANTHONY (COSTA) SALEH-MOSLEH	MARIA C. GONZALEZ DE PINEDA	FABIOLA GUERRERO	MARIA LOPEZ	AMANDA JANA E MEDINA					
199812 MB WOODVILLE	283	46	16.25		7	7	6	8	4	8					
199812 - Vote by Mail	283	1	0.35		0	0	0	1	0	0					
199812 - All-Mail Precincts	283	165	58.30		65	58	37	59	47	63					
199813 MB WOODVILLE	0	0	0.00		0	0	0	0	0	0					
199813 - Vote by Mail	0	0	0.00		0	0	0	0	0	0					
199813 - All-Mail Precincts	0	0	0.00		0	0	0	0	0	0					
199842 MB WOODVILLE	69	12	17.39		4	3	2	3	5	2					
199842 - Vote by Mail	69	0	0.00		0	0	0	0	0	0					
199842 - All-Mail Precincts	69	33	47.83		17	5	10	9	10	7					
199849 MB STRATHMORE	2	2	100.00		2	1	2	0	1	0					
199849 - Vote by Mail	2	0	0.00		0	0	0	0	0	0					
199849 - All-Mail Precincts	2	0	0.00		0	0	0	0	0	0					
299808 MB WOODVILLE	10	1	10.00		0	0	0	0	0	0					
299808 - Vote by Mail	10	0	0.00		0	0	0	0	0	0					
299808 - All-Mail Precincts	10	8	80.00		0	1	0	1	0	1					
599801 MB WOODVILLE	0	0	0.00		0	0	0	0	0	0					
599801 - Vote by Mail	0	0	0.00		0	0	0	0	0	0					
599801 - All-Mail Precincts	0	1	0.00		0	0	0	0	0	0					
599817 MB WOODVILLE	18	0	0.00		0	0	0	0	0	0					
599817 - Vote by Mail	18	0	0.00		0	0	0	0	0	0					
599817 - All-Mail Precincts	18	15	83.33		1	5	3	4	1	2					
599818 MB WOODVILLE	0	0	0.00		0	0	0	0	0	0					
599818 - Vote by Mail	0	0	0.00		0	0	0	0	0	0					
599818 - All-Mail Precincts	0	0	0.00		0	0	0	0	0	0					
599819 MB POPLAR	1	0	0.00		0	0	0	0	0	0					
599819 - Vote by Mail	1	0	0.00		0	0	0	0	0	0					
599819 - All-Mail Precincts	1	1	100.00		1	0	0	0	0	0					
599820 MB POPLAR	0	0	0.00		0	0	0	0	0	0					
599820 - Vote by Mail	0	0	0.00		0	0	0	0	0	0					
599820 - All-Mail Precincts	0	0	0.00		0	0	0	0	0	0					
Precinct Totals	383	61	15.93		13	11	10	11	10	10					
Vote by Mail Totals	383	1	0.26		0	0	0	1	0	0					
All-Mail Precincts Totals	383	223	58.22		84	69	50	73	58	73					
Grand Totals	383	285	74.41		97	80	60	85	68	83					
California	383	285	74.41		97	80	60	85	68	83					
21st Congressional District	363	268	73.83		94	74	55	81	66	81					
22nd Congressional District	2	2	100.00		2	1	2	0	1	0					
23rd Congressional District	18	15	83.33		1	5	3	4	1	2					
14th State Senate District	383	285	74.41		97	80	60	85	68	83					
26th State Assembly District	383	285	74.41		97	80	60	85	68	83					
1st Equalization Board	383	285	74.41		97	80	60	85	68	83					
1st Supervisorial District	354	259	73.16		95	74	57	80	67	80					
2nd Supervisorial District	10	9	90.00		0	1	0	1	0	1					
5th Supervisorial District	19	17	89.47		2	5	3	4	1	2					
Tulare County	383	285	74.41		97	80	60	85	68	83					
Unincorporated	383	285	74.41		97	80	60	85	68	83					





	NON-PARTISAN COUNTY SUPERVISOR 1ST DISTRICT															
	Registration	Ballots Cast	Turnout (%)		DENNIS SMITH	KUYLER CROCKER										
102004 EXETER MEM 1	724	390	53.87		194	145										
102004 - Vote by Mail	724	294	40.61		130	129										
102004 - All-Mail Precincts	724	0	0.00		0	0										
102022 EXETER MEM 2	308	125	40.58		47	57										
102022 - Vote by Mail	308	101	32.79		34	55										
102022 - All-Mail Precincts	308	0	0.00		0	0										
102801 MB EXETER	2797	232	8.29		100	95										
102801 - Vote by Mail	2797	1	0.04		1	0										
102801 - All-Mail Precincts	2797	1973	70.54		881	881										
102802 MB EXETER	332	16	4.82		6	10										
102802 - Vote by Mail	332	0	0.00		0	0										
102802 - All-Mail Precincts	332	234	70.48		109	93										
102803 MB EXETER	0	0	0.00		0	0										
102803 - Vote by Mail	0	0	0.00		0	0										
102803 - All-Mail Precincts	0	0	0.00		0	0										
103003 LINDSAY MEM	715	434	60.70		164	210										
103003 - Vote by Mail	715	251	35.10		74	148										
103003 - All-Mail Precincts	715	0	0.00		0	0										
103801 MB LINDSAY	1978	117	5.92		35	55										
103801 - Vote by Mail	1978	2	0.10		2	0										
103801 - All-Mail Precincts	1978	1130	57.13		389	644										
106002 SIERRA BAPTIST 2	1930	781	40.47		364	305										
106002 - Vote by Mail	1930	777	40.26		363	288										
106002 - All-Mail Precincts	1930	0	0.00		0	0										
106003 CAL FIRE 1	1707	625	36.61		328	190										
106003 - Vote by Mail	1707	662	38.78		323	261										
106003 - All-Mail Precincts	1707	3	0.18		3	0										
106004 SIERRA BAPTIST 1	2504	865	34.54		389	333										
106004 - Vote by Mail	2504	1015	40.54		428	460										
106004 - All-Mail Precincts	2504	3	0.12		3	0										
106007 CAL FIRE 2	1320	548	41.52		279	195										
106007 - Vote by Mail	1320	601	45.53		294	232										
106007 - All-Mail Precincts	1320	4	0.30		0	2										
106801 MB VISALIA	212	8	3.77		3	4										
106801 - Vote by Mail	212	1	0.47		1	0										
106801 - All-Mail Precincts	212	162	76.42		94	52										
106802 MB VISALIA	433	41	9.47		10	11										
106802 - Vote by Mail	433	0	0.00		0	0										
106802 - All-Mail Precincts	433	288	66.51		119	125										
106803 MB VISALIA	421	26	6.18		9	8										
106803 - Vote by Mail	421	0	0.00		0	0										
106803 - All-Mail Precincts	421	275	65.32		126	106										
106804 MB VISALIA	153	18	11.76		7	4										
106804 - Vote by Mail	153	0	0.00		0	0										
106804 - All-Mail Precincts	153	61	39.87		24	31										
106901 GRACE COMMUNITY 1	2193	823	37.53		375	304										
106901 - Vote by Mail	2193	790	36.02		354	326										
106901 - All-Mail Precincts	2193	2	0.09		1	0										
106907 GRACE COMMUNITY 2	2117	688	32.50		297	266										
106907 - Vote by Mail	2117	760	35.90		285	373										
106907 - All-Mail Precincts	2117	1	0.05		0	1										
108005 FARMERSVILLE CI HAL	2072	687	33.16		343	245										
108005 - Vote by Mail	2072	628	30.31		307	275										
108005 - All-Mail Precincts	2072	0	0.00		0	0										
108801 MB FARMERSVILLE	661	37	5.60		14	19										
108801 - Vote by Mail	661	0	0.00		0	0										
108801 - All-Mail Precincts	661	353	53.40		162	154										
108802 MB FARMERSVILLE	0	0	0.00		0	0										
108802 - Vote by Mail	0	0	0.00		0	0										
108802 - All-Mail Precincts	0	0	0.00		0	0										
199307 THREE RIVERS MEM 2	317	150	47.32		56	70										

	NON-PARTISAN COUNTY SUPERVISOR 1ST DISTRICT															
	Registration	Ballots Cast	Turnout (%)		DENNIS SMITH	KUYLER CROCKER										
199307 - Vote by Mail	317	143	45.11		46	82										
199307 - All-Mail Precincts	317	0	0.00		0	0										
199320 THREE RIVERS MEM 1	937	330	35.22		137	144										
199320 - Vote by Mail	937	503	53.68		191	237										
199320 - All-Mail Precincts	937	1	0.11		0	0										
199801 MB LINDSAY	70	4	5.71		2	2										
199801 - Vote by Mail	70	0	0.00		0	0										
199801 - All-Mail Precincts	70	59	84.29		21	34										
199802 MB LINDSAY	944	76	8.05		31	29										
199802 - Vote by Mail	944	0	0.00		0	0										
199802 - All-Mail Precincts	944	735	77.86		358	308										
199803 MB EXETER	93	9	9.68		5	3										
199803 - Vote by Mail	93	0	0.00		0	0										
199803 - All-Mail Precincts	93	68	73.12		26	36										
199804 MB FARMERSVILLE	210	17	8.10		9	8										
199804 - Vote by Mail	210	0	0.00		0	0										
199804 - All-Mail Precincts	210	143	68.10		71	61										
199805 MB FARMERSVILLE	682	66	9.68		32	22										
199805 - Vote by Mail	682	0	0.00		0	0										
199805 - All-Mail Precincts	682	503	73.75		250	203										
199806 MB LINDSAY	934	67	7.17		25	30										
199806 - Vote by Mail	934	0	0.00		0	0										
199806 - All-Mail Precincts	934	624	66.81		237	330										
199807 MB SUNDALE	27	2	7.41		1	0										
199807 - Vote by Mail	27	0	0.00		0	0										
199807 - All-Mail Precincts	27	24	88.89		8	8										
199808 MB TULARE	26	0	0.00		0	0										
199808 - Vote by Mail	26	0	0.00		0	0										
199808 - All-Mail Precincts	26	23	88.46		10	11										
199809 MB STRATHMORE	248	16	6.45		6	6										
199809 - Vote by Mail	248	0	0.00		0	0										
199809 - All-Mail Precincts	248	139	56.05		37	94										
199810 MB TULARE	0	1	0.00		1	0										
199810 - Vote by Mail	0	0	0.00		0	0										
199810 - All-Mail Precincts	0	0	0.00		0	0										
199811 MB STRATHMORE	106	7	6.60		0	6										
199811 - Vote by Mail	106	0	0.00		0	0										
199811 - All-Mail Precincts	106	83	78.30		28	48										
199812 MB WOODVILLE	283	46	16.25		8	10										
199812 - Vote by Mail	283	1	0.35		1	0										
199812 - All-Mail Precincts	283	165	58.30		78	64										
199813 MB WOODVILLE	0	0	0.00		0	0										
199813 - Vote by Mail	0	0	0.00		0	0										
199813 - All-Mail Precincts	0	0	0.00		0	0										
199814 MB VISALIA	0	0	0.00		0	0										
199814 - Vote by Mail	0	0	0.00		0	0										
199814 - All-Mail Precincts	0	0	0.00		0	0										
199815 MB WOODVILLE	0	0	0.00		0	0										
199815 - Vote by Mail	0	0	0.00		0	0										
199815 - All-Mail Precincts	0	0	0.00		0	0										
199816 MB FARMERSVILLE	6	0	0.00		0	0										
199816 - Vote by Mail	6	0	0.00		0	0										
199816 - All-Mail Precincts	6	3	50.00		1	2										
199817 MB VISALIA	466	51	10.94		21	14										
199817 - Vote by Mail	466	0	0.00		0	0										
199817 - All-Mail Precincts	466	324	69.53		175	125										
199818 MB FARMERSVILLE	40	5	12.50		2	2										
199818 - Vote by Mail	40	0	0.00		0	0										
199818 - All-Mail Precincts	40	27	67.50		18	6										
199819 MB FARMERSVILLE	55	6	10.91		4	1										
199819 - Vote by Mail	55	0	0.00		0	0										

[illegible]

[illegible]



[illegible]

	NON-PARTISAN CITY OF FARMERSVILLE MEMBER, CITY COUNCIL														
	Registration	Ballots Cast	Turnout (%)		CARRIE ELAINE ORTIZ	ROSA M. VASQUEZ	GREGORIO GOMEZ								
108005 FARMERSVILLE CI HAL	2072	687	33.16		186	355	306								
108005 - Vote by Mail	2072	628	30.31		235	340	282								
108005 - All-Mail Precincts	2072	0	0.00		0	0	0								
108801 MB FARMERSVILLE	661	37	5.60		5	17	25								
108801 - Vote by Mail	661	0	0.00		0	0	0								
108801 - All-Mail Precincts	661	353	53.40		111	179	171								
108802 MB FARMERSVILLE	0	0	0.00		0	0	0								
108802 - Vote by Mail	0	0	0.00		0	0	0								
108802 - All-Mail Precincts	0	0	0.00		0	0	0								
Precinct Totals	2733	724	26.49		191	372	331								
Vote by Mail Totals	2733	628	22.98		235	340	282								
All-Mail Precincts Totals	2733	353	12.92		111	179	171								
Grand Totals	2733	1705	62.39		537	891	784								
California	2733	1705	62.39		537	891	784								
22nd Congressional District	2733	1705	62.39		537	891	784								
14th State Senate District	2733	1705	62.39		537	891	784								
26th State Assembly District	2733	1705	62.39		537	891	784								
1st Equalization Board	2733	1705	62.39		537	891	784								
1st Supervisorial District	2733	1705	62.39		537	891	784								
Tulare County	2733	1705	62.39		537	891	784								
City of Farmersville	2733	1705	62.39		537	891	784								

	NON-PARTISAN CITY OF PORTERVILLE MEMBER, CITY COUNCIL														
	Registration	Ballots Cast	Turnout (%)		BRIAN E. WARD	AUSTIN DRAKE SLATER	RICHARD M. STADTHERR	MONTE REYES	SHELBE AKIN	MARTHA A. FLORES					
504001 FIRST BAPTIST CHURCH	1296	545	42.05		201	106	96	140	59	298					
504001 - Vote by Mail	1296	355	27.39		145	106	85	98	52	207					
504001 - All-Mail Precincts	1296	2	0.15		1	0	0	0	1	2					
504002 1ST UNITED METHODIST	1186	442	37.27		198	119	112	133	77	212					
504002 - Vote by Mail	1186	370	31.20		167	94	102	126	79	197					
504002 - All-Mail Precincts	1186	3	0.25		2	0	3	0	3	0					
504005 PORTERVILLE MEM 3	381	147	38.58		72	30	59	50	39	49					
504005 - Vote by Mail	381	187	49.08		116	28	85	58	59	76					
504005 - All-Mail Precincts	381	0	0.00		0	0	0	0	0	0					
504013 PORTERVILLE MEM 4	399	158	39.60		87	35	45	52	37	80					
504013 - Vote by Mail	399	107	26.82		55	33	34	21	20	52					
504013 - All-Mail Precincts	399	0	0.00		0	0	0	0	0	0					
504801 MB PORTERVILLE	3466	250	7.21		110	64	60	78	47	103					
504801 - Vote by Mail	3466	2	0.06		2	2	0	1	1	0					
504801 - All-Mail Precincts	3466	2078	59.95		1027	549	575	646	428	996					
504802 MB PORTERVILLE	251	20	7.97		9	6	2	11	4	12					
504802 - Vote by Mail	251	0	0.00		0	0	0	0	0	0					
504802 - All-Mail Precincts	251	170	67.73		82	50	56	44	54	60					
504803 MB PORTERVILLE	7	0	0.00		0	0	0	0	0	0					
504803 - Vote by Mail	7	0	0.00		0	0	0	0	0	0					
504803 - All-Mail Precincts	7	6	85.71		2	4	3	0	4	2					
504804 MB PORTERVILLE	266	24	9.02		18	9	10	6	6	8					
504804 - Vote by Mail	266	0	0.00		0	0	0	0	0	0					
504804 - All-Mail Precincts	266	205	77.07		108	55	53	68	45	84					
504805 MB PORTERVILLE	461	45	9.76		20	11	13	10	4	18					
504805 - Vote by Mail	461	0	0.00		0	0	0	0	0	0					
504805 - All-Mail Precincts	461	267	57.92		137	70	76	90	72	118					
504806 MB PORTERVILLE	1308	106	8.10		48	23	23	32	21	46					
504806 - Vote by Mail	1308	1	0.08		1	0	1	1	0	0					
504806 - All-Mail Precincts	1308	848	64.83		458	278	264	249	214	365					
504901 SOUTHERN BAPTIST	635	253	39.84		106	66	68	74	55	129					
504901 - Vote by Mail	635	206	32.44		104	55	52	56	53	97					
504901 - All-Mail Precincts	635	0	0.00		0	0	0	0	0	0					
504904 GRAND AVE METHODIST	511	243	47.55		122	72	69	72	42	105					
504904 - Vote by Mail	511	185	36.20		88	50	65	69	44	89					
504904 - All-Mail Precincts	511	4	0.78		3	1	1	0	1	2					
504905 FIRST CHRISTIAN PORTERVILLE	1710	651	38.07		309	161	196	201	115	286					
504905 - Vote by Mail	1710	618	36.14		321	179	232	170	144	283					
504905 - All-Mail Precincts	1710	2	0.12		1	1	1	0	0	1					
504907 HENDERSON BAPTIST	1367	529	38.70		288	149	151	143	132	226					
504907 - Vote by Mail	1367	524	38.33		283	141	183	169	138	210					
504907 - All-Mail Precincts	1367	1	0.07		1	0	1	0	0	0					
504920 PORTERVILLE MEM 2	665	297	44.66		144	72	75	91	41	151					
504920 - Vote by Mail	665	221	33.23		98	56	53	69	40	110					
504920 - All-Mail Precincts	665	0	0.00		0	0	0	0	0	0					
504930 HENDERSON BAPTIST	1361	553	40.63		246	152	154	152	120	253					
504930 - Vote by Mail	1361	430	31.59		216	139	131	134	98	193					
504930 - All-Mail Precincts	1361	0	0.00		0	0	0	0	0	0					
504935 TRINITY LUTHERAN	1246	507	40.69		235	111	134	164	103	235					
504935 - Vote by Mail	1246	415	33.31		189	117	126	148	77	210					
504935 - All-Mail Precincts	1246	1	0.08		0	0	0	0	0	1					
504945 1ST UNITED METHODIST	1103	404	36.63		179	97	88	117	67	196					
504945 - Vote by Mail	1103	371	33.64		183	116	93	110	54	183					
504945 - All-Mail Precincts	1103	1	0.09		0	0	1	0	0	0					
Precinct Totals	17619	5174	29.37		2392	1283	1355	1526	969	2407					
Vote by Mail Totals	17619	3992	22.66		1968	1116	1242	1230	859	1907					
All-Mail Precincts Totals	17619	3588	20.36		1822	1008	1034	1097	822	1631					

	NON-PARTISAN CITY OF PORTERVILLE MEMBER, CITY COUNCIL															
	Registration	Ballots Cast	Turnout (%)		BRIAN E. WARD	AUSTIN DRAKE SLATER	RICHARD M. STADTHER	MONTE REYES	SHELBE AKIN	MARTHA A. FLORES						
Grand Totals	17619	12754	72.39		6182	3407	3631	3853	2650	5945						
California	17619	12754	72.39		6182	3407	3631	3853	2650	5945						
23rd Congressional District	17619	12754	72.39		6182	3407	3631	3853	2650	5945						
14th State Senate District	17619	12754	72.39		6182	3407	3631	3853	2650	5945						
26th State Assembly District	17619	12754	72.39		6182	3407	3631	3853	2650	5945						
1st Equalization Board	17619	12754	72.39		6182	3407	3631	3853	2650	5945						
5th Supervisorial District	17619	12754	72.39		6182	3407	3631	3853	2650	5945						
Tulare County	17619	12754	72.39		6182	3407	3631	3853	2650	5945						
City of Porterville	17619	12754	72.39		6182	3407	3631	3853	2650	5945						

[illegible]

[illegible]

	NON-PARTISAN CITY OF TULARE MEMBER, CITY COUNCIL AREA 5														
	Registration	Ballots Cast	Turnout (%)		CRAIG VEJVODA	GREG NUNLEY	SUZANNA "SAM" AGUILERA-MARRERO	MARGEE FALLERT							
205501 PROSPERITY BAPTIST	1903	637	33.47		192	287	67	34							
205501 - Vote by Mail	1903	862	45.30		372	306	77	52							
205501 - All-Mail Precincts	1903	23	1.21		11	7	2	3							
205502 TULARE MEM 1	1663	616	37.04		212	232	76	34							
205502 - Vote by Mail	1663	655	39.39		254	217	88	52							
205502 - All-Mail Precincts	1663	8	0.48		3	3	2	0							
205507 TULARE MEM 2	1570	640	40.76		195	258	71	45							
205507 - Vote by Mail	1570	668	42.55		257	221	81	57							
205507 - All-Mail Precincts	1570	3	0.19		3	0	0	0							
205515 WAYSIDE NAZ 3	481	205	42.62		56	75	25	11							
205515 - Vote by Mail	481	186	38.67		68	60	33	14							
205515 - All-Mail Precincts	481	1	0.21		0	0	1	0							
205811 MB TULARE	593	52	8.77		7	21	7	0							
205811 - Vote by Mail	593	0	0.00		0	0	0	0							
205811 - All-Mail Precincts	593	422	71.16		167	131	54	39							
205812 MB TULARE	16	0	0.00		0	0	0	0							
205812 - Vote by Mail	16	0	0.00		0	0	0	0							
205812 - All-Mail Precincts	16	9	56.25		6	1	0	1							
Precinct Totals	6226	2150	34.53		662	873	246	124							
Vote by Mail Totals	6226	2371	38.08		951	804	279	175							
All-Mail Precincts Totals	6226	466	7.48		190	142	59	43							
Grand Totals	6226	4987	80.10		1803	1819	584	342							
California	6226	4987	80.10		1803	1819	584	342							
22nd Congressional District	6226	4987	80.10		1803	1819	584	342							
16th State Senate District	6226	4987	80.10		1803	1819	584	342							
26th State Assembly District	6226	4987	80.10		1803	1819	584	342							
1st Equalization Board	6226	4987	80.10		1803	1819	584	342							
2nd Supervisorial District	6226	4987	80.10		1803	1819	584	342							
Tulare County	6226	4987	80.10		1803	1819	584	342							
City of Tulare	6226	4987	80.10		1803	1819	584	342							

[illegible]



	NON-PARTISAN CITY OF VISALIA MEMBER, CITY COUNCIL DIST 2														
	Registration	Ballots Cast	Turnout (%)		'AA' ADAM J. ARAKELIAN	SUSANNE MARCUS GUNDY	BOB LINK								
106004 SIERRA BAPTIST 1	2504	865	34.54		279	80	368								
106004 - Vote by Mail	2504	1015	40.54		335	125	453								
106004 - All-Mail Precincts	2504	3	0.12		1	0	2								
106801 MB VISALIA	212	8	3.77		2	0	4								
106801 - Vote by Mail	212	1	0.47		0	0	1								
106801 - All-Mail Precincts	212	162	76.42		28	14	115								
306001 VISALIA COMM CHURCH	2125	717	33.74		276	54	284								
306001 - Vote by Mail	2125	939	44.19		298	90	461								
306001 - All-Mail Precincts	2125	7	0.33		1	0	5								
306013 GATEWAY CHURCH VI	1403	542	38.63		152	61	257								
306013 - Vote by Mail	1403	587	41.84		175	47	310								
306013 - All-Mail Precincts	1403	5	0.36		1	1	2								
306014 VISALIA COMM CHURCH	1750	678	38.74		179	56	358								
306014 - Vote by Mail	1750	705	40.29		188	67	391								
306014 - All-Mail Precincts	1750	6	0.34		2	0	4								
306029 THE ROAD	1391	497	35.73		163	64	189								
306029 - Vote by Mail	1391	552	39.68		156	67	278								
306029 - All-Mail Precincts	1391	3	0.22		0	0	3								
306036 VISALIA NAZ 2	1817	620	34.12		183	64	297								
306036 - Vote by Mail	1817	720	39.63		207	59	394								
306036 - All-Mail Precincts	1817	7	0.39		2	0	3								
306801 MB VISALIA	144	15	10.42		2	5	5								
306801 - Vote by Mail	144	0	0.00		0	0	0								
306801 - All-Mail Precincts	144	78	54.17		32	9	30								
306804 MB VISALIA	885	86	9.72		12	4	27								
306804 - Vote by Mail	885	1	0.11		0	1	0								
306804 - All-Mail Precincts	885	557	62.94		157	67	283								
306805 MB VISALIA	23	1	4.35		0	0	1								
306805 - Vote by Mail	23	0	0.00		0	0	0								
306805 - All-Mail Precincts	23	8	34.78		5	0	2								
Precinct Totals	12254	4029	32.88		1248	388	1790								
Vote by Mail Totals	12254	4520	36.89		1359	456	2288								
All-Mail Precincts Totals	12254	836	6.82		229	91	449								
Grand Totals	12254	9385	76.59		2836	935	4527								
California	12254	9385	76.59		2836	935	4527								
22nd Congressional District	12254	9385	76.59		2836	935	4527								
16th State Senate District	12254	9385	76.59		2836	935	4527								
26th State Assembly District	12254	9385	76.59		2836	935	4527								
1st Equalization Board	12254	9385	76.59		2836	935	4527								
1st Supervisorial District	2716	2054	75.63		645	219	943								
3rd Supervisorial District	9538	7331	76.86		2191	716	3584								
Tulare County	12254	9385	76.59		2836	935	4527								
City of Visalia	12254	9385	76.59		2836	935	4527								

	NON-PARTISAN CITY OF WOODLAKE MEMBER, CITY COUNCIL															
	Registration	Ballots Cast	Turnout (%)		FLORENCIO JR GUERRA	WILLIAM H. LEWIS	RUDY MENDOZA	JOE MARTINEZ								
407001 WOODLAKE MEM 1	395	133	33.67		39	27	56	61								
407001 - Vote by Mail	395	121	30.63		44	27	47	75								
407001 - All-Mail Precincts	395	0	0.00		0	0	0	0								
407004 WOODLAKE MEM 2	963	406	42.16		134	75	204	197								
407004 - Vote by Mail	963	292	30.32		114	55	122	160								
407004 - All-Mail Precincts	963	0	0.00		0	0	0	0								
407801 MB WOODLAKE	346	26	7.51		5	3	12	13								
407801 - Vote by Mail	346	0	0.00		0	0	0	0								
407801 - All-Mail Precincts	346	190	54.91		73	31	87	103								
407802 MB WOODLAKE	232	18	7.76		9	3	7	10								
407802 - Vote by Mail	232	0	0.00		0	0	0	0								
407802 - All-Mail Precincts	232	131	56.47		51	29	50	64								
Precinct Totals	1936	583	30.11		187	108	279	281								
Vote by Mail Totals	1936	413	21.33		158	82	169	235								
All-Mail Precincts Totals	1936	321	16.58		124	60	137	167								
Grand Totals	1936	1317	68.03		469	250	585	683								
California	1936	1317	68.03		469	250	585	683								
22nd Congressional District	1936	1317	68.03		469	250	585	683								
14th State Senate District	1936	1317	68.03		469	250	585	683								
26th State Assembly District	1936	1317	68.03		469	250	585	683								
1st Equalization Board	1936	1317	68.03		469	250	585	683								
4th Supervisorial District	1936	1317	68.03		469	250	585	683								
Tulare County	1936	1317	68.03		469	250	585	683								
City of Woodlake	1936	1317	68.03		469	250	585	683								

	NON-PARTISAN GOSHEN COMMUNITY SERVICES DIRECTOR														
	Registration	Ballots Cast	Turnout (%)		STEPHEN J. PALERMO	HELEN GONZALEZ	KATHERYN GARZA								
399808 MB GOSHEN	0	0	0.00		0	0	0								
399808 - Vote by Mail	0	0	0.00		0	0	0								
399808 - All-Mail Precincts	0	0	0.00		0	0	0								
499006 GOSHEN CSD	573	237	41.36		100	108	77								
499006 - Vote by Mail	573	133	23.21		66	58	58								
499006 - All-Mail Precincts	573	0	0.00		0	0	0								
499808 MB WOODLAKE	287	32	11.15		11	12	9								
499808 - Vote by Mail	287	0	0.00		0	0	0								
499808 - All-Mail Precincts	287	163	56.79		87	67	48								
499809 MB GOSHEN	138	14	10.14		5	1	2								
499809 - Vote by Mail	138	0	0.00		0	0	0								
499809 - All-Mail Precincts	138	61	44.20		26	29	23								
Precinct Totals	998	283	28.36		116	121	88								
Vote by Mail Totals	998	133	13.33		66	58	58								
All-Mail Precincts Totals	998	224	22.44		113	96	71								
Grand Totals	998	640	64.13		295	275	217								
California	998	640	64.13		295	275	217								
22nd Congressional District	998	640	64.13		295	275	217								
14th State Senate District	998	640	64.13		295	275	217								
26th State Assembly District	998	640	64.13		295	275	217								
1st Equalization Board	998	640	64.13		295	275	217								
3rd Supervisorial District	0	0	0.00		0	0	0								
4th Supervisorial District	998	640	64.13		295	275	217								
Tulare County	998	640	64.13		295	275	217								
Unincorporated	998	640	64.13		295	275	217								

	NON-PARTISAN POPLAR COMMUNITY SERVICES DIRECTOR-SHORT TERM														
	Registration	Ballots Cast	Turnout (%)		ARTURO RODRIGUEZ LEON	ARNO RAMIREZ	PAUL M. CANO	JANIE TALAMANTEZ							
299811 MB POPLAR	0	0	0.00		0	0	0	0							
299811 - Vote by Mail	0	0	0.00		0	0	0	0							
299811 - All-Mail Precincts	0	0	0.00		0	0	0	0							
599803 MB POPLAR	281	27	9.61		8	2	3	3							
599803 - Vote by Mail	281	0	0.00		0	0	0	0							
599803 - All-Mail Precincts	281	148	52.67		98	28	44	35							
599819 MB POPLAR	1	0	0.00		0	0	0	0							
599819 - Vote by Mail	1	0	0.00		0	0	0	0							
599819 - All-Mail Precincts	1	1	100.00		0	1	0	0							
599820 MB POPLAR	0	0	0.00		0	0	0	0							
599820 - Vote by Mail	0	0	0.00		0	0	0	0							
599820 - All-Mail Precincts	0	0	0.00		0	0	0	0							
Precinct Totals	282	27	9.57		8	2	3	3							
Vote by Mail Totals	282	0	0.00		0	0	0	0							
All-Mail Precincts Totals	282	149	52.84		98	29	44	35							
Grand Totals	282	176	62.41		106	31	47	38							
California	282	176	62.41		106	31	47	38							
21st Congressional District	1	1	100.00		0	1	0	0							
23rd Congressional District	281	175	62.28		106	30	47	38							
14th State Senate District	282	176	62.41		106	31	47	38							
26th State Assembly District	282	176	62.41		106	31	47	38							
1st Equalization Board	282	176	62.41		106	31	47	38							
2nd Supervisorial District	0	0	0.00		0	0	0	0							
5th Supervisorial District	282	176	62.41		106	31	47	38							
Tulare County	282	176	62.41		106	31	47	38							
Unincorporated	282	176	62.41		106	31	47	38							

[illegible]

[illegible]



[illegible]





[illegible]

TUL\_20161108\_E

	NON-PARTISAN LINDSAY LOCAL HOSPITAL DIRECTOR														
	Registration	Ballots Cast	Turnout (%)		IVET ZAMUDIO SORIA	THERESA HURTADO	VIRGINIA LOYA	W. MICHAELLENHAN	GREG MC QUEEN						
103003 LINDSAY MEM	715	434	60.70		224	155	149	87	93						
103003 - Vote by Mail	715	251	35.10		125	77	92	94	82						
103003 - All-Mail Precincts	715	0	0.00		0	0	0	0	0						
103801 MB LINDSAY	1978	117	5.92		53	32	32	31	25						
103801 - Vote by Mail	1978	2	0.10		1	1	1	1	0						
103801 - All-Mail Precincts	1978	1130	57.13		577	410	368	325	287						
199806 MB LINDSAY	934	67	7.17		29	18	18	14	15						
199806 - Vote by Mail	934	0	0.00		0	0	0	0	0						
199806 - All-Mail Precincts	934	624	66.81		252	193	190	219	233						
199809 MB STRATHMORE	248	16	6.45		5	3	1	2	2						
199809 - Vote by Mail	248	0	0.00		0	0	0	0	0						
199809 - All-Mail Precincts	248	139	56.05		35	42	31	50	42						
199810 MB TULARE	0	1	0.00		0	0	0	0	0						
199810 - Vote by Mail	0	0	0.00		0	0	0	0	0						
199810 - All-Mail Precincts	0	0	0.00		0	0	0	0	0						
199830 MB LINDSAY	358	48	13.41		13	14	13	18	19						
199830 - Vote by Mail	358	0	0.00		0	0	0	0	0						
199830 - All-Mail Precincts	358	241	67.32		74	68	75	113	124						
199831 MB LINDSAY	64	6	9.38		1	0	0	2	3						
199831 - Vote by Mail	64	0	0.00		0	0	0	0	0						
199831 - All-Mail Precincts	64	46	71.88		5	6	10	24	27						
199832 MB EXETER	2	0	0.00		0	0	0	0	0						
199832 - Vote by Mail	2	0	0.00		0	0	0	0	0						
199832 - All-Mail Precincts	2	2	100.00		2	2	0	2	0						
199839 MB STRATHMORE	343	25	7.29		7	3	6	9	8						
199839 - Vote by Mail	343	0	0.00		0	0	0	0	0						
199839 - All-Mail Precincts	343	247	72.01		61	65	75	93	123						
199840 MB LINDSAY	5	1	20.00		1	0	0	0	0						
199840 - Vote by Mail	5	0	0.00		0	0	0	0	0						
199840 - All-Mail Precincts	5	4	80.00		0	1	2	3	3						
199841 MB LINDSAY	109	19	17.43		1	1	1	3	4						
199841 - Vote by Mail	109	0	0.00		0	0	0	0	0						
199841 - All-Mail Precincts	109	64	58.72		13	22	15	19	30						
199844 MB STRATHMORE	157	16	10.19		3	2	3	3	8						
199844 - Vote by Mail	157	0	0.00		0	0	0	0	0						
199844 - All-Mail Precincts	157	111	70.70		32	39	26	31	46						
199848 MB STRATHMORE	5	0	0.00		0	0	0	0	0						
199848 - Vote by Mail	5	0	0.00		0	0	0	0	0						
199848 - All-Mail Precincts	5	5	100.00		0	0	2	2	4						
Precinct Totals	4918	750	15.25		337	228	223	169	177						
Vote by Mail Totals	4918	253	5.14		126	78	93	95	82						
All-Mail Precincts Totals	4918	2613	53.13		1051	848	794	881	919						
Grand Totals	4918	3616	73.53		1514	1154	1110	1145	1178						
California	4918	3616	73.53		1514	1154	1110	1145	1178						
22nd Congressional District	3986	2866	71.90		1317	956	898	847	813						
23rd Congressional District	932	750	80.47		197	198	212	298	365						
14th State Senate District	4849	3558	73.38		1507	1147	1098	1116	1145						
16th State Senate District	69	58	84.06		7	7	12	29	33						
26th State Assembly District	4918	3616	73.53		1514	1154	1110	1145	1178						
1st Equalization Board	4918	3616	73.53		1514	1154	1110	1145	1178						
1st Supervisorial District	4918	3616	73.53		1514	1154	1110	1145	1178						
Tulare County	4918	3616	73.53		1514	1154	1110	1145	1178						
City of Lindsay	2693	1934	71.82		980	675	642	538	487						
Unincorporated	2225	1682	75.60		534	479	468	607	691						

TUL\_20161108\_E

	NON-PARTISAN NORTH KERN-SOUTH TULARE HEALTH CARE DIRECTOR														
	Registration	Ballots Cast	Turnout (%)		LORENE HILL	JAIME S. MENDOZA	RALPH D. MARKHAM								
299748 EARLIMART MEM	912	438	48.03		164	280	89								
299748 - Vote by Mail	912	244	26.75		105	162	66								
299748 - All-Mail Precincts	912	1	0.11		0	0	0								
299809 MB DUCOR	33	1	3.03		0	1	0								
299809 - Vote by Mail	33	0	0.00		0	0	0								
299809 - All-Mail Precincts	33	21	63.64		4	10	9								
299812 MB EARLIMART	54	5	9.26		1	4	2								
299812 - Vote by Mail	54	0	0.00		0	0	0								
299812 - All-Mail Precincts	54	29	53.70		17	18	8								
299813 MB EARLIMART	531	50	9.42		24	23	16								
299813 - Vote by Mail	531	0	0.00		0	0	0								
299813 - All-Mail Precincts	531	302	56.87		128	157	85								
299815 MB ALPAUGH	0	0	0.00		0	0	0								
299815 - Vote by Mail	0	0	0.00		0	0	0								
299815 - All-Mail Precincts	0	0	0.00		0	0	0								
299816 MB EARLIMART	12	0	0.00		0	0	0								
299816 - Vote by Mail	12	0	0.00		0	0	0								
299816 - All-Mail Precincts	12	2	16.67		1	2	0								
299817 MB ALLENSWORTH	68	8	11.76		5	5	1								
299817 - Vote by Mail	68	0	0.00		0	0	0								
299817 - All-Mail Precincts	68	31	45.59		22	19	10								
299818 MB ALPAUGH	0	0	0.00		0	0	0								
299818 - Vote by Mail	0	0	0.00		0	0	0								
299818 - All-Mail Precincts	0	0	0.00		0	0	0								
299822 MB ALPAUGH	220	20	9.09		9	5	6								
299822 - Vote by Mail	220	0	0.00		0	0	0								
299822 - All-Mail Precincts	220	127	57.73		63	53	35								
299823 MB ALPAUGH	0	0	0.00		0	0	0								
299823 - Vote by Mail	0	0	0.00		0	0	0								
299823 - All-Mail Precincts	0	0	0.00		0	0	0								
599693 RICHGROVE MEM	383	189	49.35		63	110	54								
599693 - Vote by Mail	383	134	34.99		65	74	48								
599693 - All-Mail Precincts	383	2	0.52		1	2	1								
Precinct Totals	2213	711	32.13		266	428	168								
Vote by Mail Totals	2213	378	17.08		170	236	114								
All-Mail Precincts Totals	2213	515	23.27		236	261	148								
Grand Totals	2213	1604	72.48		672	925	430								
California	2213	1604	72.48		672	925	430								
21st Congressional District	2213	1604	72.48		672	925	430								
14th State Senate District	2213	1604	72.48		672	925	430								
26th State Assembly District	2213	1604	72.48		672	925	430								
1st Equalization Board	2213	1604	72.48		672	925	430								
2nd Supervisorial District	1830	1279	69.89		543	739	327								
5th Supervisorial District	383	325	84.86		129	186	103								
Tulare County	2213	1604	72.48		672	925	430								
Unincorporated	2213	1604	72.48		672	925	430								

TUL\_20161108\_E

	NON-PARTISAN SIERRA VIEW DISTRICT HOSPITAL DIRECTOR														
	Registration	Ballots Cast	Turnout (%)		DANIEL S. SMITH	GAURANG "DOCTOR" PANDYA	VONN R. CHRISTENSON	RAKESH JINDAL							
199811 MB STRATHMORE	106	7	6.60		3	2	4	0							
199811 - Vote by Mail	106	0	0.00		0	0	0	0							
199811 - All-Mail Precincts	106	83	78.30		40	38	24	25							
199837 MB STRATHMORE	1197	124	10.36		35	43	30	41							
199837 - Vote by Mail	1197	0	0.00		0	0	0	0							
199837 - All-Mail Precincts	1197	780	65.16		341	350	265	286							
199838 MB LINDSAY	22	2	9.09		1	0	1	0							
199838 - Vote by Mail	22	0	0.00		0	0	0	0							
199838 - All-Mail Precincts	22	16	72.73		7	1	7	3							
199842 MB WOODVILLE	69	12	17.39		3	8	2	2							
199842 - Vote by Mail	69	0	0.00		0	0	0	0							
199842 - All-Mail Precincts	69	33	47.83		18	13	5	15							
199843 MB PORTERVILLE	6	1	16.67		1	0	1	0							
199843 - Vote by Mail	6	0	0.00		0	0	0	0							
199843 - All-Mail Precincts	6	5	83.33		2	0	1	0							
199845 MB STRATHMORE	12	1	8.33		0	0	1	0							
199845 - Vote by Mail	12	0	0.00		0	0	0	0							
199845 - All-Mail Precincts	12	8	66.67		4	1	3	0							
199846 MB PORTERVILLE	0	0	0.00		0	0	0	0							
199846 - Vote by Mail	0	0	0.00		0	0	0	0							
199846 - All-Mail Precincts	0	0	0.00		0	0	0	0							
199847 MB PORTERVILLE	53	0	0.00		0	0	0	0							
199847 - Vote by Mail	53	0	0.00		0	0	0	0							
199847 - All-Mail Precincts	53	39	73.58		12	14	20	7							
199849 MB STRATHMORE	2	2	100.00		2	1	2	1							
199849 - Vote by Mail	2	0	0.00		0	0	0	0							
199849 - All-Mail Precincts	2	0	0.00		0	0	0	0							
199850 MB WOODVILLE	0	0	0.00		0	0	0	0							
199850 - Vote by Mail	0	0	0.00		0	0	0	0							
199850 - All-Mail Precincts	0	0	0.00		0	0	0	0							
299810 MB DUCOR	155	8	5.16		6	3	4	2							
299810 - Vote by Mail	155	0	0.00		0	0	0	0							
299810 - All-Mail Precincts	155	111	71.61		50	51	51	39							
299811 MB POPLAR	0	0	0.00		0	0	0	0							
299811 - Vote by Mail	0	0	0.00		0	0	0	0							
299811 - All-Mail Precincts	0	0	0.00		0	0	0	0							
299814 MB POPLAR	2	0	0.00		0	0	0	0							
299814 - Vote by Mail	2	0	0.00		0	0	0	0							
299814 - All-Mail Precincts	2	1	50.00		1	0	1	1							
504001 FIRST BAPTIST CHURCH	1296	545	42.05		199	243	128	207							
504001 - Vote by Mail	1296	355	27.39		153	191	89	144							
504001 - All-Mail Precincts	1296	2	0.15		1	1	1	1							
504002 1ST UNITED METHODIST	1186	442	37.27		185	229	146	187							
504002 - Vote by Mail	1186	370	31.20		167	195	160	161							
504002 - All-Mail Precincts	1186	3	0.25		0	2	2	3							
504005 PORTERVILLE MEM 3	381	147	38.58		64	90	53	75							
504005 - Vote by Mail	381	187	49.08		103	112	105	88							
504005 - All-Mail Precincts	381	0	0.00		0	0	0	0							
504013 PORTERVILLE MEM 4	399	158	39.60		78	95	45	68							
504013 - Vote by Mail	399	107	26.82		52	56	37	47							
504013 - All-Mail Precincts	399	0	0.00		0	0	0	0							
504801 MB PORTERVILLE	3466	250	7.21		100	103	92	111							
504801 - Vote by Mail	3466	2	0.06		0	2	1	1							
504801 - All-Mail Precincts	3466	2078	59.95		939	1123	734	970							
504802 MB PORTERVILLE	251	20	7.97		9	13	11	6							
504802 - Vote by Mail	251	0	0.00		0	0	0	0							
504802 - All-Mail Precincts	251	170	67.73		78	82	67	74							
504803 MB PORTERVILLE	7	0	0.00		0	0	0	0							
504803 - Vote by Mail	7	0	0.00		0	0	0	0							
504803 - All-Mail Precincts	7	6	85.71		3	3	2	2							
504804 MB PORTERVILLE	266	24	9.02		11	12	6	7							

	NON-PARTISAN SIERRA VIEW DISTRICT HOSPITAL DIRECTOR													
	Registration	Ballots Cast	Turnout (%)		DANIEL S. SMITH	GAURANG "DOCTOR" PANDYA	VONN R. CHRISTENSON	RAKESH JINDAL						
504804 - Vote by Mail	266	0	0.00		0	0	0	0						
504804 - All-Mail Precincts	266	205	77.07		89	116	72	77						
504805 MB PORTERVILLE	461	45	9.76		16	21	16	17						
504805 - Vote by Mail	461	0	0.00		0	0	0	0						
504805 - All-Mail Precincts	461	267	57.92		121	149	112	120						
504806 MB PORTERVILLE	1308	106	8.10		36	59	45	52						
504806 - Vote by Mail	1308	1	0.08		1	1	1	0						
504806 - All-Mail Precincts	1308	848	64.83		417	494	341	409						
504901 SOUTHERN BAPTIST	635	253	39.84		96	138	80	114						
504901 - Vote by Mail	635	206	32.44		93	118	80	86						
504901 - All-Mail Precincts	635	0	0.00		0	0	0	0						
504904 GRAND AVE METHODIST	511	243	47.55		108	133	106	103						
504904 - Vote by Mail	511	185	36.20		85	118	83	81						
504904 - All-Mail Precincts	511	4	0.78		2	2	3	0						
504905 FIRST CHRISTIAN PORTERVILLE	1710	651	38.07		266	345	240	298						
504905 - Vote by Mail	1710	618	36.14		281	332	303	277						
504905 - All-Mail Precincts	1710	2	0.12		0	2	0	1						
504907 HENDERSON BAPTIST	1367	529	38.70		254	281	218	219						
504907 - Vote by Mail	1367	524	38.33		212	283	248	221						
504907 - All-Mail Precincts	1367	1	0.07		1	0	0	0						
504920 PORTERVILLE MEM 2	665	297	44.66		123	150	107	116						
504920 - Vote by Mail	665	221	33.23		79	119	90	101						
504920 - All-Mail Precincts	665	0	0.00		0	0	0	0						
504930 HENDERSON BAPTIST	1361	553	40.63		222	299	200	236						
504930 - Vote by Mail	1361	430	31.59		194	275	150	200						
504930 - All-Mail Precincts	1361	0	0.00		0	0	0	0						
504935 TRINITY LUTHERAN	1246	507	40.69		202	261	181	206						
504935 - Vote by Mail	1246	415	33.31		188	204	182	191						
504935 - All-Mail Precincts	1246	1	0.08		0	0	0	1						
504945 1ST UNITED METHODIST	1103	404	36.63		168	214	123	161						
504945 - Vote by Mail	1103	371	33.64		155	197	137	164						
504945 - All-Mail Precincts	1103	1	0.09		0	1	0	0						
599306 SPRINGVILLE MEM 1	810	402	49.63		151	193	146	156						
599306 - Vote by Mail	810	371	45.80		148	203	144	159						
599306 - All-Mail Precincts	810	1	0.12		0	0	0	1						
599361 SPRINGVILLE MEM 2	1138	467	41.04		193	220	161	201						
599361 - Vote by Mail	1138	517	45.43		210	255	197	195						
599361 - All-Mail Precincts	1138	1	0.09		0	0	0	0						
599634 PORTERVILLE MEM 1	370	165	44.59		64	80	44	70						
599634 - Vote by Mail	370	151	40.81		44	79	47	55						
599634 - All-Mail Precincts	370	0	0.00		0	0	0	0						
599802 MB TERRA BELLA	1695	191	11.27		80	85	59	78						
599802 - Vote by Mail	1695	2	0.12		1	0	1	0						
599802 - All-Mail Precincts	1695	1141	67.32		484	566	405	474						
599803 MB POPLAR	281	27	9.61		7	9	9	6						
599803 - Vote by Mail	281	0	0.00		0	0	0	0						
599803 - All-Mail Precincts	281	148	52.67		59	70	34	53						
599804 MB INYOKERN	38	3	7.89		2	2	0	2						
599804 - Vote by Mail	38	0	0.00		0	0	0	0						
599804 - All-Mail Precincts	38	31	81.58		13	10	2	9						
599805 MB PORTERVILLE	2913	257	8.82		91	122	80	94						
599805 - Vote by Mail	2913	1	0.03		0	0	0	1						
599805 - All-Mail Precincts	2913	1878	64.47		789	967	723	758						
599806 MB SPRINGVILLE	1451	119	8.20		41	40	35	40						
599806 - Vote by Mail	1451	0	0.00		0	0	0	0						
599806 - All-Mail Precincts	1451	1010	69.61		400	492	364	395						
599810 MB CA HOT SPRINGS	169	15	8.88		10	7	4	6						
599810 - Vote by Mail	169	0	0.00		0	0	0	0						
599810 - All-Mail Precincts	169	136	80.47		81	51	51	51						
599811 MB SPRINGVILLE	8	1	12.50		0	0	1	0						
599811 - Vote by Mail	8	0	0.00		0	0	0	0						

TUL\_20161108\_E

	NON-PARTISAN SIERRA VIEW DISTRICT HOSPITAL DIRECTOR														
	Registration	Ballots Cast	Turnout (%)		DANIEL S. SMITH	GAURANG "DOCTOR" PANDYA	VONN R. CHRISTENSON	RAKESH JINDAL							
599811 - All-Mail Precincts	8	6	75.00		0	2	5	2							
599812 MB SPRINGVILLE	75	5	6.67		2	1	1	3							
599812 - Vote by Mail	75	0	0.00		0	0	0	0							
599812 - All-Mail Precincts	75	60	80.00		30	26	21	23							
599813 MB PORTERVILLE	137	16	11.68		8	9	8	8							
599813 - Vote by Mail	137	0	0.00		0	0	0	0							
599813 - All-Mail Precincts	137	92	67.15		40	66	43	36							
599814 MB PORTERVILLE	15	2	13.33		0	0	1	0							
599814 - Vote by Mail	15	0	0.00		0	0	0	0							
599814 - All-Mail Precincts	15	12	80.00		3	6	4	5							
599815 MB PORTERVILLE	23	3	13.04		0	1	0	1							
599815 - Vote by Mail	23	0	0.00		0	0	0	0							
599815 - All-Mail Precincts	23	18	78.26		6	4	8	6							
599816 MB PORTERVILLE	71	3	4.23		1	2	1	1							
599816 - Vote by Mail	71	0	0.00		0	0	0	0							
599816 - All-Mail Precincts	71	53	74.65		20	30	19	21							
599817 MB WOODVILLE	18	0	0.00		0	0	0	0							
599817 - Vote by Mail	18	0	0.00		0	0	0	0							
599817 - All-Mail Precincts	18	15	83.33		8	7	6	5							
599818 MB WOODVILLE	0	0	0.00		0	0	0	0							
599818 - Vote by Mail	0	0	0.00		0	0	0	0							
599818 - All-Mail Precincts	0	0	0.00		0	0	0	0							
599819 MB POPLAR	1	0	0.00		0	0	0	0							
599819 - Vote by Mail	1	0	0.00		0	0	0	0							
599819 - All-Mail Precincts	1	1	100.00		1	0	0	0							
599820 MB POPLAR	0	0	0.00		0	0	0	0							
599820 - Vote by Mail	0	0	0.00		0	0	0	0							
599820 - All-Mail Precincts	0	0	0.00		0	0	0	0							
599821 MB PORTERVILLE	41	7	17.07		4	2	3	5							
599821 - Vote by Mail	41	0	0.00		0	0	0	0							
599821 - All-Mail Precincts	41	31	75.61		7	16	13	19							
599822 MB PORTERVILLE	5	1	20.00		0	0	0	0							
599822 - Vote by Mail	5	0	0.00		0	0	0	0							
599822 - All-Mail Precincts	5	5	100.00		1	0	3	0							
599823 MB PORTERVILLE	96	9	9.38		4	4	3	4							
599823 - Vote by Mail	96	0	0.00		0	0	0	0							
599823 - All-Mail Precincts	96	78	81.25		32	39	23	37							
599824 MB PORTERVILLE	6	0	0.00		0	0	0	0							
599824 - Vote by Mail	6	0	0.00		0	0	0	0							
599824 - All-Mail Precincts	6	6	100.00		3	4	1	2							
Precinct Totals	28604	7024	24.56		2846	3520	2398	2904							
Vote by Mail Totals	28604	5034	17.60		2166	2740	2055	2172							
All-Mail Precincts Totals	28604	9387	32.82		4103	4799	3436	3931							
Grand Totals	28604	21445	74.97		9115	11059	7889	9007							
California	28604	21445	74.97		9115	11059	7889	9007							
21st Congressional District	1920	1499	78.07		643	726	527	610							
22nd Congressional District	108	92	85.19		45	41	30	26							
23rd Congressional District	26576	19854	74.71		8427	10292	7332	8371							
8th State Senate District	46	41	89.13		15	14	8	13							
14th State Senate District	24893	18282	73.44		7826	9556	6749	7761							
16th State Senate District	3665	3122	85.18		1274	1489	1132	1233							
23rd State Assembly District	83	72	86.75		32	29	28	28							
26th State Assembly District	28521	21373	74.94		9083	11030	7861	8979							
1st Equalization Board	28604	21445	74.97		9115	11059	7889	9007							
1st Supervisorial District	1467	1113	75.87		469	471	366	380							
2nd Supervisorial District	157	120	76.43		57	54	56	42							
5th Supervisorial District	26980	20212	74.91		8589	10534	7467	8585							

***Grand Totals	NON-PARTISAN SIERRA VIEW DISTRICT HOSPITAL DIRECTOR														
	Registration	Ballots Cast	Turnout (%)		DANIEL S. SMITH	GAURANG "DOCTOR" PANDYA	VONN R. CHRISTENSON	RAKESH JINDAL							
Tulare County	28604	21445	74.97		9115	11059	7889	9007							
City of Porterville	17619	12754	72.39		5551	6864	4797	5603							
Unincorporated	10985	8691	79.12		3564	4195	3092	3404							













[illegible]







	CALIFORNIA														
	Registration	Ballots Cast	Turnout (%)		PROPOSITION 51 YES	NO		PROPOSITION 52 YES	NO		PROPOSITION 53 YES	NO		PROPOSITION 54 YES	NO
199307 - Vote by Mail	317	143	45.11		68	67		89	46		67	63		99	33
199307 - All-Mail Precincts	317	0	0.00		0	0		0	0		0	0		0	0
199320 THREE RIVERS MEM 1	937	330	35.22		152	160		195	114		150	155		187	116
199320 - Vote by Mail	937	503	53.68		203	282		299	178		247	231		307	169
199320 - All-Mail Precincts	937	1	0.11		0	0		0	0		0	0		0	0
199801 MB LINDSAY	70	4	5.71		0	4		2	2		2	2		2	2
199801 - Vote by Mail	70	0	0.00		0	0		0	0		0	0		0	0
199801 - All-Mail Precincts	70	59	84.29		23	33		30	25		33	21		44	11
199802 MB LINDSAY	944	76	8.05		28	38		35	32		34	32		45	21
199802 - Vote by Mail	944	0	0.00		0	0		0	0		0	0		0	0
199802 - All-Mail Precincts	944	735	77.86		238	470		378	324		402	290		455	238
199803 MB EXETER	93	9	9.68		7	2		6	2		5	4		7	1
199803 - Vote by Mail	93	0	0.00		0	0		0	0		0	0		0	0
199803 - All-Mail Precincts	93	68	73.12		24	41		35	30		46	18		51	15
199804 MB FARMERSVILLE	210	17	8.10		6	11		7	10		12	5		8	8
199804 - Vote by Mail	210	0	0.00		0	0		0	0		0	0		0	0
199804 - All-Mail Precincts	210	143	68.10		54	87		78	61		74	62		90	47
199805 MB FARMERSVILLE	682	66	9.68		32	31		38	24		38	22		47	14
199805 - Vote by Mail	682	0	0.00		0	0		0	0		0	0		0	0
199805 - All-Mail Precincts	682	503	73.75		166	321		260	225		288	189		313	165
199806 MB LINDSAY	934	67	7.17		52	12		48	13		33	27		37	23
199806 - Vote by Mail	934	0	0.00		0	0		0	0		0	0		0	0
199806 - All-Mail Precincts	934	624	66.81		288	308		394	198		309	275		345	238
199807 MB SUNDALE	27	2	7.41		0	2		0	2		1	1		0	2
199807 - Vote by Mail	27	0	0.00		0	0		0	0		0	0		0	0
199807 - All-Mail Precincts	27	24	88.89		6	18		13	9		11	13		18	5
199808 MB TULARE	26	0	0.00		0	0		0	0		0	0		0	0
199808 - Vote by Mail	26	0	0.00		0	0		0	0		0	0		0	0
199808 - All-Mail Precincts	26	23	88.46		5	18		8	14		9	13		15	5
199809 MB STRATHMORE	248	16	6.45		10	6		13	3		9	7		9	7
199809 - Vote by Mail	248	0	0.00		0	0		0	0		0	0		0	0
199809 - All-Mail Precincts	248	139	56.05		73	61		87	44		69	63		78	55
199810 MB TULARE	0	1	0.00		0	1		0	1		0	1		0	1
199810 - Vote by Mail	0	0	0.00		0	0		0	0		0	0		0	0
199810 - All-Mail Precincts	0	0	0.00		0	0		0	0		0	0		0	0
199811 MB STRATHMORE	106	7	6.60		3	4		3	3		3	3		4	3
199811 - Vote by Mail	106	0	0.00		0	0		0	0		0	0		0	0
199811 - All-Mail Precincts	106	83	78.30		23	58		35	42		41	38		45	34
199812 MB WOODVILLE	283	46	16.25		38	6		33	11		25	20		24	20
199812 - Vote by Mail	283	1	0.35		1	0		0	1		1	0		0	1
199812 - All-Mail Precincts	283	165	58.30		89	62		106	43		80	70		94	55
199813 MB WOODVILLE	0	0	0.00		0	0		0	0		0	0		0	0
199813 - Vote by Mail	0	0	0.00		0	0		0	0		0	0		0	0
199813 - All-Mail Precincts	0	0	0.00		0	0		0	0		0	0		0	0
199814 MB VISALIA	0	0	0.00		0	0		0	0		0	0		0	0
199814 - Vote by Mail	0	0	0.00		0	0		0	0		0	0		0	0
199814 - All-Mail Precincts	0	0	0.00		0	0		0	0		0	0		0	0
199815 MB WOODVILLE	0	0	0.00		0	0		0	0		0	0		0	0
199815 - Vote by Mail	0	0	0.00		0	0		0	0		0	0		0	0
199815 - All-Mail Precincts	0	0	0.00		0	0		0	0		0	0		0	0
199816 MB FARMERSVILLE	6	0	0.00		0	0		0	0		0	0		0	0
199816 - Vote by Mail	6	0	0.00		0	0		0	0		0	0		0	0
199816 - All-Mail Precincts	6	3	50.00		0	3		2	1		2	1		1	2
199817 MB VISALIA	466	51	10.94		27	22		27	22		28	20		25	21
199817 - Vote by Mail	466	0	0.00		0	0		0	0		0	0		0	0
199817 - All-Mail Precincts	466	324	69.53		118	192		171	136		164	146		198	112
199818 MB FARMERSVILLE	40	5	12.50		2	3		1	4		3	2		5	0
199818 - Vote by Mail	40	0	0.00		0	0		0	0		0	0		0	0
199818 - All-Mail Precincts	40	27	67.50		7	20		12	14		16	11		19	8
199819 MB FARMERSVILLE	55	6	10.91		3	2		2	3		4	2		3	2
199819 - Vote by Mail	55	0	0.00		0	0		0	0		0	0		0	0

















## TUL\_20161108\_E

	CALIFORNIA														
	Registration	Ballots Cast	Turnout (%)		PROPOSITION 51 YES	NO		PROPOSITION 52 YES	NO		PROPOSITION 53 YES	NO		PROPOSITION 54 YES	NO
499802 MB GOSHEN	170	12	7.06		4	7		8	4		8	4		7	5
499802 - Vote by Mail	170	0	0.00		0	0		0	0		0	0		0	0
499802 - All-Mail Precincts	170	112	65.88		42	61		82	22		70	32		63	38
499803 MB GOSHEN	52	2	3.85		0	2		2	0		1	1		2	0
499803 - Vote by Mail	52	0	0.00		0	0		0	0		0	0		0	0
499803 - All-Mail Precincts	52	34	65.38		10	24		25	8		15	19		28	6
499804 MB VISALIA	819	83	10.13		47	35		58	23		53	27		52	28
499804 - Vote by Mail	819	0	0.00		0	0		0	0		0	0		0	0
499804 - All-Mail Precincts	819	545	66.54		248	282		314	218		294	237		334	193
499805 MB VISALIA	0	2	0.00		1	0		1	0		1	0		1	0
499805 - Vote by Mail	0	0	0.00		0	0		0	0		0	0		0	0
499805 - All-Mail Precincts	0	0	0.00		0	0		0	0		0	0		0	0
499806 MB VISALIA	1620	130	8.02		56	72		80	46		70	55		87	37
499806 - Vote by Mail	1620	0	0.00		0	0		0	0		0	0		0	0
499806 - All-Mail Precincts	1620	1174	72.47		396	746		578	558		645	481		760	362
499807 MB VISALIA	107	13	12.15		5	8		5	8		5	8		4	8
499807 - Vote by Mail	107	1	0.93		0	1		1	0		1	0		0	1
499807 - All-Mail Precincts	107	80	74.77		15	61		38	38		37	35		43	28
499808 MB WOODLAKE	287	32	11.15		22	8		17	10		19	9		16	11
499808 - Vote by Mail	287	0	0.00		0	0		0	0		0	0		0	0
499808 - All-Mail Precincts	287	163	56.79		84	67		96	51		90	56		89	55
499809 MB GOSHEN	138	14	10.14		8	3		7	4		6	4		4	6
499809 - Vote by Mail	138	0	0.00		0	0		0	0		0	0		0	0
499809 - All-Mail Precincts	138	61	44.20		46	13		47	10		36	23		37	22
499810 MB TRAVER	656	30	4.57		15	13		14	13		16	12		18	9
499810 - Vote by Mail	656	1	0.15		1	0		1	0		1	0		1	0
499810 - All-Mail Precincts	656	474	72.26		142	308		228	224		240	207		299	141
499811 MB CUTLER OROSI	1162	87	7.49		62	22		70	15		40	42		47	36
499811 - Vote by Mail	1162	0	0.00		0	0		0	0		0	0		0	0
499811 - All-Mail Precincts	1162	711	61.19		374	311		480	203		358	314		396	269
499812 MB CUTLER OROSI	142	11	7.75		9	2		9	2		7	3		5	6
499812 - Vote by Mail	142	0	0.00		0	0		0	0		0	0		0	0
499812 - All-Mail Precincts	142	100	70.42		47	47		41	50		40	53		54	35
499813 MB CUTLER OROSI	481	37	7.69		27	6		28	5		12	21		14	17
499813 - Vote by Mail	481	0	0.00		0	0		0	0		0	0		0	0
499813 - All-Mail Precincts	481	242	50.31		176	58		176	57		127	101		121	111
499814 MB CUTLER OROSI	26	0	0.00		0	0		0	0		0	0		0	0
499814 - Vote by Mail	26	0	0.00		0	0		0	0		0	0		0	0
499814 - All-Mail Precincts	26	9	34.62		9	0		9	0		8	0		9	0
499815 MB CUTLER OROSI	924	51	5.52		41	8		36	13		23	24		28	19
499815 - Vote by Mail	924	0	0.00		0	0		0	0		0	0		0	0
499815 - All-Mail Precincts	924	526	56.93		377	124		419	84		316	176		311	177
499816 MB EXETER	140	18	12.86		6	11		11	6		9	7		12	5
499816 - Vote by Mail	140	0	0.00		0	0		0	0		0	0		0	0
499816 - All-Mail Precincts	140	109	77.86		28	77		62	41		66	38		83	20
499817 MB WOODLAKE	64	2	3.13		1	1		1	1		2	0		2	0
499817 - Vote by Mail	64	0	0.00		0	0		0	0		0	0		0	0
499817 - All-Mail Precincts	64	46	71.88		19	26		35	11		33	12		39	6
499818 MB WOODLAKE	223	28	12.56		12	15		13	13		18	8		18	7
499818 - Vote by Mail	223	0	0.00		0	0		0	0		0	0		0	0
499818 - All-Mail Precincts	223	161	72.20		53	102		89	64		90	63		82	68
499819 MB BADGER	0	1	0.00		0	1		0	1		0	1		0	1
499819 - Vote by Mail	0	0	0.00		0	0		0	0		0	0		0	0
499819 - All-Mail Precincts	0	0	0.00		0	0		0	0		0	0		0	0
499820 MB WOODLAKE	100	6	6.00		4	2		4	1		2	4		4	2
499820 - Vote by Mail	100	0	0.00		0	0		0	0		0	0		0	0
499820 - All-Mail Precincts	100	79	79.00		23	54		41	37		42	36		61	16
499821 MB CUTLER OROSI	84	7	8.33		4	3		4	3		3	4		4	3
499821 - Vote by Mail	84	0	0.00		0	0		0	0		0	0		0	0
499821 - All-Mail Precincts	84	71	84.52		14	54		26	41		26	42		34	33
499822 MB WOODLAKE	477	37	7.76		13	21		25	9		17	16		21	14

	CALIFORNIA														
	Registration	Ballots Cast	Turnout (%)		PROPOSITION 51 YES	NO		PROPOSITION 52 YES	NO		PROPOSITION 53 YES	NO		PROPOSITION 54 YES	NO
499822 - Vote by Mail	477	0	0.00		0	0		0	0		0	0		0	0
499822 - All-Mail Precincts	477	375	78.62		112	248		214	141		192	164		227	127
499823 MB WOODLAKE	180	12	6.67		7	4		4	7		5	6		6	5
499823 - Vote by Mail	180	0	0.00		0	0		0	0		0	0		0	0
499823 - All-Mail Precincts	180	125	69.44		36	83		49	73		61	59		77	43
499824 MB WOODLAKE	260	26	10.00		14	11		13	12		15	9		16	6
499824 - Vote by Mail	260	0	0.00		0	0		0	0		0	0		0	0
499824 - All-Mail Precincts	260	185	71.15		78	105		104	76		99	82		121	57
504001 FIRST BAPTIST CHURCH	1296	545	42.05		372	142		335	173		256	237		280	212
504001 - Vote by Mail	1296	355	27.39		242	102		255	88		179	157		203	132
504001 - All-Mail Precincts	1296	2	0.15		2	0		1	1		2	0		1	1
504002 1ST UNITED METHODIST	1186	442	37.27		244	173		280	132		213	188		245	153
504002 - Vote by Mail	1186	370	31.20		188	163		235	109		194	150		241	108
504002 - All-Mail Precincts	1186	3	0.25		0	3		1	2		1	2		2	1
504005 PORTERVILLE MEM 3	381	147	38.58		55	81		76	60		70	65		77	55
504005 - Vote by Mail	381	187	49.08		66	109		105	72		97	77		101	71
504005 - All-Mail Precincts	381	0	0.00		0	0		0	0		0	0		0	0
504013 PORTERVILLE MEM 4	399	158	39.60		101	51		112	38		87	59		101	46
504013 - Vote by Mail	399	107	26.82		52	54		66	39		57	46		71	32
504013 - All-Mail Precincts	399	0	0.00		0	0		0	0		0	0		0	0
504801 MB PORTERVILLE	3466	250	7.21		158	81		172	63		133	99		150	81
504801 - Vote by Mail	3466	2	0.06		1	1		2	0		1	1		2	0
504801 - All-Mail Precincts	3466	2078	59.95		1186	797		1389	580		1131	824		1218	727
504802 MB PORTERVILLE	251	20	7.97		13	6		15	4		11	7		14	4
504802 - Vote by Mail	251	0	0.00		0	0		0	0		0	0		0	0
504802 - All-Mail Precincts	251	170	67.73		69	95		75	89		91	72		91	71
504803 MB PORTERVILLE	7	0	0.00		0	0		0	0		0	0		0	0
504803 - Vote by Mail	7	0	0.00		0	0		0	0		0	0		0	0
504803 - All-Mail Precincts	7	6	85.71		3	2		4	2		2	3		4	1
504804 MB PORTERVILLE	266	24	9.02		15	8		14	9		13	11		18	4
504804 - Vote by Mail	266	0	0.00		0	0		0	0		0	0		0	0
504804 - All-Mail Precincts	266	205	77.07		97	98		119	72		110	81		120	69
504805 MB PORTERVILLE	461	45	9.76		21	24		23	21		21	23		26	18
504805 - Vote by Mail	461	0	0.00		0	0		0	0		0	0		0	0
504805 - All-Mail Precincts	461	267	57.92		129	127		156	99		137	118		162	92
504806 MB PORTERVILLE	1308	106	8.10		59	43		67	31		54	44		48	48
504806 - Vote by Mail	1308	1	0.08		1	0		0	1		1	0		0	1
504806 - All-Mail Precincts	1308	848	64.83		398	412		501	302		458	340		497	291
504901 SOUTHERN BAPTIST	635	253	39.84		132	103		149	86		124	107		132	90
504901 - Vote by Mail	635	206	32.44		101	97		142	56		114	80		123	72
504901 - All-Mail Precincts	635	0	0.00		0	0		0	0		0	0		0	0
504904 GRAND AVE METHODIST	511	243	47.55		123	111		140	90		132	96		131	97
504904 - Vote by Mail	511	185	36.20		93	85		122	59		102	74		119	56
504904 - All-Mail Precincts	511	4	0.78		2	2		3	0		3	1		4	0
504905 FIRST CHRISTIAN PORTERVILLE	1710	651	38.07		320	284		370	229		304	289		343	238
504905 - Vote by Mail	1710	618	36.14		292	301		360	225		345	246		382	207
504905 - All-Mail Precincts	1710	2	0.12		1	1		2	0		1	1		1	1
504907 HENDERSON BAPTIST	1367	529	38.70		235	265		291	205		245	245		291	198
504907 - Vote by Mail	1367	524	38.33		198	300		286	212		283	209		296	190
504907 - All-Mail Precincts	1367	1	0.07		0	1		0	1		0	1		0	1
504920 PORTERVILLE MEM 2	665	297	44.66		176	107		177	103		149	127		145	124
504920 - Vote by Mail	665	221	33.23		111	101		138	75		115	93		120	84
504920 - All-Mail Precincts	665	0	0.00		0	0		0	0		0	0		0	0
504930 HENDERSON BAPTIST	1361	553	40.63		282	245		310	210		266	254		287	230
504930 - Vote by Mail	1361	430	31.59		210	204		301	113		241	164		259	148
504930 - All-Mail Precincts	1361	0	0.00		0	0		0	0		0	0		0	0
504935 TRINITY LUTHERAN	1246	507	40.69		267	208		286	183		264	209		299	167
504935 - Vote by Mail	1246	415	33.31		201	197		248	144		231	161		250	140
504935 - All-Mail Precincts	1246	1	0.08		1	0		0	1		0	1		0	1
504945 1ST UNITED METHODIST	1103	404	36.63		229	153		241	141		189	185		236	146
504945 - Vote by Mail	1103	371	33.64		199	163		247	111		207	144		240	116

	CALIFORNIA														
	Registration	Ballots Cast	Turnout (%)		PROPOSITION 51 YES	NO		PROPOSITION 52 YES	NO		PROPOSITION 53 YES	NO		PROPOSITION 54 YES	NO
504945 - All-Mail Precincts	1103	1	0.09		1	0		1	0		1	0		0	0
599306 SPRINGVILLE MEM 1	810	402	49.63		142	235		200	176		205	166		219	153
599306 - Vote by Mail	810	371	45.80		142	213		207	146		192	161		225	124
599306 - All-Mail Precincts	810	1	0.12		1	0		1	0		1	0		1	0
599361 SPRINGVILLE MEM 2	1138	467	41.04		155	289		239	203		252	188		295	143
599361 - Vote by Mail	1138	517	45.43		164	335		278	215		284	207		322	172
599361 - All-Mail Precincts	1138	1	0.09		0	1		0	1		0	1		0	1
599634 PORTERVILLE MEM 1	370	165	44.59		95	61		99	58		90	64		92	66
599634 - Vote by Mail	370	151	40.81		89	56		101	40		79	61		78	63
599634 - All-Mail Precincts	370	0	0.00		0	0		0	0		0	0		0	0
599693 RICHGROVE MEM	383	189	49.35		151	27		142	34		74	98		84	86
599693 - Vote by Mail	383	134	34.99		98	31		101	28		74	54		69	56
599693 - All-Mail Precincts	383	2	0.52		2	0		0	2		2	0		1	1
599801 MB WOODVILLE	0	0	0.00		0	0		0	0		0	0		0	0
599801 - Vote by Mail	0	0	0.00		0	0		0	0		0	0		0	0
599801 - All-Mail Precincts	0	1	0.00		0	1		1	0		1	0		1	0
599802 MB TERRA BELLA	1695	191	11.27		100	80		116	65		98	82		117	59
599802 - Vote by Mail	1695	2	0.12		1	1		0	2		0	2		0	2
599802 - All-Mail Precincts	1695	1141	67.32		459	635		638	449		594	484		686	392
599803 MB POPLAR	281	27	9.61		20	5		16	8		17	6		16	7
599803 - Vote by Mail	281	0	0.00		0	0		0	0		0	0		0	0
599803 - All-Mail Precincts	281	148	52.67		97	44		114	27		98	44		81	56
599804 MB INYOKERN	38	3	7.89		1	2		2	1		2	1		3	0
599804 - Vote by Mail	38	0	0.00		0	0		0	0		0	0		0	0
599804 - All-Mail Precincts	38	31	81.58		9	21		10	20		13	17		20	9
599805 MB PORTERVILLE	2913	257	8.82		143	101		159	83		142	91		138	98
599805 - Vote by Mail	2913	1	0.03		1	0		0	0		1	0		1	0
599805 - All-Mail Precincts	2913	1878	64.47		877	904		1073	699		991	766		1116	638
599806 MB SPRINGVILLE	1451	119	8.20		49	64		65	47		65	43		66	44
599806 - Vote by Mail	1451	0	0.00		0	0		0	0		0	0		0	0
599806 - All-Mail Precincts	1451	1010	69.61		315	653		564	400		568	392		651	307
599807 MB THREE RIVERS	0	0	0.00		0	0		0	0		0	0		0	0
599807 - Vote by Mail	0	0	0.00		0	0		0	0		0	0		0	0
599807 - All-Mail Precincts	0	0	0.00		0	0		0	0		0	0		0	0
599808 MB YOKOHL VALLEY	12	2	16.67		1	1		0	1		0	1		1	1
599808 - Vote by Mail	12	0	0.00		0	0		0	0		0	0		0	0
599808 - All-Mail Precincts	12	10	83.33		4	6		4	6		6	4		7	3
599809 MB YOKOHL VALLEY	5	1	20.00		1	0		1	0		0	0		1	0
599809 - Vote by Mail	5	0	0.00		0	0		0	0		0	0		0	0
599809 - All-Mail Precincts	5	4	80.00		2	2		4	0		3	0		4	0
599810 MB CA HOT SPRINGS	169	15	8.88		6	8		10	5		7	6		10	4
599810 - Vote by Mail	169	0	0.00		0	0		0	0		0	0		0	0
599810 - All-Mail Precincts	169	136	80.47		46	85		74	58		69	59		88	40
599811 MB SPRINGVILLE	8	1	12.50		0	1		0	1		0	1		0	1
599811 - Vote by Mail	8	0	0.00		0	0		0	0		0	0		0	0
599811 - All-Mail Precincts	8	6	75.00		3	3		3	3		5	1		5	1
599812 MB SPRINGVILLE	75	5	6.67		4	1		3	2		3	2		2	2
599812 - Vote by Mail	75	0	0.00		0	0		0	0		0	0		0	0
599812 - All-Mail Precincts	75	60	80.00		19	39		33	25		39	17		39	19
599813 MB PORTERVILLE	137	16	11.68		8	7		9	7		8	8		10	5
599813 - Vote by Mail	137	0	0.00		0	0		0	0		0	0		0	0
599813 - All-Mail Precincts	137	92	67.15		35	56		49	40		56	32		56	34
599814 MB PORTERVILLE	15	2	13.33		0	2		0	2		1	1		2	0
599814 - Vote by Mail	15	0	0.00		0	0		0	0		0	0		0	0
599814 - All-Mail Precincts	15	12	80.00		0	12		1	11		10	1		12	0
599815 MB PORTERVILLE	23	3	13.04		1	1		1	1		1	1		1	1
599815 - Vote by Mail	23	0	0.00		0	0		0	0		0	0		0	0
599815 - All-Mail Precincts	23	18	78.26		4	14		7	10		8	9		11	6
599816 MB PORTERVILLE	71	3	4.23		3	0		1	2		1	2		1	2
599816 - Vote by Mail	71	0	0.00		0	0		0	0		0	0		0	0
599816 - All-Mail Precincts	71	53	74.65		13	40		19	31		30	23		30	22

	CALIFORNIA														
	Registration	Ballots Cast	Turnout (%)		PROPOSITION 51 YES	NO		PROPOSITION 52 YES	NO		PROPOSITION 53 YES	NO		PROPOSITION 54 YES	NO
599817 MB WOODVILLE	18	0	0.00		0	0		0	0		0	0		0	0
599817 - Vote by Mail	18	0	0.00		0	0		0	0		0	0		0	0
599817 - All-Mail Precincts	18	15	83.33		5	10		9	5		8	7		8	7
599818 MB WOODVILLE	0	0	0.00		0	0		0	0		0	0		0	0
599818 - Vote by Mail	0	0	0.00		0	0		0	0		0	0		0	0
599818 - All-Mail Precincts	0	0	0.00		0	0		0	0		0	0		0	0
599819 MB POPLAR	1	0	0.00		0	0		0	0		0	0		0	0
599819 - Vote by Mail	1	0	0.00		0	0		0	0		0	0		0	0
599819 - All-Mail Precincts	1	1	100.00		0	1		1	0		1	0		1	0
599820 MB POPLAR	0	0	0.00		0	0		0	0		0	0		0	0
599820 - Vote by Mail	0	0	0.00		0	0		0	0		0	0		0	0
599820 - All-Mail Precincts	0	0	0.00		0	0		0	0		0	0		0	0
599821 MB PORTERVILLE	41	7	17.07		2	5		3	4		2	5		2	5
599821 - Vote by Mail	41	0	0.00		0	0		0	0		0	0		0	0
599821 - All-Mail Precincts	41	31	75.61		13	18		15	15		22	8		17	12
599822 MB PORTERVILLE	5	1	20.00		1	0		1	0		1	0		1	0
599822 - Vote by Mail	5	0	0.00		0	0		0	0		0	0		0	0
599822 - All-Mail Precincts	5	5	100.00		1	4		2	2		2	3		3	2
599823 MB PORTERVILLE	96	9	9.38		4	5		4	5		4	5		7	2
599823 - Vote by Mail	96	0	0.00		0	0		0	0		0	0		0	0
599823 - All-Mail Precincts	96	78	81.25		33	41		54	21		53	20		59	14
599824 MB PORTERVILLE	6	0	0.00		0	0		0	0		0	0		0	0
599824 - Vote by Mail	6	0	0.00		0	0		0	0		0	0		0	0
599824 - All-Mail Precincts	6	6	100.00		6	0		4	1		3	2		4	1
Precinct Totals	154003	41001	26.62		21352	17424		23566	14940		19881	17969		23342	14214
Vote by Mail Totals	154003	36993	24.02		17752	17720		22676	12569		19296	15519		22274	12479
All-Mail Precincts Totals	154003	38112	24.75		17252	19223		22669	13623		20253	15685		22939	12868
Grand Totals	154003	116106	75.39		56356	54367		68911	41132		59430	49173		68555	39561
California	154003	116106	75.39		56356	54367		68911	41132		59430	49173		68555	39561
21st Congressional District	6171	4612	74.74		2479	1879		2849	1487		2376	1894		2627	1636
22nd Congressional District	116300	87416	75.16		42647	40745		51848	31052		44447	37297		51724	29635
23rd Congressional District	31532	24078	76.36		11230	11743		14214	8593		12607	9982		14204	8290
8th State Senate District	2430	2143	88.19		842	1218		1224	810		1015	1003		1293	716
14th State Senate District	57822	41699	72.12		21915	17792		25801	13674		21473	17526		23936	14874
16th State Senate District	93751	72264	77.08		33599	35357		41886	26648		36942	30644		43326	23971
23rd State Assembly District	3324	2886	86.82		1122	1656		1594	1147		1408	1315		1769	945
26th State Assembly District	150679	113220	75.14		55234	52711		67317	39985		58022	47858		66786	38616
1st Equalization Board	154003	116106	75.39		56356	54367		68911	41132		59430	49173		68555	39561
1st Supervisorial District	32185	24652	76.59		11582	11927		14703	8637		12580	10463		14546	8433
2nd Supervisorial District	28289	20938	74.01		10370	9521		12100	7703		10952	8576		12112	7305
3rd Supervisorial District	40275	31348	77.83		14783	15175		18416	11342		15672	13665		19039	10158
4th Supervisorial District	25874	18613	71.94		9649	8123		11437	6257		9405	8032		10864	6480
5th Supervisorial District	27380	20555	75.07		9972	9621		12255	7193		10821	8437		11994	7185
Tulare County	154003	116106	75.39		56356	54367		68911	41132		59430	49173		68555	39561
City of Dinuba	6649	4553	68.48		2743	1580		2999	1334		2295	1941		2564	1663
City of Exeter	4161	3366	80.89		1442	1779		1961	1234		1794	1359		2038	1116
City of Farmersville	2733	1705	62.39		1031	572		1172	437		907	668		925	641
City of Lindsay	2693	1934	71.82		1185	659		1319	505		940	871		1024	776
City of Porterville	17619	12754	72.39		6646	5500		7817	4231		6635	5291		7330	4524
City of Tulare	21600	15938	73.79		7947	7211		9165	5913		8297	6583		9187	5595
City of Visalia	56067	43003	76.70		20629	20416		25421	15358		21472	18708		25911	14094
City of Woodlake	1936	1317	68.03		849	393		894	338		573	644		635	562
Unincorporated	40545	31536	77.78		13884	16257		18163	11782		16517	13108		18941	10590

	CALIFORNIA														
	Registration	Ballots Cast	Turnout (%)		PROPOSITION 55 YES	NO		PROPOSITION 56 YES	NO		PROPOSITION 57 YES	NO		PROPOSITION 58 YES	NO
102004 EXETER MEM 1	724	390	53.87		186	175		187	184		158	202		236	131
102004 - Vote by Mail	724	294	40.61		156	130		131	157		109	173		166	118
102004 - All-Mail Precincts	724	0	0.00		0	0		0	0		0	0		0	0
102022 EXETER MEM 2	308	125	40.58		60	55		58	63		52	67		65	50
102022 - Vote by Mail	308	101	32.79		51	47		53	47		42	57		55	43
102022 - All-Mail Precincts	308	0	0.00		0	0		0	0		0	0		0	0
102801 MB EXETER	2797	232	8.29		102	111		105	110		83	129		133	82
102801 - Vote by Mail	2797	1	0.04		1	0		1	0		1	0		1	0
102801 - All-Mail Precincts	2797	1973	70.54		928	973		900	1039		756	1148		1046	858
102802 MB EXETER	332	16	4.82		7	8		8	8		11	5		11	5
102802 - Vote by Mail	332	0	0.00		0	0		0	0		0	0		0	0
102802 - All-Mail Precincts	332	234	70.48		94	126		84	144		95	123		124	99
102803 MB EXETER	0	0	0.00		0	0		0	0		0	0		0	0
102803 - Vote by Mail	0	0	0.00		0	0		0	0		0	0		0	0
102803 - All-Mail Precincts	0	0	0.00		0	0		0	0		0	0		0	0
103003 LINDSAY MEM	715	434	60.70		282	122		271	135		224	174		311	93
103003 - Vote by Mail	715	251	35.10		167	70		155	85		128	108		176	62
103003 - All-Mail Precincts	715	0	0.00		0	0		0	0		0	0		0	0
103801 MB LINDSAY	1978	117	5.92		81	31		70	42		70	39		92	18
103801 - Vote by Mail	1978	2	0.10		2	0		2	0		2	0		2	0
103801 - All-Mail Precincts	1978	1130	57.13		764	315		711	395		624	460		821	269
106002 SIERRA BAPTIST 2	1930	781	40.47		391	345		369	381		333	416		436	303
106002 - Vote by Mail	1930	777	40.26		369	361		354	399		328	411		404	332
106002 - All-Mail Precincts	1930	0	0.00		0	0		0	0		0	0		0	0
106003 CAL FIRE 1	1707	625	36.61		300	279		277	321		240	348		355	235
106003 - Vote by Mail	1707	662	38.78		364	271		319	325		291	343		369	270
106003 - All-Mail Precincts	1707	3	0.18		3	0		3	0		0	3		1	2
106004 SIERRA BAPTIST 1	2504	865	34.54		465	348		447	386		383	436		518	300
106004 - Vote by Mail	2504	1015	40.54		539	449		499	497		403	584		581	399
106004 - All-Mail Precincts	2504	3	0.12		2	1		2	1		2	1		2	1
106007 CAL FIRE 2	1320	548	41.52		239	274		230	298		195	328		283	237
106007 - Vote by Mail	1320	601	45.53		275	293		264	321		219	348		309	262
106007 - All-Mail Precincts	1320	4	0.30		1	3		0	4		0	4		0	4
106801 MB VISALIA	212	8	3.77		3	5		5	3		2	6		2	6
106801 - Vote by Mail	212	1	0.47		0	1		0	1		0	1		1	0
106801 - All-Mail Precincts	212	162	76.42		74	85		71	88		50	108		71	85
106802 MB VISALIA	433	41	9.47		26	11		20	20		18	22		27	12
106802 - Vote by Mail	433	0	0.00		0	0		0	0		0	0		0	0
106802 - All-Mail Precincts	433	288	66.51		161	116		123	158		135	148		177	104
106803 MB VISALIA	421	26	6.18		14	9		13	12		14	10		17	7
106803 - Vote by Mail	421	0	0.00		0	0		0	0		0	0		0	0
106803 - All-Mail Precincts	421	275	65.32		155	112		132	140		143	124		162	105
106804 MB VISALIA	153	18	11.76		12	4		10	5		12	5		13	4
106804 - Vote by Mail	153	0	0.00		0	0		0	0		0	0		0	0
106804 - All-Mail Precincts	153	61	39.87		46	11		33	24		36	22		46	10
106901 GRACE COMMUNITY 1	2193	823	37.53		462	306		438	355		370	406		520	254
106901 - Vote by Mail	2193	790	36.02		452	292		421	349		379	366		485	257
106901 - All-Mail Precincts	2193	2	0.09		0	2		1	1		0	2		2	0
106907 GRACE COMMUNITY 2	2117	688	32.50		401	248		343	320		326	330		418	236
106907 - Vote by Mail	2117	760	35.90		434	286		380	357		355	372		483	243
106907 - All-Mail Precincts	2117	1	0.05		0	1		1	0		0	1		0	1
108005 FARMERSVILLE CI HAL	2072	687	33.16		412	222		392	264		371	267		463	171
108005 - Vote by Mail	2072	628	30.31		416	188		383	222		353	244		458	147
108005 - All-Mail Precincts	2072	0	0.00		0	0		0	0		0	0		0	0
108801 MB FARMERSVILLE	661	37	5.60		23	10		13	23		21	15		29	7
108801 - Vote by Mail	661	0	0.00		0	0		0	0		0	0		0	0
108801 - All-Mail Precincts	661	353	53.40		258	78		224	121		188	152		263	71
108802 MB FARMERSVILLE	0	0	0.00		0	0		0	0		0	0		0	0
108802 - Vote by Mail	0	0	0.00		0	0		0	0		0	0		0	0
108802 - All-Mail Precincts	0	0	0.00		0	0		0	0		0	0		0	0
199307 THREE RIVERS MEM 2	317	150	47.32		73	69		67	78		76	63		89	55

	CALIFORNIA														
	Registration	Ballots Cast	Turnout (%)		PROPOSITION 55 YES	NO		PROPOSITION 56 YES	NO		PROPOSITION 57 YES	NO		PROPOSITION 58 YES	NO
199307 - Vote by Mail	317	143	45.11		71	65		76	63		72	62		87	49
199307 - All-Mail Precincts	317	0	0.00		0	0		0	0		0	0		0	0
199320 THREE RIVERS MEM 1	937	330	35.22		171	141		155	164		142	167		185	124
199320 - Vote by Mail	937	503	53.68		260	224		264	227		237	251		309	181
199320 - All-Mail Precincts	937	1	0.11		0	0		1	0		0	0		0	0
199801 MB LINDSAY	70	4	5.71		0	4		0	4		1	3		1	3
199801 - Vote by Mail	70	0	0.00		0	0		0	0		0	0		0	0
199801 - All-Mail Precincts	70	59	84.29		19	37		29	25		19	34		31	23
199802 MB LINDSAY	944	76	8.05		23	42		35	31		31	33		38	29
199802 - Vote by Mail	944	0	0.00		0	0		0	0		0	0		0	0
199802 - All-Mail Precincts	944	735	77.86		242	461		268	446		193	511		330	374
199803 MB EXETER	93	9	9.68		4	4		8	1		3	4		8	1
199803 - Vote by Mail	93	0	0.00		0	0		0	0		0	0		0	0
199803 - All-Mail Precincts	93	68	73.12		19	46		25	42		13	51		24	43
199804 MB FARMERSVILLE	210	17	8.10		7	10		4	13		8	9		9	8
199804 - Vote by Mail	210	0	0.00		0	0		0	0		0	0		0	0
199804 - All-Mail Precincts	210	143	68.10		42	97		48	95		35	105		68	69
199805 MB FARMERSVILLE	682	66	9.68		25	39		27	38		23	41		38	27
199805 - Vote by Mail	682	0	0.00		0	0		0	0		0	0		0	0
199805 - All-Mail Precincts	682	503	73.75		152	331		178	307		142	335		230	254
199806 MB LINDSAY	934	67	7.17		40	23		41	20		31	28		43	20
199806 - Vote by Mail	934	0	0.00		0	0		0	0		0	0		0	0
199806 - All-Mail Precincts	934	624	66.81		339	255		322	287		261	332		386	210
199807 MB SUNDALE	27	2	7.41		1	1		1	1		1	1		1	1
199807 - Vote by Mail	27	0	0.00		0	0		0	0		0	0		0	0
199807 - All-Mail Precincts	27	24	88.89		5	19		6	17		3	19		11	11
199808 MB TULARE	26	0	0.00		0	0		0	0		0	0		0	0
199808 - Vote by Mail	26	0	0.00		0	0		0	0		0	0		0	0
199808 - All-Mail Precincts	26	23	88.46		4	17		8	15		3	18		8	13
199809 MB STRATHMORE	248	16	6.45		13	3		9	6		9	6		12	4
199809 - Vote by Mail	248	0	0.00		0	0		0	0		0	0		0	0
199809 - All-Mail Precincts	248	139	56.05		69	66		73	63		48	85		84	51
199810 MB TULARE	0	1	0.00		0	1		1	0		0	1		1	0
199810 - Vote by Mail	0	0	0.00		0	0		0	0		0	0		0	0
199810 - All-Mail Precincts	0	0	0.00		0	0		0	0		0	0		0	0
199811 MB STRATHMORE	106	7	6.60		2	4		3	4		3	4		1	5
199811 - Vote by Mail	106	0	0.00		0	0		0	0		0	0		0	0
199811 - All-Mail Precincts	106	83	78.30		19	62		21	60		14	65		31	49
199812 MB WOODVILLE	283	46	16.25		31	13		31	14		27	17		40	5
199812 - Vote by Mail	283	1	0.35		0	1		1	0		0	1		1	0
199812 - All-Mail Precincts	283	165	58.30		107	48		100	55		85	67		114	40
199813 MB WOODVILLE	0	0	0.00		0	0		0	0		0	0		0	0
199813 - Vote by Mail	0	0	0.00		0	0		0	0		0	0		0	0
199813 - All-Mail Precincts	0	0	0.00		0	0		0	0		0	0		0	0
199814 MB VISALIA	0	0	0.00		0	0		0	0		0	0		0	0
199814 - Vote by Mail	0	0	0.00		0	0		0	0		0	0		0	0
199814 - All-Mail Precincts	0	0	0.00		0	0		0	0		0	0		0	0
199815 MB WOODVILLE	0	0	0.00		0	0		0	0		0	0		0	0
199815 - Vote by Mail	0	0	0.00		0	0		0	0		0	0		0	0
199815 - All-Mail Precincts	0	0	0.00		0	0		0	0		0	0		0	0
199816 MB FARMERSVILLE	6	0	0.00		0	0		0	0		0	0		0	0
199816 - Vote by Mail	6	0	0.00		0	0		0	0		0	0		0	0
199816 - All-Mail Precincts	6	3	50.00		0	3		2	1		2	1		2	1
199817 MB VISALIA	466	51	10.94		22	25		26	23		24	24		38	9
199817 - Vote by Mail	466	0	0.00		0	0		0	0		0	0		0	0
199817 - All-Mail Precincts	466	324	69.53		125	187		145	172		113	196		171	139
199818 MB FARMERSVILLE	40	5	12.50		2	3		2	3		1	4		2	3
199818 - Vote by Mail	40	0	0.00		0	0		0	0		0	0		0	0
199818 - All-Mail Precincts	40	27	67.50		10	17		13	14		7	20		15	12
199819 MB FARMERSVILLE	55	6	10.91		2	4		4	1		1	4		3	2
199819 - Vote by Mail	55	0	0.00		0	0		0	0		0	0		0	0

	CALIFORNIA														
	Registration	Ballots Cast	Turnout (%)		PROPOSITION 55 YES	NO		PROPOSITION 56 YES	NO		PROPOSITION 57 YES	NO		PROPOSITION 58 YES	NO
199819 - All-Mail Precincts	55	46	83.64		10	34		19	27		9	37		13	33
199820 MB FARMERSVILLE	0	0	0.00		0	0		0	0		0	0		0	0
199820 - Vote by Mail	0	0	0.00		0	0		0	0		0	0		0	0
199820 - All-Mail Precincts	0	0	0.00		0	0		0	0		0	0		0	0
199821 MB FARMERSVILLE	99	9	9.09		5	4		5	4		8	1		8	1
199821 - Vote by Mail	99	0	0.00		0	0		0	0		0	0		0	0
199821 - All-Mail Precincts	99	71	71.72		43	22		40	28		30	37		45	20
199822 MB YOKOHL VALLEY	46	2	4.35		1	0		2	0		1	1		1	1
199822 - Vote by Mail	46	0	0.00		0	0		0	0		0	0		0	0
199822 - All-Mail Precincts	46	35	76.09		10	25		21	14		12	23		18	17
199823 MB EXETER	4	1	25.00		1	0		1	0		1	0		0	1
199823 - Vote by Mail	4	0	0.00		0	0		0	0		0	0		0	0
199823 - All-Mail Precincts	4	4	100.00		0	4		4	0		3	1		2	2
199824 MB YOKOHL VALLEY	158	15	9.49		9	6		10	5		7	6		6	8
199824 - Vote by Mail	158	0	0.00		0	0		0	0		0	0		0	0
199824 - All-Mail Precincts	158	96	60.76		38	52		43	50		36	55		57	37
199825 MB THREE RIVERS	0	0	0.00		0	0		0	0		0	0		0	0
199825 - Vote by Mail	0	0	0.00		0	0		0	0		0	0		0	0
199825 - All-Mail Precincts	0	0	0.00		0	0		0	0		0	0		0	0
199826 MB LEMON COVE	555	38	6.85		9	25		16	19		18	18		17	16
199826 - Vote by Mail	555	0	0.00		0	0		0	0		0	0		0	0
199826 - All-Mail Precincts	555	426	76.76		173	238		143	273		132	283		191	216
199827 MB LEMON COVE	298	39	13.09		21	14		17	22		22	15		23	14
199827 - Vote by Mail	298	0	0.00		0	0		0	0		0	0		0	0
199827 - All-Mail Precincts	298	224	75.17		105	110		104	114		119	96		142	77
199828 MB THREE RIVERS	413	36	8.72		19	17		15	21		13	22		14	21
199828 - Vote by Mail	413	0	0.00		0	0		0	0		0	0		0	0
199828 - All-Mail Precincts	413	332	80.39		97	222		125	201		100	227		147	180
199829 MB THREE RIVERS	11	2	18.18		1	1		1	1		1	1		2	0
199829 - Vote by Mail	11	0	0.00		0	0		0	0		0	0		0	0
199829 - All-Mail Precincts	11	8	72.73		3	5		3	5		5	3		6	2
199830 MB LINDSAY	358	48	13.41		17	26		19	27		18	29		27	18
199830 - Vote by Mail	358	0	0.00		0	0		0	0		0	0		0	0
199830 - All-Mail Precincts	358	241	67.32		101	131		95	142		88	146		128	107
199831 MB LINDSAY	64	6	9.38		3	3		4	2		2	4		4	2
199831 - Vote by Mail	64	0	0.00		0	0		0	0		0	0		0	0
199831 - All-Mail Precincts	64	46	71.88		9	37		8	35		14	30		22	22
199832 MB EXETER	2	0	0.00		0	0		0	0		0	0		0	0
199832 - Vote by Mail	2	0	0.00		0	0		0	0		0	0		0	0
199832 - All-Mail Precincts	2	2	100.00		2	0		2	0		2	0		2	0
199833 MB WOODLAKE	0	0	0.00		0	0		0	0		0	0		0	0
199833 - Vote by Mail	0	0	0.00		0	0		0	0		0	0		0	0
199833 - All-Mail Precincts	0	0	0.00		0	0		0	0		0	0		0	0
199834 MB WOODLAKE	9	1	11.11		0	1		0	1		0	1		1	0
199834 - Vote by Mail	9	0	0.00		0	0		0	0		0	0		0	0
199834 - All-Mail Precincts	9	7	77.78		0	6		1	6		2	5		4	3
199835 MB EXETER	167	27	16.17		4	20		14	12		7	18		8	18
199835 - Vote by Mail	167	0	0.00		0	0		0	0		0	0		0	0
199835 - All-Mail Precincts	167	121	72.46		23	95		44	72		35	78		36	76
199836 MB YOKOHL VALLEY	0	0	0.00		0	0		0	0		0	0		0	0
199836 - Vote by Mail	0	0	0.00		0	0		0	0		0	0		0	0
199836 - All-Mail Precincts	0	0	0.00		0	0		0	0		0	0		0	0
199837 MB STRATHMORE	1197	124	10.36		70	46		71	48		63	56		81	36
199837 - Vote by Mail	1197	0	0.00		0	0		0	0		0	0		0	0
199837 - All-Mail Precincts	1197	780	65.16		385	365		387	375		314	430		461	288
199838 MB LINDSAY	22	2	9.09		0	1		0	1		0	1		0	1
199838 - Vote by Mail	22	0	0.00		0	0		0	0		0	0		0	0
199838 - All-Mail Precincts	22	16	72.73		9	6		10	5		7	8		13	2
199839 MB STRATHMORE	343	25	7.29		14	11		12	13		11	14		16	9
199839 - Vote by Mail	343	0	0.00		0	0		0	0		0	0		0	0
199839 - All-Mail Precincts	343	247	72.01		104	129		89	149		79	157		141	96

	CALIFORNIA															
	Registration	Ballots Cast	Turnout (%)		PROPOSITION 55 YES	NO		PROPOSITION 56 YES	NO		PROPOSITION 57 YES	NO		PROPOSITION 58 YES	NO	
199840 MB LINDSAY	5	1	20.00		1	0		1	0		0	1		1	0	
199840 - Vote by Mail	5	0	0.00		0	0		0	0		0	0		0	0	
199840 - All-Mail Precincts	5	4	80.00		3	1		3	1		1	3		1	3	
199841 MB LINDSAY	109	19	17.43		12	7		8	11		8	11		14	5	
199841 - Vote by Mail	109	0	0.00		0	0		0	0		0	0		0	0	
199841 - All-Mail Precincts	109	64	58.72		26	35		23	39		18	43		36	25	
199842 MB WOODVILLE	69	12	17.39		9	2		7	4		5	5		9	2	
199842 - Vote by Mail	69	0	0.00		0	0		0	0		0	0		0	0	
199842 - All-Mail Precincts	69	33	47.83		22	10		17	15		13	16		23	7	
199843 MB PORTERVILLE	6	1	16.67		0	1		1	0		0	1		0	1	
199843 - Vote by Mail	6	0	0.00		0	0		0	0		0	0		0	0	
199843 - All-Mail Precincts	6	5	83.33		1	4		2	3		0	5		4	1	
199844 MB STRATHMORE	157	16	10.19		9	6		10	6		10	6		13	3	
199844 - Vote by Mail	157	0	0.00		0	0		0	0		0	0		0	0	
199844 - All-Mail Precincts	157	111	70.70		49	55		57	52		40	68		66	43	
199845 MB STRATHMORE	12	1	8.33		0	0		0	0		1	0		0	0	
199845 - Vote by Mail	12	0	0.00		0	0		0	0		0	0		0	0	
199845 - All-Mail Precincts	12	8	66.67		0	6		4	2		2	4		5	1	
199846 MB PORTERVILLE	0	0	0.00		0	0		0	0		0	0		0	0	
199846 - Vote by Mail	0	0	0.00		0	0		0	0		0	0		0	0	
199846 - All-Mail Precincts	0	0	0.00		0	0		0	0		0	0		0	0	
199847 MB PORTERVILLE	53	0	0.00		0	0		0	0		0	0		0	0	
199847 - Vote by Mail	53	0	0.00		0	0		0	0		0	0		0	0	
199847 - All-Mail Precincts	53	39	73.58		7	31		8	30		12	27		18	20	
199848 MB STRATHMORE	5	0	0.00		0	0		0	0		0	0		0	0	
199848 - Vote by Mail	5	0	0.00		0	0		0	0		0	0		0	0	
199848 - All-Mail Precincts	5	5	100.00		3	2		2	3		2	3		3	2	
199849 MB STRATHMORE	2	2	100.00		1	1		2	0		2	0		2	0	
199849 - Vote by Mail	2	0	0.00		0	0		0	0		0	0		0	0	
199849 - All-Mail Precincts	2	0	0.00		0	0		0	0		0	0		0	0	
199850 MB WOODVILLE	0	0	0.00		0	0		0	0		0	0		0	0	
199850 - Vote by Mail	0	0	0.00		0	0		0	0		0	0		0	0	
199850 - All-Mail Precincts	0	0	0.00		0	0		0	0		0	0		0	0	
205105 MISSIONARY BAPTIST	1347	523	38.83		311	178		301	195		239	246		351	135	
205105 - Vote by Mail	1347	386	28.66		247	128		237	144		207	168		261	117	
205105 - All-Mail Precincts	1347	4	0.30		0	4		0	4		0	4		0	4	
205106 TULARE CHURCH OF C	1038	341	32.85		229	94		192	130		195	129		238	84	
205106 - Vote by Mail	1038	308	29.67		221	76		194	107		184	110		227	68	
205106 - All-Mail Precincts	1038	0	0.00		0	0		0	0		0	0		0	0	
205201 CHURCH OF CHRIST 1	1955	697	35.65		410	253		366	305		341	322		451	197	
205201 - Vote by Mail	1955	601	30.74		385	197		345	247		298	288		417	168	
205201 - All-Mail Precincts	1955	11	0.56		9	1		9	1		0	10		7	3	
205302 WAYSIDE NAZ 1	338	143	42.31		71	66		61	75		55	82		76	61	
205302 - Vote by Mail	338	119	35.21		65	46		53	62		50	63		75	36	
205302 - All-Mail Precincts	338	0	0.00		0	0		0	0		0	0		0	0	
205304 WAYSIDE NAZ 2	1571	553	35.20		290	223		272	262		208	307		315	205	
205304 - Vote by Mail	1571	603	38.38		346	234		322	265		243	339		365	217	
205304 - All-Mail Precincts	1571	7	0.45		4	1		2	4		2	4		2	4	
205308 TULARE CO AG	1165	401	34.42		254	122		230	159		233	150		268	110	
205308 - Vote by Mail	1165	369	31.67		227	123		206	153		204	148		239	111	
205308 - All-Mail Precincts	1165	4	0.34		2	2		0	4		0	4		1	3	
205401 CHURCH OF CHRIST 2	1583	640	40.43		311	279		263	342		246	355		323	267	
205401 - Vote by Mail	1583	597	37.71		285	280		259	319		229	344		331	242	
205401 - All-Mail Precincts	1583	8	0.51		2	5		2	5		2	5		3	4	
205406 TULARE COMM CHURCH	1337	493	36.87		211	247		201	272		152	318		238	228	
205406 - Vote by Mail	1337	596	44.58		249	328		249	337		199	380		303	276	
205406 - All-Mail Precincts	1337	4	0.30		1	3		3	1		0	3		2	1	
205418 PROSPERITY BAPTIST	291	126	43.30		56	64		60	59		52	67		53	63	
205418 - Vote by Mail	291	134	46.05		49	75		46	84		36	91		58	69	
205418 - All-Mail Precincts	291	3	1.03		0	3		1	2		0	3		1	2	
205501 PROSPERITY BAPTIST	1903	637	33.47		292	313		324	289		208	400		345	259	



	CALIFORNIA														
	Registration	Ballots Cast	Turnout (%)		PROPOSITION 55 YES	NO		PROPOSITION 56 YES	NO		PROPOSITION 57 YES	NO		PROPOSITION 58 YES	NO
205501 - Vote by Mail	1903	862	45.30		373	466		446	401		271	568		443	387
205501 - All-Mail Precincts	1903	23	1.21		10	13		11	12		10	13		12	11
205502 TULARE MEM 1	1663	616	37.04		296	285		278	317		211	373		308	277
205502 - Vote by Mail	1663	655	39.39		306	320		275	366		221	409		347	280
205502 - All-Mail Precincts	1663	8	0.48		1	7		3	5		2	6		6	1
205507 TULARE MEM 2	1570	640	40.76		309	298		283	332		229	378		335	267
205507 - Vote by Mail	1570	668	42.55		348	281		347	299		234	403		393	247
205507 - All-Mail Precincts	1570	3	0.19		0	3		0	3		0	3		0	3
205515 WAYSIDE NAZ 3	481	205	42.62		98	95		104	94		83	117		134	65
205515 - Vote by Mail	481	186	38.67		101	75		101	80		81	95		115	63
205515 - All-Mail Precincts	481	1	0.21		1	0		1	0		1	0		1	0
205801 MB TULARE	576	53	9.20		35	16		36	15		34	16		43	7
205801 - Vote by Mail	576	0	0.00		0	0		0	0		0	0		0	0
205801 - All-Mail Precincts	576	351	60.94		205	125		185	159		191	144		241	94
205802 MB TULARE	192	22	11.46		13	7		15	6		15	6		17	3
205802 - Vote by Mail	192	0	0.00		0	0		0	0		0	0		0	0
205802 - All-Mail Precincts	192	102	53.13		68	30		75	27		63	38		68	31
205803 MB TULARE	64	6	9.38		6	0		4	2		4	2		5	1
205803 - Vote by Mail	64	0	0.00		0	0		0	0		0	0		0	0
205803 - All-Mail Precincts	64	23	35.94		15	8		10	13		13	9		15	8
205804 MB TULARE	1246	139	11.16		86	40		78	47		64	63		92	35
205804 - Vote by Mail	1246	0	0.00		0	0		0	0		0	0		0	0
205804 - All-Mail Precincts	1246	768	61.64		440	290		362	387		323	414		429	310
205805 MB TULARE	514	37	7.20		19	15		17	18		15	19		21	13
205805 - Vote by Mail	514	0	0.00		0	0		0	0		0	0		0	0
205805 - All-Mail Precincts	514	379	73.74		164	189		171	196		115	246		196	162
205806 MB TULARE	1098	111	10.11		76	31		60	50		64	44		80	28
205806 - Vote by Mail	1098	0	0.00		0	0		0	0		0	0		0	0
205806 - All-Mail Precincts	1098	589	53.64		351	208		285	287		310	251		382	179
205807 MB TULARE	157	11	7.01		8	3		6	5		6	5		8	3
205807 - Vote by Mail	157	0	0.00		0	0		0	0		0	0		0	0
205807 - All-Mail Precincts	157	94	59.87		58	33		33	58		50	40		65	25
205808 MB TULARE	257	25	9.73		14	9		11	13		13	10		16	7
205808 - Vote by Mail	257	0	0.00		0	0		0	0		0	0		0	0
205808 - All-Mail Precincts	257	157	61.09		81	68		72	82		57	91		88	64
205809 MB TULARE	167	17	10.18		12	2		8	8		12	4		12	3
205809 - Vote by Mail	167	0	0.00		0	0		0	0		0	0		0	0
205809 - All-Mail Precincts	167	94	56.29		62	29		54	37		55	34		66	25
205810 MB TULARE	478	62	12.97		37	19		34	25		37	22		41	14
205810 - Vote by Mail	478	0	0.00		0	0		0	0		0	0		0	0
205810 - All-Mail Precincts	478	240	50.21		145	86		115	120		116	114		164	68
205811 MB TULARE	593	52	8.77		30	21		26	24		19	30		32	16
205811 - Vote by Mail	593	0	0.00		0	0		0	0		0	0		0	0
205811 - All-Mail Precincts	593	422	71.16		196	202		177	232		159	240		220	178
205812 MB TULARE	16	0	0.00		0	0		0	0		0	0		0	0
205812 - Vote by Mail	16	0	0.00		0	0		0	0		0	0		0	0
205812 - All-Mail Precincts	16	9	56.25		2	7		3	6		3	6		4	5
299701 TIPTON MEM	439	204	46.47		130	54		112	79		101	85		135	54
299701 - Vote by Mail	439	158	35.99		103	50		98	59		84	70		102	51
299701 - All-Mail Precincts	439	2	0.46		1	1		1	1		1	1		2	0
299748 EARLIMART MEM	912	438	48.03		287	115		296	113		247	156		307	96
299748 - Vote by Mail	912	244	26.75		168	62		160	77		152	81		175	56
299748 - All-Mail Precincts	912	1	0.11		0	1		1	0		0	1		0	1
299801 MB TULARE	444	39	8.78		14	23		15	23		11	26		14	24
299801 - Vote by Mail	444	1	0.23		0	1		0	1		0	1		1	0
299801 - All-Mail Precincts	444	326	73.42		95	215		123	201		89	228		164	153
299802 MB TULARE	1408	102	7.24		48	47		49	49		39	57		61	36
299802 - Vote by Mail	1408	1	0.07		0	1		0	1		0	1		0	1
299802 - All-Mail Precincts	1408	979	69.53		409	532		407	554		311	625		471	470
299803 MB TULARE	3	0	0.00		0	0		0	0		0	0		0	0
299803 - Vote by Mail	3	0	0.00		0	0		0	0		0	0		0	0



	CALIFORNIA														
	Registration	Ballots Cast	Turnout (%)		PROPOSITION 55 YES	NO		PROPOSITION 56 YES	NO		PROPOSITION 57 YES	NO		PROPOSITION 58 YES	NO
299824 MB CORCORAN	1	0	0.00		0	0		0	0		0	0		0	0
299824 - Vote by Mail	1	0	0.00		0	0		0	0		0	0		0	0
299824 - All-Mail Precincts	1	1	100.00		1	0		1	0		0	1		1	0
299825 MB CORCORAN	0	0	0.00		0	0		0	0		0	0		0	0
299825 - Vote by Mail	0	0	0.00		0	0		0	0		0	0		0	0
299825 - All-Mail Precincts	0	0	0.00		0	0		0	0		0	0		0	0
306001 VISALIA COMM CHURCH	2125	717	33.74		387	294		320	373		314	368		408	275
306001 - Vote by Mail	2125	939	44.19		502	388		467	450		423	482		532	363
306001 - All-Mail Precincts	2125	7	0.33		6	1		3	4		6	1		4	3
306003 VISALIA NAZ 1	1153	420	36.43		223	178		232	175		171	228		264	131
306003 - Vote by Mail	1153	526	45.62		268	241		277	242		225	281		324	183
306003 - All-Mail Precincts	1153	0	0.00		0	0		0	0		0	0		0	0
306008 VISALIA CONV CTR	1298	468	36.06		266	180		234	220		243	212		326	127
306008 - Vote by Mail	1298	450	34.67		243	190		214	224		212	217		252	177
306008 - All-Mail Precincts	1298	1	0.08		0	1		1	0		0	1		0	1
306009 SEVENTH DAY ADVENTIST	2043	754	36.91		394	324		356	373		342	374		447	271
306009 - Vote by Mail	2043	829	40.58		425	373		369	437		392	409		489	311
306009 - All-Mail Precincts	2043	2	0.10		1	1		1	1		0	1		1	0
306013 GATEWAY CHURCH VICTORY	1403	542	38.63		256	249		234	289		252	262		308	204
306013 - Vote by Mail	1403	587	41.84		274	291		250	325		216	356		321	251
306013 - All-Mail Precincts	1403	5	0.36		3	1		2	3		1	4		3	1
306014 VISALIA COMM CHURCH	1750	678	38.74		313	327		283	372		265	376		360	280
306014 - Vote by Mail	1750	705	40.29		369	315		316	379		308	369		430	254
306014 - All-Mail Precincts	1750	6	0.34		2	4		2	4		1	5		3	3
306017 CHRIST LUTHERAN 1	1575	581	36.89		331	218		270	287		240	299		313	232
306017 - Vote by Mail	1575	550	34.92		325	199		255	281		263	261		345	179
306017 - All-Mail Precincts	1575	2	0.13		2	0		0	2		1	1		2	0
306019 CHRIST LUTHERAN 2	1679	543	32.34		286	224		253	272		240	278		300	217
306019 - Vote by Mail	1679	711	42.35		373	297		331	355		315	355		405	261
306019 - All-Mail Precincts	1679	7	0.42		2	5		5	2		2	5		2	5
306021 FIRST ASSEMBLY 1	1832	692	37.77		314	345		334	340		271	393		374	285
306021 - Vote by Mail	1832	843	46.02		418	396		407	417		367	443		477	337
306021 - All-Mail Precincts	1832	2	0.11		2	0		2	0		1	1		2	0
306029 THE ROAD	1391	497	35.73		257	212		216	263		206	265		269	203
306029 - Vote by Mail	1391	552	39.68		283	250		245	297		245	285		323	214
306029 - All-Mail Precincts	1391	3	0.22		2	1		2	1		1	2		3	0
306036 VISALIA NAZ 2	1817	620	34.12		332	253		281	318		271	323		372	218
306036 - Vote by Mail	1817	720	39.63		378	310		326	374		342	354		416	271
306036 - All-Mail Precincts	1817	7	0.39		5	2		0	7		2	5		5	2
306037 HEART OF THE VALLEY	751	317	42.21		161	139		145	163		119	185		190	119
306037 - Vote by Mail	751	292	38.88		148	132		144	142		132	150		171	113
306037 - All-Mail Precincts	751	1	0.13		1	0		0	1		1	0		1	0
306040 SEQUOIA BAPTIST	1434	518	36.12		261	232		228	266		218	279		306	190
306040 - Vote by Mail	1434	611	42.61		328	244		284	306		254	327		354	224
306040 - All-Mail Precincts	1434	4	0.28		3	0		1	3		2	1		1	2
306043 FIRST ASSEMBLY 2	1178	438	37.18		163	250		191	234		129	297		186	230
306043 - Vote by Mail	1178	600	50.93		239	340		291	294		204	375		283	299
306043 - All-Mail Precincts	1178	0	0.00		0	0		0	0		0	0		0	0
306801 MB VISALIA	144	15	10.42		7	7		6	9		8	7		11	4
306801 - Vote by Mail	144	0	0.00		0	0		0	0		0	0		0	0
306801 - All-Mail Precincts	144	78	54.17		52	24		28	50		43	34		55	22
306802 MB VISALIA	476	46	9.66		14	30		15	28		13	32		21	24
306802 - Vote by Mail	476	0	0.00		0	0		0	0		0	0		0	0
306802 - All-Mail Precincts	476	381	80.04		112	239		175	185		115	234		186	171
306803 MB VISALIA	682	86	12.61		57	23		42	37		46	33		51	23
306803 - Vote by Mail	682	0	0.00		0	0		0	0		0	0		0	0
306803 - All-Mail Precincts	682	408	59.82		251	141		167	233		220	172		282	110
306804 MB VISALIA	885	86	9.72		42	34		35	46		36	42		49	28
306804 - Vote by Mail	885	1	0.11		1	0		1	0		1	0		1	0
306804 - All-Mail Precincts	885	557	62.94		311	224		239	310		266	269		321	216
306805 MB VISALIA	23	1	4.35		0	1		0	1		0	1		0	1





	CALIFORNIA														
	Registration	Ballots Cast	Turnout (%)		PROPOSITION 55 YES	NO		PROPOSITION 56 YES	NO		PROPOSITION 57 YES	NO		PROPOSITION 58 YES	NO
499802 MB GOSHEN	170	12	7.06		4	8		3	8		4	8		7	5
499802 - Vote by Mail	170	0	0.00		0	0		0	0		0	0		0	0
499802 - All-Mail Precincts	170	112	65.88		64	40		58	51		50	56		72	34
499803 MB GOSHEN	52	2	3.85		2	0		2	0		1	1		2	0
499803 - Vote by Mail	52	0	0.00		0	0		0	0		0	0		0	0
499803 - All-Mail Precincts	52	34	65.38		19	15		18	16		10	23		24	10
499804 MB VISALIA	819	83	10.13		48	33		51	30		50	31		54	27
499804 - Vote by Mail	819	0	0.00		0	0		0	0		0	0		0	0
499804 - All-Mail Precincts	819	545	66.54		274	259		266	273		231	303		318	213
499805 MB VISALIA	0	2	0.00		0	1		1	1		1	0		1	0
499805 - Vote by Mail	0	0	0.00		0	0		0	0		0	0		0	0
499805 - All-Mail Precincts	0	0	0.00		0	0		0	0		0	0		0	0
499806 MB VISALIA	1620	130	8.02		54	72		57	68		47	80		76	50
499806 - Vote by Mail	1620	0	0.00		0	0		0	0		0	0		0	0
499806 - All-Mail Precincts	1620	1174	72.47		373	769		412	743		331	815		532	606
499807 MB VISALIA	107	13	12.15		7	5		4	9		3	10		9	3
499807 - Vote by Mail	107	1	0.93		0	1		0	1		0	1		0	1
499807 - All-Mail Precincts	107	80	74.77		25	49		25	52		15	59		36	38
499808 MB WOODLAKE	287	32	11.15		16	12		16	14		14	15		19	8
499808 - Vote by Mail	287	0	0.00		0	0		0	0		0	0		0	0
499808 - All-Mail Precincts	287	163	56.79		97	53		85	73		81	73		99	51
499809 MB GOSHEN	138	14	10.14		7	5		5	6		10	1		6	5
499809 - Vote by Mail	138	0	0.00		0	0		0	0		0	0		0	0
499809 - All-Mail Precincts	138	61	44.20		43	16		47	12		41	19		46	13
499810 MB TRAVER	656	30	4.57		14	14		17	10		10	18		21	7
499810 - Vote by Mail	656	1	0.15		1	0		0	1		0	1		1	0
499810 - All-Mail Precincts	656	474	72.26		150	306		185	272		125	325		230	223
499811 MB CUTLER OROSI	1162	87	7.49		58	25		53	31		48	37		66	21
499811 - Vote by Mail	1162	0	0.00		0	0		0	0		0	0		0	0
499811 - All-Mail Precincts	1162	711	61.19		396	280		379	316		335	346		448	233
499812 MB CUTLER OROSI	142	11	7.75		8	3		10	1		8	3		9	1
499812 - Vote by Mail	142	0	0.00		0	0		0	0		0	0		0	0
499812 - All-Mail Precincts	142	100	70.42		51	43		44	51		37	55		70	21
499813 MB CUTLER OROSI	481	37	7.69		28	5		23	10		25	8		29	4
499813 - Vote by Mail	481	0	0.00		0	0		0	0		0	0		0	0
499813 - All-Mail Precincts	481	242	50.31		179	49		177	59		121	113		190	43
499814 MB CUTLER OROSI	26	0	0.00		0	0		0	0		0	0		0	0
499814 - Vote by Mail	26	0	0.00		0	0		0	0		0	0		0	0
499814 - All-Mail Precincts	26	9	34.62		7	1		5	3		4	4		4	4
499815 MB CUTLER OROSI	924	51	5.52		42	6		37	13		33	17		39	9
499815 - Vote by Mail	924	0	0.00		0	0		0	0		0	0		0	0
499815 - All-Mail Precincts	924	526	56.93		401	103		361	160		299	207		432	75
499816 MB EXETER	140	18	12.86		6	11		8	9		10	7		12	6
499816 - Vote by Mail	140	0	0.00		0	0		0	0		0	0		0	0
499816 - All-Mail Precincts	140	109	77.86		34	70		37	68		26	78		51	55
499817 MB WOODLAKE	64	2	3.13		1	1		1	1		1	1		2	0
499817 - Vote by Mail	64	0	0.00		0	0		0	0		0	0		0	0
499817 - All-Mail Precincts	64	46	71.88		19	27		19	26		17	28		21	25
499818 MB WOODLAKE	223	28	12.56		11	16		12	16		10	17		16	11
499818 - Vote by Mail	223	0	0.00		0	0		0	0		0	0		0	0
499818 - All-Mail Precincts	223	161	72.20		66	91		65	90		60	97		71	81
499819 MB BADGER	0	1	0.00		0	1		0	1		0	1		0	1
499819 - Vote by Mail	0	0	0.00		0	0		0	0		0	0		0	0
499819 - All-Mail Precincts	0	0	0.00		0	0		0	0		0	0		0	0
499820 MB WOODLAKE	100	6	6.00		4	2		4	2		1	5		5	1
499820 - Vote by Mail	100	0	0.00		0	0		0	0		0	0		0	0
499820 - All-Mail Precincts	100	79	79.00		25	52		24	54		13	65		37	41
499821 MB CUTLER OROSI	84	7	8.33		4	3		3	4		2	5		2	5
499821 - Vote by Mail	84	0	0.00		0	0		0	0		0	0		0	0
499821 - All-Mail Precincts	84	71	84.52		19	48		21	47		16	52		32	33
499822 MB WOODLAKE	477	37	7.76		21	13		14	22		15	20		23	12

	CALIFORNIA														
	Registration	Ballots Cast	Turnout (%)		PROPOSITION 55 YES	NO		PROPOSITION 56 YES	NO		PROPOSITION 57 YES	NO		PROPOSITION 58 YES	NO
499822 - Vote by Mail	477	0	0.00		0	0		0	0		0	0		0	0
499822 - All-Mail Precincts	477	375	78.62		137	215		114	251		124	234		175	185
499823 MB WOODLAKE	180	12	6.67		3	8		6	5		7	4		3	8
499823 - Vote by Mail	180	0	0.00		0	0		0	0		0	0		0	0
499823 - All-Mail Precincts	180	125	69.44		32	86		44	79		33	86		61	62
499824 MB WOODLAKE	260	26	10.00		13	12		9	17		9	17		19	7
499824 - Vote by Mail	260	0	0.00		0	0		0	0		0	0		0	0
499824 - All-Mail Precincts	260	185	71.15		73	104		74	111		56	126		96	88
504001 FIRST BAPTIST CHURCH	1296	545	42.05		360	154		340	183		308	210		395	124
504001 - Vote by Mail	1296	355	27.39		260	83		225	116		199	143		266	78
504001 - All-Mail Precincts	1296	2	0.15		2	0		1	1		0	2		1	1
504002 1ST UNITED METHODIST	1186	442	37.27		257	155		221	198		230	183		291	126
504002 - Vote by Mail	1186	370	31.20		206	146		192	164		173	175		236	116
504002 - All-Mail Precincts	1186	3	0.25		0	3		2	1		1	2		1	2
504005 PORTERVILLE MEM 3	381	147	38.58		52	80		56	81		48	91		79	57
504005 - Vote by Mail	381	187	49.08		70	108		76	105		59	121		94	78
504005 - All-Mail Precincts	381	0	0.00		0	0		0	0		0	0		0	0
504013 PORTERVILLE MEM 4	399	158	39.60		96	53		85	69		68	83		105	45
504013 - Vote by Mail	399	107	26.82		61	42		57	48		45	60		77	28
504013 - All-Mail Precincts	399	0	0.00		0	0		0	0		0	0		0	0
504801 MB PORTERVILLE	3466	250	7.21		147	87		125	111		135	98		169	65
504801 - Vote by Mail	3466	2	0.06		2	0		2	0		2	0		2	0
504801 - All-Mail Precincts	3466	2078	59.95		1229	748		1075	928		1028	956		1408	574
504802 MB PORTERVILLE	251	20	7.97		13	6		11	8		11	8		13	6
504802 - Vote by Mail	251	0	0.00		0	0		0	0		0	0		0	0
504802 - All-Mail Precincts	251	170	67.73		78	87		75	93		54	109		92	73
504803 MB PORTERVILLE	7	0	0.00		0	0		0	0		0	0		0	0
504803 - Vote by Mail	7	0	0.00		0	0		0	0		0	0		0	0
504803 - All-Mail Precincts	7	6	85.71		4	2		1	5		3	2		4	1
504804 MB PORTERVILLE	266	24	9.02		10	12		12	12		17	7		19	4
504804 - Vote by Mail	266	0	0.00		0	0		0	0		0	0		0	0
504804 - All-Mail Precincts	266	205	77.07		116	76		118	76		92	104		136	59
504805 MB PORTERVILLE	461	45	9.76		21	23		22	23		15	29		27	18
504805 - Vote by Mail	461	0	0.00		0	0		0	0		0	0		0	0
504805 - All-Mail Precincts	461	267	57.92		136	116		130	131		117	132		155	101
504806 MB PORTERVILLE	1308	106	8.10		62	38		56	47		58	44		69	32
504806 - Vote by Mail	1308	1	0.08		1	0		1	0		1	0		1	0
504806 - All-Mail Precincts	1308	848	64.83		448	364		406	416		371	436		536	282
504901 SOUTHERN BAPTIST	635	253	39.84		137	101		121	120		118	112		154	74
504901 - Vote by Mail	635	206	32.44		121	77		121	80		109	91		131	67
504901 - All-Mail Precincts	635	0	0.00		0	0		0	0		0	0		0	0
504904 GRAND AVE METHODIST	511	243	47.55		111	120		106	126		87	144		130	102
504904 - Vote by Mail	511	185	36.20		99	79		78	102		70	108		109	69
504904 - All-Mail Precincts	511	4	0.78		2	2		1	3		1	3		3	1
504905 FIRST CHRISTIAN PORTERVILLE	1710	651	38.07		334	265		337	278		281	321		403	207
504905 - Vote by Mail	1710	618	36.14		308	285		280	322		255	340		373	223
504905 - All-Mail Precincts	1710	2	0.12		2	0		2	0		2	0		1	1
504907 HENDERSON BAPTIST	1367	529	38.70		256	242		260	247		202	297		299	195
504907 - Vote by Mail	1367	524	38.33		216	275		235	273		179	324		281	223
504907 - All-Mail Precincts	1367	1	0.07		0	1		0	1		0	1		0	1
504920 PORTERVILLE MEM 2	665	297	44.66		180	97		165	119		155	129		190	91
504920 - Vote by Mail	665	221	33.23		122	85		105	108		108	102		157	52
504920 - All-Mail Precincts	665	0	0.00		0	0		0	0		0	0		0	0
504930 HENDERSON BAPTIST	1361	553	40.63		299	223		285	249		241	284		354	173
504930 - Vote by Mail	1361	430	31.59		252	165		237	185		211	205		257	156
504930 - All-Mail Precincts	1361	0	0.00		0	0		0	0		0	0		0	0
504935 TRINITY LUTHERAN	1246	507	40.69		261	213		266	214		222	252		307	167
504935 - Vote by Mail	1246	415	33.31		231	166		217	183		176	222		273	131
504935 - All-Mail Precincts	1246	1	0.08		1	0		1	0		0	1		1	0
504945 1ST UNITED METHODIST	1103	404	36.63		231	146		216	174		212	177		262	124
504945 - Vote by Mail	1103	371	33.64		211	146		215	142		188	171		257	103

## TUL\_20161108\_E

	CALIFORNIA														
	Registration	Ballots Cast	Turnout (%)		PROPOSITION 55 YES	NO		PROPOSITION 56 YES	NO		PROPOSITION 57 YES	NO		PROPOSITION 58 YES	NO
504945 - All-Mail Precincts	1103	1	0.09		0	0		0	1		1	0		0	1
599306 SPRINGVILLE MEM 1	810	402	49.63		145	230		126	259		134	247		178	202
599306 - Vote by Mail	810	371	45.80		145	214		138	227		130	225		193	164
599306 - All-Mail Precincts	810	1	0.12		0	1		0	1		0	1		0	1
599361 SPRINGVILLE MEM 2	1138	467	41.04		138	307		161	295		144	306		211	233
599361 - Vote by Mail	1138	517	45.43		191	308		192	316		168	327		251	242
599361 - All-Mail Precincts	1138	1	0.09		0	1		0	1		0	1		0	1
599634 PORTERVILLE MEM 1	370	165	44.59		99	58		82	80		82	76		98	61
599634 - Vote by Mail	370	151	40.81		87	57		85	58		66	75		95	47
599634 - All-Mail Precincts	370	0	0.00		0	0		0	0		0	0		0	0
599693 RICHGROVE MEM	383	189	49.35		139	32		146	32		124	54		155	23
599693 - Vote by Mail	383	134	34.99		96	32		92	37		86	43		109	19
599693 - All-Mail Precincts	383	2	0.52		1	1		2	0		1	1		2	0
599801 MB WOODVILLE	0	0	0.00		0	0		0	0		0	0		0	0
599801 - Vote by Mail	0	0	0.00		0	0		0	0		0	0		0	0
599801 - All-Mail Precincts	0	1	0.00		0	1		0	1		0	1		1	0
599802 MB TERRA BELLA	1695	191	11.27		88	93		102	81		81	100		109	68
599802 - Vote by Mail	1695	2	0.12		0	2		0	2		0	2		0	2
599802 - All-Mail Precincts	1695	1141	67.32		481	617		445	665		423	674		595	504
599803 MB POPLAR	281	27	9.61		17	6		21	5		18	7		18	8
599803 - Vote by Mail	281	0	0.00		0	0		0	0		0	0		0	0
599803 - All-Mail Precincts	281	148	52.67		112	31		89	55		86	55		99	41
599804 MB INYOKERN	38	3	7.89		2	1		2	1		1	2		2	1
599804 - Vote by Mail	38	0	0.00		0	0		0	0		0	0		0	0
599804 - All-Mail Precincts	38	31	81.58		9	21		11	20		10	20		12	18
599805 MB PORTERVILLE	2913	257	8.82		148	93		135	113		135	110		167	78
599805 - Vote by Mail	2913	1	0.03		1	0		0	1		1	0		1	0
599805 - All-Mail Precincts	2913	1878	64.47		934	858		808	1010		809	957		1062	723
599806 MB SPRINGVILLE	1451	119	8.20		50	62		52	61		46	67		65	50
599806 - Vote by Mail	1451	0	0.00		0	0		0	0		0	0		0	0
599806 - All-Mail Precincts	1451	1010	69.61		368	611		346	646		344	622		438	540
599807 MB THREE RIVERS	0	0	0.00		0	0		0	0		0	0		0	0
599807 - Vote by Mail	0	0	0.00		0	0		0	0		0	0		0	0
599807 - All-Mail Precincts	0	0	0.00		0	0		0	0		0	0		0	0
599808 MB YOKOHL VALLEY	12	2	16.67		1	1		1	1		0	1		1	0
599808 - Vote by Mail	12	0	0.00		0	0		0	0		0	0		0	0
599808 - All-Mail Precincts	12	10	83.33		8	2		6	4		8	2		9	1
599809 MB YOKOHL VALLEY	5	1	20.00		1	0		0	1		0	1		0	1
599809 - Vote by Mail	5	0	0.00		0	0		0	0		0	0		0	0
599809 - All-Mail Precincts	5	4	80.00		2	2		0	4		0	4		1	3
599810 MB CA HOT SPRINGS	169	15	8.88		11	4		4	10		7	5		7	6
599810 - Vote by Mail	169	0	0.00		0	0		0	0		0	0		0	0
599810 - All-Mail Precincts	169	136	80.47		60	70		47	85		55	76		78	51
599811 MB SPRINGVILLE	8	1	12.50		0	1		1	0		0	1		0	1
599811 - Vote by Mail	8	0	0.00		0	0		0	0		0	0		0	0
599811 - All-Mail Precincts	8	6	75.00		1	5		1	5		3	3		2	3
599812 MB SPRINGVILLE	75	5	6.67		3	2		2	3		1	4		4	1
599812 - Vote by Mail	75	0	0.00		0	0		0	0		0	0		0	0
599812 - All-Mail Precincts	75	60	80.00		22	37		20	40		24	34		31	29
599813 MB PORTERVILLE	137	16	11.68		6	10		6	10		7	9		8	7
599813 - Vote by Mail	137	0	0.00		0	0		0	0		0	0		0	0
599813 - All-Mail Precincts	137	92	67.15		26	64		27	65		23	68		46	46
599814 MB PORTERVILLE	15	2	13.33		0	2		1	1		1	1		2	0
599814 - Vote by Mail	15	0	0.00		0	0		0	0		0	0		0	0
599814 - All-Mail Precincts	15	12	80.00		1	11		2	10		3	9		4	6
599815 MB PORTERVILLE	23	3	13.04		1	1		3	0		1	1		2	0
599815 - Vote by Mail	23	0	0.00		0	0		0	0		0	0		0	0
599815 - All-Mail Precincts	23	18	78.26		2	15		3	14		6	11		6	11
599816 MB PORTERVILLE	71	3	4.23		1	2		0	3		1	2		1	2
599816 - Vote by Mail	71	0	0.00		0	0		0	0		0	0		0	0
599816 - All-Mail Precincts	71	53	74.65		21	32		22	31		8	44		26	27



	CALIFORNIA														
	Registration	Ballots Cast	Turnout (%)		PROPOSITION 55 YES	NO		PROPOSITION 56 YES	NO		PROPOSITION 57 YES	NO		PROPOSITION 58 YES	NO
599817 MB WOODVILLE	18	0	0.00		0	0		0	0		0	0		0	0
599817 - Vote by Mail	18	0	0.00		0	0		0	0		0	0		0	0
599817 - All-Mail Precincts	18	15	83.33		3	12		7	8		3	12		8	7
599818 MB WOODVILLE	0	0	0.00		0	0		0	0		0	0		0	0
599818 - Vote by Mail	0	0	0.00		0	0		0	0		0	0		0	0
599818 - All-Mail Precincts	0	0	0.00		0	0		0	0		0	0		0	0
599819 MB POPLAR	1	0	0.00		0	0		0	0		0	0		0	0
599819 - Vote by Mail	1	0	0.00		0	0		0	0		0	0		0	0
599819 - All-Mail Precincts	1	1	100.00		0	1		0	1		0	1		0	1
599820 MB POPLAR	0	0	0.00		0	0		0	0		0	0		0	0
599820 - Vote by Mail	0	0	0.00		0	0		0	0		0	0		0	0
599820 - All-Mail Precincts	0	0	0.00		0	0		0	0		0	0		0	0
599821 MB PORTERVILLE	41	7	17.07		4	3		5	2		4	3		4	3
599821 - Vote by Mail	41	0	0.00		0	0		0	0		0	0		0	0
599821 - All-Mail Precincts	41	31	75.61		15	16		15	16		15	14		25	6
599822 MB PORTERVILLE	5	1	20.00		1	0		0	1		1	0		1	0
599822 - Vote by Mail	5	0	0.00		0	0		0	0		0	0		0	0
599822 - All-Mail Precincts	5	5	100.00		0	5		3	1		0	4		0	4
599823 MB PORTERVILLE	96	9	9.38		4	5		5	3		3	6		7	2
599823 - Vote by Mail	96	0	0.00		0	0		0	0		0	0		0	0
599823 - All-Mail Precincts	96	78	81.25		39	35		34	39		39	35		42	33
599824 MB PORTERVILLE	6	0	0.00		0	0		0	0		0	0		0	0
599824 - Vote by Mail	6	0	0.00		0	0		0	0		0	0		0	0
599824 - All-Mail Precincts	6	6	100.00		5	1		3	3		5	0		5	0
Precinct Totals	154003	41001	26.62		21624	16892		20731	18642		18143	20655		24627	14089
Vote by Mail Totals	154003	36993	24.02		19557	15866		18788	17292		16202	19324		22114	13414
All-Mail Precincts Totals	154003	38112	24.75		18515	17941		17574	19574		15437	21051		21680	14894
Grand Totals	154003	116106	75.39		59696	50699		57093	55508		49782	61030		68421	42397
California	154003	116106	75.39		59696	50699		57093	55508		49782	61030		68421	42397
21st Congressional District	6171	4612	74.74		2445	1901		2386	2045		2129	2234		2837	1540
22nd Congressional District	116300	87416	75.16		45357	37791		43481	41383		37428	46071		51458	31973
23rd Congressional District	31532	24078	76.36		11894	11007		11226	12080		10225	12725		14126	8884
8th State Senate District	2430	2143	88.19		984	1053		938	1153		910	1139		1206	856
14th State Senate District	57822	41699	72.12		22864	16733		21786	18523		18954	20744		26224	13530
16th State Senate District	93751	72264	77.08		35848	32913		34369	35832		29918	39147		40991	28011
23rd State Assembly District	3324	2886	86.82		1248	1504		1241	1578		1161	1607		1583	1203
26th State Assembly District	150679	113220	75.14		58448	49195		55852	53930		48621	59423		66838	41194
1st Equalization Board	154003	116106	75.39		59696	50699		57093	55508		49782	61030		68421	42397
1st Supervisorial District	32185	24652	76.59		12506	10913		11967	11933		10423	13066		14376	9145
2nd Supervisorial District	28289	20938	74.01		10844	8994		10256	10014		8699	11253		12142	7770
3rd Supervisorial District	40275	31348	77.83		15760	14111		15237	15251		13516	16482		18129	11857
4th Supervisorial District	25874	18613	71.94		10092	7634		9843	8239		8184	9626		11475	6317
5th Supervisorial District	27380	20555	75.07		10494	9047		9790	10071		8960	10603		12299	7308
Tulare County	154003	116106	75.39		59696	50699		57093	55508		49782	61030		68421	42397
City of Dinuba	6649	4553	68.48		2867	1468		2787	1640		2270	2073		3094	1256
City of Exeter	4161	3366	80.89		1585	1625		1527	1752		1307	1904		1837	1386
City of Farmersville	2733	1705	62.39		1109	498		1012	630		933	678		1213	396
City of Lindsay	2693	1934	71.82		1296	538		1209	657		1048	781		1402	442
City of Porterville	17619	12754	72.39		7005	5071		6537	5743		5853	6279		8118	4031
City of Tulare	21600	15938	73.79		8493	6626		7884	7553		6664	8553		9349	5814
City of Visalia	56067	43003	76.70		22216	18685		21187	20594		18747	22374		25147	15942
City of Woodlake	1936	1317	68.03		909	319		805	456		729	510		953	277
Unincorporated	40545	31536	77.78		14216	15869		14145	16483		12231	17878		17308	12853

	CALIFORNIA														
	Registration	Ballots Cast	Turnout (%)		PROPOSITION 59 YES	NO		PROPOSITION 60 YES	NO		PROPOSITION 61 YES	NO		PROPOSITION 62 YES	NO
102004 EXETER MEM 1	724	390	53.87		119	232		159	199		132	230		115	252
102004 - Vote by Mail	724	294	40.61		92	183		107	169		82	204		77	203
102004 - All-Mail Precincts	724	0	0.00		0	0		0	0		0	0		0	0
102022 EXETER MEM 2	308	125	40.58		37	75		57	57		42	74		34	82
102022 - Vote by Mail	308	101	32.79		44	53		44	52		32	66		38	58
102022 - All-Mail Precincts	308	0	0.00		0	0		0	0		0	0		0	0
102801 MB EXETER	2797	232	8.29		74	133		85	127		75	135		54	160
102801 - Vote by Mail	2797	1	0.04		0	1		1	0		1	0		1	0
102801 - All-Mail Precincts	2797	1973	70.54		625	1200		724	1146		597	1298		484	1426
102802 MB EXETER	332	16	4.82		5	10		8	7		6	10		9	5
102802 - Vote by Mail	332	0	0.00		0	0		0	0		0	0		0	0
102802 - All-Mail Precincts	332	234	70.48		71	137		82	140		74	149		63	165
102803 MB EXETER	0	0	0.00		0	0		0	0		0	0		0	0
102803 - Vote by Mail	0	0	0.00		0	0		0	0		0	0		0	0
102803 - All-Mail Precincts	0	0	0.00		0	0		0	0		0	0		0	0
103003 LINDSAY MEM	715	434	60.70		169	215		202	194		183	219		187	212
103003 - Vote by Mail	715	251	35.10		105	120		131	106		104	134		114	124
103003 - All-Mail Precincts	715	0	0.00		0	0		0	0		0	0		0	0
103801 MB LINDSAY	1978	117	5.92		51	54		67	42		41	68		49	60
103801 - Vote by Mail	1978	2	0.10		0	2		2	0		2	0		1	1
103801 - All-Mail Precincts	1978	1130	57.13		496	557		599	482		404	683		525	561
106002 SIERRA BAPTIST 2	1930	781	40.47		251	450		301	425		222	518		240	501
106002 - Vote by Mail	1930	777	40.26		265	433		317	399		214	520		210	530
106002 - All-Mail Precincts	1930	0	0.00		0	0		0	0		0	0		0	0
106003 CAL FIRE 1	1707	625	36.61		198	353		207	362		163	415		165	424
106003 - Vote by Mail	1707	662	38.78		257	348		260	371		207	424		184	452
106003 - All-Mail Precincts	1707	3	0.18		1	2		0	3		0	3		0	3
106004 SIERRA BAPTIST 1	2504	865	34.54		293	487		333	450		270	536		275	536
106004 - Vote by Mail	2504	1015	40.54		364	584		412	562		313	661		271	714
106004 - All-Mail Precincts	2504	3	0.12		2	1		2	1		1	2		1	2
106007 CAL FIRE 2	1320	548	41.52		157	334		195	318		139	368		124	387
106007 - Vote by Mail	1320	601	45.53		209	335		197	367		171	392		168	411
106007 - All-Mail Precincts	1320	4	0.30		0	4		1	1		1	2		0	4
106801 MB VISALIA	212	8	3.77		3	5		2	6		2	6		1	7
106801 - Vote by Mail	212	1	0.47		0	1		0	1		1	0		0	1
106801 - All-Mail Precincts	212	162	76.42		44	103		51	106		34	122		38	120
106802 MB VISALIA	433	41	9.47		17	22		14	25		14	23		11	29
106802 - Vote by Mail	433	0	0.00		0	0		0	0		0	0		0	0
106802 - All-Mail Precincts	433	288	66.51		117	150		126	147		90	192		71	208
106803 MB VISALIA	421	26	6.18		13	10		11	14		9	14		12	12
106803 - Vote by Mail	421	0	0.00		0	0		0	0		0	0		0	0
106803 - All-Mail Precincts	421	275	65.32		112	143		109	156		93	168		76	192
106804 MB VISALIA	153	18	11.76		8	9		11	6		9	8		3	13
106804 - Vote by Mail	153	0	0.00		0	0		0	0		0	0		0	0
106804 - All-Mail Precincts	153	61	39.87		25	29		39	18		16	40		22	34
106901 GRACE COMMUNITY 1	2193	823	37.53		310	435		346	416		294	464		269	507
106901 - Vote by Mail	2193	790	36.02		322	382		338	397		272	469		278	474
106901 - All-Mail Precincts	2193	2	0.09		1	1		1	1		2	0		0	2
106907 GRACE COMMUNITY 2	2117	688	32.50		276	356		286	356		201	434		252	394
106907 - Vote by Mail	2117	760	35.90		300	384		333	378		271	444		255	474
106907 - All-Mail Precincts	2117	1	0.05		0	1		0	1		0	1		0	1
108005 FARMERSVILLE CI HAL	2072	687	33.16		244	364		366	268		237	396		276	364
108005 - Vote by Mail	2072	628	30.31		256	328		330	259		216	381		228	370
108005 - All-Mail Precincts	2072	0	0.00		0	0		0	0		0	0		0	0
108801 MB FARMERSVILLE	661	37	5.60		21	15		20	16		14	22		13	22
108801 - Vote by Mail	661	0	0.00		0	0		0	0		0	0		0	0
108801 - All-Mail Precincts	661	353	53.40		132	184		152	173		136	196		122	212
108802 MB FARMERSVILLE	0	0	0.00		0	0		0	0		0	0		0	0
108802 - Vote by Mail	0	0	0.00		0	0		0	0		0	0		0	0
108802 - All-Mail Precincts	0	0	0.00		0	0		0	0		0	0		0	0
199307 THREE RIVERS MEM 2	317	150	47.32		59	75		35	100		60	82		64	80

	CALIFORNIA														
	Registration	Ballots Cast	Turnout (%)		PROPOSITION 59 YES	NO		PROPOSITION 60 YES	NO		PROPOSITION 61 YES	NO		PROPOSITION 62 YES	NO
199307 - Vote by Mail	317	143	45.11		70	64		44	90		54	84		66	71
199307 - All-Mail Precincts	317	0	0.00		0	0		0	0		0	0		0	0
199320 THREE RIVERS MEM 1	937	330	35.22		152	150		90	212		96	204		132	171
199320 - Vote by Mail	937	503	53.68		209	250		148	327		146	330		196	289
199320 - All-Mail Precincts	937	1	0.11		0	0		0	0		1	0		0	1
199801 MB LINDSAY	70	4	5.71		0	4		0	4		1	3		0	4
199801 - Vote by Mail	70	0	0.00		0	0		0	0		0	0		0	0
199801 - All-Mail Precincts	70	59	84.29		26	28		15	36		17	37		8	48
199802 MB LINDSAY	944	76	8.05		22	41		29	36		21	45		18	53
199802 - Vote by Mail	944	0	0.00		0	0		0	0		0	0		0	0
199802 - All-Mail Precincts	944	735	77.86		178	495		196	489		155	548		149	554
199803 MB EXETER	93	9	9.68		6	3		4	3		3	6		5	3
199803 - Vote by Mail	93	0	0.00		0	0		0	0		0	0		0	0
199803 - All-Mail Precincts	93	68	73.12		18	44		15	50		13	54		10	57
199804 MB FARMERSVILLE	210	17	8.10		5	12		7	10		7	10		7	10
199804 - Vote by Mail	210	0	0.00		0	0		0	0		0	0		0	0
199804 - All-Mail Precincts	210	143	68.10		40	95		54	82		40	98		23	117
199805 MB FARMERSVILLE	682	66	9.68		18	44		28	36		19	45		20	44
199805 - Vote by Mail	682	0	0.00		0	0		0	0		0	0		0	0
199805 - All-Mail Precincts	682	503	73.75		109	350		142	319		124	350		106	375
199806 MB LINDSAY	934	67	7.17		17	41		37	26		24	36		21	40
199806 - Vote by Mail	934	0	0.00		0	0		0	0		0	0		0	0
199806 - All-Mail Precincts	934	624	66.81		235	341		279	319		184	409		205	389
199807 MB SUNDALE	27	2	7.41		0	2		1	1		0	2		1	1
199807 - Vote by Mail	27	0	0.00		0	0		0	0		0	0		0	0
199807 - All-Mail Precincts	27	24	88.89		2	22		6	17		4	17		3	19
199808 MB TULARE	26	0	0.00		0	0		0	0		0	0		0	0
199808 - Vote by Mail	26	0	0.00		0	0		0	0		0	0		0	0
199808 - All-Mail Precincts	26	23	88.46		4	17		3	19		3	18		1	21
199809 MB STRATHMORE	248	16	6.45		6	9		6	10		7	9		6	10
199809 - Vote by Mail	248	0	0.00		0	0		0	0		0	0		0	0
199809 - All-Mail Precincts	248	139	56.05		40	84		46	83		40	88		40	97
199810 MB TULARE	0	1	0.00		0	1		1	0		1	0		0	1
199810 - Vote by Mail	0	0	0.00		0	0		0	0		0	0		0	0
199810 - All-Mail Precincts	0	0	0.00		0	0		0	0		0	0		0	0
199811 MB STRATHMORE	106	7	6.60		1	5		1	5		1	4		1	4
199811 - Vote by Mail	106	0	0.00		0	0		0	0		0	0		0	0
199811 - All-Mail Precincts	106	83	78.30		16	63		27	51		13	64		15	64
199812 MB WOODVILLE	283	46	16.25		20	25		29	16		21	24		17	27
199812 - Vote by Mail	283	1	0.35		0	1		1	0		0	1		0	1
199812 - All-Mail Precincts	283	165	58.30		57	87		93	58		53	101		58	96
199813 MB WOODVILLE	0	0	0.00		0	0		0	0		0	0		0	0
199813 - Vote by Mail	0	0	0.00		0	0		0	0		0	0		0	0
199813 - All-Mail Precincts	0	0	0.00		0	0		0	0		0	0		0	0
199814 MB VISALIA	0	0	0.00		0	0		0	0		0	0		0	0
199814 - Vote by Mail	0	0	0.00		0	0		0	0		0	0		0	0
199814 - All-Mail Precincts	0	0	0.00		0	0		0	0		0	0		0	0
199815 MB WOODVILLE	0	0	0.00		0	0		0	0		0	0		0	0
199815 - Vote by Mail	0	0	0.00		0	0		0	0		0	0		0	0
199815 - All-Mail Precincts	0	0	0.00		0	0		0	0		0	0		0	0
199816 MB FARMERSVILLE	6	0	0.00		0	0		0	0		0	0		0	0
199816 - Vote by Mail	6	0	0.00		0	0		0	0		0	0		0	0
199816 - All-Mail Precincts	6	3	50.00		1	2		2	1		1	2		1	2
199817 MB VISALIA	466	51	10.94		17	29		27	20		18	28		17	25
199817 - Vote by Mail	466	0	0.00		0	0		0	0		0	0		0	0
199817 - All-Mail Precincts	466	324	69.53		87	214		120	192		85	223		69	241
199818 MB FARMERSVILLE	40	5	12.50		2	3		3	2		2	3		0	5
199818 - Vote by Mail	40	0	0.00		0	0		0	0		0	0		0	0
199818 - All-Mail Precincts	40	27	67.50		7	19		10	16		6	20		5	21
199819 MB FARMERSVILLE	55	6	10.91		2	3		1	4		1	5		0	5
199819 - Vote by Mail	55	0	0.00		0	0		0	0		0	0		0	0

	CALIFORNIA														
	Registration	Ballots Cast	Turnout (%)		PROPOSITION 59 YES	NO		PROPOSITION 60 YES	NO		PROPOSITION 61 YES	NO		PROPOSITION 62 YES	NO
199819 - All-Mail Precincts	55	46	83.64		13	31		10	32		9	34		3	43
199820 MB FARMERSVILLE	0	0	0.00		0	0		0	0		0	0		0	0
199820 - Vote by Mail	0	0	0.00		0	0		0	0		0	0		0	0
199820 - All-Mail Precincts	0	0	0.00		0	0		0	0		0	0		0	0
199821 MB FARMERSVILLE	99	9	9.09		1	7		5	4		3	6		6	3
199821 - Vote by Mail	99	0	0.00		0	0		0	0		0	0		0	0
199821 - All-Mail Precincts	99	71	71.72		23	42		27	40		19	48		26	41
199822 MB YOKOHL VALLEY	46	2	4.35		1	0		1	1		1	1		1	1
199822 - Vote by Mail	46	0	0.00		0	0		0	0		0	0		0	0
199822 - All-Mail Precincts	46	35	76.09		13	22		14	21		11	24		15	20
199823 MB EXETER	4	1	25.00		0	1		1	0		0	1		1	0
199823 - Vote by Mail	4	0	0.00		0	0		0	0		0	0		0	0
199823 - All-Mail Precincts	4	4	100.00		1	3		4	0		0	4		2	2
199824 MB YOKOHL VALLEY	158	15	9.49		3	9		7	7		4	10		6	7
199824 - Vote by Mail	158	0	0.00		0	0		0	0		0	0		0	0
199824 - All-Mail Precincts	158	96	60.76		26	63		39	51		22	69		28	64
199825 MB THREE RIVERS	0	0	0.00		0	0		0	0		0	0		0	0
199825 - Vote by Mail	0	0	0.00		0	0		0	0		0	0		0	0
199825 - All-Mail Precincts	0	0	0.00		0	0		0	0		0	0		0	0
199826 MB LEMON COVE	555	38	6.85		12	21		16	17		10	25		11	25
199826 - Vote by Mail	555	0	0.00		0	0		0	0		0	0		0	0
199826 - All-Mail Precincts	555	426	76.76		121	269		130	266		100	311		99	307
199827 MB LEMON COVE	298	39	13.09		15	19		14	24		12	26		15	20
199827 - Vote by Mail	298	0	0.00		0	0		0	0		0	0		0	0
199827 - All-Mail Precincts	298	224	75.17		108	100		63	142		85	127		95	121
199828 MB THREE RIVERS	413	36	8.72		16	17		13	21		9	26		14	21
199828 - Vote by Mail	413	0	0.00		0	0		0	0		0	0		0	0
199828 - All-Mail Precincts	413	332	80.39		93	217		102	214		78	234		84	238
199829 MB THREE RIVERS	11	2	18.18		2	0		0	1		0	1		0	1
199829 - Vote by Mail	11	0	0.00		0	0		0	0		0	0		0	0
199829 - All-Mail Precincts	11	8	72.73		7	1		1	7		4	3		2	5
199830 MB LINDSAY	358	48	13.41		15	29		13	30		20	22		16	30
199830 - Vote by Mail	358	0	0.00		0	0		0	0		0	0		0	0
199830 - All-Mail Precincts	358	241	67.32		67	162		77	148		59	174		62	170
199831 MB LINDSAY	64	6	9.38		4	2		2	2		2	3		1	4
199831 - Vote by Mail	64	0	0.00		0	0		0	0		0	0		0	0
199831 - All-Mail Precincts	64	46	71.88		13	32		12	32		13	32		10	34
199832 MB EXETER	2	0	0.00		0	0		0	0		0	0		0	0
199832 - Vote by Mail	2	0	0.00		0	0		0	0		0	0		0	0
199832 - All-Mail Precincts	2	2	100.00		0	0		0	0		0	0		0	2
199833 MB WOODLAKE	0	0	0.00		0	0		0	0		0	0		0	0
199833 - Vote by Mail	0	0	0.00		0	0		0	0		0	0		0	0
199833 - All-Mail Precincts	0	0	0.00		0	0		0	0		0	0		0	0
199834 MB WOODLAKE	9	1	11.11		0	1		0	1		0	1		0	1
199834 - Vote by Mail	9	0	0.00		0	0		0	0		0	0		0	0
199834 - All-Mail Precincts	9	7	77.78		0	6		1	5		0	6		1	5
199835 MB EXETER	167	27	16.17		8	15		7	16		4	22		7	17
199835 - Vote by Mail	167	0	0.00		0	0		0	0		0	0		0	0
199835 - All-Mail Precincts	167	121	72.46		33	75		41	73		23	90		21	95
199836 MB YOKOHL VALLEY	0	0	0.00		0	0		0	0		0	0		0	0
199836 - Vote by Mail	0	0	0.00		0	0		0	0		0	0		0	0
199836 - All-Mail Precincts	0	0	0.00		0	0		0	0		0	0		0	0
199837 MB STRATHMORE	1197	124	10.36		42	72		55	59		46	69		37	82
199837 - Vote by Mail	1197	0	0.00		0	0		0	0		0	0		0	0
199837 - All-Mail Precincts	1197	780	65.16		243	475		307	421		251	494		231	515
199838 MB LINDSAY	22	2	9.09		0	1		0	1		0	1		0	1
199838 - Vote by Mail	22	0	0.00		0	0		0	0		0	0		0	0
199838 - All-Mail Precincts	22	16	72.73		5	7		9	4		3	10		4	11
199839 MB STRATHMORE	343	25	7.29		9	16		9	15		7	18		9	16
199839 - Vote by Mail	343	0	0.00		0	0		0	0		0	0		0	0
199839 - All-Mail Precincts	343	247	72.01		62	165		78	152		65	167		64	172

	CALIFORNIA														
	Registration	Ballots Cast	Turnout (%)		PROPOSITION 59 YES	NO		PROPOSITION 60 YES	NO		PROPOSITION 61 YES	NO		PROPOSITION 62 YES	NO
199840 MB LINDSAY	5	1	20.00		0	1		1	0		1	0		1	0
199840 - Vote by Mail	5	0	0.00		0	0		0	0		0	0		0	0
199840 - All-Mail Precincts	5	4	80.00		1	3		0	4		3	1		3	1
199841 MB LINDSAY	109	19	17.43		9	10		7	12		5	14		5	14
199841 - Vote by Mail	109	0	0.00		0	0		0	0		0	0		0	0
199841 - All-Mail Precincts	109	64	58.72		19	40		23	38		17	45		10	51
199842 MB WOODVILLE	69	12	17.39		6	4		6	5		4	7		3	7
199842 - Vote by Mail	69	0	0.00		0	0		0	0		0	0		0	0
199842 - All-Mail Precincts	69	33	47.83		13	13		17	14		16	15		16	14
199843 MB PORTERVILLE	6	1	16.67		0	1		0	1		0	1		0	1
199843 - Vote by Mail	6	0	0.00		0	0		0	0		0	0		0	0
199843 - All-Mail Precincts	6	5	83.33		1	2		3	1		0	4		1	4
199844 MB STRATHMORE	157	16	10.19		5	10		7	8		10	6		6	10
199844 - Vote by Mail	157	0	0.00		0	0		0	0		0	0		0	0
199844 - All-Mail Precincts	157	111	70.70		26	77		55	50		30	78		27	81
199845 MB STRATHMORE	12	1	8.33		0	1		0	1		0	0		0	1
199845 - Vote by Mail	12	0	0.00		0	0		0	0		0	0		0	0
199845 - All-Mail Precincts	12	8	66.67		1	5		1	5		2	4		2	4
199846 MB PORTERVILLE	0	0	0.00		0	0		0	0		0	0		0	0
199846 - Vote by Mail	0	0	0.00		0	0		0	0		0	0		0	0
199846 - All-Mail Precincts	0	0	0.00		0	0		0	0		0	0		0	0
199847 MB PORTERVILLE	53	0	0.00		0	0		0	0		0	0		0	0
199847 - Vote by Mail	53	0	0.00		0	0		0	0		0	0		0	0
199847 - All-Mail Precincts	53	39	73.58		12	25		14	24		13	25		8	31
199848 MB STRATHMORE	5	0	0.00		0	0		0	0		0	0		0	0
199848 - Vote by Mail	5	0	0.00		0	0		0	0		0	0		0	0
199848 - All-Mail Precincts	5	5	100.00		2	3		2	3		4	1		1	4
199849 MB STRATHMORE	2	2	100.00		1	1		2	0		1	1		0	2
199849 - Vote by Mail	2	0	0.00		0	0		0	0		0	0		0	0
199849 - All-Mail Precincts	2	0	0.00		0	0		0	0		0	0		0	0
199850 MB WOODVILLE	0	0	0.00		0	0		0	0		0	0		0	0
199850 - Vote by Mail	0	0	0.00		0	0		0	0		0	0		0	0
199850 - All-Mail Precincts	0	0	0.00		0	0		0	0		0	0		0	0
205105 MISSIONARY BAPTIST	1347	523	38.83		217	249		232	241		177	303		171	308
205105 - Vote by Mail	1347	386	28.66		183	176		170	200		145	229		129	241
205105 - All-Mail Precincts	1347	4	0.30		0	4		0	4		0	4		0	4
205106 TULARE CHURCH OF C	1038	341	32.85		146	171		165	161		112	207		144	177
205106 - Vote by Mail	1038	308	29.67		148	141		180	115		120	177		144	145
205106 - All-Mail Precincts	1038	0	0.00		0	0		0	0		0	0		0	0
205201 CHURCH OF CHRIST 1	1955	697	35.65		240	380		316	320		249	411		256	402
205201 - Vote by Mail	1955	601	30.74		256	311		282	296		226	352		229	354
205201 - All-Mail Precincts	1955	11	0.56		6	4		6	4		6	4		4	6
205302 WAYSIDE NAZ 1	338	143	42.31		48	81		52	80		49	87		39	95
205302 - Vote by Mail	338	119	35.21		36	71		50	62		40	74		33	76
205302 - All-Mail Precincts	338	0	0.00		0	0		0	0		0	0		0	0
205304 WAYSIDE NAZ 2	1571	553	35.20		182	312		210	304		171	349		153	366
205304 - Vote by Mail	1571	603	38.38		184	384		285	290		162	413		160	422
205304 - All-Mail Precincts	1571	7	0.45		2	3		1	4		3	4		0	7
205308 TULARE CO AG	1165	401	34.42		165	199		193	173		120	253		166	207
205308 - Vote by Mail	1165	369	31.67		141	193		194	147		126	225		136	209
205308 - All-Mail Precincts	1165	4	0.34		2	2		1	3		0	4		0	4
205401 CHURCH OF CHRIST 2	1583	640	40.43		209	354		216	369		188	402		200	399
205401 - Vote by Mail	1583	597	37.71		200	346		230	331		168	403		144	424
205401 - All-Mail Precincts	1583	8	0.51		4	2		3	3		0	7		1	6
205406 TULARE COMM CHURCH	1337	493	36.87		134	312		174	282		136	329		136	325
205406 - Vote by Mail	1337	596	44.58		189	368		213	366		168	406		134	435
205406 - All-Mail Precincts	1337	4	0.30		1	0		0	4		0	3		2	1
205418 PROSPERITY BAPTIST	291	126	43.30		28	87		41	76		36	83		46	75
205418 - Vote by Mail	291	134	46.05		22	97		42	81		40	86		24	102
205418 - All-Mail Precincts	291	3	1.03		0	3		0	3		0	3		0	3
205501 PROSPERITY BAPTIST	1903	637	33.47		204	376		228	369		176	416		170	430

	CALIFORNIA														
	Registration	Ballots Cast	Turnout (%)		PROPOSITION 59 YES	NO		PROPOSITION 60 YES	NO		PROPOSITION 61 YES	NO		PROPOSITION 62 YES	NO
205501 - Vote by Mail	1903	862	45.30		276	520		280	531		237	580		221	606
205501 - All-Mail Precincts	1903	23	1.21		10	11		12	10		3	20		7	16
205502 TULARE MEM 1	1663	616	37.04		197	365		212	368		173	412		172	402
205502 - Vote by Mail	1663	655	39.39		242	364		237	385		192	431		171	452
205502 - All-Mail Precincts	1663	8	0.48		1	7		3	5		3	5		2	6
205507 TULARE MEM 2	1570	640	40.76		192	388		237	361		201	406		160	445
205507 - Vote by Mail	1570	668	42.55		228	377		240	377		191	439		174	468
205507 - All-Mail Precincts	1570	3	0.19		0	3		0	3		0	3		0	3
205515 WAYSIDE NAZ 3	481	205	42.62		77	114		85	112		73	117		57	137
205515 - Vote by Mail	481	186	38.67		71	100		91	87		57	122		44	132
205515 - All-Mail Precincts	481	1	0.21		0	1		1	0		0	1		0	1
205801 MB TULARE	576	53	9.20		29	18		27	23		28	23		25	27
205801 - Vote by Mail	576	0	0.00		0	0		0	0		0	0		0	0
205801 - All-Mail Precincts	576	351	60.94		132	188		154	177		128	199		127	209
205802 MB TULARE	192	22	11.46		9	11		17	2		14	6		9	11
205802 - Vote by Mail	192	0	0.00		0	0		0	0		0	0		0	0
205802 - All-Mail Precincts	192	102	53.13		39	54		49	43		46	53		31	63
205803 MB TULARE	64	6	9.38		3	2		3	2		2	3		1	4
205803 - Vote by Mail	64	0	0.00		0	0		0	0		0	0		0	0
205803 - All-Mail Precincts	64	23	35.94		9	12		11	10		7	16		9	13
205804 MB TULARE	1246	139	11.16		44	76		78	48		54	73		48	77
205804 - Vote by Mail	1246	0	0.00		0	0		0	0		0	0		0	0
205804 - All-Mail Precincts	1246	768	61.64		254	448		348	373		247	484		226	515
205805 MB TULARE	514	37	7.20		9	24		15	19		16	18		17	17
205805 - Vote by Mail	514	0	0.00		0	0		0	0		0	0		0	0
205805 - All-Mail Precincts	514	379	73.74		116	225		132	221		108	248		94	265
205806 MB TULARE	1098	111	10.11		38	67		61	47		39	68		44	65
205806 - Vote by Mail	1098	0	0.00		0	0		0	0		0	0		0	0
205806 - All-Mail Precincts	1098	589	53.64		221	313		276	269		215	348		198	358
205807 MB TULARE	157	11	7.01		6	5		7	4		3	8		5	6
205807 - Vote by Mail	157	0	0.00		0	0		0	0		0	0		0	0
205807 - All-Mail Precincts	157	94	59.87		35	52		48	41		29	59		34	56
205808 MB TULARE	257	25	9.73		12	10		7	16		8	15		4	21
205808 - Vote by Mail	257	0	0.00		0	0		0	0		0	0		0	0
205808 - All-Mail Precincts	257	157	61.09		45	100		56	88		40	110		48	100
205809 MB TULARE	167	17	10.18		5	9		9	6		5	9		8	8
205809 - Vote by Mail	167	0	0.00		0	0		0	0		0	0		0	0
205809 - All-Mail Precincts	167	94	56.29		37	51		51	37		38	54		41	50
205810 MB TULARE	478	62	12.97		33	23		30	28		22	37		30	29
205810 - Vote by Mail	478	0	0.00		0	0		0	0		0	0		0	0
205810 - All-Mail Precincts	478	240	50.21		97	125		118	107		79	154		86	145
205811 MB TULARE	593	52	8.77		18	30		31	17		18	32		21	29
205811 - Vote by Mail	593	0	0.00		0	0		0	0		0	0		0	0
205811 - All-Mail Precincts	593	422	71.16		130	247		160	229		125	271		115	286
205812 MB TULARE	16	0	0.00		0	0		0	0		0	0		0	0
205812 - Vote by Mail	16	0	0.00		0	0		0	0		0	0		0	0
205812 - All-Mail Precincts	16	9	56.25		4	5		4	5		2	7		2	7
299701 TIPTON MEM	439	204	46.47		68	110		93	88		62	128		87	97
299701 - Vote by Mail	439	158	35.99		54	89		81	72		63	90		66	87
299701 - All-Mail Precincts	439	2	0.46		0	2		2	0		1	1		0	2
299748 EARLIMART MEM	912	438	48.03		177	205		221	173		183	213		185	218
299748 - Vote by Mail	912	244	26.75		101	113		148	76		111	114		111	115
299748 - All-Mail Precincts	912	1	0.11		0	0		0	1		1	0		0	1
299801 MB TULARE	444	39	8.78		8	25		15	21		9	29		11	26
299801 - Vote by Mail	444	1	0.23		1	0		1	0		1	0		0	1
299801 - All-Mail Precincts	444	326	73.42		88	220		102	210		79	234		59	267
299802 MB TULARE	1408	102	7.24		29	58		43	50		22	73		30	69
299802 - Vote by Mail	1408	1	0.07		0	1		0	1		0	1		0	1
299802 - All-Mail Precincts	1408	979	69.53		243	651		323	592		265	686		254	678
299803 MB TULARE	3	0	0.00		0	0		0	0		0	0		0	0
299803 - Vote by Mail	3	0	0.00		0	0		0	0		0	0		0	0

	CALIFORNIA														
	Registration	Ballots Cast	Turnout (%)		PROPOSITION 59 YES	NO		PROPOSITION 60 YES	NO		PROPOSITION 61 YES	NO		PROPOSITION 62 YES	NO
299803 - All-Mail Precincts	3	2	66.67		0	2		1	0		1	1		1	1
299804 MB TULARE	831	73	8.78		26	40		37	33		32	38		15	53
299804 - Vote by Mail	831	0	0.00		0	0		0	0		0	0		0	0
299804 - All-Mail Precincts	831	577	69.43		144	383		181	355		162	382		105	444
299805 MB TULARE	1190	107	8.99		37	58		61	37		39	57		37	61
299805 - Vote by Mail	1190	1	0.08		0	1		1	0		0	1		0	1
299805 - All-Mail Precincts	1190	714	60.00		219	431		285	379		210	469		204	463
299806 MB WAUKENA	244	20	8.20		9	10		9	10		5	13		4	15
299806 - Vote by Mail	244	0	0.00		0	0		0	0		0	0		0	0
299806 - All-Mail Precincts	244	171	70.08		27	120		50	107		30	134		35	126
299807 MB TULARE	17	2	11.76		0	2		0	1		0	2		0	2
299807 - Vote by Mail	17	0	0.00		0	0		0	0		0	0		0	0
299807 - All-Mail Precincts	17	12	70.59		1	10		0	11		0	12		1	9
299808 MB WOODVILLE	10	1	10.00		0	1		0	1		0	1		0	1
299808 - Vote by Mail	10	0	0.00		0	0		0	0		0	0		0	0
299808 - All-Mail Precincts	10	8	80.00		2	6		0	8		2	6		3	5
299809 MB DUCOR	33	1	3.03		0	1		1	0		1	0		0	1
299809 - Vote by Mail	33	0	0.00		0	0		0	0		0	0		0	0
299809 - All-Mail Precincts	33	21	63.64		7	14		16	5		11	10		3	18
299810 MB DUCOR	155	8	5.16		1	7		3	5		2	6		1	7
299810 - Vote by Mail	155	0	0.00		0	0		0	0		0	0		0	0
299810 - All-Mail Precincts	155	111	71.61		14	85		22	82		20	84		20	80
299811 MB POPLAR	0	0	0.00		0	0		0	0		0	0		0	0
299811 - Vote by Mail	0	0	0.00		0	0		0	0		0	0		0	0
299811 - All-Mail Precincts	0	0	0.00		0	0		0	0		0	0		0	0
299812 MB EARLIMART	54	5	9.26		3	2		3	2		2	3		1	4
299812 - Vote by Mail	54	0	0.00		0	0		0	0		0	0		0	0
299812 - All-Mail Precincts	54	29	53.70		11	15		11	14		6	23		12	14
299813 MB EARLIMART	531	50	9.42		23	23		24	21		16	31		26	23
299813 - Vote by Mail	531	0	0.00		0	0		0	0		0	0		0	0
299813 - All-Mail Precincts	531	302	56.87		123	162		144	129		117	169		110	179
299814 MB POPLAR	2	0	0.00		0	0		0	0		0	0		0	0
299814 - Vote by Mail	2	0	0.00		0	0		0	0		0	0		0	0
299814 - All-Mail Precincts	2	1	50.00		0	1		1	0		0	1		0	1
299815 MB ALPAUGH	0	0	0.00		0	0		0	0		0	0		0	0
299815 - Vote by Mail	0	0	0.00		0	0		0	0		0	0		0	0
299815 - All-Mail Precincts	0	0	0.00		0	0		0	0		0	0		0	0
299816 MB EARLIMART	12	0	0.00		0	0		0	0		0	0		0	0
299816 - Vote by Mail	12	0	0.00		0	0		0	0		0	0		0	0
299816 - All-Mail Precincts	12	2	16.67		2	0		1	1		0	2		0	2
299817 MB ALLENSWORTH	68	8	11.76		5	3		5	3		7	1		4	4
299817 - Vote by Mail	68	0	0.00		0	0		0	0		0	0		0	0
299817 - All-Mail Precincts	68	31	45.59		16	15		17	13		13	18		20	10
299818 MB ALPAUGH	0	0	0.00		0	0		0	0		0	0		0	0
299818 - Vote by Mail	0	0	0.00		0	0		0	0		0	0		0	0
299818 - All-Mail Precincts	0	0	0.00		0	0		0	0		0	0		0	0
299819 MB CORCORAN	61	6	9.84		1	5		2	4		3	3		0	6
299819 - Vote by Mail	61	0	0.00		0	0		0	0		0	0		0	0
299819 - All-Mail Precincts	61	46	75.41		7	37		9	35		15	29		6	38
299820 MB TIPTON	53	3	5.66		2	0		1	2		1	1		2	0
299820 - Vote by Mail	53	0	0.00		0	0		0	0		0	0		0	0
299820 - All-Mail Precincts	53	44	83.02		11	29		11	28		9	32		3	37
299821 MB ALPAUGH	1	0	0.00		0	0		0	0		0	0		0	0
299821 - Vote by Mail	1	0	0.00		0	0		0	0		0	0		0	0
299821 - All-Mail Precincts	1	1	100.00		1	0		1	0		1	0		1	0
299822 MB ALPAUGH	220	20	9.09		6	11		11	6		9	8		8	9
299822 - Vote by Mail	220	0	0.00		0	0		0	0		0	0		0	0
299822 - All-Mail Precincts	220	127	57.73		33	74		65	44		41	69		27	86
299823 MB ALPAUGH	0	0	0.00		0	0		0	0		0	0		0	0
299823 - Vote by Mail	0	0	0.00		0	0		0	0		0	0		0	0
299823 - All-Mail Precincts	0	0	0.00		0	0		0	0		0	0		0	0

	CALIFORNIA														
	Registration	Ballots Cast	Turnout (%)		PROPOSITION 59 YES	NO		PROPOSITION 60 YES	NO		PROPOSITION 61 YES	NO		PROPOSITION 62 YES	NO
299824 MB CORCORAN	1	0	0.00		0	0		0	0		0	0		0	0
299824 - Vote by Mail	1	0	0.00		0	0		0	0		0	0		0	0
299824 - All-Mail Precincts	1	1	100.00		0	0		0	0		0	1		1	0
299825 MB CORCORAN	0	0	0.00		0	0		0	0		0	0		0	0
299825 - Vote by Mail	0	0	0.00		0	0		0	0		0	0		0	0
299825 - All-Mail Precincts	0	0	0.00		0	0		0	0		0	0		0	0
306001 VISALIA COMM CHURCH	2125	717	33.74		240	406		292	383		216	452		192	488
306001 - Vote by Mail	2125	939	44.19		356	493		385	496		282	608		259	637
306001 - All-Mail Precincts	2125	7	0.33		1	5		4	2		2	4		1	6
306003 VISALIA NAZ 1	1153	420	36.43		146	239		166	233		153	245		123	275
306003 - Vote by Mail	1153	526	45.62		174	295		193	305		184	312		139	369
306003 - All-Mail Precincts	1153	0	0.00		0	0		0	0		0	0		0	0
306008 VISALIA CONV CTR	1298	468	36.06		188	250		190	255		171	274		179	270
306008 - Vote by Mail	1298	450	34.67		164	247		188	234		163	261		169	261
306008 - All-Mail Precincts	1298	1	0.08		0	1		0	1		0	1		0	1
306009 SEVENTH DAY ADVENTIST	2043	754	36.91		276	410		295	409		243	468		259	462
306009 - Vote by Mail	2043	829	40.58		304	469		315	464		267	529		263	538
306009 - All-Mail Precincts	2043	2	0.10		0	1		0	1		0	1		0	1
306013 GATEWAY CHURCH VICTORY	1403	542	38.63		191	292		212	288		145	360		165	346
306013 - Vote by Mail	1403	587	41.84		200	352		220	341		147	419		128	440
306013 - All-Mail Precincts	1403	5	0.36		1	2		2	2		0	5		1	4
306014 VISALIA COMM CHURCH	1750	678	38.74		224	376		230	404		157	460		188	438
306014 - Vote by Mail	1750	705	40.29		260	393		267	395		199	473		188	497
306014 - All-Mail Precincts	1750	6	0.34		3	3		1	5		1	5		1	5
306017 CHRIST LUTHERAN 1	1575	581	36.89		177	337		238	286		167	378		168	362
306017 - Vote by Mail	1575	550	34.92		225	281		234	281		176	350		170	354
306017 - All-Mail Precincts	1575	2	0.13		0	2		1	1		0	2		0	2
306019 CHRIST LUTHERAN 2	1679	543	32.34		181	322		216	299		153	364		177	334
306019 - Vote by Mail	1679	711	42.35		255	383		271	381		188	475		206	461
306019 - All-Mail Precincts	1679	7	0.42		1	6		5	2		1	6		0	7
306021 FIRST ASSEMBLY 1	1832	692	37.77		230	401		231	414		191	467		209	450
306021 - Vote by Mail	1832	843	46.02		290	489		310	485		260	543		246	563
306021 - All-Mail Precincts	1832	2	0.11		0	2		1	1		1	1		0	2
306029 THE ROAD	1391	497	35.73		166	291		203	260		158	308		144	332
306029 - Vote by Mail	1391	552	39.68		205	306		234	288		145	385		165	371
306029 - All-Mail Precincts	1391	3	0.22		2	1		1	1		2	1		2	1
306036 VISALIA NAZ 2	1817	620	34.12		189	373		269	312		197	395		200	380
306036 - Vote by Mail	1817	720	39.63		259	405		294	382		226	464		196	496
306036 - All-Mail Precincts	1817	7	0.39		5	2		1	5		0	7		0	7
306037 HEART OF THE VALLEY	751	317	42.21		109	187		116	185		92	214		95	211
306037 - Vote by Mail	751	292	38.88		93	176		129	152		84	194		85	196
306037 - All-Mail Precincts	751	1	0.13		0	1		1	0		0	1		0	1
306040 SEQUOIA BAPTIST	1434	518	36.12		184	297		214	278		157	337		160	343
306040 - Vote by Mail	1434	611	42.61		230	322		240	330		185	391		188	391
306040 - All-Mail Precincts	1434	4	0.28		0	2		1	2		0	3		0	2
306043 FIRST ASSEMBLY 2	1178	438	37.18		122	276		121	290		119	293		113	312
306043 - Vote by Mail	1178	600	50.93		178	381		192	377		141	437		148	427
306043 - All-Mail Precincts	1178	0	0.00		0	0		0	0		0	0		0	0
306801 MB VISALIA	144	15	10.42		4	10		9	6		7	7		7	8
306801 - Vote by Mail	144	0	0.00		0	0		0	0		0	0		0	0
306801 - All-Mail Precincts	144	78	54.17		29	46		39	38		34	42		28	49
306802 MB VISALIA	476	46	9.66		10	27		15	27		8	34		11	34
306802 - Vote by Mail	476	0	0.00		0	0		0	0		0	0		0	0
306802 - All-Mail Precincts	476	381	80.04		90	240		107	234		95	252		91	265
306803 MB VISALIA	682	86	12.61		35	35		42	32		28	46		30	47
306803 - Vote by Mail	682	0	0.00		0	0		0	0		0	0		0	0
306803 - All-Mail Precincts	682	408	59.82		159	215		190	198		139	250		133	260
306804 MB VISALIA	885	86	9.72		28	42		37	41		32	48		22	57
306804 - Vote by Mail	885	1	0.11		1	0		0	1		1	0		0	1
306804 - All-Mail Precincts	885	557	62.94		180	334		240	285		160	369		161	376
306805 MB VISALIA	23	1	4.35		0	1		0	1		0	1		0	1



	CALIFORNIA														
	Registration	Ballots Cast	Turnout (%)		PROPOSITION 59 YES	NO		PROPOSITION 60 YES	NO		PROPOSITION 61 YES	NO		PROPOSITION 62 YES	NO
306805 - Vote by Mail	23	0	0.00		0	0		0	0		0	0		0	0
306805 - All-Mail Precincts	23	8	34.78		4	3		6	1		0	7		3	4
306806 MB VISALIA	220	22	10.00		8	11		10	10		9	10		8	12
306806 - Vote by Mail	220	1	0.45		0	1		0	1		0	1		0	1
306806 - All-Mail Precincts	220	152	69.09		67	76		68	77		45	101		43	100
306807 MB VISALIA	646	92	14.24		41	33		53	29		31	52		30	54
306807 - Vote by Mail	646	1	0.15		1	0		1	0		1	0		0	1
306807 - All-Mail Precincts	646	399	61.76		170	190		158	206		151	222		151	224
306808 MB VISALIA	802	74	9.23		32	34		41	30		34	38		29	40
306808 - Vote by Mail	802	0	0.00		0	0		0	0		0	0		0	0
306808 - All-Mail Precincts	802	387	48.25		195	162		212	145		150	213		167	195
306910 ST. PAULS PARISH	1303	497	38.14		126	314		164	301		135	329		162	311
306910 - Vote by Mail	1303	567	43.51		185	338		179	356		154	381		198	350
306910 - All-Mail Precincts	1303	1	0.08		1	0		0	1		1	0		1	0
306912 SONS OF ITALY 1	2053	802	39.06		280	455		293	461		241	508		255	503
306912 - Vote by Mail	2053	852	41.50		305	468		328	464		268	524		251	565
306912 - All-Mail Precincts	2053	6	0.29		2	4		1	5		2	4		1	5
306914 FIRST CHRISTIAN VISA	1531	567	37.03		167	353		212	324		165	373		145	390
306914 - Vote by Mail	1531	730	47.68		223	454		256	435		182	508		188	515
306914 - All-Mail Precincts	1531	5	0.33		2	3		1	4		1	4		3	2
306915 ANTHONY COMM CEN	1611	482	29.92		212	216		277	166		195	257		199	250
306915 - Vote by Mail	1611	396	24.58		195	167		215	161		178	201		187	191
306915 - All-Mail Precincts	1611	2	0.12		0	1		1	0		1	0		0	1
306918 MANUEL HERNANDEZ	583	207	35.51		67	114		106	83		86	108		76	110
306918 - Vote by Mail	583	215	36.88		97	100		98	106		80	129		89	118
306918 - All-Mail Precincts	583	1	0.17		0	1		0	1		0	1		0	1
306923 SONS OF ITALY 3	1909	645	33.79		238	358		282	335		240	370		207	414
306923 - Vote by Mail	1909	844	44.21		333	436		339	456		310	485		288	512
306923 - All-Mail Precincts	1909	1	0.05		1	0		0	1		0	1		0	1
306931 WYNDHAM HOTEL	1744	623	35.72		205	348		227	360		175	412		180	414
306931 - Vote by Mail	1744	848	48.62		293	489		310	492		238	569		222	599
306931 - All-Mail Precincts	1744	1	0.06		0	1		0	1		1	0		0	1
306933 SONS OF ITALY 4	2032	713	35.09		235	406		263	399		245	413		223	454
306933 - Vote by Mail	2032	929	45.72		318	555		347	536		264	618		249	651
306933 - All-Mail Precincts	2032	2	0.10		2	0		1	1		0	2		0	2
306955 SONS OF ITALY 2	1581	576	36.43		179	352		197	342		159	386		180	370
306955 - Vote by Mail	1581	740	46.81		224	473		249	466		208	492		177	537
306955 - All-Mail Precincts	1581	4	0.25		0	3		0	3		3	0		0	3
399801 MB VISALIA	3	1	33.33		0	1		0	1		0	1		0	1
399801 - Vote by Mail	3	0	0.00		0	0		0	0		0	0		0	0
399801 - All-Mail Precincts	3	2	66.67		1	1		1	1		1	1		0	2
399802 MB GOSHEN	28	3	10.71		0	3		3	0		0	3		0	3
399802 - Vote by Mail	28	0	0.00		0	0		0	0		0	0		0	0
399802 - All-Mail Precincts	28	22	78.57		1	20		5	17		5	17		7	14
399803 MB VISALIA	504	46	9.13		16	22		21	22		14	31		9	34
399803 - Vote by Mail	504	0	0.00		0	0		0	0		0	0		0	0
399803 - All-Mail Precincts	504	396	78.57		105	261		138	236		86	282		76	306
399804 MB GOSHEN	9	1	11.11		0	0		0	0		0	0		0	0
399804 - Vote by Mail	9	0	0.00		0	0		0	0		0	0		0	0
399804 - All-Mail Precincts	9	6	66.67		0	5		2	4		0	6		2	4
399805 MB VISALIA	30	1	3.33		0	1		0	0		0	1		1	0
399805 - Vote by Mail	30	0	0.00		0	0		0	0		0	0		0	0
399805 - All-Mail Precincts	30	27	90.00		0	27		6	18		1	26		0	26
399806 MB VISALIA	45	2	4.44		0	2		0	2		0	2		0	2
399806 - Vote by Mail	45	0	0.00		0	0		0	0		0	0		0	0
399806 - All-Mail Precincts	45	41	91.11		9	29		11	28		3	33		5	33
399807 MB VISALIA	2	0	0.00		0	0		0	0		0	0		0	0
399807 - Vote by Mail	2	0	0.00		0	0		0	0		0	0		0	0
399807 - All-Mail Precincts	2	2	100.00		0	2		0	2		0	2		0	2
399808 MB GOSHEN	0	0	0.00		0	0		0	0		0	0		0	0
399808 - Vote by Mail	0	0	0.00		0	0		0	0		0	0		0	0

	CALIFORNIA														
	Registration	Ballots Cast	Turnout (%)		PROPOSITION 59 YES	NO		PROPOSITION 60 YES	NO		PROPOSITION 61 YES	NO		PROPOSITION 62 YES	NO
399808 - All-Mail Precincts	0	0	0.00		0	0		0	0		0	0		0	0
401101 DINUBA COMMUNITY	617	242	39.22		87	127		105	113		85	139		110	114
401101 - Vote by Mail	617	229	37.12		101	104		122	96		73	147		97	120
401101 - All-Mail Precincts	617	0	0.00		0	0		0	0		0	0		0	0
401203 DINUBA MEM	1359	530	39.00		209	253		267	220		214	274		204	292
401203 - Vote by Mail	1359	470	34.58		222	214		231	216		187	260		227	225
401203 - All-Mail Precincts	1359	0	0.00		0	0		0	0		0	0		0	0
401306 DINUBA CHRISTIAN	986	392	39.76		121	243		186	190		129	242		140	240
401306 - Vote by Mail	986	346	35.09		122	188		167	153		150	175		128	204
401306 - All-Mail Precincts	986	3	0.30		0	3		2	1		1	2		2	1
401801 MB DINUBA	2151	133	6.18		58	66		70	53		44	79		56	69
401801 - Vote by Mail	2151	0	0.00		0	0		0	0		0	0		0	0
401801 - All-Mail Precincts	2151	1113	51.74		449	580		538	522		393	667		496	578
401802 MB DINUBA	1536	113	7.36		39	60		50	52		37	65		37	70
401802 - Vote by Mail	1536	1	0.07		0	1		0	1		1	0		1	0
401802 - All-Mail Precincts	1536	981	63.87		352	566		387	533		296	652		337	605
406801 MB VISALIA	294	41	13.95		14	21		26	10		15	24		23	16
406801 - Vote by Mail	294	0	0.00		0	0		0	0		0	0		0	0
406801 - All-Mail Precincts	294	163	55.44		76	79		90	69		56	104		66	91
406905 BOY SCOUTS 2	617	187	30.31		71	95		87	84		69	103		66	108
406905 - Vote by Mail	617	208	33.71		94	108		92	102		72	127		62	142
406905 - All-Mail Precincts	617	0	0.00		0	0		0	0		0	0		0	0
406917 MANUEL HERNANDEZ	1547	550	35.55		181	324		218	299		175	342		158	365
406917 - Vote by Mail	1547	646	41.76		239	356		262	347		213	391		172	452
406917 - All-Mail Precincts	1547	0	0.00		0	0		0	0		0	0		0	0
406920 BOY SCOUTS 1	965	287	29.74		120	140		156	104		110	156		143	130
406920 - Vote by Mail	965	294	30.47		155	110		147	125		133	140		132	140
406920 - All-Mail Precincts	965	1	0.10		1	0		1	0		0	1		1	0
407001 WOODLAKE MEM 1	395	133	33.67		56	61		56	62		42	79		57	65
407001 - Vote by Mail	395	121	30.63		44	68		61	53		57	57		39	74
407001 - All-Mail Precincts	395	0	0.00		0	0		0	0		0	0		0	0
407004 WOODLAKE MEM 2	963	406	42.16		180	178		188	179		174	201		185	186
407004 - Vote by Mail	963	292	30.32		133	132		142	134		144	130		128	146
407004 - All-Mail Precincts	963	0	0.00		0	0		0	0		0	0		0	0
407801 MB WOODLAKE	346	26	7.51		10	15		16	9		13	12		15	10
407801 - Vote by Mail	346	0	0.00		0	0		0	0		0	0		0	0
407801 - All-Mail Precincts	346	190	54.91		97	81		105	81		79	107		84	103
407802 MB WOODLAKE	232	18	7.76		6	10		8	8		10	7		5	12
407802 - Vote by Mail	232	0	0.00		0	0		0	0		0	0		0	0
407802 - All-Mail Precincts	232	131	56.47		56	64		62	59		50	72		51	68
499006 GOSHEN CSD	573	237	41.36		91	121		127	86		78	137		95	120
499006 - Vote by Mail	573	133	23.21		56	65		63	60		39	91		50	79
499006 - All-Mail Precincts	573	0	0.00		0	0		0	0		0	0		0	0
499044 KINGS RIVER SCHOOL	305	180	59.02		37	131		54	118		34	136		43	128
499044 - Vote by Mail	305	135	44.26		41	85		36	90		36	91		27	105
499044 - All-Mail Precincts	305	0	0.00		0	0		0	0		0	0		0	0
499102 VALLEY OAK	821	303	36.91		75	199		95	189		66	220		80	208
499102 - Vote by Mail	821	415	50.55		119	263		126	266		80	318		114	295
499102 - All-Mail Precincts	821	0	0.00		0	0		0	0		0	0		0	0
499126 CUTLER SCHOOL	338	134	39.64		55	60		71	47		55	66		62	55
499126 - Vote by Mail	338	115	34.02		55	52		63	47		46	67		55	58
499126 - All-Mail Precincts	338	0	0.00		0	0		0	0		0	0		0	0
499132 OROSI MEM	371	196	52.83		84	90		109	70		84	95		90	87
499132 - Vote by Mail	371	141	38.01		51	81		79	54		57	82		60	74
499132 - All-Mail Precincts	371	0	0.00		0	0		0	0		0	0		0	0
499249 IVANHOE MEM	724	272	37.57		117	132		136	120		86	171		113	141
499249 - Vote by Mail	724	219	30.25		93	111		109	100		92	120		90	122
499249 - All-Mail Precincts	724	1	0.14		1	0		1	0		0	1		1	0
499801 MB MONSON SULTANA	2622	170	6.48		54	97		69	92		45	111		57	104
499801 - Vote by Mail	2622	0	0.00		0	0		0	0		0	0		0	0
499801 - All-Mail Precincts	2622	1690	64.45		417	1154		556	1045		366	1247		408	1223

	CALIFORNIA														
	Registration	Ballots Cast	Turnout (%)		PROPOSITION 59 YES	NO		PROPOSITION 60 YES	NO		PROPOSITION 61 YES	NO		PROPOSITION 62 YES	NO
499802 MB GOSHEN	170	12	7.06		1	10		5	6		4	8		3	9
499802 - Vote by Mail	170	0	0.00		0	0		0	0		0	0		0	0
499802 - All-Mail Precincts	170	112	65.88		40	63		47	61		37	70		33	70
499803 MB GOSHEN	52	2	3.85		2	0		1	1		0	2		2	0
499803 - Vote by Mail	52	0	0.00		0	0		0	0		0	0		0	0
499803 - All-Mail Precincts	52	34	65.38		18	16		13	21		8	24		13	21
499804 MB VISALIA	819	83	10.13		30	52		42	39		29	52		35	47
499804 - Vote by Mail	819	0	0.00		0	0		0	0		0	0		0	0
499804 - All-Mail Precincts	819	545	66.54		189	332		230	295		178	360		155	370
499805 MB VISALIA	0	2	0.00		0	1		1	0		0	2		2	0
499805 - Vote by Mail	0	0	0.00		0	0		0	0		0	0		0	0
499805 - All-Mail Precincts	0	0	0.00		0	0		0	0		0	0		0	0
499806 MB VISALIA	1620	130	8.02		35	92		44	80		34	89		34	92
499806 - Vote by Mail	1620	0	0.00		0	0		0	0		0	0		0	0
499806 - All-Mail Precincts	1620	1174	72.47		284	820		316	797		261	879		226	915
499807 MB VISALIA	107	13	12.15		2	11		4	9		1	12		3	9
499807 - Vote by Mail	107	1	0.93		0	1		0	1		0	1		0	1
499807 - All-Mail Precincts	107	80	74.77		15	54		23	51		5	69		14	62
499808 MB WOODLAKE	287	32	11.15		13	15		14	15		13	17		8	21
499808 - Vote by Mail	287	0	0.00		0	0		0	0		0	0		0	0
499808 - All-Mail Precincts	287	163	56.79		62	80		89	63		73	76		56	98
499809 MB GOSHEN	138	14	10.14		3	7		6	6		4	6		3	7
499809 - Vote by Mail	138	0	0.00		0	0		0	0		0	0		0	0
499809 - All-Mail Precincts	138	61	44.20		33	26		37	21		26	34		33	27
499810 MB TRAVER	656	30	4.57		10	17		12	15		14	15		10	19
499810 - Vote by Mail	656	1	0.15		1	0		0	1		1	0		0	1
499810 - All-Mail Precincts	656	474	72.26		102	339		155	295		111	335		107	348
499811 MB CUTLER OROSI	1162	87	7.49		35	46		54	29		33	52		34	50
499811 - Vote by Mail	1162	0	0.00		0	0		0	0		0	0		0	0
499811 - All-Mail Precincts	1162	711	61.19		226	417		335	337		223	451		245	436
499812 MB CUTLER OROSI	142	11	7.75		5	6		7	4		7	3		6	5
499812 - Vote by Mail	142	0	0.00		0	0		0	0		0	0		0	0
499812 - All-Mail Precincts	142	100	70.42		38	49		48	43		20	71		30	64
499813 MB CUTLER OROSI	481	37	7.69		15	18		20	12		18	16		20	12
499813 - Vote by Mail	481	0	0.00		0	0		0	0		0	0		0	0
499813 - All-Mail Precincts	481	242	50.31		113	112		154	79		94	139		114	116
499814 MB CUTLER OROSI	26	0	0.00		0	0		0	0		0	0		0	0
499814 - Vote by Mail	26	0	0.00		0	0		0	0		0	0		0	0
499814 - All-Mail Precincts	26	9	34.62		4	4		6	3		7	2		7	1
499815 MB CUTLER OROSI	924	51	5.52		25	23		36	11		20	28		28	22
499815 - Vote by Mail	924	0	0.00		0	0		0	0		0	0		0	0
499815 - All-Mail Precincts	924	526	56.93		236	245		308	183		216	289		241	260
499816 MB EXETER	140	18	12.86		5	11		5	12		9	8		7	10
499816 - Vote by Mail	140	0	0.00		0	0		0	0		0	0		0	0
499816 - All-Mail Precincts	140	109	77.86		38	65		31	71		33	72		27	77
499817 MB WOODLAKE	64	2	3.13		1	0		1	0		1	1		1	1
499817 - Vote by Mail	64	0	0.00		0	0		0	0		0	0		0	0
499817 - All-Mail Precincts	64	46	71.88		17	28		16	29		19	27		11	35
499818 MB WOODLAKE	223	28	12.56		8	18		13	14		5	23		7	19
499818 - Vote by Mail	223	0	0.00		0	0		0	0		0	0		0	0
499818 - All-Mail Precincts	223	161	72.20		41	110		55	96		49	105		34	117
499819 MB BADGER	0	1	0.00		0	1		0	1		0	1		0	1
499819 - Vote by Mail	0	0	0.00		0	0		0	0		0	0		0	0
499819 - All-Mail Precincts	0	0	0.00		0	0		0	0		0	0		0	0
499820 MB WOODLAKE	100	6	6.00		1	5		3	3		1	5		0	6
499820 - Vote by Mail	100	0	0.00		0	0		0	0		0	0		0	0
499820 - All-Mail Precincts	100	79	79.00		16	62		23	55		14	64		13	65
499821 MB CUTLER OROSI	84	7	8.33		2	5		2	5		2	5		1	5
499821 - Vote by Mail	84	0	0.00		0	0		0	0		0	0		0	0
499821 - All-Mail Precincts	84	71	84.52		17	49		20	44		17	49		12	55
499822 MB WOODLAKE	477	37	7.76		13	21		14	21		14	20		9	24

	CALIFORNIA														
	Registration	Ballots Cast	Turnout (%)		PROPOSITION 59 YES	NO		PROPOSITION 60 YES	NO		PROPOSITION 61 YES	NO		PROPOSITION 62 YES	NO
499822 - Vote by Mail	477	0	0.00		0	0		0	0		0	0		0	0
499822 - All-Mail Precincts	477	375	78.62		110	243		100	247		78	270		82	275
499823 MB WOODLAKE	180	12	6.67		3	8		7	4		4	6		3	8
499823 - Vote by Mail	180	0	0.00		0	0		0	0		0	0		0	0
499823 - All-Mail Precincts	180	125	69.44		33	85		34	86		39	79		18	102
499824 MB WOODLAKE	260	26	10.00		9	14		11	14		6	20		5	19
499824 - Vote by Mail	260	0	0.00		0	0		0	0		0	0		0	0
499824 - All-Mail Precincts	260	185	71.15		53	122		51	122		45	138		52	125
504001 FIRST BAPTIST CHURCH	1296	545	42.05		215	275		285	217		186	319		225	287
504001 - Vote by Mail	1296	355	27.39		161	164		182	147		127	211		148	180
504001 - All-Mail Precincts	1296	2	0.15		2	0		1	1		1	1		0	2
504002 1ST UNITED METHODIST	1186	442	37.27		157	231		191	215		165	243		165	243
504002 - Vote by Mail	1186	370	31.20		126	210		176	174		119	224		136	216
504002 - All-Mail Precincts	1186	3	0.25		0	3		0	3		0	3		0	3
504005 PORTERVILLE MEM 3	381	147	38.58		37	90		56	79		39	95		45	92
504005 - Vote by Mail	381	187	49.08		46	123		71	105		50	129		38	139
504005 - All-Mail Precincts	381	0	0.00		0	0		0	0		0	0		0	0
504013 PORTERVILLE MEM 4	399	158	39.60		67	72		74	76		70	79		57	95
504013 - Vote by Mail	399	107	26.82		39	64		52	50		33	71		38	64
504013 - All-Mail Precincts	399	0	0.00		0	0		0	0		0	0		0	0
504801 MB PORTERVILLE	3466	250	7.21		99	129		133	101		94	142		99	142
504801 - Vote by Mail	3466	2	0.06		1	1		1	1		1	1		1	1
504801 - All-Mail Precincts	3466	2078	59.95		794	1113		957	972		740	1223		724	1245
504802 MB PORTERVILLE	251	20	7.97		7	12		5	14		9	9		5	15
504802 - Vote by Mail	251	0	0.00		0	0		0	0		0	0		0	0
504802 - All-Mail Precincts	251	170	67.73		58	102		55	105		56	108		38	128
504803 MB PORTERVILLE	7	0	0.00		0	0		0	0		0	0		0	0
504803 - Vote by Mail	7	0	0.00		0	0		0	0		0	0		0	0
504803 - All-Mail Precincts	7	6	85.71		3	2		0	3		0	5		1	4
504804 MB PORTERVILLE	266	24	9.02		7	14		13	10		8	15		9	14
504804 - Vote by Mail	266	0	0.00		0	0		0	0		0	0		0	0
504804 - All-Mail Precincts	266	205	77.07		86	102		83	103		84	103		67	126
504805 MB PORTERVILLE	461	45	9.76		14	26		23	21		17	26		13	30
504805 - Vote by Mail	461	0	0.00		0	0		0	0		0	0		0	0
504805 - All-Mail Precincts	461	267	57.92		95	147		111	142		92	157		100	156
504806 MB PORTERVILLE	1308	106	8.10		37	52		54	41		33	65		35	65
504806 - Vote by Mail	1308	1	0.08		0	1		0	1		1	0		0	1
504806 - All-Mail Precincts	1308	848	64.83		293	484		399	395		275	532		248	560
504901 SOUTHERN BAPTIST	635	253	39.84		82	143		117	115		73	159		69	166
504901 - Vote by Mail	635	206	32.44		75	120		97	95		70	127		67	133
504901 - All-Mail Precincts	635	0	0.00		0	0		0	0		0	0		0	0
504904 GRAND AVE METHODIST	511	243	47.55		75	148		103	122		82	146		75	153
504904 - Vote by Mail	511	185	36.20		63	111		73	103		54	123		56	124
504904 - All-Mail Precincts	511	4	0.78		1	3		1	3		0	4		0	4
504905 FIRST CHRISTIAN PORTERVILLE	1710	651	38.07		208	360		268	320		199	406		225	377
504905 - Vote by Mail	1710	618	36.14		218	349		239	343		199	387		172	425
504905 - All-Mail Precincts	1710	2	0.12		0	1		0	1		1	1		0	2
504907 HENDERSON BAPTIST	1367	529	38.70		166	310		191	288		134	357		159	341
504907 - Vote by Mail	1367	524	38.33		154	325		205	289		141	351		130	371
504907 - All-Mail Precincts	1367	1	0.07		0	1		0	1		1	0		0	1
504920 PORTERVILLE MEM 2	665	297	44.66		111	156		132	145		100	178		118	163
504920 - Vote by Mail	665	221	33.23		91	114		122	89		80	132		91	120
504920 - All-Mail Precincts	665	0	0.00		0	0		0	0		0	0		0	0
504930 HENDERSON BAPTIST	1361	553	40.63		183	306		247	267		184	336		180	334
504930 - Vote by Mail	1361	430	31.59		189	208		179	221		139	272		144	268
504930 - All-Mail Precincts	1361	0	0.00		0	0		0	0		0	0		0	0
504935 TRINITY LUTHERAN	1246	507	40.69		178	274		236	223		182	285		173	303
504935 - Vote by Mail	1246	415	33.31		141	245		185	209		147	246		138	261
504935 - All-Mail Precincts	1246	1	0.08		0	1		1	0		0	1		0	1
504945 1ST UNITED METHODIST	1103	404	36.63		145	225		183	194		135	242		141	241
504945 - Vote by Mail	1103	371	33.64		153	190		187	156		129	227		126	229

	CALIFORNIA														
	Registration	Ballots Cast	Turnout (%)		PROPOSITION 59 YES	NO		PROPOSITION 60 YES	NO		PROPOSITION 61 YES	NO		PROPOSITION 62 YES	NO
504945 - All-Mail Precincts	1103	1	0.09		0	0		0	0		0	1		0	0
599306 SPRINGVILLE MEM 1	810	402	49.63		114	255		132	236		110	267		96	285
599306 - Vote by Mail	810	371	45.80		114	228		110	239		103	258		85	274
599306 - All-Mail Precincts	810	1	0.12		0	1		0	1		0	1		0	1
599361 SPRINGVILLE MEM 2	1138	467	41.04		120	316		141	289		115	320		99	342
599361 - Vote by Mail	1138	517	45.43		154	335		153	335		139	355		114	380
599361 - All-Mail Precincts	1138	1	0.09		0	1		0	1		0	1		0	1
599634 PORTERVILLE MEM 1	370	165	44.59		45	112		78	81		68	92		57	100
599634 - Vote by Mail	370	151	40.81		50	83		61	78		56	89		62	78
599634 - All-Mail Precincts	370	0	0.00		0	0		0	0		0	0		0	0
599693 RICHGROVE MEM	383	189	49.35		102	71		87	81		68	103		110	67
599693 - Vote by Mail	383	134	34.99		69	56		72	55		59	64		73	57
599693 - All-Mail Precincts	383	2	0.52		0	2		1	1		1	1		2	0
599801 MB WOODVILLE	0	0	0.00		0	0		0	0		0	0		0	0
599801 - Vote by Mail	0	0	0.00		0	0		0	0		0	0		0	0
599801 - All-Mail Precincts	0	1	0.00		0	1		1	0		0	1		0	1
599802 MB TERRA BELLA	1695	191	11.27		50	121		77	93		69	108		51	127
599802 - Vote by Mail	1695	2	0.12		1	1		1	1		2	0		0	2
599802 - All-Mail Precincts	1695	1141	67.32		323	747		456	627		322	772		265	834
599803 MB POPLAR	281	27	9.61		12	12		18	6		12	13		15	10
599803 - Vote by Mail	281	0	0.00		0	0		0	0		0	0		0	0
599803 - All-Mail Precincts	281	148	52.67		75	59		85	53		62	78		66	71
599804 MB INYOKERN	38	3	7.89		1	2		0	3		1	2		2	1
599804 - Vote by Mail	38	0	0.00		0	0		0	0		0	0		0	0
599804 - All-Mail Precincts	38	31	81.58		8	20		9	21		6	24		10	20
599805 MB PORTERVILLE	2913	257	8.82		99	131		131	109		89	151		73	169
599805 - Vote by Mail	2913	1	0.03		1	0		0	1		0	1		0	1
599805 - All-Mail Precincts	2913	1878	64.47		606	1112		782	969		536	1236		482	1298
599806 MB SPRINGVILLE	1451	119	8.20		37	70		49	61		29	82		28	87
599806 - Vote by Mail	1451	0	0.00		0	0		0	0		0	0		0	0
599806 - All-Mail Precincts	1451	1010	69.61		289	661		301	654		247	726		220	755
599807 MB THREE RIVERS	0	0	0.00		0	0		0	0		0	0		0	0
599807 - Vote by Mail	0	0	0.00		0	0		0	0		0	0		0	0
599807 - All-Mail Precincts	0	0	0.00		0	0		0	0		0	0		0	0
599808 MB YOKOHL VALLEY	12	2	16.67		0	1		1	0		0	0		1	1
599808 - Vote by Mail	12	0	0.00		0	0		0	0		0	0		0	0
599808 - All-Mail Precincts	12	10	83.33		6	4		2	8		4	6		4	6
599809 MB YOKOHL VALLEY	5	1	20.00		0	1		1	0		0	1		0	0
599809 - Vote by Mail	5	0	0.00		0	0		0	0		0	0		0	0
599809 - All-Mail Precincts	5	4	80.00		0	4		2	2		0	4		0	4
599810 MB CA HOT SPRINGS	169	15	8.88		8	6		5	9		4	10		2	11
599810 - Vote by Mail	169	0	0.00		0	0		0	0		0	0		0	0
599810 - All-Mail Precincts	169	136	80.47		42	86		40	88		34	98		27	104
599811 MB SPRINGVILLE	8	1	12.50		0	1		0	1		0	1		1	0
599811 - Vote by Mail	8	0	0.00		0	0		0	0		0	0		0	0
599811 - All-Mail Precincts	8	6	75.00		1	5		2	3		2	3		3	2
599812 MB SPRINGVILLE	75	5	6.67		2	3		3	2		2	3		2	3
599812 - Vote by Mail	75	0	0.00		0	0		0	0		0	0		0	0
599812 - All-Mail Precincts	75	60	80.00		21	37		18	41		22	36		19	39
599813 MB PORTERVILLE	137	16	11.68		2	12		9	7		10	6		5	11
599813 - Vote by Mail	137	0	0.00		0	0		0	0		0	0		0	0
599813 - All-Mail Precincts	137	92	67.15		22	66		24	64		18	73		20	71
599814 MB PORTERVILLE	15	2	13.33		1	1		1	1		0	2		1	1
599814 - Vote by Mail	15	0	0.00		0	0		0	0		0	0		0	0
599814 - All-Mail Precincts	15	12	80.00		3	8		0	12		2	8		1	11
599815 MB PORTERVILLE	23	3	13.04		1	1		1	1		1	1		1	1
599815 - Vote by Mail	23	0	0.00		0	0		0	0		0	0		0	0
599815 - All-Mail Precincts	23	18	78.26		5	12		2	15		4	13		2	16
599816 MB PORTERVILLE	71	3	4.23		0	3		1	2		0	3		0	3
599816 - Vote by Mail	71	0	0.00		0	0		0	0		0	0		0	0
599816 - All-Mail Precincts	71	53	74.65		8	44		17	36		13	40		14	38

	CALIFORNIA														
	Registration	Ballots Cast	Turnout (%)		PROPOSITION 59 YES	NO		PROPOSITION 60 YES	NO		PROPOSITION 61 YES	NO		PROPOSITION 62 YES	NO
599817 MB WOODVILLE	18	0	0.00		0	0		0	0		0	0		0	0
599817 - Vote by Mail	18	0	0.00		0	0		0	0		0	0		0	0
599817 - All-Mail Precincts	18	15	83.33		2	13		6	9		5	10		4	11
599818 MB WOODVILLE	0	0	0.00		0	0		0	0		0	0		0	0
599818 - Vote by Mail	0	0	0.00		0	0		0	0		0	0		0	0
599818 - All-Mail Precincts	0	0	0.00		0	0		0	0		0	0		0	0
599819 MB POPLAR	1	0	0.00		0	0		0	0		0	0		0	0
599819 - Vote by Mail	1	0	0.00		0	0		0	0		0	0		0	0
599819 - All-Mail Precincts	1	1	100.00		0	1		0	1		0	1		0	1
599820 MB POPLAR	0	0	0.00		0	0		0	0		0	0		0	0
599820 - Vote by Mail	0	0	0.00		0	0		0	0		0	0		0	0
599820 - All-Mail Precincts	0	0	0.00		0	0		0	0		0	0		0	0
599821 MB PORTERVILLE	41	7	17.07		5	2		3	4		5	2		3	4
599821 - Vote by Mail	41	0	0.00		0	0		0	0		0	0		0	0
599821 - All-Mail Precincts	41	31	75.61		7	22		15	16		12	19		5	26
599822 MB PORTERVILLE	5	1	20.00		1	0		0	1		0	1		1	0
599822 - Vote by Mail	5	0	0.00		0	0		0	0		0	0		0	0
599822 - All-Mail Precincts	5	5	100.00		0	5		1	3		0	3		0	3
599823 MB PORTERVILLE	96	9	9.38		4	5		6	3		3	6		0	9
599823 - Vote by Mail	96	0	0.00		0	0		0	0		0	0		0	0
599823 - All-Mail Precincts	96	78	81.25		25	46		32	39		30	42		24	47
599824 MB PORTERVILLE	6	0	0.00		0	0		0	0		0	0		0	0
599824 - Vote by Mail	6	0	0.00		0	0		0	0		0	0		0	0
599824 - All-Mail Precincts	6	6	100.00		3	2		3	2		5	1		3	3
Precinct Totals	154003	41001	26.62		14143	22816		17006	20996		13140	25152		13477	25083
Vote by Mail Totals	154003	36993	24.02		13565	20461		15050	19818		11694	23467		11407	24048
All-Mail Precincts Totals	154003	38112	24.75		12386	22746		15045	20745		11332	24973		10997	25470
Grand Totals	154003	116106	75.39		40094	66023		47101	61559		36166	73592		35881	74601
California	154003	116106	75.39		40094	66023		47101	61559		36166	73592		35881	74601
21st Congressional District	6171	4612	74.74		1565	2629		2080	2181		1561	2768		1533	2803
22nd Congressional District	116300	87416	75.16		30344	49523		35407	46559		27137	55552		27003	56261
23rd Congressional District	31532	24078	76.36		8185	13871		9614	12819		7468	15272		7345	15537
8th State Senate District	2430	2143	88.19		836	1142		604	1385		629	1390		747	1286
14th State Senate District	57822	41699	72.12		14684	23457		18479	20496		13763	25646		14084	25510
16th State Senate District	93751	72264	77.08		24574	41424		28018	39678		21774	46556		21050	47805
23rd State Assembly District	3324	2886	86.82		1076	1596		862	1834		839	1880		944	1808
26th State Assembly District	150679	113220	75.14		39018	64427		46239	59725		35327	71712		34937	72793
1st Equalization Board	154003	116106	75.39		40094	66023		47101	61559		36166	73592		35881	74601
1st Supervisorial District	32185	24652	76.59		8564	13924		9724	13331		7574	15702		7534	15954
2nd Supervisorial District	28289	20938	74.01		7066	11993		8576	10959		6573	13241		6305	13514
3rd Supervisorial District	40275	31348	77.83		10905	17720		12244	17183		9540	20066		9422	20469
4th Supervisorial District	25874	18613	71.94		6543	10591		7929	9561		5959	11703		6311	11452
5th Supervisorial District	27380	20555	75.07		7016	11795		8628	10525		6520	12880		6309	13212
Tulare County	154003	116106	75.39		40094	66023		47101	61559		36166	73592		35881	74601
City of Dinuba	6649	4553	68.48		1760	2405		2125	2150		1610	2702		1835	2518
City of Exeter	4161	3366	80.89		1067	2024		1267	1897		1041	2166		875	2351
City of Farmersville	2733	1705	62.39		653	891		868	716		603	995		639	968
City of Lindsay	2693	1934	71.82		821	948		1001	824		734	1104		876	958
City of Porterville	17619	12754	72.39		4577	7007		5688	6160		4250	7742		4256	7825
City of Tulare	21600	15938	73.79		5566	8971		6574	8339		5021	10065		4852	10252
City of Visalia	56067	43003	76.70		15269	23941		17028	23279		13282	27275		13071	27918
City of Woodlake	1936	1317	68.03		582	609		638	585		569	665		564	664
Unincorporated	40545	31536	77.78		9799	19227		11912	17609		9056	20878		8913	21147

	CALIFORNIA														
	Registration	Ballots Cast	Turnout (%)		PROPOSITION 63 YES	NO		PROPOSITION 64 YES	NO		PROPOSITION 65 YES	NO		PROPOSITION 66 YES	NO
102004 EXETER MEM 1	724	390	53.87		125	243		176	198		112	249		199	156
102004 - Vote by Mail	724	294	40.61		92	191		128	158		96	184		141	130
102004 - All-Mail Precincts	724	0	0.00		0	0		0	0		0	0		0	0
102022 EXETER MEM 2	308	125	40.58		43	73		44	72		37	76		51	60
102022 - Vote by Mail	308	101	32.79		37	60		46	49		38	61		48	47
102022 - All-Mail Precincts	308	0	0.00		0	0		0	0		0	0		0	0
102801 MB EXETER	2797	232	8.29		75	137		104	114		76	140		121	90
102801 - Vote by Mail	2797	1	0.04		1	0		0	1		1	0		1	0
102801 - All-Mail Precincts	2797	1973	70.54		612	1309		832	1093		690	1218		1071	790
102802 MB EXETER	332	16	4.82		5	11		9	7		5	11		6	8
102802 - Vote by Mail	332	0	0.00		0	0		0	0		0	0		0	0
102802 - All-Mail Precincts	332	234	70.48		70	158		138	94		79	144		123	91
102803 MB EXETER	0	0	0.00		0	0		0	0		0	0		0	0
102803 - Vote by Mail	0	0	0.00		0	0		0	0		0	0		0	0
102803 - All-Mail Precincts	0	0	0.00		0	0		0	0		0	0		0	0
103003 LINDSAY MEM	715	434	60.70		227	173		208	201		158	242		198	191
103003 - Vote by Mail	715	251	35.10		153	89		118	126		85	151		116	113
103003 - All-Mail Precincts	715	0	0.00		0	0		0	0		0	0		0	0
103801 MB LINDSAY	1978	117	5.92		72	39		58	52		49	62		56	51
103801 - Vote by Mail	1978	2	0.10		2	0		0	2		1	1		0	2
103801 - All-Mail Precincts	1978	1130	57.13		675	422		554	551		425	664		513	556
106002 SIERRA BAPTIST 2	1930	781	40.47		295	452		332	416		268	463		379	327
106002 - Vote by Mail	1930	777	40.26		272	471		345	405		267	463		420	301
106002 - All-Mail Precincts	1930	0	0.00		0	0		0	0		0	0		0	0
106003 CAL FIRE 1	1707	625	36.61		202	386		263	330		219	352		329	239
106003 - Vote by Mail	1707	662	38.78		245	397		291	357		244	394		334	290
106003 - All-Mail Precincts	1707	3	0.18		0	3		2	1		0	3		3	0
106004 SIERRA BAPTIST 1	2504	865	34.54		356	462		404	427		328	474		445	349
106004 - Vote by Mail	2504	1015	40.54		359	628		458	529		382	602		585	375
106004 - All-Mail Precincts	2504	3	0.12		0	3		2	1		1	2		1	2
106007 CAL FIRE 2	1320	548	41.52		142	373		187	333		176	326		276	213
106007 - Vote by Mail	1320	601	45.53		202	377		234	353		233	339		312	245
106007 - All-Mail Precincts	1320	4	0.30		1	3		1	3		0	3		4	0
106801 MB VISALIA	212	8	3.77		2	6		2	6		4	4		4	4
106801 - Vote by Mail	212	1	0.47		0	1		0	1		0	1		1	0
106801 - All-Mail Precincts	212	162	76.42		42	114		57	102		42	112		97	58
106802 MB VISALIA	433	41	9.47		20	20		22	17		16	23		21	18
106802 - Vote by Mail	433	0	0.00		0	0		0	0		0	0		0	0
106802 - All-Mail Precincts	433	288	66.51		114	164		130	152		101	175		150	123
106803 MB VISALIA	421	26	6.18		12	14		16	10		13	11		13	10
106803 - Vote by Mail	421	0	0.00		0	0		0	0		0	0		0	0
106803 - All-Mail Precincts	421	275	65.32		111	157		145	123		102	162		128	135
106804 MB VISALIA	153	18	11.76		8	8		9	8		9	8		9	8
106804 - Vote by Mail	153	0	0.00		0	0		0	0		0	0		0	0
106804 - All-Mail Precincts	153	61	39.87		38	18		35	22		27	30		32	22
106901 GRACE COMMUNITY 1	2193	823	37.53		333	448		407	394		337	430		407	341
106901 - Vote by Mail	2193	790	36.02		324	431		391	379		317	427		414	305
106901 - All-Mail Precincts	2193	2	0.09		1	1		0	2		0	2		2	0
106907 GRACE COMMUNITY 2	2117	688	32.50		263	386		324	337		243	397		321	309
106907 - Vote by Mail	2117	760	35.90		323	411		371	372		314	407		381	319
106907 - All-Mail Precincts	2117	1	0.05		1	0		0	1		0	1		0	1
108005 FARMERSVILLE CI HAL	2072	687	33.16		383	261		350	312		259	378		298	312
108005 - Vote by Mail	2072	628	30.31		351	247		284	325		260	337		292	296
108005 - All-Mail Precincts	2072	0	0.00		0	0		0	0		0	0		0	0
108801 MB FARMERSVILLE	661	37	5.60		21	15		18	19		18	17		13	20
108801 - Vote by Mail	661	0	0.00		0	0		0	0		0	0		0	0
108801 - All-Mail Precincts	661	353	53.40		186	149		195	142		168	160		170	140
108802 MB FARMERSVILLE	0	0	0.00		0	0		0	0		0	0		0	0
108802 - Vote by Mail	0	0	0.00		0	0		0	0		0	0		0	0
108802 - All-Mail Precincts	0	0	0.00		0	0		0	0		0	0		0	0
199307 THREE RIVERS MEM 2	317	150	47.32		59	85		90	54		54	87		72	60

	CALIFORNIA														
	Registration	Ballots Cast	Turnout (%)		PROPOSITION 63 YES	NO		PROPOSITION 64 YES	NO		PROPOSITION 65 YES	NO		PROPOSITION 66 YES	NO
199307 - Vote by Mail	317	143	45.11		69	71		85	52		51	85		62	71
199307 - All-Mail Precincts	317	0	0.00		0	0		0	0		0	0		0	0
199320 THREE RIVERS MEM 1	937	330	35.22		125	178		170	140		112	181		125	156
199320 - Vote by Mail	937	503	53.68		217	275		262	231		168	313		234	230
199320 - All-Mail Precincts	937	1	0.11		0	0		1	0		0	0		0	0
199801 MB LINDSAY	70	4	5.71		0	4		2	2		0	4		2	2
199801 - Vote by Mail	70	0	0.00		0	0		0	0		0	0		0	0
199801 - All-Mail Precincts	70	59	84.29		11	44		17	38		18	37		29	25
199802 MB LINDSAY	944	76	8.05		20	49		29	43		27	42		38	25
199802 - Vote by Mail	944	0	0.00		0	0		0	0		0	0		0	0
199802 - All-Mail Precincts	944	735	77.86		139	569		257	463		235	464		388	295
199803 MB EXETER	93	9	9.68		5	3		4	4		3	6		2	4
199803 - Vote by Mail	93	0	0.00		0	0		0	0		0	0		0	0
199803 - All-Mail Precincts	93	68	73.12		12	55		17	50		15	51		36	28
199804 MB FARMERSVILLE	210	17	8.10		3	14		9	8		4	13		10	7
199804 - Vote by Mail	210	0	0.00		0	0		0	0		0	0		0	0
199804 - All-Mail Precincts	210	143	68.10		33	109		47	96		41	98		75	61
199805 MB FARMERSVILLE	682	66	9.68		21	43		25	40		21	43		35	29
199805 - Vote by Mail	682	0	0.00		0	0		0	0		0	0		0	0
199805 - All-Mail Precincts	682	503	73.75		90	392		167	319		149	330		247	222
199806 MB LINDSAY	934	67	7.17		32	31		31	33		23	38		30	30
199806 - Vote by Mail	934	0	0.00		0	0		0	0		0	0		0	0
199806 - All-Mail Precincts	934	624	66.81		274	324		253	351		233	361		286	290
199807 MB SUNDALE	27	2	7.41		0	2		0	2		0	2		1	1
199807 - Vote by Mail	27	0	0.00		0	0		0	0		0	0		0	0
199807 - All-Mail Precincts	27	24	88.89		2	22		4	20		5	18		8	13
199808 MB TULARE	26	0	0.00		0	0		0	0		0	0		0	0
199808 - Vote by Mail	26	0	0.00		0	0		0	0		0	0		0	0
199808 - All-Mail Precincts	26	23	88.46		2	21		8	15		4	17		17	4
199809 MB STRATHMORE	248	16	6.45		8	8		9	7		8	8		8	8
199809 - Vote by Mail	248	0	0.00		0	0		0	0		0	0		0	0
199809 - All-Mail Precincts	248	139	56.05		50	84		51	84		49	86		79	56
199810 MB TULARE	0	1	0.00		0	1		0	1		0	1		0	1
199810 - Vote by Mail	0	0	0.00		0	0		0	0		0	0		0	0
199810 - All-Mail Precincts	0	0	0.00		0	0		0	0		0	0		0	0
199811 MB STRATHMORE	106	7	6.60		2	4		1	5		3	2		3	2
199811 - Vote by Mail	106	0	0.00		0	0		0	0		0	0		0	0
199811 - All-Mail Precincts	106	83	78.30		13	67		21	61		18	62		42	35
199812 MB WOODVILLE	283	46	16.25		29	15		13	31		18	25		23	20
199812 - Vote by Mail	283	1	0.35		0	1		1	0		0	1		1	0
199812 - All-Mail Precincts	283	165	58.30		86	71		72	86		62	93		65	84
199813 MB WOODVILLE	0	0	0.00		0	0		0	0		0	0		0	0
199813 - Vote by Mail	0	0	0.00		0	0		0	0		0	0		0	0
199813 - All-Mail Precincts	0	0	0.00		0	0		0	0		0	0		0	0
199814 MB VISALIA	0	0	0.00		0	0		0	0		0	0		0	0
199814 - Vote by Mail	0	0	0.00		0	0		0	0		0	0		0	0
199814 - All-Mail Precincts	0	0	0.00		0	0		0	0		0	0		0	0
199815 MB WOODVILLE	0	0	0.00		0	0		0	0		0	0		0	0
199815 - Vote by Mail	0	0	0.00		0	0		0	0		0	0		0	0
199815 - All-Mail Precincts	0	0	0.00		0	0		0	0		0	0		0	0
199816 MB FARMERSVILLE	6	0	0.00		0	0		0	0		0	0		0	0
199816 - Vote by Mail	6	0	0.00		0	0		0	0		0	0		0	0
199816 - All-Mail Precincts	6	3	50.00		0	3		0	3		0	3		1	2
199817 MB VISALIA	466	51	10.94		18	30		25	25		9	38		21	24
199817 - Vote by Mail	466	0	0.00		0	0		0	0		0	0		0	0
199817 - All-Mail Precincts	466	324	69.53		89	225		111	201		97	212		156	145
199818 MB FARMERSVILLE	40	5	12.50		2	3		3	2		3	2		4	1
199818 - Vote by Mail	40	0	0.00		0	0		0	0		0	0		0	0
199818 - All-Mail Precincts	40	27	67.50		6	20		12	13		10	16		16	10
199819 MB FARMERSVILLE	55	6	10.91		1	4		2	3		1	4		2	3
199819 - Vote by Mail	55	0	0.00		0	0		0	0		0	0		0	0



	CALIFORNIA														
	Registration	Ballots Cast	Turnout (%)		PROPOSITION 63 YES	NO		PROPOSITION 64 YES	NO		PROPOSITION 65 YES	NO		PROPOSITION 66 YES	NO
199819 - All-Mail Precincts	55	46	83.64		6	39		11	35		10	35		25	18
199820 MB FARMERSVILLE	0	0	0.00		0	0		0	0		0	0		0	0
199820 - Vote by Mail	0	0	0.00		0	0		0	0		0	0		0	0
199820 - All-Mail Precincts	0	0	0.00		0	0		0	0		0	0		0	0
199821 MB FARMERSVILLE	99	9	9.09		5	4		7	2		4	5		4	5
199821 - Vote by Mail	99	0	0.00		0	0		0	0		0	0		0	0
199821 - All-Mail Precincts	99	71	71.72		36	32		29	38		26	41		39	26
199822 MB YOKOHL VALLEY	46	2	4.35		2	0		2	0		1	0		0	1
199822 - Vote by Mail	46	0	0.00		0	0		0	0		0	0		0	0
199822 - All-Mail Precincts	46	35	76.09		6	29		16	19		7	28		22	13
199823 MB EXETER	4	1	25.00		1	0		1	0		1	0		0	1
199823 - Vote by Mail	4	0	0.00		0	0		0	0		0	0		0	0
199823 - All-Mail Precincts	4	4	100.00		4	0		1	3		1	3		2	2
199824 MB YOKOHL VALLEY	158	15	9.49		8	6		8	6		7	7		7	4
199824 - Vote by Mail	158	0	0.00		0	0		0	0		0	0		0	0
199824 - All-Mail Precincts	158	96	60.76		29	65		35	60		27	67		54	35
199825 MB THREE RIVERS	0	0	0.00		0	0		0	0		0	0		0	0
199825 - Vote by Mail	0	0	0.00		0	0		0	0		0	0		0	0
199825 - All-Mail Precincts	0	0	0.00		0	0		0	0		0	0		0	0
199826 MB LEMON COVE	555	38	6.85		12	25		18	19		22	11		23	12
199826 - Vote by Mail	555	0	0.00		0	0		0	0		0	0		0	0
199826 - All-Mail Precincts	555	426	76.76		100	314		167	245		128	279		243	152
199827 MB LEMON COVE	298	39	13.09		13	23		18	18		14	19		20	13
199827 - Vote by Mail	298	0	0.00		0	0		0	0		0	0		0	0
199827 - All-Mail Precincts	298	224	75.17		92	124		134	84		75	140		94	115
199828 MB THREE RIVERS	413	36	8.72		13	23		20	16		18	18		21	14
199828 - Vote by Mail	413	0	0.00		0	0		0	0		0	0		0	0
199828 - All-Mail Precincts	413	332	80.39		80	245		118	210		112	212		181	132
199829 MB THREE RIVERS	11	2	18.18		1	1		2	0		1	1		1	0
199829 - Vote by Mail	11	0	0.00		0	0		0	0		0	0		0	0
199829 - All-Mail Precincts	11	8	72.73		4	4		6	2		3	5		4	3
199830 MB LINDSAY	358	48	13.41		14	33		17	30		11	33		24	21
199830 - Vote by Mail	358	0	0.00		0	0		0	0		0	0		0	0
199830 - All-Mail Precincts	358	241	67.32		81	155		101	137		84	149		119	101
199831 MB LINDSAY	64	6	9.38		1	4		0	5		2	3		2	3
199831 - Vote by Mail	64	0	0.00		0	0		0	0		0	0		0	0
199831 - All-Mail Precincts	64	46	71.88		11	34		15	30		14	31		17	27
199832 MB EXETER	2	0	0.00		0	0		0	0		0	0		0	0
199832 - Vote by Mail	2	0	0.00		0	0		0	0		0	0		0	0
199832 - All-Mail Precincts	2	2	100.00		0	2		2	0		0	2		2	0
199833 MB WOODLAKE	0	0	0.00		0	0		0	0		0	0		0	0
199833 - Vote by Mail	0	0	0.00		0	0		0	0		0	0		0	0
199833 - All-Mail Precincts	0	0	0.00		0	0		0	0		0	0		0	0
199834 MB WOODLAKE	9	1	11.11		0	1		0	1		0	1		1	0
199834 - Vote by Mail	9	0	0.00		0	0		0	0		0	0		0	0
199834 - All-Mail Precincts	9	7	77.78		1	6		2	5		2	5		4	2
199835 MB EXETER	167	27	16.17		7	17		9	16		11	13		16	6
199835 - Vote by Mail	167	0	0.00		0	0		0	0		0	0		0	0
199835 - All-Mail Precincts	167	121	72.46		25	91		35	83		30	84		68	48
199836 MB YOKOHL VALLEY	0	0	0.00		0	0		0	0		0	0		0	0
199836 - Vote by Mail	0	0	0.00		0	0		0	0		0	0		0	0
199836 - All-Mail Precincts	0	0	0.00		0	0		0	0		0	0		0	0
199837 MB STRATHMORE	1197	124	10.36		49	69		49	68		43	70		69	45
199837 - Vote by Mail	1197	0	0.00		0	0		0	0		0	0		0	0
199837 - All-Mail Precincts	1197	780	65.16		293	461		332	432		266	470		388	330
199838 MB LINDSAY	22	2	9.09		0	1		1	0		1	0		1	0
199838 - Vote by Mail	22	0	0.00		0	0		0	0		0	0		0	0
199838 - All-Mail Precincts	22	16	72.73		5	10		7	8		0	12		9	6
199839 MB STRATHMORE	343	25	7.29		9	16		7	17		10	14		13	11
199839 - Vote by Mail	343	0	0.00		0	0		0	0		0	0		0	0
199839 - All-Mail Precincts	343	247	72.01		76	164		94	145		73	161		136	96

## TUL\_20161108\_E

	CALIFORNIA														
	Registration	Ballots Cast	Turnout (%)		PROPOSITION 63 YES	NO		PROPOSITION 64 YES	NO		PROPOSITION 65 YES	NO		PROPOSITION 66 YES	NO
199840 MB LINDSAY	5	1	20.00		0	1		0	1		1	0		0	0
199840 - Vote by Mail	5	0	0.00		0	0		0	0		0	0		0	0
199840 - All-Mail Precincts	5	4	80.00		0	4		2	2		2	2		3	1
199841 MB LINDSAY	109	19	17.43		11	8		8	11		7	11		9	10
199841 - Vote by Mail	109	0	0.00		0	0		0	0		0	0		0	0
199841 - All-Mail Precincts	109	64	58.72		20	43		32	32		21	40		28	32
199842 MB WOODVILLE	69	12	17.39		3	6		3	7		4	6		5	5
199842 - Vote by Mail	69	0	0.00		0	0		0	0		0	0		0	0
199842 - All-Mail Precincts	69	33	47.83		23	9		10	23		10	21		15	14
199843 MB PORTERVILLE	6	1	16.67		0	1		0	1		1	0		1	0
199843 - Vote by Mail	6	0	0.00		0	0		0	0		0	0		0	0
199843 - All-Mail Precincts	6	5	83.33		1	4		1	4		2	3		3	0
199844 MB STRATHMORE	157	16	10.19		7	9		6	10		8	8		12	4
199844 - Vote by Mail	157	0	0.00		0	0		0	0		0	0		0	0
199844 - All-Mail Precincts	157	111	70.70		31	77		34	77		35	70		57	46
199845 MB STRATHMORE	12	1	8.33		0	1		1	0		1	0		1	0
199845 - Vote by Mail	12	0	0.00		0	0		0	0		0	0		0	0
199845 - All-Mail Precincts	12	8	66.67		2	4		3	3		0	6		1	5
199846 MB PORTERVILLE	0	0	0.00		0	0		0	0		0	0		0	0
199846 - Vote by Mail	0	0	0.00		0	0		0	0		0	0		0	0
199846 - All-Mail Precincts	0	0	0.00		0	0		0	0		0	0		0	0
199847 MB PORTERVILLE	53	0	0.00		0	0		0	0		0	0		0	0
199847 - Vote by Mail	53	0	0.00		0	0		0	0		0	0		0	0
199847 - All-Mail Precincts	53	39	73.58		13	25		20	19		19	18		27	11
199848 MB STRATHMORE	5	0	0.00		0	0		0	0		0	0		0	0
199848 - Vote by Mail	5	0	0.00		0	0		0	0		0	0		0	0
199848 - All-Mail Precincts	5	5	100.00		1	4		3	2		2	3		1	4
199849 MB STRATHMORE	2	2	100.00		1	1		2	0		1	1		2	0
199849 - Vote by Mail	2	0	0.00		0	0		0	0		0	0		0	0
199849 - All-Mail Precincts	2	0	0.00		0	0		0	0		0	0		0	0
199850 MB WOODVILLE	0	0	0.00		0	0		0	0		0	0		0	0
199850 - Vote by Mail	0	0	0.00		0	0		0	0		0	0		0	0
199850 - All-Mail Precincts	0	0	0.00		0	0		0	0		0	0		0	0
205105 MISSIONARY BAPTIST	1347	523	38.83		244	234		270	219		167	307		222	238
205105 - Vote by Mail	1347	386	28.66		182	193		200	176		155	219		184	175
205105 - All-Mail Precincts	1347	4	0.30		0	4		0	4		2	2		2	2
205106 TULARE CHURCH OF C	1038	341	32.85		181	139		165	155		118	198		132	180
205106 - Vote by Mail	1038	308	29.67		199	100		164	135		128	168		143	143
205106 - All-Mail Precincts	1038	0	0.00		0	0		0	0		0	0		0	0
205201 CHURCH OF CHRIST 1	1955	697	35.65		341	313		370	284		228	411		287	328
205201 - Vote by Mail	1955	601	30.74		322	263		309	280		253	328		297	278
205201 - All-Mail Precincts	1955	11	0.56		9	2		3	8		2	8		2	8
205302 WAYSIDE NAZ 1	338	143	42.31		61	72		56	81		45	87		54	75
205302 - Vote by Mail	338	119	35.21		52	60		53	59		43	65		49	55
205302 - All-Mail Precincts	338	0	0.00		0	0		0	0		0	0		0	0
205304 WAYSIDE NAZ 2	1571	553	35.20		198	327		254	284		192	331		260	242
205304 - Vote by Mail	1571	603	38.38		230	349		265	321		225	351		318	242
205304 - All-Mail Precincts	1571	7	0.45		2	5		3	4		2	3		3	4
205308 TULARE CO AG	1165	401	34.42		215	157		191	188		152	220		148	222
205308 - Vote by Mail	1165	369	31.67		185	167		201	161		155	198		156	181
205308 - All-Mail Precincts	1165	4	0.34		1	3		2	2		1	3		4	0
205401 CHURCH OF CHRIST 2	1583	640	40.43		218	368		261	339		223	348		298	261
205401 - Vote by Mail	1583	597	37.71		211	357		253	324		199	357		288	260
205401 - All-Mail Precincts	1583	8	0.51		5	3		2	6		2	5		3	4
205406 TULARE COMM CHURCH	1337	493	36.87		162	294		159	307		155	294		230	207
205406 - Vote by Mail	1337	596	44.58		201	379		214	370		227	341		307	247
205406 - All-Mail Precincts	1337	4	0.30		2	1		1	3		1	3		2	0
205418 PROSPERITY BAPTIST	291	126	43.30		41	79		55	66		34	83		64	52
205418 - Vote by Mail	291	134	46.05		37	93		56	77		42	87		80	45
205418 - All-Mail Precincts	291	3	1.03		0	3		2	1		3	0		3	0
205501 PROSPERITY BAPTIST	1903	637	33.47		211	389		209	395		214	372		308	278

	CALIFORNIA														
	Registration	Ballots Cast	Turnout (%)		PROPOSITION 63 YES	NO		PROPOSITION 64 YES	NO		PROPOSITION 65 YES	NO		PROPOSITION 66 YES	NO
205501 - Vote by Mail	1903	862	45.30		259	582		312	535		327	498		444	367
205501 - All-Mail Precincts	1903	23	1.21		11	11		3	20		10	13		20	3
205502 TULARE MEM 1	1663	616	37.04		201	383		256	330		175	397		274	284
205502 - Vote by Mail	1663	655	39.39		223	415		282	358		230	395		322	285
205502 - All-Mail Precincts	1663	8	0.48		2	6		2	6		1	7		3	4
205507 TULARE MEM 2	1570	640	40.76		210	392		248	363		206	392		291	291
205507 - Vote by Mail	1570	668	42.55		245	395		280	369		244	390		369	256
205507 - All-Mail Precincts	1570	3	0.19		0	3		0	3		0	3		3	0
205515 WAYSIDE NAZ 3	481	205	42.62		85	111		79	120		63	130		103	87
205515 - Vote by Mail	481	186	38.67		72	108		88	93		73	102		94	81
205515 - All-Mail Precincts	481	1	0.21		0	1		1	0		1	0		1	0
205801 MB TULARE	576	53	9.20		35	16		31	21		25	25		24	25
205801 - Vote by Mail	576	0	0.00		0	0		0	0		0	0		0	0
205801 - All-Mail Precincts	576	351	60.94		178	164		195	147		125	207		163	162
205802 MB TULARE	192	22	11.46		15	7		13	9		8	12		14	7
205802 - Vote by Mail	192	0	0.00		0	0		0	0		0	0		0	0
205802 - All-Mail Precincts	192	102	53.13		53	45		62	36		42	56		41	47
205803 MB TULARE	64	6	9.38		2	3		2	3		1	4		3	2
205803 - Vote by Mail	64	0	0.00		0	0		0	0		0	0		0	0
205803 - All-Mail Precincts	64	23	35.94		13	10		6	17		8	15		12	10
205804 MB TULARE	1246	139	11.16		63	63		69	60		55	69		67	57
205804 - Vote by Mail	1246	0	0.00		0	0		0	0		0	0		0	0
205804 - All-Mail Precincts	1246	768	61.64		344	387		342	396		281	453		372	335
205805 MB TULARE	514	37	7.20		14	18		16	19		19	16		19	12
205805 - Vote by Mail	514	0	0.00		0	0		0	0		0	0		0	0
205805 - All-Mail Precincts	514	379	73.74		126	234		160	203		130	231		184	163
205806 MB TULARE	1098	111	10.11		61	47		62	47		43	66		52	54
205806 - Vote by Mail	1098	0	0.00		0	0		0	0		0	0		0	0
205806 - All-Mail Precincts	1098	589	53.64		259	299		290	272		216	333		264	272
205807 MB TULARE	157	11	7.01		8	3		7	4		6	5		5	6
205807 - Vote by Mail	157	0	0.00		0	0		0	0		0	0		0	0
205807 - All-Mail Precincts	157	94	59.87		42	48		59	33		38	53		49	40
205808 MB TULARE	257	25	9.73		10	14		16	9		9	15		12	10
205808 - Vote by Mail	257	0	0.00		0	0		0	0		0	0		0	0
205808 - All-Mail Precincts	257	157	61.09		57	94		55	98		50	99		75	68
205809 MB TULARE	167	17	10.18		9	7		12	4		6	10		8	8
205809 - Vote by Mail	167	0	0.00		0	0		0	0		0	0		0	0
205809 - All-Mail Precincts	167	94	56.29		44	46		42	51		33	57		45	44
205810 MB TULARE	478	62	12.97		38	20		30	28		25	33		32	24
205810 - Vote by Mail	478	0	0.00		0	0		0	0		0	0		0	0
205810 - All-Mail Precincts	478	240	50.21		116	116		141	93		82	147		121	110
205811 MB TULARE	593	52	8.77		12	37		18	33		20	30		27	21
205811 - Vote by Mail	593	0	0.00		0	0		0	0		0	0		0	0
205811 - All-Mail Precincts	593	422	71.16		145	257		177	230		140	260		241	152
205812 MB TULARE	16	0	0.00		0	0		0	0		0	0		0	0
205812 - Vote by Mail	16	0	0.00		0	0		0	0		0	0		0	0
205812 - All-Mail Precincts	16	9	56.25		3	6		1	8		5	4		6	3
299701 TIPTON MEM	439	204	46.47		86	97		90	97		74	107		87	95
299701 - Vote by Mail	439	158	35.99		88	66		69	84		67	83		72	74
299701 - All-Mail Precincts	439	2	0.46		1	1		2	0		1	1		1	1
299748 EARLIMART MEM	912	438	48.03		267	134		195	210		153	241		172	220
299748 - Vote by Mail	912	244	26.75		158	71		103	132		107	118		106	116
299748 - All-Mail Precincts	912	1	0.11		1	0		1	0		0	1		0	1
299801 MB TULARE	444	39	8.78		9	28		11	28		10	29		16	23
299801 - Vote by Mail	444	1	0.23		0	1		0	1		0	1		1	0
299801 - All-Mail Precincts	444	326	73.42		74	249		108	216		90	227		184	123
299802 MB TULARE	1408	102	7.24		44	55		41	60		36	61		48	44
299802 - Vote by Mail	1408	1	0.07		0	1		0	1		0	1		0	1
299802 - All-Mail Precincts	1408	979	69.53		287	644		348	597		291	628		482	431
299803 MB TULARE	3	0	0.00		0	0		0	0		0	0		0	0
299803 - Vote by Mail	3	0	0.00		0	0		0	0		0	0		0	0

	CALIFORNIA														
	Registration	Ballots Cast	Turnout (%)		PROPOSITION 63 YES	NO		PROPOSITION 64 YES	NO		PROPOSITION 65 YES	NO		PROPOSITION 66 YES	NO
299803 - All-Mail Precincts	3	2	66.67		1	1		0	2		2	0		1	1
299804 MB TULARE	831	73	8.78		29	40		32	38		23	44		45	21
299804 - Vote by Mail	831	0	0.00		0	0		0	0		0	0		0	0
299804 - All-Mail Precincts	831	577	69.43		133	419		185	365		184	361		322	214
299805 MB TULARE	1190	107	8.99		55	45		44	56		30	67		48	47
299805 - Vote by Mail	1190	1	0.08		1	0		0	1		1	0		1	0
299805 - All-Mail Precincts	1190	714	60.00		270	411		248	439		285	382		346	299
299806 MB WAUKENA	244	20	8.20		5	13		11	8		5	14		9	10
299806 - Vote by Mail	244	0	0.00		0	0		0	0		0	0		0	0
299806 - All-Mail Precincts	244	171	70.08		43	122		64	99		41	112		90	70
299807 MB TULARE	17	2	11.76		1	1		1	1		0	2		2	0
299807 - Vote by Mail	17	0	0.00		0	0		0	0		0	0		0	0
299807 - All-Mail Precincts	17	12	70.59		1	9		2	9		2	9		7	3
299808 MB WOODVILLE	10	1	10.00		0	1		0	1		1	0		1	0
299808 - Vote by Mail	10	0	0.00		0	0		0	0		0	0		0	0
299808 - All-Mail Precincts	10	8	80.00		1	7		1	7		4	4		6	2
299809 MB DUCOR	33	1	3.03		1	0		1	0		1	0		0	1
299809 - Vote by Mail	33	0	0.00		0	0		0	0		0	0		0	0
299809 - All-Mail Precincts	33	21	63.64		10	11		9	12		11	10		7	14
299810 MB DUCOR	155	8	5.16		1	7		3	5		1	7		5	3
299810 - Vote by Mail	155	0	0.00		0	0		0	0		0	0		0	0
299810 - All-Mail Precincts	155	111	71.61		14	92		33	73		24	81		53	45
299811 MB POPLAR	0	0	0.00		0	0		0	0		0	0		0	0
299811 - Vote by Mail	0	0	0.00		0	0		0	0		0	0		0	0
299811 - All-Mail Precincts	0	0	0.00		0	0		0	0		0	0		0	0
299812 MB EARLIMART	54	5	9.26		2	3		1	4		2	3		4	1
299812 - Vote by Mail	54	0	0.00		0	0		0	0		0	0		0	0
299812 - All-Mail Precincts	54	29	53.70		9	20		12	17		16	12		21	6
299813 MB EARLIMART	531	50	9.42		22	28		16	32		21	26		21	25
299813 - Vote by Mail	531	0	0.00		0	0		0	0		0	0		0	0
299813 - All-Mail Precincts	531	302	56.87		152	142		124	171		120	168		142	139
299814 MB POPLAR	2	0	0.00		0	0		0	0		0	0		0	0
299814 - Vote by Mail	2	0	0.00		0	0		0	0		0	0		0	0
299814 - All-Mail Precincts	2	1	50.00		1	0		1	0		0	1		0	1
299815 MB ALPAUGH	0	0	0.00		0	0		0	0		0	0		0	0
299815 - Vote by Mail	0	0	0.00		0	0		0	0		0	0		0	0
299815 - All-Mail Precincts	0	0	0.00		0	0		0	0		0	0		0	0
299816 MB EARLIMART	12	0	0.00		0	0		0	0		0	0		0	0
299816 - Vote by Mail	12	0	0.00		0	0		0	0		0	0		0	0
299816 - All-Mail Precincts	12	2	16.67		2	0		1	1		1	1		1	1
299817 MB ALLENSWORTH	68	8	11.76		5	3		6	2		5	3		4	4
299817 - Vote by Mail	68	0	0.00		0	0		0	0		0	0		0	0
299817 - All-Mail Precincts	68	31	45.59		21	9		20	11		13	17		14	16
299818 MB ALPAUGH	0	0	0.00		0	0		0	0		0	0		0	0
299818 - Vote by Mail	0	0	0.00		0	0		0	0		0	0		0	0
299818 - All-Mail Precincts	0	0	0.00		0	0		0	0		0	0		0	0
299819 MB CORCORAN	61	6	9.84		2	4		4	2		1	5		2	4
299819 - Vote by Mail	61	0	0.00		0	0		0	0		0	0		0	0
299819 - All-Mail Precincts	61	46	75.41		4	39		7	37		13	31		33	10
299820 MB TIPTON	53	3	5.66		1	1		1	1		0	2		2	0
299820 - Vote by Mail	53	0	0.00		0	0		0	0		0	0		0	0
299820 - All-Mail Precincts	53	44	83.02		9	33		5	35		8	32		13	27
299821 MB ALPAUGH	1	0	0.00		0	0		0	0		0	0		0	0
299821 - Vote by Mail	1	0	0.00		0	0		0	0		0	0		0	0
299821 - All-Mail Precincts	1	1	100.00		1	0		1	0		1	0		0	1
299822 MB ALPAUGH	220	20	9.09		5	12		8	10		6	11		14	3
299822 - Vote by Mail	220	0	0.00		0	0		0	0		0	0		0	0
299822 - All-Mail Precincts	220	127	57.73		38	76		51	70		34	79		50	56
299823 MB ALPAUGH	0	0	0.00		0	0		0	0		0	0		0	0
299823 - Vote by Mail	0	0	0.00		0	0		0	0		0	0		0	0
299823 - All-Mail Precincts	0	0	0.00		0	0		0	0		0	0		0	0

	CALIFORNIA														
	Registration	Ballots Cast	Turnout (%)		PROPOSITION 63 YES	NO		PROPOSITION 64 YES	NO		PROPOSITION 65 YES	NO		PROPOSITION 66 YES	NO
299824 MB CORCORAN	1	0	0.00		0	0		0	0		0	0		0	0
299824 - Vote by Mail	1	0	0.00		0	0		0	0		0	0		0	0
299824 - All-Mail Precincts	1	1	100.00		1	0		0	1		1	0		0	1
299825 MB CORCORAN	0	0	0.00		0	0		0	0		0	0		0	0
299825 - Vote by Mail	0	0	0.00		0	0		0	0		0	0		0	0
299825 - All-Mail Precincts	0	0	0.00		0	0		0	0		0	0		0	0
306001 VISALIA COMM CHURCH	2125	717	33.74		286	396		340	349		234	443		390	267
306001 - Vote by Mail	2125	939	44.19		375	529		405	498		368	527		543	324
306001 - All-Mail Precincts	2125	7	0.33		2	4		2	4		1	5		7	0
306003 VISALIA NAZ 1	1153	420	36.43		174	223		187	216		156	243		194	191
306003 - Vote by Mail	1153	526	45.62		197	313		236	275		203	297		289	200
306003 - All-Mail Precincts	1153	0	0.00		0	0		0	0		0	0		0	0
306008 VISALIA CONV CTR	1298	468	36.06		215	233		249	204		184	255		227	210
306008 - Vote by Mail	1298	450	34.67		207	225		224	217		166	261		219	196
306008 - All-Mail Precincts	1298	1	0.08		0	1		0	1		0	1		1	0
306009 SEVENTH DAY ADVENTIST	2043	754	36.91		302	423		348	384		267	454		351	346
306009 - Vote by Mail	2043	829	40.58		330	466		380	428		302	486		425	354
306009 - All-Mail Precincts	2043	2	0.10		0	1		1	1		1	0		1	0
306013 GATEWAY CHURCH VICTORY	1403	542	38.63		200	315		244	275		183	317		281	209
306013 - Vote by Mail	1403	587	41.84		208	364		233	345		237	331		333	225
306013 - All-Mail Precincts	1403	5	0.36		1	4		2	3		0	3		3	2
306014 VISALIA COMM CHURCH	1750	678	38.74		214	421		292	355		223	391		321	285
306014 - Vote by Mail	1750	705	40.29		271	413		303	385		278	403		401	267
306014 - All-Mail Precincts	1750	6	0.34		2	4		3	3		3	3		3	3
306017 CHRIST LUTHERAN 1	1575	581	36.89		203	323		247	299		205	320		274	241
306017 - Vote by Mail	1575	550	34.92		242	281		263	273		196	331		278	237
306017 - All-Mail Precincts	1575	2	0.13		0	2		1	1		0	2		2	0
306019 CHRIST LUTHERAN 2	1679	543	32.34		211	305		258	263		185	312		262	231
306019 - Vote by Mail	1679	711	42.35		304	375		284	406		249	417		359	281
306019 - All-Mail Precincts	1679	7	0.42		4	3		4	3		0	7		5	2
306021 FIRST ASSEMBLY 1	1832	692	37.77		253	415		289	384		249	411		354	287
306021 - Vote by Mail	1832	843	46.02		336	478		343	474		316	491		453	327
306021 - All-Mail Precincts	1832	2	0.11		0	2		1	1		2	0		1	1
306029 THE ROAD	1391	497	35.73		172	302		241	245		173	294		243	220
306029 - Vote by Mail	1391	552	39.68		200	335		239	304		218	311		300	218
306029 - All-Mail Precincts	1391	3	0.22		1	2		2	1		2	1		2	1
306036 VISALIA NAZ 2	1817	620	34.12		253	334		285	310		228	348		304	262
306036 - Vote by Mail	1817	720	39.63		293	396		318	381		294	392		403	273
306036 - All-Mail Precincts	1817	7	0.39		4	3		5	2		3	4		7	0
306037 HEART OF THE VALLEY	751	317	42.21		109	198		139	168		96	209		159	136
306037 - Vote by Mail	751	292	38.88		110	172		134	151		107	173		163	109
306037 - All-Mail Precincts	751	1	0.13		1	0		1	0		1	0		1	0
306040 SEQUOIA BAPTIST	1434	518	36.12		190	313		214	295		200	292		262	226
306040 - Vote by Mail	1434	611	42.61		249	333		274	310		226	344		327	238
306040 - All-Mail Precincts	1434	4	0.28		1	2		2	1		1	2		1	1
306043 FIRST ASSEMBLY 2	1178	438	37.18		130	295		146	279		140	278		237	168
306043 - Vote by Mail	1178	600	50.93		177	395		214	367		199	367		323	235
306043 - All-Mail Precincts	1178	0	0.00		0	0		0	0		0	0		0	0
306801 MB VISALIA	144	15	10.42		7	8		9	6		5	9		9	5
306801 - Vote by Mail	144	0	0.00		0	0		0	0		0	0		0	0
306801 - All-Mail Precincts	144	78	54.17		40	38		52	25		29	47		42	32
306802 MB VISALIA	476	46	9.66		17	26		10	34		13	31		29	13
306802 - Vote by Mail	476	0	0.00		0	0		0	0		0	0		0	0
306802 - All-Mail Precincts	476	381	80.04		136	223		121	235		126	232		215	124
306803 MB VISALIA	682	86	12.61		39	37		44	35		28	47		44	28
306803 - Vote by Mail	682	0	0.00		0	0		0	0		0	0		0	0
306803 - All-Mail Precincts	682	408	59.82		181	219		223	177		161	228		218	164
306804 MB VISALIA	885	86	9.72		32	48		47	36		32	47		41	36
306804 - Vote by Mail	885	1	0.11		1	0		0	1		1	0		1	0
306804 - All-Mail Precincts	885	557	62.94		218	321		268	276		219	321		327	202
306805 MB VISALIA	23	1	4.35		0	1		0	1		1	0		1	0

	CALIFORNIA														
	Registration	Ballots Cast	Turnout (%)		PROPOSITION 63 YES	NO		PROPOSITION 64 YES	NO		PROPOSITION 65 YES	NO		PROPOSITION 66 YES	NO
306805 - Vote by Mail	23	0	0.00		0	0		0	0		0	0		0	0
306805 - All-Mail Precincts	23	8	34.78		4	4		5	3		4	3		3	4
306806 MB VISALIA	220	22	10.00		11	10		8	13		8	13		10	9
306806 - Vote by Mail	220	1	0.45		0	1		0	1		0	1		1	0
306806 - All-Mail Precincts	220	152	69.09		68	78		66	82		33	111		73	65
306807 MB VISALIA	646	92	14.24		52	34		53	35		43	41		39	40
306807 - Vote by Mail	646	1	0.15		0	1		0	1		0	1		0	1
306807 - All-Mail Precincts	646	399	61.76		205	172		214	167		176	197		186	173
306808 MB VISALIA	802	74	9.23		43	26		35	35		31	36		29	38
306808 - Vote by Mail	802	0	0.00		0	0		0	0		0	0		0	0
306808 - All-Mail Precincts	802	387	48.25		224	143		225	146		173	188		183	178
306910 ST. PAULS PARISH	1303	497	38.14		170	303		197	282		186	273		249	203
306910 - Vote by Mail	1303	567	43.51		231	313		233	321		235	306		310	212
306910 - All-Mail Precincts	1303	1	0.08		0	1		1	0		0	1		0	1
306912 SONS OF ITALY 1	2053	802	39.06		301	458		362	413		290	465		374	360
306912 - Vote by Mail	2053	852	41.50		324	497		365	462		331	475		451	335
306912 - All-Mail Precincts	2053	6	0.29		3	3		4	2		4	2		4	2
306914 FIRST CHRISTIAN VISA	1531	567	37.03		190	345		226	318		222	313		285	228
306914 - Vote by Mail	1531	730	47.68		231	475		293	424		232	459		371	298
306914 - All-Mail Precincts	1531	5	0.33		3	2		1	4		1	4		3	2
306915 ANTHONY COMM CEN	1611	482	29.92		281	167		270	183		196	245		219	216
306915 - Vote by Mail	1611	396	24.58		245	132		231	151		166	205		206	160
306915 - All-Mail Precincts	1611	2	0.12		1	0		0	1		1	0		1	0
306918 MANUEL HERNANDEZ	583	207	35.51		101	86		98	97		86	98		101	81
306918 - Vote by Mail	583	215	36.88		115	91		126	85		101	104		103	98
306918 - All-Mail Precincts	583	1	0.17		0	1		1	0		0	1		1	0
306923 SONS OF ITALY 3	1909	645	33.79		297	329		315	315		245	373		312	287
306923 - Vote by Mail	1909	844	44.21		355	449		383	433		346	451		439	336
306923 - All-Mail Precincts	1909	1	0.05		0	1		0	1		0	1		1	0
306931 WYNDHAM HOTEL	1744	623	35.72		241	362		239	366		240	349		324	246
306931 - Vote by Mail	1744	848	48.62		326	504		341	483		330	485		496	292
306931 - All-Mail Precincts	1744	1	0.06		0	1		0	1		0	1		0	1
306933 SONS OF ITALY 4	2032	713	35.09		273	403		322	370		286	382		387	264
306933 - Vote by Mail	2032	929	45.72		337	578		378	533		392	513		521	350
306933 - All-Mail Precincts	2032	2	0.10		2	0		1	1		0	2		1	1
306955 SONS OF ITALY 2	1581	576	36.43		202	352		228	332		201	350		272	260
306955 - Vote by Mail	1581	740	46.81		260	457		278	445		255	459		403	285
306955 - All-Mail Precincts	1581	4	0.25		0	3		0	3		0	3		0	3
399801 MB VISALIA	3	1	33.33		0	1		0	1		0	1		0	0
399801 - Vote by Mail	3	0	0.00		0	0		0	0		0	0		0	0
399801 - All-Mail Precincts	3	2	66.67		1	1		1	1		2	0		1	1
399802 MB GOSHEN	28	3	10.71		1	2		3	0		1	2		2	1
399802 - Vote by Mail	28	0	0.00		0	0		0	0		0	0		0	0
399802 - All-Mail Precincts	28	22	78.57		3	19		12	10		1	21		8	14
399803 MB VISALIA	504	46	9.13		8	36		24	22		17	28		27	16
399803 - Vote by Mail	504	0	0.00		0	0		0	0		0	0		0	0
399803 - All-Mail Precincts	504	396	78.57		93	286		131	254		143	226		227	145
399804 MB GOSHEN	9	1	11.11		0	0		0	0		0	0		0	0
399804 - Vote by Mail	9	0	0.00		0	0		0	0		0	0		0	0
399804 - All-Mail Precincts	9	6	66.67		0	6		2	4		2	4		2	4
399805 MB VISALIA	30	1	3.33		0	1		0	1		0	1		0	1
399805 - Vote by Mail	30	0	0.00		0	0		0	0		0	0		0	0
399805 - All-Mail Precincts	30	27	90.00		2	25		1	26		6	21		13	12
399806 MB VISALIA	45	2	4.44		0	2		0	2		1	1		1	1
399806 - Vote by Mail	45	0	0.00		0	0		0	0		0	0		0	0
399806 - All-Mail Precincts	45	41	91.11		3	35		8	31		10	28		20	17
399807 MB VISALIA	2	0	0.00		0	0		0	0		0	0		0	0
399807 - Vote by Mail	2	0	0.00		0	0		0	0		0	0		0	0
399807 - All-Mail Precincts	2	2	100.00		0	2		0	2		0	2		0	2
399808 MB GOSHEN	0	0	0.00		0	0		0	0		0	0		0	0
399808 - Vote by Mail	0	0	0.00		0	0		0	0		0	0		0	0

	CALIFORNIA														
	Registration	Ballots Cast	Turnout (%)		PROPOSITION 63 YES	NO		PROPOSITION 64 YES	NO		PROPOSITION 65 YES	NO		PROPOSITION 66 YES	NO
399808 - All-Mail Precincts	0	0	0.00		0	0		0	0		0	0		0	0
401101 DINUBA COMMUNITY	617	242	39.22		125	101		120	109		86	136		96	119
401101 - Vote by Mail	617	229	37.12		128	91		97	122		94	115		106	101
401101 - All-Mail Precincts	617	0	0.00		0	0		0	0		0	0		0	0
401203 DINUBA MEM	1359	530	39.00		280	208		249	245		213	266		229	240
401203 - Vote by Mail	1359	470	34.58		301	151		216	239		202	247		196	242
401203 - All-Mail Precincts	1359	0	0.00		0	0		0	0		0	0		0	0
401306 DINUBA CHRISTIAN	986	392	39.76		181	196		149	233		153	218		158	204
401306 - Vote by Mail	986	346	35.09		175	155		149	188		125	197		163	154
401306 - All-Mail Precincts	986	3	0.30		3	0		3	0		2	1		1	2
401801 MB DINUBA	2151	133	6.18		80	47		56	73		56	68		65	59
401801 - Vote by Mail	2151	0	0.00		0	0		0	0		0	0		0	0
401801 - All-Mail Precincts	2151	1113	51.74		645	427		535	551		454	604		483	556
401802 MB DINUBA	1536	113	7.36		57	51		36	73		49	57		49	56
401802 - Vote by Mail	1536	1	0.07		1	0		1	0		0	1		0	1
401802 - All-Mail Precincts	1536	981	63.87		439	511		375	580		364	569		465	457
406801 MB VISALIA	294	41	13.95		26	12		23	17		14	25		16	21
406801 - Vote by Mail	294	0	0.00		0	0		0	0		0	0		0	0
406801 - All-Mail Precincts	294	163	55.44		88	71		85	76		68	91		72	83
406905 BOY SCOUTS 2	617	187	30.31		84	92		95	84		68	106		78	87
406905 - Vote by Mail	617	208	33.71		90	113		98	104		79	121		112	80
406905 - All-Mail Precincts	617	0	0.00		0	0		0	0		0	0		0	0
406917 MANUEL HERNANDEZ	1547	550	35.55		232	303		251	285		196	325		281	230
406917 - Vote by Mail	1547	646	41.76		248	376		263	367		275	339		373	229
406917 - All-Mail Precincts	1547	0	0.00		0	0		0	0		0	0		0	0
406920 BOY SCOUTS 1	965	287	29.74		168	104		154	120		119	146		123	138
406920 - Vote by Mail	965	294	30.47		172	111		188	97		142	133		137	131
406920 - All-Mail Precincts	965	1	0.10		1	0		0	1		0	1		0	1
407001 WOODLAKE MEM 1	395	133	33.67		67	52		58	61		43	76		43	74
407001 - Vote by Mail	395	121	30.63		75	41		59	58		47	66		43	67
407001 - All-Mail Precincts	395	0	0.00		0	0		0	0		0	0		0	0
407004 WOODLAKE MEM 2	963	406	42.16		221	156		203	180		123	243		151	213
407004 - Vote by Mail	963	292	30.32		159	116		161	119		110	159		120	141
407004 - All-Mail Precincts	963	0	0.00		0	0		0	0		0	0		0	0
407801 MB WOODLAKE	346	26	7.51		14	10		14	11		11	13		11	13
407801 - Vote by Mail	346	0	0.00		0	0		0	0		0	0		0	0
407801 - All-Mail Precincts	346	190	54.91		116	72		89	99		77	108		89	89
407802 MB WOODLAKE	232	18	7.76		8	9		7	10		4	13		7	10
407802 - Vote by Mail	232	0	0.00		0	0		0	0		0	0		0	0
407802 - All-Mail Precincts	232	131	56.47		63	59		60	64		46	76		52	62
499006 GOSHEN CSD	573	237	41.36		131	86		113	114		77	139		84	126
499006 - Vote by Mail	573	133	23.21		77	53		76	55		52	72		61	64
499006 - All-Mail Precincts	573	0	0.00		0	0		0	0		0	0		0	0
499044 KINGS RIVER SCHOOL	305	180	59.02		42	127		49	118		49	116		78	80
499044 - Vote by Mail	305	135	44.26		33	98		61	71		34	95		65	60
499044 - All-Mail Precincts	305	0	0.00		0	0		0	0		0	0		0	0
499102 VALLEY OAK	821	303	36.91		73	217		113	179		98	189		145	132
499102 - Vote by Mail	821	415	50.55		89	313		161	247		155	250		219	176
499102 - All-Mail Precincts	821	0	0.00		0	0		0	0		0	0		0	0
499126 CUTLER SCHOOL	338	134	39.64		82	37		67	55		65	51		58	56
499126 - Vote by Mail	338	115	34.02		70	43		58	55		52	56		47	62
499126 - All-Mail Precincts	338	0	0.00		0	0		0	0		0	0		0	0
499132 OROSI MEM	371	196	52.83		110	66		96	84		77	99		85	90
499132 - Vote by Mail	371	141	38.01		80	55		53	81		58	77		73	60
499132 - All-Mail Precincts	371	0	0.00		0	0		0	0		0	0		0	0
499249 IVANHOE MEM	724	272	37.57		144	115		140	123		102	154		111	142
499249 - Vote by Mail	724	219	30.25		132	81		119	95		93	120		102	107
499249 - All-Mail Precincts	724	1	0.14		1	0		0	1		0	1		0	1
499801 MB MONSON SULTANA	2622	170	6.48		58	103		63	99		52	106		89	65
499801 - Vote by Mail	2622	0	0.00		0	0		0	0		0	0		0	0
499801 - All-Mail Precincts	2622	1690	64.45		488	1143		541	1108		487	1123		861	728

	CALIFORNIA														
	Registration	Ballots Cast	Turnout (%)		PROPOSITION 63 YES	NO		PROPOSITION 64 YES	NO		PROPOSITION 65 YES	NO		PROPOSITION 66 YES	NO
499802 MB GOSHEN	170	12	7.06		2	10		5	6		1	10		3	8
499802 - Vote by Mail	170	0	0.00		0	0		0	0		0	0		0	0
499802 - All-Mail Precincts	170	112	65.88		35	74		60	49		30	76		52	49
499803 MB GOSHEN	52	2	3.85		1	1		2	0		1	1		0	2
499803 - Vote by Mail	52	0	0.00		0	0		0	0		0	0		0	0
499803 - All-Mail Precincts	52	34	65.38		11	22		13	20		10	23		17	14
499804 MB VISALIA	819	83	10.13		43	38		44	37		37	44		40	40
499804 - Vote by Mail	819	0	0.00		0	0		0	0		0	0		0	0
499804 - All-Mail Precincts	819	545	66.54		181	352		221	311		197	327		281	236
499805 MB VISALIA	0	2	0.00		0	1		0	2		1	0		1	0
499805 - Vote by Mail	0	0	0.00		0	0		0	0		0	0		0	0
499805 - All-Mail Precincts	0	0	0.00		0	0		0	0		0	0		0	0
499806 MB VISALIA	1620	130	8.02		43	83		49	77		40	84		69	55
499806 - Vote by Mail	1620	0	0.00		0	0		0	0		0	0		0	0
499806 - All-Mail Precincts	1620	1174	72.47		258	890		408	745		338	793		658	454
499807 MB VISALIA	107	13	12.15		5	8		3	10		4	9		7	6
499807 - Vote by Mail	107	1	0.93		0	1		0	1		0	1		0	1
499807 - All-Mail Precincts	107	80	74.77		20	56		29	49		11	67		42	34
499808 MB WOODLAKE	287	32	11.15		12	17		16	15		9	20		19	9
499808 - Vote by Mail	287	0	0.00		0	0		0	0		0	0		0	0
499808 - All-Mail Precincts	287	163	56.79		58	97		93	66		79	78		88	63
499809 MB GOSHEN	138	14	10.14		6	4		7	6		3	8		4	6
499809 - Vote by Mail	138	0	0.00		0	0		0	0		0	0		0	0
499809 - All-Mail Precincts	138	61	44.20		36	24		35	26		21	39		29	30
499810 MB TRAVER	656	30	4.57		8	21		8	21		9	20		17	12
499810 - Vote by Mail	656	1	0.15		0	1		1	0		1	0		0	1
499810 - All-Mail Precincts	656	474	72.26		119	333		125	332		127	321		252	189
499811 MB CUTLER OROSI	1162	87	7.49		40	44		43	41		24	58		42	41
499811 - Vote by Mail	1162	0	0.00		0	0		0	0		0	0		0	0
499811 - All-Mail Precincts	1162	711	61.19		332	356		302	391		238	438		343	313
499812 MB CUTLER OROSI	142	11	7.75		8	3		4	7		0	11		5	5
499812 - Vote by Mail	142	0	0.00		0	0		0	0		0	0		0	0
499812 - All-Mail Precincts	142	100	70.42		37	58		34	61		35	59		44	44
499813 MB CUTLER OROSI	481	37	7.69		17	14		9	22		12	20		14	18
499813 - Vote by Mail	481	0	0.00		0	0		0	0		0	0		0	0
499813 - All-Mail Precincts	481	242	50.31		148	80		115	119		102	126		112	112
499814 MB CUTLER OROSI	26	0	0.00		0	0		0	0		0	0		0	0
499814 - Vote by Mail	26	0	0.00		0	0		0	0		0	0		0	0
499814 - All-Mail Precincts	26	9	34.62		5	3		8	0		3	6		5	3
499815 MB CUTLER OROSI	924	51	5.52		33	14		22	26		21	27		22	24
499815 - Vote by Mail	924	0	0.00		0	0		0	0		0	0		0	0
499815 - All-Mail Precincts	924	526	56.93		365	140		235	278		219	283		236	253
499816 MB EXETER	140	18	12.86		7	11		11	6		5	11		8	9
499816 - Vote by Mail	140	0	0.00		0	0		0	0		0	0		0	0
499816 - All-Mail Precincts	140	109	77.86		15	90		47	58		34	67		63	37
499817 MB WOODLAKE	64	2	3.13		1	1		1	1		0	2		1	1
499817 - Vote by Mail	64	0	0.00		0	0		0	0		0	0		0	0
499817 - All-Mail Precincts	64	46	71.88		10	34		19	25		16	28		26	17
499818 MB WOODLAKE	223	28	12.56		9	18		12	16		12	15		15	12
499818 - Vote by Mail	223	0	0.00		0	0		0	0		0	0		0	0
499818 - All-Mail Precincts	223	161	72.20		33	120		74	80		43	112		84	67
499819 MB BADGER	0	1	0.00		0	1		0	1		0	1		0	1
499819 - Vote by Mail	0	0	0.00		0	0		0	0		0	0		0	0
499819 - All-Mail Precincts	0	0	0.00		0	0		0	0		0	0		0	0
499820 MB WOODLAKE	100	6	6.00		3	3		2	4		2	4		4	2
499820 - Vote by Mail	100	0	0.00		0	0		0	0		0	0		0	0
499820 - All-Mail Precincts	100	79	79.00		15	62		29	48		14	64		44	34
499821 MB CUTLER OROSI	84	7	8.33		3	3		2	4		2	4		3	3
499821 - Vote by Mail	84	0	0.00		0	0		0	0		0	0		0	0
499821 - All-Mail Precincts	84	71	84.52		12	58		29	40		20	46		28	37
499822 MB WOODLAKE	477	37	7.76		10	25		15	20		11	23		24	9



	CALIFORNIA														
	Registration	Ballots Cast	Turnout (%)		PROPOSITION 63 YES	NO		PROPOSITION 64 YES	NO		PROPOSITION 65 YES	NO		PROPOSITION 66 YES	NO
499822 - Vote by Mail	477	0	0.00		0	0		0	0		0	0		0	0
499822 - All-Mail Precincts	477	375	78.62		82	287		153	210		102	255		192	149
499823 MB WOODLAKE	180	12	6.67		5	7		7	4		4	7		4	7
499823 - Vote by Mail	180	0	0.00		0	0		0	0		0	0		0	0
499823 - All-Mail Precincts	180	125	69.44		27	92		55	65		29	88		50	66
499824 MB WOODLAKE	260	26	10.00		5	20		15	11		10	15		13	12
499824 - Vote by Mail	260	0	0.00		0	0		0	0		0	0		0	0
499824 - All-Mail Precincts	260	185	71.15		40	139		70	111		48	133		89	88
504001 FIRST BAPTIST CHURCH	1296	545	42.05		300	216		272	250		219	290		241	251
504001 - Vote by Mail	1296	355	27.39		201	136		165	177		149	187		161	167
504001 - All-Mail Precincts	1296	2	0.15		1	1		1	1		0	2		1	1
504002 1ST UNITED METHODIST	1186	442	37.27		197	224		220	204		142	263		206	194
504002 - Vote by Mail	1186	370	31.20		178	174		167	187		149	201		179	157
504002 - All-Mail Precincts	1186	3	0.25		0	3		0	3		1	2		1	2
504005 PORTERVILLE MEM 3	381	147	38.58		46	93		59	81		33	101		69	60
504005 - Vote by Mail	381	187	49.08		55	125		62	120		64	113		106	63
504005 - All-Mail Precincts	381	0	0.00		0	0		0	0		0	0		0	0
504013 PORTERVILLE MEM 4	399	158	39.60		78	75		97	57		66	82		76	66
504013 - Vote by Mail	399	107	26.82		49	57		52	54		45	60		58	46
504013 - All-Mail Precincts	399	0	0.00		0	0		0	0		0	0		0	0
504801 MB PORTERVILLE	3466	250	7.21		116	123		123	121		105	129		116	117
504801 - Vote by Mail	3466	2	0.06		1	1		2	0		2	0		2	0
504801 - All-Mail Precincts	3466	2078	59.95		1009	981		953	1059		815	1147		990	917
504802 MB PORTERVILLE	251	20	7.97		8	12		8	12		10	9		10	8
504802 - Vote by Mail	251	0	0.00		0	0		0	0		0	0		0	0
504802 - All-Mail Precincts	251	170	67.73		60	106		83	84		70	94		84	79
504803 MB PORTERVILLE	7	0	0.00		0	0		0	0		0	0		0	0
504803 - Vote by Mail	7	0	0.00		0	0		0	0		0	0		0	0
504803 - All-Mail Precincts	7	6	85.71		0	5		3	2		2	3		4	1
504804 MB PORTERVILLE	266	24	9.02		12	12		12	12		11	12		8	14
504804 - Vote by Mail	266	0	0.00		0	0		0	0		0	0		0	0
504804 - All-Mail Precincts	266	205	77.07		86	110		101	95		87	106		97	90
504805 MB PORTERVILLE	461	45	9.76		19	26		19	26		14	27		23	17
504805 - Vote by Mail	461	0	0.00		0	0		0	0		0	0		0	0
504805 - All-Mail Precincts	461	267	57.92		107	149		133	128		99	154		127	118
504806 MB PORTERVILLE	1308	106	8.10		48	52		49	53		41	56		50	43
504806 - Vote by Mail	1308	1	0.08		0	1		1	0		1	0		1	0
504806 - All-Mail Precincts	1308	848	64.83		341	472		365	460		315	494		417	368
504901 SOUTHERN BAPTIST	635	253	39.84		106	125		107	136		91	141		116	110
504901 - Vote by Mail	635	206	32.44		100	102		80	125		76	125		112	82
504901 - All-Mail Precincts	635	0	0.00		0	0		0	0		0	0		0	0
504904 GRAND AVE METHODIST	511	243	47.55		107	123		91	142		84	144		125	100
504904 - Vote by Mail	511	185	36.20		77	103		68	112		80	99		91	81
504904 - All-Mail Precincts	511	4	0.78		0	4		1	3		1	3		3	1
504905 FIRST CHRISTIAN PORTERVILLE	1710	651	38.07		282	326		257	358		227	367		276	299
504905 - Vote by Mail	1710	618	36.14		248	348		275	331		232	360		333	245
504905 - All-Mail Precincts	1710	2	0.12		1	1		1	1		2	0		1	1
504907 HENDERSON BAPTIST	1367	529	38.70		179	323		178	331		159	327		247	234
504907 - Vote by Mail	1367	524	38.33		185	318		197	315		163	336		283	209
504907 - All-Mail Precincts	1367	1	0.07		0	1		0	1		1	0		0	1
504920 PORTERVILLE MEM 2	665	297	44.66		135	144		157	126		97	174		138	135
504920 - Vote by Mail	665	221	33.23		104	107		104	110		85	129		115	91
504920 - All-Mail Precincts	665	0	0.00		0	0		0	0		0	0		0	0
504930 HENDERSON BAPTIST	1361	553	40.63		224	301		250	280		213	311		252	249
504930 - Vote by Mail	1361	430	31.59		197	219		217	200		197	214		218	178
504930 - All-Mail Precincts	1361	0	0.00		0	0		0	0		0	0		0	0
504935 TRINITY LUTHERAN	1246	507	40.69		222	258		245	242		188	284		246	219
504935 - Vote by Mail	1246	415	33.31		165	236		196	205		161	235		207	184
504935 - All-Mail Precincts	1246	1	0.08		0	1		0	1		0	1		1	0
504945 1ST UNITED METHODIST	1103	404	36.63		181	208		221	170		167	215		183	190
504945 - Vote by Mail	1103	371	33.64		179	175		181	181		155	200		186	160

	CALIFORNIA														
	Registration	Ballots Cast	Turnout (%)		PROPOSITION 63 YES	NO		PROPOSITION 64 YES	NO		PROPOSITION 65 YES	NO		PROPOSITION 66 YES	NO
504945 - All-Mail Precincts	1103	1	0.09		0	0		1	0		0	1		0	0
599306 SPRINGVILLE MEM 1	810	402	49.63		105	279		162	228		124	258		181	184
599306 - Vote by Mail	810	371	45.80		102	259		150	213		122	232		210	139
599306 - All-Mail Precincts	810	1	0.12		0	1		0	1		1	0		1	0
599361 SPRINGVILLE MEM 2	1138	467	41.04		87	363		167	282		129	308		225	203
599361 - Vote by Mail	1138	517	45.43		124	378		205	299		156	342		283	203
599361 - All-Mail Precincts	1138	1	0.09		0	1		0	1		0	1		0	1
599634 PORTERVILLE MEM 1	370	165	44.59		70	89		88	75		60	99		77	81
599634 - Vote by Mail	370	151	40.81		77	66		66	81		61	82		68	71
599634 - All-Mail Precincts	370	0	0.00		0	0		0	0		0	0		0	0
599693 RICHGROVE MEM	383	189	49.35		137	39		89	91		66	102		66	103
599693 - Vote by Mail	383	134	34.99		92	36		67	60		74	51		59	69
599693 - All-Mail Precincts	383	2	0.52		2	0		0	2		1	1		1	1
599801 MB WOODVILLE	0	0	0.00		0	0		0	0		0	0		0	0
599801 - Vote by Mail	0	0	0.00		0	0		0	0		0	0		0	0
599801 - All-Mail Precincts	0	1	0.00		0	1		0	1		0	1		1	0
599802 MB TERRA BELLA	1695	191	11.27		70	114		76	109		61	115		84	85
599802 - Vote by Mail	1695	2	0.12		1	1		0	2		2	0		1	1
599802 - All-Mail Precincts	1695	1141	67.32		355	753		384	718		331	756		598	471
599803 MB POPLAR	281	27	9.61		17	9		9	18		14	11		13	11
599803 - Vote by Mail	281	0	0.00		0	0		0	0		0	0		0	0
599803 - All-Mail Precincts	281	148	52.67		91	46		68	72		53	87		68	66
599804 MB INYOKERN	38	3	7.89		2	1		1	2		2	1		2	1
599804 - Vote by Mail	38	0	0.00		0	0		0	0		0	0		0	0
599804 - All-Mail Precincts	38	31	81.58		7	23		20	10		9	22		9	19
599805 MB PORTERVILLE	2913	257	8.82		113	132		136	115		102	136		129	108
599805 - Vote by Mail	2913	1	0.03		0	1		0	1		1	0		1	0
599805 - All-Mail Precincts	2913	1878	64.47		634	1161		828	990		647	1123		955	789
599806 MB SPRINGVILLE	1451	119	8.20		26	89		55	61		36	78		68	44
599806 - Vote by Mail	1451	0	0.00		0	0		0	0		0	0		0	0
599806 - All-Mail Precincts	1451	1010	69.61		215	770		404	584		314	658		568	376
599807 MB THREE RIVERS	0	0	0.00		0	0		0	0		0	0		0	0
599807 - Vote by Mail	0	0	0.00		0	0		0	0		0	0		0	0
599807 - All-Mail Precincts	0	0	0.00		0	0		0	0		0	0		0	0
599808 MB YOKOHL VALLEY	12	2	16.67		1	0		1	1		1	1		0	0
599808 - Vote by Mail	12	0	0.00		0	0		0	0		0	0		0	0
599808 - All-Mail Precincts	12	10	83.33		6	4		8	2		2	8		3	7
599809 MB YOKOHL VALLEY	5	1	20.00		0	1		0	1		1	0		1	0
599809 - Vote by Mail	5	0	0.00		0	0		0	0		0	0		0	0
599809 - All-Mail Precincts	5	4	80.00		1	3		0	4		2	2		4	0
599810 MB CA HOT SPRINGS	169	15	8.88		5	10		7	8		5	9		5	8
599810 - Vote by Mail	169	0	0.00		0	0		0	0		0	0		0	0
599810 - All-Mail Precincts	169	136	80.47		27	107		53	78		40	91		74	54
599811 MB SPRINGVILLE	8	1	12.50		0	1		0	1		0	1		0	1
599811 - Vote by Mail	8	0	0.00		0	0		0	0		0	0		0	0
599811 - All-Mail Precincts	8	6	75.00		0	5		1	5		3	2		4	1
599812 MB SPRINGVILLE	75	5	6.67		1	4		3	2		2	3		0	5
599812 - Vote by Mail	75	0	0.00		0	0		0	0		0	0		0	0
599812 - All-Mail Precincts	75	60	80.00		14	45		24	36		20	39		24	33
599813 MB PORTERVILLE	137	16	11.68		8	8		4	11		8	7		8	8
599813 - Vote by Mail	137	0	0.00		0	0		0	0		0	0		0	0
599813 - All-Mail Precincts	137	92	67.15		25	67		28	64		35	55		55	33
599814 MB PORTERVILLE	15	2	13.33		0	2		2	0		0	2		2	0
599814 - Vote by Mail	15	0	0.00		0	0		0	0		0	0		0	0
599814 - All-Mail Precincts	15	12	80.00		0	12		4	8		1	11		4	6
599815 MB PORTERVILLE	23	3	13.04		1	1		2	0		1	1		1	1
599815 - Vote by Mail	23	0	0.00		0	0		0	0		0	0		0	0
599815 - All-Mail Precincts	23	18	78.26		2	16		10	7		1	16		8	9
599816 MB PORTERVILLE	71	3	4.23		1	2		1	2		1	2		1	2
599816 - Vote by Mail	71	0	0.00		0	0		0	0		0	0		0	0
599816 - All-Mail Precincts	71	53	74.65		7	46		14	39		15	38		30	19

	CALIFORNIA														
	Registration	Ballots Cast	Turnout (%)		PROPOSITION 63 YES	NO		PROPOSITION 64 YES	NO		PROPOSITION 65 YES	NO		PROPOSITION 66 YES	NO
599817 MB WOODVILLE	18	0	0.00		0	0		0	0		0	0		0	0
599817 - Vote by Mail	18	0	0.00		0	0		0	0		0	0		0	0
599817 - All-Mail Precincts	18	15	83.33		4	11		4	11		3	12		11	4
599818 MB WOODVILLE	0	0	0.00		0	0		0	0		0	0		0	0
599818 - Vote by Mail	0	0	0.00		0	0		0	0		0	0		0	0
599818 - All-Mail Precincts	0	0	0.00		0	0		0	0		0	0		0	0
599819 MB POPLAR	1	0	0.00		0	0		0	0		0	0		0	0
599819 - Vote by Mail	1	0	0.00		0	0		0	0		0	0		0	0
599819 - All-Mail Precincts	1	1	100.00		0	1		0	1		0	1		1	0
599820 MB POPLAR	0	0	0.00		0	0		0	0		0	0		0	0
599820 - Vote by Mail	0	0	0.00		0	0		0	0		0	0		0	0
599820 - All-Mail Precincts	0	0	0.00		0	0		0	0		0	0		0	0
599821 MB PORTERVILLE	41	7	17.07		3	4		7	0		1	6		3	4
599821 - Vote by Mail	41	0	0.00		0	0		0	0		0	0		0	0
599821 - All-Mail Precincts	41	31	75.61		9	22		17	14		6	25		15	15
599822 MB PORTERVILLE	5	1	20.00		0	1		0	1		1	0		0	1
599822 - Vote by Mail	5	0	0.00		0	0		0	0		0	0		0	0
599822 - All-Mail Precincts	5	5	100.00		0	5		2	3		1	3		2	1
599823 MB PORTERVILLE	96	9	9.38		2	7		2	7		3	6		4	5
599823 - Vote by Mail	96	0	0.00		0	0		0	0		0	0		0	0
599823 - All-Mail Precincts	96	78	81.25		26	48		25	50		14	57		36	36
599824 MB PORTERVILLE	6	0	0.00		0	0		0	0		0	0		0	0
599824 - Vote by Mail	6	0	0.00		0	0		0	0		0	0		0	0
599824 - All-Mail Precincts	6	6	100.00		3	3		6	0		5	1		2	3
Precinct Totals	154003	41001	26.62		16767	21965		18318	20953		14543	23547		19306	17916
Vote by Mail Totals	154003	36993	24.02		15201	20465		16357	19643		14175	21073		19182	15204
All-Mail Precincts Totals	154003	38112	24.75		14003	22732		15856	21164		13053	23222		19194	16248
Grand Totals	154003	116106	75.39		45971	65162		50531	61760		41771	67842		57682	49368
California	154003	116106	75.39		45971	65162		50531	61760		41771	67842		57682	49368
21st Congressional District	6171	4612	74.74		2026	2360		1771	2642		1631	2665		2146	2065
22nd Congressional District	116300	87416	75.16		34861	48772		38133	46407		31658	50896		43637	37015
23rd Congressional District	31532	24078	76.36		9084	14030		10627	12711		8482	14281		11899	10288
8th State Senate District	2430	2143	88.19		741	1324		1074	996		685	1334		976	969
14th State Senate District	57822	41699	72.12		18357	21511		18034	22264		15085	24207		19848	18583
16th State Senate District	93751	72264	77.08		26873	42327		31423	38500		26001	42301		36858	29816
23rd State Assembly District	3324	2886	86.82		943	1844		1365	1432		921	1814		1346	1293
26th State Assembly District	150679	113220	75.14		45028	63318		49166	60328		40850	66028		56336	48075
1st Equalization Board	154003	116106	75.39		45971	65162		50531	61760		41771	67842		57682	49368
1st Supervisorial District	32185	24652	76.59		9311	14333		10878	13006		8759	14557		12377	10365
2nd Supervisorial District	28289	20938	74.01		8321	11598		8935	11203		7351	12298		10037	9171
3rd Supervisorial District	40275	31348	77.83		12305	17718		13808	16550		11708	17934		16295	12620
4th Supervisorial District	25874	18613	71.94		7957	9888		7936	10073		6596	10992		8847	8382
5th Supervisorial District	27380	20555	75.07		8077	11625		8974	10928		7357	12061		10126	8830
Tulare County	154003	116106	75.39		45971	65162		50531	61760		41771	67842		57682	49368
City of Dinuba	6649	4553	68.48		2415	1938		1986	2413		1798	2479		2011	2191
City of Exeter	4161	3366	80.89		1060	2182		1477	1786		1134	2083		1761	1372
City of Farmersville	2733	1705	62.39		941	672		847	798		705	892		773	768
City of Lindsay	2693	1934	71.82		1129	723		938	932		718	1120		883	913
City of Porterville	17619	12754	72.39		5604	6577		5774	6556		4819	7198		6160	5548
City of Tulare	21600	15938	73.79		6465	8702		7075	8267		5665	9316		7604	7017
City of Visalia	56067	43003	76.70		16969	24218		19211	22428		16129	24497		22254	17400
City of Woodlake	1936	1317	68.03		723	515		651	602		461	754		516	669
Unincorporated	40545	31536	77.78		10665	19635		12572	17978		10342	19503		15720	13490

	NON-PARTISAN PROPOSITION 67															
	Registration	Ballots Cast	Turnout (%)		YES	NO										
102004 EXETER MEM 1	724	390	53.87		117	244										
102004 - Vote by Mail	724	294	40.61		97	187										
102004 - All-Mail Precincts	724	0	0.00		0	0										
102022 EXETER MEM 2	308	125	40.58		42	70										
102022 - Vote by Mail	308	101	32.79		36	63										
102022 - All-Mail Precincts	308	0	0.00		0	0										
102801 MB EXETER	2797	232	8.29		68	147										
102801 - Vote by Mail	2797	1	0.04		0	1										
102801 - All-Mail Precincts	2797	1973	70.54		611	1306										
102802 MB EXETER	332	16	4.82		5	10										
102802 - Vote by Mail	332	0	0.00		0	0										
102802 - All-Mail Precincts	332	234	70.48		71	157										
102803 MB EXETER	0	0	0.00		0	0										
102803 - Vote by Mail	0	0	0.00		0	0										
102803 - All-Mail Precincts	0	0	0.00		0	0										
103003 LINDSAY MEM	715	434	60.70		167	239										
103003 - Vote by Mail	715	251	35.10		105	134										
103003 - All-Mail Precincts	715	0	0.00		0	0										
103801 MB LINDSAY	1978	117	5.92		50	62										
103801 - Vote by Mail	1978	2	0.10		0	2										
103801 - All-Mail Precincts	1978	1130	57.13		420	677										
106002 SIERRA BAPTIST 2	1930	781	40.47		253	481										
106002 - Vote by Mail	1930	777	40.26		238	500										
106002 - All-Mail Precincts	1930	0	0.00		0	0										
106003 CAL FIRE 1	1707	625	36.61		225	357										
106003 - Vote by Mail	1707	662	38.78		224	414										
106003 - All-Mail Precincts	1707	3	0.18		0	3										
106004 SIERRA BAPTIST 1	2504	865	34.54		326	486										
106004 - Vote by Mail	2504	1015	40.54		350	635										
106004 - All-Mail Precincts	2504	3	0.12		1	2										
106007 CAL FIRE 2	1320	548	41.52		177	330										
106007 - Vote by Mail	1320	601	45.53		206	374										
106007 - All-Mail Precincts	1320	4	0.30		0	4										
106801 MB VISALIA	212	8	3.77		3	5										
106801 - Vote by Mail	212	1	0.47		0	1										
106801 - All-Mail Precincts	212	162	76.42		35	121										
106802 MB VISALIA	433	41	9.47		20	20										
106802 - Vote by Mail	433	0	0.00		0	0										
106802 - All-Mail Precincts	433	288	66.51		100	181			</							

	NON-PARTISAN PROPOSITION 67															
	Registration	Ballots Cast	Turnout (%)		YES	NO										
199307 - Vote by Mail	317	143	45.11		70	69										
199307 - All-Mail Precincts	317	0	0.00		0	0										
199320 THREE RIVERS MEM 1	937	330	35.22		149	152										
199320 - Vote by Mail	937	503	53.68		218	267										
199320 - All-Mail Precincts	937	1	0.11		1	0										
199801 MB LINDSAY	70	4	5.71		1	3										
199801 - Vote by Mail	70	0	0.00		0	0										
199801 - All-Mail Precincts	70	59	84.29		12	46										
199802 MB LINDSAY	944	76	8.05		23	44										
199802 - Vote by Mail	944	0	0.00		0	0										
199802 - All-Mail Precincts	944	735	77.86		181	523										
199803 MB EXETER	93	9	9.68		1	8										
199803 - Vote by Mail	93	0	0.00		0	0										
199803 - All-Mail Precincts	93	68	73.12		8	58										
199804 MB FARMERSVILLE	210	17	8.10		5	11										
199804 - Vote by Mail	210	0	0.00		0	0										
199804 - All-Mail Precincts	210	143	68.10		34	106										
199805 MB FARMERSVILLE	682	66	9.68		17	47										
199805 - Vote by Mail	682	0	0.00		0	0										
199805 - All-Mail Precincts	682	503	73.75		114	366										
199806 MB LINDSAY	934	67	7.17		22	37										
199806 - Vote by Mail	934	0	0.00		0	0										
199806 - All-Mail Precincts	934	624	66.81		213	387										
199807 MB SUNDALE	27	2	7.41		0	2										
199807 - Vote by Mail	27	0	0.00		0	0										
199807 - All-Mail Precincts	27	24	88.89		1	22										
199808 MB TULARE	26	0	0.00		0	0										
199808 - Vote by Mail	26	0	0.00		0	0										
199808 - All-Mail Precincts	26	23	88.46		3	18										
199809 MB STRATHMORE	248	16	6.45		7	9										
199809 - Vote by Mail	248	0	0.00		0	0										
199809 - All-Mail Precincts	248	139	56.05		40	97										
199810 MB TULARE	0	1	0.00		0	1										
199810 - Vote by Mail	0	0	0.00		0	0										
199810 - All-Mail Precincts	0	0	0.00		0	0										
199811 MB STRATHMORE	106	7	6.60		1	5										
199811 - Vote by Mail	106	0	0.00		0	0										
199811 - All-Mail Precincts	106	83	78.30		13	66										
199812 MB WOODVILLE	283	46	16.25		15	28										
199812 - Vote by Mail	283	1	0.35		0	1										
199812 - All-Mail Precincts	283	165	58.30		56	98										
199813 MB WOODVILLE	0	0	0.00		0	0										
199813 - Vote by Mail	0	0	0.00		0	0										
199813 - All-Mail Precincts	0	0	0.00		0	0										
199814 MB VISALIA	0	0	0.00		0	0										
199814 - Vote by Mail	0	0	0.00		0	0										
199814 - All-Mail Precincts	0	0	0.00		0	0										
199815 MB WOODVILLE	0	0	0.00		0	0										
199815 - Vote by Mail	0	0	0.00		0	0										
199815 - All-Mail Precincts	0	0	0.00		0	0										
199816 MB FARMERSVILLE	6	0	0.00		0	0										
199816 - Vote by Mail	6	0	0.00		0	0										
199816 - All-Mail Precincts	6	3	50.00		1	2										
199817 MB VISALIA	466	51	10.94		16	31										
199817 - Vote by Mail	466	0	0.00		0	0										
199817 - All-Mail Precincts	466	324	69.53		89	222										
199818 MB FARMERSVILLE	40	5	12.50		4	1										
199818 - Vote by Mail	40	0	0.00		0	0										
199818 - All-Mail Precincts	40	27	67.50		9	17										
199819 MB FARMERSVILLE	55	6	10.91		1	4										
199819 - Vote by Mail	55	0	0.00		0	0										

[illegible]

[illegible]

[illegible]















[illegible]





[illegible]

	NON-PARTISAN MEASURE J - KERN COMM COLLEGE															
	Registration	Ballots Cast	Turnout (%)		BONDS YES	BONDS NO										
299808 - Vote by Mail	10	0	0.00		0	0										
299808 - All-Mail Precincts	10	8	80.00		1	7										
299809 MB DUCOR	33	1	3.03		1	0										
299809 - Vote by Mail	33	0	0.00		0	0										
299809 - All-Mail Precincts	33	21	63.64		13	8										
299810 MB DUCOR	155	8	5.16		3	5										
299810 - Vote by Mail	155	0	0.00		0	0										
299810 - All-Mail Precincts	155	111	71.61		38	55										
299811 MB POPLAR	0	0	0.00		0	0										
299811 - Vote by Mail	0	0	0.00		0	0										
299811 - All-Mail Precincts	0	0	0.00		0	0										
299812 MB EARLIMART	54	5	9.26		2	3										
299812 - Vote by Mail	54	0	0.00		0	0										
299812 - All-Mail Precincts	54	29	53.70		18	10										
299813 MB EARLIMART	531	50	9.42		34	11										
299813 - Vote by Mail	531	0	0.00		0	0										
299813 - All-Mail Precincts	531	302	56.87		210	76										
299814 MB POPLAR	2	0	0.00		0	0										
299814 - Vote by Mail	2	0	0.00		0	0										
299814 - All-Mail Precincts	2	1	50.00		1	0										
299816 MB EARLIMART	12	0	0.00		0	0										
299816 - Vote by Mail	12	0	0.00		0	0										
299816 - All-Mail Precincts	12	2	16.67		2	0										
299817 MB ALLENSWORTH	68	8	11.76		8	0										
299817 - Vote by Mail	68	0	0.00		0	0										
299817 - All-Mail Precincts	68	31	45.59		27	3										
504001 FIRST BAPTIST CHURCH	1296	545	42.05		428	81										
504001 - Vote by Mail	1296	355	27.39		284	57										
504001 - All-Mail Precincts	1296	2	0.15		2	0										
504002 1ST UNITED METHODIST	1186	442	37.27		304	105										
504002 - Vote by Mail	1186	370	31.20		240	107										
504002 - All-Mail Precincts	1186	3	0.25		2	1										
504005 PORTERVILLE MEM 3	381	147	38.58		65	68										
504005 - Vote by Mail	381	187	49.08		88	87										
504005 - All-Mail Precincts	381	0	0.00		0	0										
504013 PORTERVILLE MEM 4	399	158	39.60		116	36										
504013 - Vote by Mail	399	107	26.82		71	34										
504013 - All-Mail Precincts	399	0	0.00		0	0										
504801 MB PORTERVILLE	3466	250	7.21		178	48										
504801 - Vote by Mail	3466	2	0.06		2	0										
504801 - All-Mail Precincts	3466	2078	59.95		1404	558										
504802 MB PORTERVILLE	251	20	7.97		12	6										
504802 - Vote by Mail	251	0	0.00		0	0										
504802 - All-Mail Precincts	251	170	67.73		83	78										
504803 MB PORTERVILLE	7	0	0.00		0	0										
504803 - Vote by Mail	7	0	0.00		0	0										
504803 - All-Mail Precincts	7	6	85.71		6	0										
504804 MB PORTERVILLE	266	24	9.02		10	12										
504804 - Vote by Mail	266	0	0.00		0	0										
504804 - All-Mail Precincts	266	205	77.07		119	74										
504805 MB PORTERVILLE	461	45	9.76		22	19										
504805 - Vote by Mail	461	0	0.00		0	0										
504805 - All-Mail Precincts	461	267	57.92		150	105										
504806 MB PORTERVILLE	1308	106	8.10		70	26										
504806 - Vote by Mail	1308	1	0.08		1	0										
504806 - All-Mail Precincts	1308	848	64.83		497	314										
504901 SOUTHERN BAPTIST	635	253	39.84		164	67										
504901 - Vote by Mail	635	206	32.44		124	75										
504901 - All-Mail Precincts	635	0	0.00		0	0										
504904 GRAND AVE METHODIST	511	243	47.55		149	80										
504904 - Vote by Mail	511	185	36.20		111	63										

	NON-PARTISAN MEASURE J - KERN COMM COLLEGE															
	Registration	Ballots Cast	Turnout (%)		BONDS YES	BONDS NO										
504904 - All-Mail Precincts	511	4	0.78		2	2										
504905 - FIRST CHRISTIAN POR	1710	651	38.07		385	201										
504905 - Vote by Mail	1710	618	36.14		351	236										
504905 - All-Mail Precincts	1710	2	0.12		2	0										
504907 - HENDERSON BAPTIST	1367	529	38.70		278	209										
504907 - Vote by Mail	1367	524	38.33		271	232										
504907 - All-Mail Precincts	1367	1	0.07		1	0										
504920 - PORTERVILLE MEM 2	665	297	44.66		206	63										
504920 - Vote by Mail	665	221	33.23		138	67										
504920 - All-Mail Precincts	665	0	0.00		0	0										
504930 - HENDERSON BAPTIST	1361	553	40.63		323	192										
504930 - Vote by Mail	1361	430	31.59		278	131										
504930 - All-Mail Precincts	1361	0	0.00		0	0										
504935 - TRINITY LUTHERAN	1246	507	40.69		318	149										
504935 - Vote by Mail	1246	415	33.31		260	133										
504935 - All-Mail Precincts	1246	1	0.08		1	0										
504945 - 1ST UNITED METHODIST	1103	404	36.63		277	105										
504945 - Vote by Mail	1103	371	33.64		245	110										
504945 - All-Mail Precincts	1103	1	0.09		1	0										
599306 - SPRINGVILLE MEM 1	810	402	49.63		192	166										
599306 - Vote by Mail	810	371	45.80		174	165										
599306 - All-Mail Precincts	810	1	0.12		0	0										
599361 - SPRINGVILLE MEM 2	1138	467	41.04		193	215										
599361 - Vote by Mail	1138	517	45.43		243	232										
599361 - All-Mail Precincts	1138	1	0.09		0	1										
599634 - PORTERVILLE MEM 1	370	165	44.59		108	38										
599634 - Vote by Mail	370	151	40.81		93	47										
599634 - All-Mail Precincts	370	0	0.00		0	0										
599693 - RICHGROVE MEM	383	189	49.35		154	18										
599693 - Vote by Mail	383	134	34.99		108	12										
599693 - All-Mail Precincts	383	2	0.52		2	0										
599801 - MB WOODVILLE	0	0	0.00		0	0										
599801 - Vote by Mail	0	0	0.00		0	0										
599801 - All-Mail Precincts	0	1	0.00		0	1										
599802 - MB TERRA BELLA	1695	191	11.27		106	62										
599802 - Vote by Mail	1695	2	0.12		1	1										
599802 - All-Mail Precincts	1695	1141	67.32		626	436										
599803 - MB POPLAR	281	27	9.61		23	0										
599803 - Vote by Mail	281															

[illegible]



[illegible]

[illegible]

[illegible]



[illegible]

	NON-PARTISAN MEASURE N -CITY OF VISALIA															
	Registration	Ballots Cast	Turnout (%)		YES	NO										
106002 SIERRA BAPTIST 2	1930	781	40.47		449	271										
106002 - Vote by Mail	1930	777	40.26		461	269										
106002 - All-Mail Precincts	1930	0	0.00		0	0										
106003 CAL FIRE 1	1707	625	36.61		378	197										
106003 - Vote by Mail	1707	662	38.78		394	245										
106003 - All-Mail Precincts	1707	3	0.18		1	2										
106004 SIERRA BAPTIST 1	2504	865	34.54		505	260										
106004 - Vote by Mail	2504	1015	40.54		597	348										
106004 - All-Mail Precincts	2504	3	0.12		2	1										
106007 CAL FIRE 2	1320	548	41.52		302	192										
106007 - Vote by Mail	1320	601	45.53		341	231										
106007 - All-Mail Precincts	1320	4	0.30		1	3										
106801 MB VISALIA	212	8	3.77		4	3										
106801 - Vote by Mail	212	1	0.47		0	1										
106801 - All-Mail Precincts	212	162	76.42		76	73										
106802 MB VISALIA	433	41	9.47		27	12										
106802 - Vote by Mail	433	0	0.00		0	0										
106802 - All-Mail Precincts	433	288	66.51		182	92										
106803 MB VISALIA	421	26	6.18		14	8										
106803 - Vote by Mail	421	0	0.00		0	0										
106803 - All-Mail Precincts	421	275	65.32		143	113										
106804 MB VISALIA	153	18	11.76		14	2										
106804 - Vote by Mail	153	0	0.00		0	0										
106804 - All-Mail Precincts	153	61	39.87		39	13										
106901 GRACE COMMUNITY 1	2193	823	37.53		483	244										
106901 - Vote by Mail	2193	790	36.02		485	236										
106901 - All-Mail Precincts	2193	2	0.09		1	1										
106907 GRACE COMMUNITY 2	2117	688	32.50		388	210										
106907 - Vote by Mail	2117	760	35.90		453	237										
106907 - All-Mail Precincts	2117	1	0.05		0	1										
306001 VISALIA COMM CHURCH	2125	717	33.74		424	218										
306001 - Vote by Mail	2125	939	44.19		568	293										
306001 - All-Mail Precincts	2125	7	0.33		5	1										
306003 VISALIA NAZ 1	1153	420	36.43		260	132										
306003 - Vote by Mail	1153	526	45.62		314	187										
306003 - All-Mail Precincts	1153	0	0.00		0	0										
306008 VISALIA CONV CTR	1298	468	36.06		317	126										
306008 - Vote by Mail	1298	450	34.67		305	124										
306008 - All-Mail Precincts	1298	1	0.08		0	1										
306009 SEVENTH DAY ADVEN	2043	754	36.91		472	205										
306009 - Vote by Mail	2043	829	40.58		487	289										
306009 - All-Mail Precincts	2043	2	0.10		0	1										
306013 GATEWAY CHURCH VI	1403	542	38.63		296	180										
306013 - Vote by Mail	1403	587	41.84		349	190										
306013 - All-Mail Precincts	1403	5	0.36		3	2										
306014 VISALIA COMM CHURCH	1750	678	38.74		373	211										
306014 - Vote by Mail	1750	705	40.29		421	241										
306014 - All-Mail Precincts	1750	6	0.34		4	2										
306017 CHRIST LUTHERAN 1	1575	581	36.89		337	184										
306017 - Vote by Mail	1575	550	34.92		319	195										
306017 - All-Mail Precincts	1575	2	0.13		1	1										
306019 CHRIST LUTHERAN 2	1679	543	32.34		326	172										
306019 - Vote by Mail	1679	711	42.35		441	222										
306019 - All-Mail Precincts	1679	7	0.42		5	2										
306021 FIRST ASSEMBLY 1	1832	692	37.77		398	249										
306021 - Vote by Mail	1832	843	46.02		510	290										
306021 - All-Mail Precincts	1832	2	0.11		2	0										
306029 THE ROAD	1391	497	35.73		272	172										
306029 - Vote by Mail	1391	552	39.68		347	159										
306029 - All-Mail Precincts	1391	3	0.22		2	1										
306036 VISALIA NAZ 2	1817	620	34.12		394	168										

	NON-PARTISAN MEASURE N -CITY OF VISALIA															
	Registration	Ballots Cast	Turnout (%)		YES	NO										
306036 - Vote by Mail	1817	720	39.63		462	217										
306036 - All-Mail Precincts	1817	7	0.39		4	3										
306037 HEART OF THE VALLE	751	317	42.21		199	97										
306037 - Vote by Mail	751	292	38.88		160	120										
306037 - All-Mail Precincts	751	1	0.13		1	0										
306040 SEQUOIA BAPTIST	1434	518	36.12		304	184										
306040 - Vote by Mail	1434	611	42.61		383	192										
306040 - All-Mail Precincts	1434	4	0.28		1	1										
306043 FIRST ASSEMBLY 2	1178	438	37.18		226	187										
306043 - Vote by Mail	1178	600	50.93		323	253										
306043 - All-Mail Precincts	1178	0	0.00		0	0										
306801 MB VISALIA	144	15	10.42		7	4										
306801 - Vote by Mail	144	0	0.00		0	0										
306801 - All-Mail Precincts	144	78	54.17		55	21										
306802 MB VISALIA	476	46	9.66		27	16										
306802 - Vote by Mail	476	0	0.00		0	0										
306802 - All-Mail Precincts	476	381	80.04		218	134										
306803 MB VISALIA	682	86	12.61		45	27										
306803 - Vote by Mail	682	0	0.00		0	0										
306803 - All-Mail Precincts	682	408	59.82		269	122										
306804 MB VISALIA	885	86	9.72		49	28										
306804 - Vote by Mail	885	1	0.11		1	0										
306804 - All-Mail Precincts	885	557	62.94		338	180										
306805 MB VISALIA	23	1	4.35		1	0										
306805 - Vote by Mail	23	0	0.00		0	0										
306805 - All-Mail Precincts	23	8	34.78		5	3										
306806 MB VISALIA	220	22	10.00		12	9										
306806 - Vote by Mail	220	1	0.45		0	1										
306806 - All-Mail Precincts	220	152	69.09		87	55										
306807 MB VISALIA	646	92	14.24		56	25										
306807 - Vote by Mail	646	1	0.15		1	0										
306807 - All-Mail Precincts	646	399	61.76		267	109										
306808 MB VISALIA	802	74	9.23		42	20										
306808 - Vote by Mail	802	0	0.00		0	0										
306808 - All-Mail Precincts	802	387	48.25		270	91										
306910 ST. PAULS PARISH	1303	497	38.14		300	158										
306910 - Vote by Mail	1303	567	43.51		366	174										
306910 - All-Mail Precincts	1303	1	0.08		1	0										
306912 SONS OF ITALY 1	2053	802	39.06		487	231										
306912 - Vote by Mail	2053	852	41.50		511	271										
306912 - All-Mail Precincts	2053	6	0.29		6	0										
306914 FIRST CHRISTIAN VISALIA	1531	567	37.03		352	181										
306914 - Vote by Mail	1531	730	47.68		406	291										
306914 - All-Mail Precincts	1531	5	0.33		4	1										
306915 ANTHONY COMM CENT	1611	482	29.92		320	120										
306915 - Vote by Mail	1611	396	24.58		266	106										
306915 - All-Mail Precincts	1611	2	0.12		0	1										
306918 MANUEL HERNANDEZ	583	207	35.51		136	49										
306918 - Vote by Mail	583	215	36.88		155	51										
306918 - All-Mail Precincts	583	1	0.17		0	1										
306923 SONS OF ITALY 3	1909	645	33.79		401	188										
306923 - Vote by Mail	1909	844	44.21		516	260										
306923 - All-Mail Precincts	1909	1	0.05		0	1										
306931 WYNDHAM HOTEL	1744	623	35.72		376	208										
306931 - Vote by Mail	1744	848	48.62		529	283										
306931 - All-Mail Precincts	1744	1	0.06		0	1										
306933 SONS OF ITALY 4	2032	713	35.09		427	203										
306933 - Vote by Mail	2032	929	45.72		573	303										
306933 - All-Mail Precincts	2032	2	0.10		2	0										
306955 SONS OF ITALY 2	1581	576	36.43		325	194										
306955 - Vote by Mail	1581	740	46.81		440	251										

[illegible]

[illegible]

# Appendix A

## List of Qualified Write Ins

**Statewide Direct General Election – November 8, 2016**  
**Official Certified List of Write-In Candidates**

**PRESIDENT OF THE UNITED STATES**

	<u>Votes Cast</u>
<b>LAURENCE KOTLIKOFF</b> EDWARD LEAMER	0
<b>MIKE MATUREN</b> JUAN MUNOZ	5
<b>EVAN MCMULLIN</b> NATHAN JOHNSON	163
<b>BERNARD “BERNIE” SANDERS</b> TULSI GAVVARD	226
<b>JERRY WHITE</b> NILES NIEMUTH	0

# Appendix B

## Election Summary Report



November 8, 2016

## Summary Report

TULARE COUNTY

B-1

## FINAL OFFICIAL RESULTS

<b>Registration &amp; Turnout</b>	154,003	Voters	<b>ALPAUGH USD Gov Brd Mbr (cont'd...)</b>	4/4	100.00%
<b>Election Day Turnout</b>	41,001	26.62%	<b>NPP - BILL MITCHELL</b>	72	28.57%
Vote by Mail Turnout	36,993	24.02%	Write-In	0	0.00%
All-Mail Precincts Turnout	38,112	24.75%	<b>Total ...</b>	<b>252</b>	<b>100.00%</b>
<b>Total ...</b>	<b>116,106</b>	<b>75.39%</b>	<b>CUTLER-OROSI USD Gov Brd Mbr TA 1</b>	2/2	100.00%
<b>PRESIDENT AND VICE PRESIDENT</b>	252/252	100.00%	<b>NPP - SARAH RODRIGUEZ HERRERA</b>	238	32.38%
GRN - JILL STEIN	1,620	1.42%	<b>NPP - MARISOL RUBALCABA</b>	282	38.37%
DEM - HILLARY CLINTON	47,585	41.70%	NPP - RONNIE CASTILLO	208	28.30%
P-F - GLORIA ESTELA LA RIVA	636	0.56%	Write-In	7	0.95%
<b>RAI - DONALD J. TRUMP</b>	<b>58,299</b>	<b>51.09%</b>	<b>Total ...</b>	<b>735</b>	<b>100.00%</b>
LIB - GARY JOHNSON	3,800	3.33%	<b>FARMERSVILLE USD Gov Brd Mbr</b>	6/6	100.00%
Write-In	2,162	1.89%	<b>NPP - JOHN VASQUEZ</b>	985	35.60%
<b>Total ...</b>	<b>114,102</b>	<b>100.00%</b>	NPP - ALVIN VANDERSLICE	524	18.94%
<b>US SENATOR</b>	252/252	100.00%	<b>NPP - ALICE LOPEZ</b>	684	24.72%
DEM - LORETTA L. SANCHEZ	44,044	48.30%	NPP - DONALD N. MASON	551	19.91%
<b>DEM - KAMALA D. HARRIS</b>	<b>47,145</b>	<b>51.70%</b>	Write-In	23	0.83%
<b>Total ...</b>	<b>91,189</b>	<b>100.00%</b>	<b>Total ...</b>	<b>2,767</b>	<b>100.00%</b>
<b>US REPRESENTATIVE 21st District</b>	28/28	100.00%	<b>VISALIA USD Gov Brd Mbr TA 5</b>	7/7	100.00%
<b>REP - DAVID VALADAO</b>	<b>2,398</b>	<b>55.38%</b>	NPP - MICHAEL G. WASHAM	1,498	24.53%
DEM - EMILIO HUERTA	1,932	44.62%	<b>NPP - PATRICIA M. GRISWOLD</b>	<b>3,316</b>	<b>54.30%</b>
<b>Total ...</b>	<b>4,330</b>	<b>100.00%</b>	NPP - NIESSSEN E. FOSTER	1,258	20.60%
<b>US REPRESENTATIVE 22nd District</b>	150/150	100.00%	Write-In	35	0.57%
<b>REP - DEVIN G. NUNES</b>	<b>56,175</b>	<b>67.40%</b>	<b>Total ...</b>	<b>6,107</b>	<b>100.00%</b>
DEM - LOUIE J. CAMPOS	27,172	32.60%	<b>EXETER USD Gov Brd Mbr Area 3</b>	9/9	100.00%
<b>Total ...</b>	<b>83,347</b>	<b>100.00%</b>	<b>NPP - MARK HELLWIG</b>	<b>458</b>	<b>69.29%</b>
<b>US REPRESENTATIVE 23rd District</b>	74/74	100.00%	NPP - DEBORAH MORLEY	194	29.35%
DEM - WENDY REED	8,515	37.60%	Write-In	9	1.36%
<b>REP - KEVIN MCCARTHY</b>	<b>14,130</b>	<b>62.40%</b>	<b>Total ...</b>	<b>661</b>	<b>100.00%</b>
<b>Total ...</b>	<b>22,645</b>	<b>100.00%</b>	<b>DELANO JOINT UNION HS Gov Brd Mbr</b>	7/7	100.00%
<b>STATE ASSEMBLY 23rd District</b>	17/17	100.00%	NPP - JOAN COLLINS	487	24.67%
<b>REP - JIM PATTERSON</b>	<b>1,773</b>	<b>75.19%</b>	<b>NPP - JESUS M. CARDENAS</b>	<b>781</b>	<b>39.56%</b>
REP - GWEN L. MORRIS	585	24.81%	<b>NPP - ARNOLD W. MORRISON</b>	<b>700</b>	<b>35.46%</b>
<b>Total ...</b>	<b>2,358</b>	<b>100.00%</b>	Write-In	6	0.30%
<b>STATE ASSEMBLY 26th District</b>	235/235	100.00%	<b>Total ...</b>	<b>1,974</b>	<b>100.00%</b>
<b>REP - DEVON MATHIS</b>	<b>67,129</b>	<b>62.85%</b>	<b>TULARE JOINT UNION HS Gov Brd Mbr A</b>	11/11	100.00%
DEM - RUBEN MACARENO	39,672	37.15%	NPP - LUKE A. SMITH	1,025	32.33%
<b>Total ...</b>	<b>106,801</b>	<b>100.00%</b>	NPP - SARAH RAMIREZ	836	26.37%
<b>ALPAUGH USD Gov Brd Mbr</b>	4/4	100.00%	<b>NPP - FRANK FERNANDES</b>	<b>1,291</b>	<b>40.73%</b>
NPP - JENNIFER SIXTOS	35	13.89%	Write-In	18	0.57%
NPP - MICHAEL HOVE	24	9.52%	<b>Total ...</b>	<b>3,170</b>	<b>100.00%</b>
NPP - BEAU CLARK	32	12.70%	<b>BURTON ESD Gov Brd Mbr Area 2</b>	2/2	100.00%
<b>NPP - KRISTY LOUISE MITCHELL</b>	<b>89</b>	<b>35.32%</b>	<b>NPP - OBDULIA GUZMAN ALVARADO</b>	<b>328</b>	<b>52.06%</b>
			NPP - KATHY GUTIERREZ	297	47.14%

November 8, 2016

## Summary Report

## TULARE COUNTY

B-2

## FINAL OFFICIAL RESULTS

<b>BURTON ESD Gov Brd Mbr Area 2 (cont)</b>	2/2	100.00%
Write-In	5	0.79%
<b>Total ...</b>	<b>630</b>	<b>100.00%</b>

<b>BURTON ESD Gov Brd Mbr Area 5</b>	8/8	100.00%
NPP - VIKKI CERVANTES	451	45.19%
NPP - JOHN BURKEY	543	54.41%
Write-In	4	0.40%
<b>Total ...</b>	<b>998</b>	<b>100.00%</b>

<b>EARLIMART ESD Gov Brd Mbr</b>	3/3	100.00%
NPP - ABIGAIL SOLIS	421	27.59%
NPP - YOLANDA DURAN	321	21.04%
NPP - RUBY GARCIA	340	22.28%
NPP - VICKI MENDOZA	268	17.56%
NPP - VICTOR BUENO	172	11.27%
Write-In	4	0.26%
<b>Total ...</b>	<b>1,526</b>	<b>100.00%</b>

<b>HOT SPRINGS ESD Gov Brd Mbr</b>	1/1	100.00%
NPP - JEANIE ROSE	57	25.11%
NPP - TIFFANY THORNTON	82	36.12%
NPP - JEANETTE BISCHOFF	88	38.77%
Write-In	0	0.00%
<b>Total ...</b>	<b>227</b>	<b>100.00%</b>

<b>RICHGROVE ESD Gov Brd Mbr</b>	2/2	100.00%
NPP - JOSEPHINE B. VALENCIA	70	13.33%
NPP - YANELI VILLAGOMEZ CARRILLO	148	28.19%
NPP - HIPOLITO "PAUL" CERVANTES	164	31.24%
NPP - MARTHA MARTINEZ	134	25.52%
Write-In	9	1.71%
<b>Total ...</b>	<b>525</b>	<b>100.00%</b>

<b>SUNNYSIDE UNION ESD Gov Brd Mbr Ar</b>	2/2	100.00%
NPP - RUDY RUIZ	22	34.92%
NPP - ANDY MANNING	25	39.68%
NPP - JANE MİKLES	15	23.81%
Write-In	1	1.59%
<b>Total ...</b>	<b>63</b>	<b>100.00%</b>

<b>SUNNYSIDE UNION ESD Gov Brd Mbr Ar</b>	5/5	100.00%
NPP - HUMBERTO QUEZADA	78	59.09%
NPP - RAQUEL HERNANDEZ	54	40.91%
Write-In	0	0.00%
<b>Total ...</b>	<b>132</b>	<b>100.00%</b>

<b>WAUKENA JOINT UNION ESD Gov Brd M</b>	2/2	100.00%
NPP - MIKE A. LEWIS	95	35.06%
NPP - CIRILA MORA	55	20.30%

<b>WAUKENA JOINT UNION ESD Gov Brd M</b>	2/2	100.00%
NPP - JOE MACHADO	113	41.70%
Write-In	8	2.95%
<b>Total ...</b>	<b>271</b>	<b>100.00%</b>

<b>WOODVILLE UNION ESD Gov Brd Mbr</b>	10/10	100.00%
NPP - DIANA OCEGUERA-MARTINEZ	97	20.25%
NPP - ANTHONY (COSTA) SALEH-MOSLEH	80	16.70%
NPP - MARIA C. GONZALEZ DE PINEDA	60	12.53%
NPP - FABIOLA GUERRERO	85	17.75%
NPP - MARIA LOPEZ	68	14.20%
NPP - AMANDA JANAE MEDINA	83	17.33%
Write-In	6	1.25%
<b>Total ...</b>	<b>479</b>	<b>100.00%</b>

<b>WOODLAKE USD Gov Brd Mbr TA C</b>	4/4	100.00%
NPP - J. ANTHONY PEREZ	236	58.71%
NPP - RALPH M. CHAPMAN, III	164	40.80%
Write-In	2	0.50%
<b>Total ...</b>	<b>402</b>	<b>100.00%</b>

<b>WOODLAKE USD Gov Brd Mbr TA F</b>	4/4	100.00%
NPP - EDMUND PEÑA	393	68.83%
NPP - DEAN TAYLOR	176	30.82%
Write-In	2	0.35%
<b>Total ...</b>	<b>571</b>	<b>100.00%</b>

<b>COUNTY SUPERVISOR 1st District</b>	72/72	100.00%
NPP - DENNIS SMITH	10,590	48.93%
NPP - KUYLER CROCKER	10,885	50.30%
Write-In	167	0.77%
<b>Total ...</b>	<b>21,642</b>	<b>100.00%</b>

<b>CITY OF DINUBA Member, City Council V</b>	1/1	100.00%
NPP - ROBERT ROCCA	390	38.50%
NPP - LINDA LAUNER	618	61.01%
Write-In	5	0.49%
<b>Total ...</b>	<b>1,013</b>	<b>100.00%</b>

<b>CITY OF FARMERSVILLE Member, City C</b>	3/3	100.00%
NPP - CARRIE ELAINE ORTIZ	537	24.12%
NPP - ROSA M. VASQUEZ	891	40.03%
NPP - GREGORIO GOMEZ	784	35.22%
Write-In	14	0.63%
<b>Total ...</b>	<b>2,226</b>	<b>100.00%</b>

<b>CITY OF PORTERVILLE Member, City Co</b>	18/18	100.00%
NPP - BRIAN E. WARD	6,182	24.00%
NPP - AUSTIN DRAKE SLATER	3,407	13.23%
NPP - RICHARD M. STADTHERR	3,631	14.10%

**TULARE COUNTY  
REGISTRAR OF VOTERS**

5951 South Mooney Blvd. – Visalia, CA 93277  
TEL: (559) 624-7300 FAX: (559) 737-4498  
www.tularecoelections.org



B-3  
**RITA A. WOODARD**  
Registrar of Voters

Ann Turner, Elections Division Manager  
Emily Oliveira, Deputy Elections Supervisor

Office Hours:  
Monday - Thursday 7:30 AM to 5:30 PM and Friday 8:00 AM to Noon

December 3, 2016

**OFFICIAL RESULTS – CITY OF PORTERVILLE, CITY COUNCIL**

Due to an annexation of voters into the City of Porterville that occurred September 2015, but was not reported to the Tulare County Registrar of Voters Office until October 25, 2016, 319 voters were identified as being eligible to vote in the City of Porterville, City Council contest. These voters were mailed a supplemental ballot and instructions to return their Supplemental Ballot in addition to their official November 8, 2016 General Election Ballot. The supplemental ballots were manually tallied and added to the contest tallies generated by the voting system. The official results are as follows:

Voting System Tally Results


BRIAN E. WARD	6,182
AUSTIN DRAKE SLATER	3,407
RICHARD M. STADTHERR	3,631
MONTE REYES	3,853
SHELBY AKIN	2,650
MARTHA A. FLORES	5,945

Manual Tally Results

BRIAN E. WARD	78
AUSTIN DRAKE SLATER	48
RICHARD M. STADTHERR	56
MONTE REYES	44
SHELBY AKIN	36
MARTHA A. FLORES	77

Official Results

BRIAN E. WARD	6,260
AUSTIN DRAKE SLATER	3,455
RICHARD M. STADTHERR	3,687
MONTE REYES	3,897
SHELBY AKIN	2,686
MARTHA A. FLORES	6,022

  
Rita A. Woodard  
Registrar of Voters

November 8, 2016

## Summary Report

## TULARE COUNTY

B-4

## FINAL OFFICIAL RESULTS

<b>CITY OF PORTERVILLE Member, City Co</b>	18/18	100.00%
<b>NPP - MONTE REYES</b>	3,853	14.96%
<b>NPP - SHELBY AKIN</b>	2,650	10.29%
<b>NPP - MARTHA A. FLORES</b>	5,945	23.08%
<b>Write-In</b>	92	0.36%
<b>Total ...</b>	25,760	100.00%

<b>CITY OF TULARE Member, City Council A</b>	5/5	100.00%
<b>NPP - JOSE SIGALA</b>	1,455	74.35%
<b>NPP - SHEA GOWIN</b>	494	25.24%
<b>Write-In</b>	8	0.41%
<b>Total ...</b>	1,957	100.00%

<b>CITY OF TULARE Member, City Council A</b>	7/7	100.00%
<b>NPP - PHILIP M. SMITH</b>	706	27.72%
<b>NPP - CARLTON JONES</b>	1,823	71.57%
<b>Write-In</b>	18	0.71%
<b>Total ...</b>	2,547	100.00%

<b>CITY OF TULARE Member, City Council A</b>	6/6	100.00%
<b>NPP - CRAIG VEJVODA</b>	1,803	39.44%
<b>NPP - GREG NUNLEY</b>	1,819	39.79%
<b>NPP - SUZANNA "SAM" AGUILERA-MARRERO</b>	584	12.78%
<b>NPP - MARGEE FALLERT</b>	342	7.48%
<b>Write-In</b>	23	0.50%
<b>Total ...</b>	4,571	100.00%

<b>CITY OF VISALIA Member, City Council C</b>	9/9	100.00%
<b>NPP - ADAM PECK</b>	4,169	42.83%
<b>NPP - PHIL COX</b>	5,499	56.50%
<b>Write-In</b>	65	0.67%
<b>Total ...</b>	9,733	100.00%

<b>CITY OF VISALIA Member, City Council C</b>	10/10	100.00%
<b>NPP - "AA" ADAM J. ARAKELIAN</b>	2,836	33.87%
<b>NPP - SUSANNE MARCUS GUNDY</b>	935	11.17%
<b>NPP - BOB LINK</b>	4,527	54.06%
<b>Write-In</b>	76	0.91%
<b>Total ...</b>	8,374	100.00%

<b>CITY OF WOODLAKE Member, City Coun</b>	4/4	100.00%
<b>NPP - FLORENCIO JR GUERRA</b>	469	23.49%
<b>NPP - WILLIAM H. LEWIS</b>	250	12.52%
<b>NPP - RUDY MENDOZA</b>	585	29.29%
<b>NPP - JOE MARTINEZ</b>	683	34.20%
<b>Write-In</b>	10	0.50%
<b>Total ...</b>	1,997	100.00%

<b>GOSHEN COMMUNITY SERVICES Directo</b>	4/4	100.00%
<b>NPP - STEPHEN J. PALERMO</b>	295	37.06%

<b>GOSHEN COMMUNITY SERVICES Directo</b>	4/4	100.00%
<b>NPP - HELEN GONZALEZ</b>	275	34.55%
<b>NPP - KATHERYN GARZA</b>	217	27.26%
<b>Write-In</b>	9	1.13%
<b>Total ...</b>	796	100.00%

<b>POPLAR COMMUNITY SERVICES Directo</b>	4/4	100.00%
<b>NPP - ARTURO RODRIGUEZ LEON</b>	106	46.70%
<b>NPP - ARNO RAMIREZ</b>	31	13.66%
<b>NPP - PAUL M. CANO</b>	47	20.70%
<b>NPP - JANIE TALAMANTEZ</b>	38	16.74%
<b>Write-In</b>	5	2.20%
<b>Total ...</b>	227	100.00%

<b>KINGS RIVER CONSERVATION Director I</b>	2/2	100.00%
<b>NPP - DOUG RAYNER</b>	0	0.00%
<b>NPP - CEIL W. HOWE, JR</b>	0	0.00%
<b>Write-In</b>	0	0.00%
<b>Total ...</b>	0	0.00%

<b>KAWEAH DELTA HEALTH CARE Director</b>	16/16	100.00%
<b>NPP - HERBERT HAWKINS</b>	4,042	56.71%
<b>NPP - ELBIA LUZ FERNANDEZ</b>	3,024	42.43%
<b>Write-In</b>	61	0.86%
<b>Total ...</b>	7,127	100.00%

<b>KAWEAH DELTA HEALTH CARE Director</b>	18/18	100.00%
<b>NPP - JOHN HIPSKIND</b>	7,991	63.91%
<b>NPP - ROBERT GILSON</b>	4,448	35.58%
<b>Write-In</b>	64	0.51%
<b>Total ...</b>	12,503	100.00%

<b>KAWEAH DELTA HEALTH CARE Director</b>	13/13	100.00%
<b>NPP - TERESA RAMOS</b>	3,258	48.95%
<b>NPP - NEVIN HOUSE</b>	3,345	50.26%
<b>Write-In</b>	53	0.80%
<b>Total ...</b>	6,656	100.00%

<b>LINDSAY LOCAL HOSPITAL Director</b>	13/13	100.00%
<b>NPP - IVET ZAMUDIO SORIA</b>	1,514	24.74%
<b>NPP - THERESA HURTADO</b>	1,154	18.86%
<b>NPP - VIRGINIA LOYA</b>	1,110	18.14%
<b>NPP - W. MICHAEL LENIHAN</b>	1,145	18.71%
<b>NPP - GREG MC QUEEN</b>	1,178	19.25%
<b>Write-In</b>	19	0.31%
<b>Total ...</b>	6,120	100.00%

<b>NORTH KERN-SOUTH TULARE HEALTH</b>	11/11	100.00%
<b>NPP - LORENE HILL</b>	672	33.09%
<b>NPP - JAIME S. MENDOZA</b>	925	45.54%

November 8, 2016

## Summary Report

TULARE COUNTY

B-5

## FINAL OFFICIAL RESULTS

<b>NORTH KERN-SOUTH TULARE HEALTH</b>	11/11	100.00%	<b>DEER CREEK STORM WATER Director</b>	6/6	100.00%
NPP - RALPH D. MARKHAM	430	21.17%	NPP - JACK MITCHELL	104	62.28%
Write-In	4	0.20%	NPP - LEANNE E. JACKSON	63	37.72%
<b>Total ...</b>	<b>2,031</b>	<b>100.00%</b>	Write-In	0	0.00%
			<b>Total ...</b>	<b>167</b>	<b>100.00%</b>
<b>SIERRA VIEW DISTRICT HOSPITAL Direc</b>	54/54	100.00%	<b>PROPOSITION 51</b>	252/252	100.00%
NPP - DANIEL S. SMITH	9,115	24.51%	YES	56,356	50.90%
NPP - GAURANG "DOCTOR" PANDYA	11,059	29.73%	NO	54,367	49.10%
NPP - VONN R. CHRISTENSON	7,889	21.21%	<b>Total ...</b>	<b>110,723</b>	<b>100.00%</b>
NPP - RAKESH JINDAL	9,007	24.22%			
Write-In	124	0.33%	<b>PROPOSITION 52</b>	252/252	100.00%
<b>Total ...</b>	<b>37,194</b>	<b>100.00%</b>	YES	68,911	62.62%
			NO	41,132	37.38%
<b>TULARE LOCAL HEALTHCARE Director ,</b>	7/7	100.00%	<b>Total ...</b>	<b>110,043</b>	<b>100.00%</b>
NPP - LAURA GADKE	905	38.30%	<b>PROPOSITION 53</b>	252/252	100.00%
NPP - MICHAEL G. JAMAICA	1,446	61.19%	YES	59,430	54.72%
Write-In	12	0.51%	NO	49,173	45.28%
<b>Total ...</b>	<b>2,363</b>	<b>100.00%</b>	<b>Total ...</b>	<b>108,603</b>	<b>100.00%</b>
<b>TULARE LOCAL HEALTHCARE Director ,</b>	11/11	100.00%	<b>PROPOSITION 54</b>	252/252	100.00%
NPP - KEVIN NORTHCRAFT	2,812	64.55%	YES	68,555	63.41%
NPP - SHERRIE BELL	1,508	34.62%	NO	39,561	36.59%
Write-In	36	0.83%	<b>Total ...</b>	<b>108,116</b>	<b>100.00%</b>
<b>Total ...</b>	<b>4,356</b>	<b>100.00%</b>	<b>PROPOSITION 55</b>	252/252	100.00%
<b>PORTERVILLE IRRIGATION Director Div</b>	6/6	100.00%	YES	59,696	54.07%
NPP - TIM WITZEL	147	80.77%	NO	50,699	45.93%
NPP - DENNIS L. SCHNEIDER	35	19.23%	<b>Total ...</b>	<b>110,395</b>	<b>100.00%</b>
Write-In	0	0.00%			
<b>Total ...</b>	<b>182</b>	<b>100.00%</b>	<b>PROPOSITION 56</b>	252/252	100.00%
<b>PORTERVILLE IRRIGATION Director Div</b>	5/5	100.00%	YES	57,093	50.70%
NPP - STAN KELLY	63	11.75%	NO	55,508	49.30%
NPP - ED CHAMBERS	472	88.06%	<b>Total ...</b>	<b>112,601</b>	<b>100.00%</b>
Write-In	1	0.19%			
<b>Total ...</b>	<b>536</b>	<b>100.00%</b>	<b>PROPOSITION 57</b>	252/252	100.00%
<b>OROSI MEMORIAL Director Veteran Seat</b>	8/8	100.00%	YES	49,782	44.92%
NPP - ROGER NORTON	910	41.33%	NO	61,030	55.08%
NPP - JACOB AVILA HUERTA	1,269	57.63%	<b>Total ...</b>	<b>110,812</b>	<b>100.00%</b>
Write-In	23	1.04%			
<b>Total ...</b>	<b>2,202</b>	<b>100.00%</b>	<b>PROPOSITION 58</b>	252/252	100.00%
<b>CUTLER PUBLIC UTILITY Director Seat 2</b>	3/3	100.00%	YES	68,421	61.74%
NPP - ROBERT RODRIGUEZ	222	44.76%	NO	42,397	38.26%
NPP - LEONARD R. ENCINAS	268	54.03%	<b>Total ...</b>	<b>110,818</b>	<b>100.00%</b>
Write-In	6	1.21%			
<b>Total ...</b>	<b>496</b>	<b>100.00%</b>	<b>PROPOSITION 59</b>	252/252	100.00%
			YES	40,094	37.78%

November 8, 2016

Summary Report

TULARE COUNTY

B-6

## FINAL OFFICIAL RESULTS

<b>PROPOSITION 59 (cont'd...)</b>	252/252	100.00%	<b>MEASURE K -EXETER USD</b>	16/16	100.00%
NO	66,023	62.22%	BONDS YES	2,715	60.56%
			BONDS NO	1,768	39.44%
Total ...	106,117	100.00%	Total ...	4,483	100.00%
<b>PROPOSITION 60</b>	252/252	100.00%	<b>MEASURE W -HANFORD JT UNION HS</b>	4/4	100.00%
YES	47,101	43.35%	BONDS YES	33	41.77%
NO	61,559	56.65%	BONDS NO	46	58.23%
Total ...	108,660	100.00%	Total ...	79	100.00%
<b>PROPOSITION 61</b>	252/252	100.00%	<b>MEASURE L -BURTON ESD</b>	14/14	100.00%
YES	36,166	32.95%	BONDS YES	2,640	57.25%
NO	73,592	67.05%	BONDS NO	1,971	42.75%
Total ...	109,758	100.00%	Total ...	4,611	100.00%
<b>PROPOSITION 62</b>	252/252	100.00%	<b>MEASURE M -EARLIMART ESD</b>	3/3	100.00%
YES	35,881	32.48%	BONDS YES	820	84.28%
NO	74,601	67.52%	BONDS NO	153	15.72%
Total ...	110,482	100.00%	Total ...	973	100.00%
<b>PROPOSITION 63</b>	252/252	100.00%	<b>MEASURE N -CITY OF VISALIA</b>	45/45	100.00%
YES	45,971	41.37%	YES	25,920	65.26%
NO	65,162	58.63%	NO	13,800	34.74%
Total ...	111,133	100.00%	Total ...	39,720	100.00%
<b>PROPOSITION 64</b>	252/252	100.00%	<b>MEASURE B -KINGSBURG HEALTH CAR</b>	1/1	100.00%
YES	50,531	45.00%	YES	205	43.80%
NO	61,760	55.00%	NO	263	56.20%
Total ...	112,291	100.00%	Total ...	468	100.00%
<b>PROPOSITION 65</b>	252/252	100.00%			
YES	41,771	38.11%			
NO	67,842	61.89%			
Total ...	109,613	100.00%			
<b>PROPOSITION 66</b>	252/252	100.00%			
YES	57,682	53.88%			
NO	49,368	46.12%			
Total ...	107,050	100.00%			
<b>PROPOSITION 67</b>	252/252	100.00%			
YES	39,035	35.32%			
NO	71,469	64.68%			
Total ...	110,504	100.00%			
<b>MEASURE J -KERN COMM COLLEGE</b>	72/72	100.00%			
BONDS YES	14,304	64.99%			
BONDS NO	7,706	35.01%			
Total ...	22,010	100.00%			

# Appendix C

## Precinct Cross Reference List



# Regular/Absentee/Voting Pct Xref (Summary - Regular Pct Order)

General Election - 11/8/2016

Regular Precinct	Absentee	Voting Precinct	MB?	Bal Type	Regular Precinct	Absentee	Voting Precinct	MB?	Bal Type
102001 Exeter	8102801	102801 - MB EXETER	Yes	1	102042 Exeter	8102801	102801 - MB EXETER	Yes	1
102002 Exeter	8102801	102801 - MB EXETER	Yes	1	102043 Exeter	8102801	102801 - MB EXETER	Yes	1
102003 Exeter	8102801	102801 - MB EXETER	Yes	1	103001 Lindsay	8103801	103801 - MB LINDSAY	Yes	4
102004 Exeter	8102004	102004 - EXETER MEM 1		1	103002 Lindsay	8103801	103801 - MB LINDSAY	Yes	4
102005 Exeter	8102802	102802 - MB EXETER	Yes	2	103003 Lindsay	8103003	103003 - LINDSAY MEM		4
102006 Exeter	8102801	102801 - MB EXETER	Yes	1	103004 Lindsay	8103801	103801 - MB LINDSAY	Yes	4
102007 Exeter	8102801	102801 - MB EXETER	Yes	1	103005 Lindsay	8103801	103801 - MB LINDSAY	Yes	4
102008 Exeter	8102801	102801 - MB EXETER	Yes	1	103006 Lindsay	8103003	103003 - LINDSAY MEM		4
102009 Exeter	8102801	102801 - MB EXETER	Yes	1	103007 Lindsay	8103801	103801 - MB LINDSAY	Yes	4
102010 Exeter	8102801	102801 - MB EXETER	Yes	1	103008 Lindsay	8103801	103801 - MB LINDSAY	Yes	4
102011 Exeter	8102801	102801 - MB EXETER	Yes	1	103009 Lindsay	8103801	103801 - MB LINDSAY	Yes	4
102012 Exeter	8102801	102801 - MB EXETER	Yes	1	103010 Lindsay	8103801	103801 - MB LINDSAY	Yes	4
102013 Exeter	8102801	102801 - MB EXETER	Yes	1	103011 Lindsay	8103801	103801 - MB LINDSAY	Yes	4
102014 Exeter	8102801	102801 - MB EXETER	Yes	1	103012 Lindsay	8103801	103801 - MB LINDSAY	Yes	4
102015 Exeter	8102801	102801 - MB EXETER	Yes	1	103013 Lindsay	8103801	103801 - MB LINDSAY	Yes	4
102016 Exeter	8102004	102004 - EXETER MEM 1		1	103014 Lindsay	8103801	103801 - MB LINDSAY	Yes	4
102017 Exeter	8102801	102801 - MB EXETER	Yes	1	103015 Lindsay	8103801	103801 - MB LINDSAY	Yes	4
102018 Exeter	8102801	102801 - MB EXETER	Yes	1	103016 Lindsay	8103801	103801 - MB LINDSAY	Yes	4
102020 Exeter	8102801	102801 - MB EXETER	Yes	1	103017 Lindsay	8103801	103801 - MB LINDSAY	Yes	4
102021 Exeter	8102801	102801 - MB EXETER	Yes	1	103018 Lindsay	8103801	103801 - MB LINDSAY	Yes	4
102022 Exeter	8102022	102022 - EXETER MEM 2		2	103019 Lindsay	8103801	103801 - MB LINDSAY	Yes	4
102023 Exeter	8102801	102801 - MB EXETER	Yes	1	103020 Lindsay	8103801	103801 - MB LINDSAY	Yes	4
102024 Exeter	8102802	102802 - MB EXETER	Yes	2	103021 Lindsay	8103801	103801 - MB LINDSAY	Yes	4
102025 Exeter	8102801	102801 - MB EXETER	Yes	1	103022 Lindsay	8103801	103801 - MB LINDSAY	Yes	4
102026 Exeter	8102801	102801 - MB EXETER	Yes	1	103023 Lindsay	8103801	103801 - MB LINDSAY	Yes	4
102027 Exeter	8102801	102801 - MB EXETER	Yes	1	103024 Lindsay	8103801	103801 - MB LINDSAY	Yes	4
102028 Exeter	8102801	102801 - MB EXETER	Yes	1	103025 Lindsay	8103801	103801 - MB LINDSAY	Yes	4
102029 Exeter	8102801	102801 - MB EXETER	Yes	1	103026 Lindsay	8103801	103801 - MB LINDSAY	Yes	4
102030 Exeter	8102801	102801 - MB EXETER	Yes	1	103027 Lindsay	8103801	103801 - MB LINDSAY	Yes	4
102031 Exeter	8102801	102801 - MB EXETER	Yes	1	103028 Lindsay	8103801	103801 - MB LINDSAY	Yes	4
102032 Exeter	8102801	102801 - MB EXETER	Yes	1	106001 Visalia	8106801	106801 - MB VISALIA	Yes	5
102033 Exeter	8102801	102801 - MB EXETER	Yes	1	106002 Visalia	8106002	106002 - SIERRA BAPTIST 2		6
102034 Exeter	8102801	102801 - MB EXETER	Yes	1	106003 Visalia	8106003	106003 - CAL FIRE 1		6
102035 Exeter	8102801	102801 - MB EXETER	Yes	1	106004 Visalia	8106004	106004 - SIERRA BAPTIST 1		5
102036 Exeter	8102802	102802 - MB EXETER	Yes	2	106005 Visalia	8106003	106003 - CAL FIRE 1		6
102037 Exeter	8102802	102802 - MB EXETER	Yes	2	106006 Visalia	8106004	106004 - SIERRA BAPTIST 1		5
102038 Exeter	8102803	102803 - MB EXETER	Yes	3	106007 Visalia	8106007	106007 - CAL FIRE 2		6
102039 Exeter	8102803	102803 - MB EXETER	Yes	3	106008 Visalia	8106802	106802 - MB VISALIA	Yes	6
102040 Exeter	8102801	102801 - MB EXETER	Yes	1	106009 Visalia	8106007	106007 - CAL FIRE 2		6
102041 Exeter	8102801	102801 - MB EXETER	Yes	1	106010 Visalia	8106004	106004 - SIERRA BAPTIST 1		5



Regular Precinct	Absentee	Voting Precinct	MB?	Bal Type	Regular Precinct	Absentee	Voting Precinct	MB?	Bal Type
106011 Visalia	8106002	106002 - SIERRA BAPTIST 2		6	199008 Tulare	8199807	199807 - MB SUNDALE	Yes	12
106012 Visalia	8106802	106802 - MB VISALIA	Yes	6	199009 Tulare	8199810	199810 - MB TULARE	Yes	13
106013 Visalia	8106802	106802 - MB VISALIA	Yes	6	199010 Tulare	8199807	199807 - MB SUNDALE	Yes	12
106014 Visalia	8106002	106002 - SIERRA BAPTIST 2		6	199011 Woodville	8199807	199807 - MB SUNDALE	Yes	12
106015 Visalia	8106002	106002 - SIERRA BAPTIST 2		6	199012 Strathmore	8199809	199809 - MB STRATHMORE	Yes	13
106016 Visalia	8106002	106002 - SIERRA BAPTIST 2		6	199013 Strathmore	8199809	199809 - MB STRATHMORE	Yes	13
106017 Visalia	8106801	106801 - MB VISALIA	Yes	5	199014 Strathmore	8199809	199809 - MB STRATHMORE	Yes	13
106901 Visalia	8106901	106901 - GRACE COMMUNITY 1		7	199015 Strathmore	8199811	199811 - MB STRATHMORE	Yes	14
106902 Visalia	8106901	106901 - GRACE COMMUNITY 1		7	199016 Strathmore	8199811	199811 - MB STRATHMORE	Yes	14
106903 Visalia	8106901	106901 - GRACE COMMUNITY 1		7	199017 Woodville	8199812	199812 - MB WOODVILLE	Yes	15
106904 Visalia	8106901	106901 - GRACE COMMUNITY 1		7	199018 Woodville	8199813	199813 - MB WOODVILLE	Yes	16
106905 Visalia	8106803	106803 - MB VISALIA	Yes	7	199019 Woodville	8199812	199812 - MB WOODVILLE	Yes	15
106906 Visalia	8106901	106901 - GRACE COMMUNITY 1		7	199020 Visalia	8199805	199805 - MB FARMERSVILLE	Yes	3
106907 Visalia	8106907	106907 - GRACE COMMUNITY 2		7	199021 Lindsay	8199806	199806 - MB LINDSAY	Yes	4
106908 Visalia	8106803	106803 - MB VISALIA	Yes	7	199022 Woodville	8199812	199812 - MB WOODVILLE	Yes	15
106909 Visalia	8106907	106907 - GRACE COMMUNITY 2		7	199023 Woodville	8199812	199812 - MB WOODVILLE	Yes	15
106910 Visalia	8106901	106901 - GRACE COMMUNITY 1		7	199024 Woodville	8199812	199812 - MB WOODVILLE	Yes	15
106911 Visalia	8106803	106803 - MB VISALIA	Yes	7	199025 Woodville	8199812	199812 - MB WOODVILLE	Yes	15
106912 Visalia	8106907	106907 - GRACE COMMUNITY 2		7	199026 Strathmore	8199809	199809 - MB STRATHMORE	Yes	13
106913 Visalia	8106803	106803 - MB VISALIA	Yes	7	199027 Visalia	8199814	199814 - MB VISALIA	Yes	17
106914 Visalia	8106804	106804 - MB VISALIA	Yes	8	199028 Woodville	8199812	199812 - MB WOODVILLE	Yes	15
106915 Visalia	8106803	106803 - MB VISALIA	Yes	7	199029 Tulare	8199804	199804 - MB FARMERSVILLE	Yes	3
106916 Visalia	8106804	106804 - MB VISALIA	Yes	8	199030 Woodville	8199812	199812 - MB WOODVILLE	Yes	15
106917 Visalia	8106803	106803 - MB VISALIA	Yes	7	199031 Woodville	8199812	199812 - MB WOODVILLE	Yes	15
106918 Visalia	8106802	106802 - MB VISALIA	Yes	6	199032 Woodville	8199812	199812 - MB WOODVILLE	Yes	15
106920 Visalia	8106907	106907 - GRACE COMMUNITY 2		7	199033 Woodville	8199812	199812 - MB WOODVILLE	Yes	15
108001 Farmersville	8108801	108801 - MB FARMERSVILLE	Yes	9	199034 Tulare	8199805	199805 - MB FARMERSVILLE	Yes	3
108002 Farmersville	8108801	108801 - MB FARMERSVILLE	Yes	9	199035 Tulare	8199808	199808 - MB TULARE	Yes	12
108003 Farmersville	8108801	108801 - MB FARMERSVILLE	Yes	9	199036 Woodville	8199815	199815 - MB WOODVILLE	Yes	18
108004 Farmersville	8108801	108801 - MB FARMERSVILLE	Yes	9	199037 Woodville	8199812	199812 - MB WOODVILLE	Yes	15
108005 Farmersville	8108005	108005 - FARMERSVILLE CI HALL		10	199038 Woodville	8199812	199812 - MB WOODVILLE	Yes	15
108006 Farmersville	8108005	108005 - FARMERSVILLE CI HALL		10	199039 Woodville	8199812	199812 - MB WOODVILLE	Yes	15
108007 Farmersville	8108005	108005 - FARMERSVILLE CI HALL		10	199040 Woodville	8199812	199812 - MB WOODVILLE	Yes	15
108008 Farmersville	8108005	108005 - FARMERSVILLE CI HALL		10	199041 Visalia	8199817	199817 - MB VISALIA	Yes	19
108009 Farmersville	8108802	108802 - MB FARMERSVILLE	Yes	11	199101 Farmersville	8199818	199818 - MB FARMERSVILLE	Yes	20
108010 Farmersville	8108005	108005 - FARMERSVILLE CI HALL		10	199102 Visalia	8199805	199805 - MB FARMERSVILLE	Yes	3
199001 Farmersville	8199804	199804 - MB FARMERSVILLE	Yes	3	199103 Farmersville	8199804	199804 - MB FARMERSVILLE	Yes	3
199002 Farmersville	8199805	199805 - MB FARMERSVILLE	Yes	3	199104 Farmersville	8199805	199805 - MB FARMERSVILLE	Yes	3
199003 Farmersville	8199805	199805 - MB FARMERSVILLE	Yes	3	199105 Visalia	8199805	199805 - MB FARMERSVILLE	Yes	3
199004 Visalia	8199805	199805 - MB FARMERSVILLE	Yes	3	199106 Farmersville	8199805	199805 - MB FARMERSVILLE	Yes	3
199005 Sundale	8199807	199807 - MB SUNDALE	Yes	12	199107 Farmersville	8199802	199802 - MB LINDSAY	Yes	1
199006 Tulare	8199808	199808 - MB TULARE	Yes	12	199108 Farmersville	8199819	199819 - MB FARMERSVILLE	Yes	20
199007 Sundale	8199807	199807 - MB SUNDALE	Yes	12	199109 Farmersville	8199818	199818 - MB FARMERSVILLE	Yes	20

Regular Precinct	Absentee	Voting Precinct	MB?	Bal Type	Regular Precinct	Absentee	Voting Precinct	MB?	Bal Type
199110 Visalia	8199817	199817 - MB VISALIA	Yes	19	199320 Three Rivers	8199320	199320 - THREE RIVERS MEM 1		25
199111 Visalia	8199817	199817 - MB VISALIA	Yes	19	199321 Three Rivers	8199320	199320 - THREE RIVERS MEM 1		25
199112 Visalia	8199817	199817 - MB VISALIA	Yes	19	199322 Woodlake	8199829	199829 - MB THREE RIVERS	Yes	26
199113 Farmersville	8199817	199817 - MB VISALIA	Yes	19	199323 Three Rivers	8199829	199829 - MB THREE RIVERS	Yes	26
199114 Visalia	8199817	199817 - MB VISALIA	Yes	19	199324 Yokohl Valley	8199822	199822 - MB YOKOHL VALLEY	Yes	22
199115 Farmersville	8199816	199816 - MB FARMERSVILLE	Yes	19	199325 Three Rivers	8199829	199829 - MB THREE RIVERS	Yes	26
199116 Farmersville	8199817	199817 - MB VISALIA	Yes	19	199326 Three Rivers	8199829	199829 - MB THREE RIVERS	Yes	26
199117 Farmersville	8199820	199820 - MB FARMERSVILLE	Yes	21	199327 Three Rivers	8199829	199829 - MB THREE RIVERS	Yes	26
199118 Farmersville	8199821	199821 - MB FARMERSVILLE	Yes	21	199328 Three Rivers	8199829	199829 - MB THREE RIVERS	Yes	26
199119 Farmersville	8199821	199821 - MB FARMERSVILLE	Yes	21	199329 Three Rivers	8199829	199829 - MB THREE RIVERS	Yes	26
199120 Farmersville	8199821	199821 - MB FARMERSVILLE	Yes	21	199330 Three Rivers	8199829	199829 - MB THREE RIVERS	Yes	26
199121 Farmersville	8199821	199821 - MB FARMERSVILLE	Yes	21	199331 Three Rivers	8199827	199827 - MB LEMON COVE	Yes	25
199122 Visalia	8199817	199817 - MB VISALIA	Yes	19	199332 Three Rivers	8199827	199827 - MB LEMON COVE	Yes	25
199123 Visalia	8199817	199817 - MB VISALIA	Yes	19	199333 Three Rivers	8199828	199828 - MB THREE RIVERS	Yes	25
199124 Farmersville	8199802	199802 - MB LINDSAY	Yes	1	199334 Woodlake	8199829	199829 - MB THREE RIVERS	Yes	26
199125 Visalia	8199817	199817 - MB VISALIA	Yes	19	199335 Three Rivers	8199829	199829 - MB THREE RIVERS	Yes	26
199126 Visalia	8199817	199817 - MB VISALIA	Yes	19	199336 Lemon Cove	8199826	199826 - MB LEMON COVE	Yes	24
199127 Visalia	8199817	199817 - MB VISALIA	Yes	19	199337 Lemon Cove	8199826	199826 - MB LEMON COVE	Yes	24
199129 Visalia	8199805	199805 - MB FARMERSVILLE	Yes	3	199338 Three Rivers	8199828	199828 - MB THREE RIVERS	Yes	25
199130 Visalia	8199805	199805 - MB FARMERSVILLE	Yes	3	199339 Three Rivers	8199828	199828 - MB THREE RIVERS	Yes	25
199132 Visalia	8199805	199805 - MB FARMERSVILLE	Yes	3	199340 Lemon Cove	8199827	199827 - MB LEMON COVE	Yes	25
199133 Farmersville	8199817	199817 - MB VISALIA	Yes	19	199341 Lemon Cove	8199827	199827 - MB LEMON COVE	Yes	25
199135 Visalia	8199817	199817 - MB VISALIA	Yes	19	199342 Lemon Cove	8199828	199828 - MB THREE RIVERS	Yes	25
199136 Visalia	8199817	199817 - MB VISALIA	Yes	19	199343 Lemon Cove	8199828	199828 - MB THREE RIVERS	Yes	25
199301 Yokohl Valley	8199822	199822 - MB YOKOHL VALLEY	Yes	22	199344 Three Rivers	8199829	199829 - MB THREE RIVERS	Yes	26
199302 Yokohl Valley	8199824	199824 - MB YOKOHL VALLEY	Yes	23	199345 Three Rivers	8199829	199829 - MB THREE RIVERS	Yes	26
199303 Yokohl Valley	8199822	199822 - MB YOKOHL VALLEY	Yes	22	199347 Three Rivers	8199827	199827 - MB LEMON COVE	Yes	25
199304 Three Rivers	8199825	199825 - MB THREE RIVERS	Yes	24	199348 Three Rivers	8199827	199827 - MB LEMON COVE	Yes	25
199305 Lemon Cove	8199827	199827 - MB LEMON COVE	Yes	25	199349 Three Rivers	8199827	199827 - MB LEMON COVE	Yes	25
199306 Three Rivers	8199827	199827 - MB LEMON COVE	Yes	25	199350 Three Rivers	8199825	199825 - MB THREE RIVERS	Yes	24
199307 Three Rivers	8199307	199307 - THREE RIVERS MEM 2		26	199351 Lemon Cove	8199827	199827 - MB LEMON COVE	Yes	25
199308 Three Rivers	8199827	199827 - MB LEMON COVE	Yes	25	199352 Lemon Cove	8199827	199827 - MB LEMON COVE	Yes	25
199309 Three Rivers	8199829	199829 - MB THREE RIVERS	Yes	26	199353 Three Rivers	8199829	199829 - MB THREE RIVERS	Yes	26
199310 Three Rivers	8199829	199829 - MB THREE RIVERS	Yes	26	199354 Lemon Cove	8199826	199826 - MB LEMON COVE	Yes	24
199311 Three Rivers	8199829	199829 - MB THREE RIVERS	Yes	26	199401 Yokohl Valley	8199822	199822 - MB YOKOHL VALLEY	Yes	22
199312 Three Rivers	8199829	199829 - MB THREE RIVERS	Yes	26	199402 Exeter	8199823	199823 - MB EXETER	Yes	23
199313 Three Rivers	8199829	199829 - MB THREE RIVERS	Yes	26	199403 Exeter	8199824	199824 - MB YOKOHL VALLEY	Yes	23
199314 Three Rivers	8199829	199829 - MB THREE RIVERS	Yes	26	199404 Yokohl Valley	8199824	199824 - MB YOKOHL VALLEY	Yes	23
199315 Three Rivers	8199829	199829 - MB THREE RIVERS	Yes	26	199405 Exeter	8199805	199805 - MB FARMERSVILLE	Yes	3
199316 Three Rivers	8199827	199827 - MB LEMON COVE	Yes	25	199406 Lindsay	8199806	199806 - MB LINDSAY	Yes	4
199317 Three Rivers	8199827	199827 - MB LEMON COVE	Yes	25	199407 Exeter	8199819	199819 - MB FARMERSVILLE	Yes	20
199318 Three Rivers	8199827	199827 - MB LEMON COVE	Yes	25	199408 Exeter	8199802	199802 - MB LINDSAY	Yes	1
199319 Three Rivers	8199827	199827 - MB LEMON COVE	Yes	25	199409 Exeter	8199801	199801 - MB LINDSAY	Yes	1

Regular Precinct	Absentee	Voting Precinct	MB?	Bal Type	Regular Precinct	Absentee	Voting Precinct	MB?	Bal Type
199410 Lindsay	8199804	199804 - MB FARMERSVILLE	Yes	3	199453 Exeter	8199826	199826 - MB LEMON COVE	Yes	24
199411 Exeter	8199824	199824 - MB YOKOHL VALLEY	Yes	23	199454 Woodlake	8199834	199834 - MB WOODLAKE	Yes	30
199412 Exeter	8199824	199824 - MB YOKOHL VALLEY	Yes	23	199455 Exeter	8199826	199826 - MB LEMON COVE	Yes	24
199413 Lindsay	8199830	199830 - MB LINDSAY	Yes	27	199456 Exeter	8199805	199805 - MB FARMERSVILLE	Yes	3
199414 Lindsay	8199806	199806 - MB LINDSAY	Yes	4	199457 Exeter	8199802	199802 - MB LINDSAY	Yes	1
199415 Exeter	8199805	199805 - MB FARMERSVILLE	Yes	3	199458 Exeter	8199805	199805 - MB FARMERSVILLE	Yes	3
199416 Exeter	8199804	199804 - MB FARMERSVILLE	Yes	3	199459 Exeter	8199802	199802 - MB LINDSAY	Yes	1
199417 Exeter	8199804	199804 - MB FARMERSVILLE	Yes	3	199460 Exeter	8199835	199835 - MB EXETER	Yes	31
199418 Exeter	8199824	199824 - MB YOKOHL VALLEY	Yes	23	199461 Exeter	8199828	199828 - MB THREE RIVERS	Yes	25
199419 Lindsay	8199823	199823 - MB EXETER	Yes	23	199462 Exeter	8199826	199826 - MB LEMON COVE	Yes	24
199420 Lindsay	8199823	199823 - MB EXETER	Yes	23	199463 Lemon Cove	8199826	199826 - MB LEMON COVE	Yes	24
199421 Lindsay	8199806	199806 - MB LINDSAY	Yes	4	199464 Woodlake	8199826	199826 - MB LEMON COVE	Yes	24
199422 Lindsay	8199806	199806 - MB LINDSAY	Yes	4	199465 Exeter	8199826	199826 - MB LEMON COVE	Yes	24
199423 Lindsay	8199806	199806 - MB LINDSAY	Yes	4	199466 Exeter	8199826	199826 - MB LEMON COVE	Yes	24
199424 Lindsay	8199804	199804 - MB FARMERSVILLE	Yes	3	199467 Woodlake	8199833	199833 - MB WOODLAKE	Yes	29
199425 Exeter	8199802	199802 - MB LINDSAY	Yes	1	199468 Exeter	8199802	199802 - MB LINDSAY	Yes	1
199426 Exeter	8199832	199832 - MB EXETER	Yes	28	199469 Exeter	8199802	199802 - MB LINDSAY	Yes	1
199427 Lindsay	8199806	199806 - MB LINDSAY	Yes	4	199470 Exeter	8199802	199802 - MB LINDSAY	Yes	1
199428 Lindsay	8199806	199806 - MB LINDSAY	Yes	4	199471 Exeter	8199802	199802 - MB LINDSAY	Yes	1
199429 Exeter	8199805	199805 - MB FARMERSVILLE	Yes	3	199472 Exeter	8199802	199802 - MB LINDSAY	Yes	1
199430 Lindsay	8199806	199806 - MB LINDSAY	Yes	4	199473 Exeter	8199826	199826 - MB LEMON COVE	Yes	24
199431 Lindsay	8199806	199806 - MB LINDSAY	Yes	4	199474 Woodlake	8199826	199826 - MB LEMON COVE	Yes	24
199432 Lindsay	8199806	199806 - MB LINDSAY	Yes	4	199475 Exeter	8199802	199802 - MB LINDSAY	Yes	1
199433 Exeter	8199802	199802 - MB LINDSAY	Yes	1	199476 Exeter	8199802	199802 - MB LINDSAY	Yes	1
199434 Exeter	8199803	199803 - MB EXETER	Yes	2	199477 Exeter	8199802	199802 - MB LINDSAY	Yes	1
199435 Exeter	8199802	199802 - MB LINDSAY	Yes	1	199478 Exeter	8199835	199835 - MB EXETER	Yes	31
199436 Exeter	8199805	199805 - MB FARMERSVILLE	Yes	3	199479 Exeter	8199835	199835 - MB EXETER	Yes	31
199437 Exeter	8199805	199805 - MB FARMERSVILLE	Yes	3	199480 Yokohl Valley	8199836	199836 - MB YOKOHL VALLEY	Yes	32
199438 Exeter	8199824	199824 - MB YOKOHL VALLEY	Yes	23	199481 Exeter	8199822	199822 - MB YOKOHL VALLEY	Yes	22
199439 Exeter	8199803	199803 - MB EXETER	Yes	2	199482 Exeter	8199802	199802 - MB LINDSAY	Yes	1
199440 Exeter	8199803	199803 - MB EXETER	Yes	2	199483 Exeter	8199805	199805 - MB FARMERSVILLE	Yes	3
199441 Exeter	8199803	199803 - MB EXETER	Yes	2	199484 Exeter	8199802	199802 - MB LINDSAY	Yes	1
199442 Exeter	8199802	199802 - MB LINDSAY	Yes	1	199485 Exeter	8199802	199802 - MB LINDSAY	Yes	1
199443 Exeter	8199832	199832 - MB EXETER	Yes	28	199486 Woodlake	8199826	199826 - MB LEMON COVE	Yes	24
199444 Lindsay	8199806	199806 - MB LINDSAY	Yes	4	199487 Exeter	8199826	199826 - MB LEMON COVE	Yes	24
199445 Exeter	8199802	199802 - MB LINDSAY	Yes	1	199488 Exeter	8199826	199826 - MB LEMON COVE	Yes	24
199446 Exeter	8199805	199805 - MB FARMERSVILLE	Yes	3	199489 Exeter	8199826	199826 - MB LEMON COVE	Yes	24
199447 Exeter	8199804	199804 - MB FARMERSVILLE	Yes	3	199491 Lindsay	8199831	199831 - MB LINDSAY	Yes	27
199448 Exeter	8199826	199826 - MB LEMON COVE	Yes	24	199492 Lindsay	8199831	199831 - MB LINDSAY	Yes	27
199449 Yokohl Valley	8199828	199828 - MB THREE RIVERS	Yes	25	199501 Lindsay	8199830	199830 - MB LINDSAY	Yes	27
199450 Exeter	8199802	199802 - MB LINDSAY	Yes	1	199502 Strathmore	8199837	199837 - MB STRATHMORE	Yes	33
199451 Woodlake	8199833	199833 - MB WOODLAKE	Yes	29	199503 Porterville	8199837	199837 - MB STRATHMORE	Yes	33
199452 Woodlake	8199826	199826 - MB LEMON COVE	Yes	24	199504 Lindsay	8199830	199830 - MB LINDSAY	Yes	27

Regular Precinct	Absentee	Voting Precinct	MB?	Bal Type	Regular Precinct	Absentee	Voting Precinct	MB?	Bal Type
199505 Lindsay	8199830	199830 - MB LINDSAY	Yes	27	199548 Lindsay	8199831	199831 - MB LINDSAY	Yes	27
199506 Strathmore	8199839	199839 - MB STRATHMORE	Yes	34	199549 Lindsay	8199831	199831 - MB LINDSAY	Yes	27
199507 Strathmore	8199837	199837 - MB STRATHMORE	Yes	33	199550 Lindsay	8199831	199831 - MB LINDSAY	Yes	27
199508 Lindsay	8199838	199838 - MB LINDSAY	Yes	33	199551 Lindsay	8199831	199831 - MB LINDSAY	Yes	27
199509 Lindsay	8199830	199830 - MB LINDSAY	Yes	27	199552 Lindsay	8199831	199831 - MB LINDSAY	Yes	27
199510 Lindsay	8199831	199831 - MB LINDSAY	Yes	27	199553 Porterville	8199837	199837 - MB STRATHMORE	Yes	33
199511 Lindsay	8199830	199830 - MB LINDSAY	Yes	27	199554 Strathmore	8199837	199837 - MB STRATHMORE	Yes	33
199512 Lindsay	8199806	199806 - MB LINDSAY	Yes	4	199555 Strathmore	8199837	199837 - MB STRATHMORE	Yes	33
199513 Lindsay	8199831	199831 - MB LINDSAY	Yes	27	199556 Strathmore	8199837	199837 - MB STRATHMORE	Yes	33
199514 Lindsay	8199830	199830 - MB LINDSAY	Yes	27	199557 Strathmore	8199837	199837 - MB STRATHMORE	Yes	33
199515 Lindsay	8199806	199806 - MB LINDSAY	Yes	4	199558 Strathmore	8199837	199837 - MB STRATHMORE	Yes	33
199516 Porterville	8199837	199837 - MB STRATHMORE	Yes	33	199559 Lindsay	8199830	199830 - MB LINDSAY	Yes	27
199517 Lindsay	8199837	199837 - MB STRATHMORE	Yes	33	199560 Strathmore	8199837	199837 - MB STRATHMORE	Yes	33
199518 Lindsay	8199838	199838 - MB LINDSAY	Yes	33	199561 Strathmore	8199837	199837 - MB STRATHMORE	Yes	33
199519 Strathmore	8199837	199837 - MB STRATHMORE	Yes	33	199562 Strathmore	8199839	199839 - MB STRATHMORE	Yes	34
199520 Strathmore	8199837	199837 - MB STRATHMORE	Yes	33	199563 Lindsay	8199830	199830 - MB LINDSAY	Yes	27
199521 Strathmore	8199837	199837 - MB STRATHMORE	Yes	33	199564 Lindsay	8199806	199806 - MB LINDSAY	Yes	4
199522 Lindsay	8199806	199806 - MB LINDSAY	Yes	4	199565 Lindsay	8199806	199806 - MB LINDSAY	Yes	4
199523 Lindsay	8199806	199806 - MB LINDSAY	Yes	4	199566 Lindsay	8199830	199830 - MB LINDSAY	Yes	27
199524 Lindsay	8199830	199830 - MB LINDSAY	Yes	27	199567 Lindsay	8199806	199806 - MB LINDSAY	Yes	4
199525 Lindsay	8199806	199806 - MB LINDSAY	Yes	4	199568 Lindsay	8199830	199830 - MB LINDSAY	Yes	27
199526 Lindsay	8199806	199806 - MB LINDSAY	Yes	4	199569 Lindsay	8199831	199831 - MB LINDSAY	Yes	27
199527 Lindsay	8199830	199830 - MB LINDSAY	Yes	27	199570 Strathmore	8199839	199839 - MB STRATHMORE	Yes	34
199528 Lindsay	8199830	199830 - MB LINDSAY	Yes	27	199571 Strathmore	8199837	199837 - MB STRATHMORE	Yes	33
199529 Strathmore	8199837	199837 - MB STRATHMORE	Yes	33	199572 Strathmore	8199837	199837 - MB STRATHMORE	Yes	33
199530 Strathmore	8199837	199837 - MB STRATHMORE	Yes	33	199573 Lindsay	8199831	199831 - MB LINDSAY	Yes	27
199531 Porterville	8199837	199837 - MB STRATHMORE	Yes	33	199576 Strathmore	8199839	199839 - MB STRATHMORE	Yes	34
199532 Porterville	8199837	199837 - MB STRATHMORE	Yes	33	199577 Strathmore	8199837	199837 - MB STRATHMORE	Yes	33
199533 Strathmore	8199837	199837 - MB STRATHMORE	Yes	33	199578 Strathmore	8199839	199839 - MB STRATHMORE	Yes	34
199534 Strathmore	8199837	199837 - MB STRATHMORE	Yes	33	199579 Strathmore	8199839	199839 - MB STRATHMORE	Yes	34
199535 Strathmore	8199837	199837 - MB STRATHMORE	Yes	33	199580 Strathmore	8199839	199839 - MB STRATHMORE	Yes	34
199536 Strathmore	8199837	199837 - MB STRATHMORE	Yes	33	199581 Strathmore	8199837	199837 - MB STRATHMORE	Yes	33
199537 Lindsay	8199806	199806 - MB LINDSAY	Yes	4	199582 Strathmore	8199837	199837 - MB STRATHMORE	Yes	33
199538 Lindsay	8199840	199840 - MB LINDSAY	Yes	34	199583 Lindsay	8199839	199839 - MB STRATHMORE	Yes	34
199539 Lindsay	8199840	199840 - MB LINDSAY	Yes	34	199584 Strathmore	8199837	199837 - MB STRATHMORE	Yes	33
199540 Strathmore	8199837	199837 - MB STRATHMORE	Yes	33	199585 Strathmore	8199837	199837 - MB STRATHMORE	Yes	33
199541 Strathmore	8199839	199839 - MB STRATHMORE	Yes	34	199586 Strathmore	8199837	199837 - MB STRATHMORE	Yes	33
199542 Lindsay	8199839	199839 - MB STRATHMORE	Yes	34	199587 Strathmore	8199837	199837 - MB STRATHMORE	Yes	33
199543 Lindsay	8199840	199840 - MB LINDSAY	Yes	34	199588 Strathmore	8199837	199837 - MB STRATHMORE	Yes	33
199544 Lindsay	8199840	199840 - MB LINDSAY	Yes	34	199589 Strathmore	8199839	199839 - MB STRATHMORE	Yes	34
199545 Lindsay	8199840	199840 - MB LINDSAY	Yes	34	199590 Strathmore	8199837	199837 - MB STRATHMORE	Yes	33
199546 Lindsay	8199831	199831 - MB LINDSAY	Yes	27	199591 Strathmore	8199839	199839 - MB STRATHMORE	Yes	34
199547 Lindsay	8199831	199831 - MB LINDSAY	Yes	27	199592 Strathmore	8199839	199839 - MB STRATHMORE	Yes	34

Regular Precinct	Absentee	Voting Precinct	MB?	Bal Type	Regular Precinct	Absentee	Voting Precinct	MB?	Bal Type
199593 Strathmore	8199837	199837 - MB STRATHMORE	Yes	33	199637 Lindsay	8199801	199801 - MB LINDSAY	Yes	1
199594 Strathmore	8199837	199837 - MB STRATHMORE	Yes	33	199638 Strathmore	8199809	199809 - MB STRATHMORE	Yes	13
199595 Strathmore	8199837	199837 - MB STRATHMORE	Yes	33	199639 Strathmore	8199841	199841 - MB LINDSAY	Yes	35
199596 Strathmore	8199837	199837 - MB STRATHMORE	Yes	33	199640 Lindsay	8199806	199806 - MB LINDSAY	Yes	4
199597 Porterville	8199837	199837 - MB STRATHMORE	Yes	33	199641 Lindsay	8199806	199806 - MB LINDSAY	Yes	4
199598 Lindsay	8199839	199839 - MB STRATHMORE	Yes	34	199642 Lindsay	8199830	199830 - MB LINDSAY	Yes	27
199599 Strathmore	8199839	199839 - MB STRATHMORE	Yes	34	199643 Lindsay	8199806	199806 - MB LINDSAY	Yes	4
199601 Lindsay	8199806	199806 - MB LINDSAY	Yes	4	199644 Strathmore	8199809	199809 - MB STRATHMORE	Yes	13
199602 Lindsay	8199801	199801 - MB LINDSAY	Yes	1	199645 Strathmore	8199811	199811 - MB STRATHMORE	Yes	14
199603 Lindsay	8199804	199804 - MB FARMERSVILLE	Yes	3	199646 Strathmore	8199844	199844 - MB STRATHMORE	Yes	38
199604 Lindsay	8199806	199806 - MB LINDSAY	Yes	4	199647 Strathmore	8199845	199845 - MB STRATHMORE	Yes	39
199605 Lindsay	8199806	199806 - MB LINDSAY	Yes	4	199648 Strathmore	8199837	199837 - MB STRATHMORE	Yes	33
199606 Lindsay	8199806	199806 - MB LINDSAY	Yes	4	199649 Strathmore	8199837	199837 - MB STRATHMORE	Yes	33
199607 Lindsay	8199841	199841 - MB LINDSAY	Yes	35	199650 Strathmore	8199837	199837 - MB STRATHMORE	Yes	33
199608 Strathmore	8199841	199841 - MB LINDSAY	Yes	35	199651 Lindsay	8199806	199806 - MB LINDSAY	Yes	4
199609 Strathmore	8199837	199837 - MB STRATHMORE	Yes	33	199652 Lindsay	8199806	199806 - MB LINDSAY	Yes	4
199610 Porterville	8199811	199811 - MB STRATHMORE	Yes	14	199653 Lindsay	8199806	199806 - MB LINDSAY	Yes	4
199611 Woodville	8199842	199842 - MB WOODVILLE	Yes	36	199654 Lindsay	8199830	199830 - MB LINDSAY	Yes	27
199612 Porterville	8199843	199843 - MB PORTERVILLE	Yes	37	199655 Porterville	8199837	199837 - MB STRATHMORE	Yes	33
199613 Porterville	8199837	199837 - MB STRATHMORE	Yes	33	199656 Strathmore	8199837	199837 - MB STRATHMORE	Yes	33
199614 Woodville	8199812	199812 - MB WOODVILLE	Yes	15	199657 Woodville	8199812	199812 - MB WOODVILLE	Yes	15
199615 Woodville	8199813	199813 - MB WOODVILLE	Yes	16	199658 Strathmore	8199841	199841 - MB LINDSAY	Yes	35
199616 Lindsay	8199806	199806 - MB LINDSAY	Yes	4	199659 Strathmore	8199844	199844 - MB STRATHMORE	Yes	38
199617 Lindsay	8199830	199830 - MB LINDSAY	Yes	27	199660 Strathmore	8199809	199809 - MB STRATHMORE	Yes	13
199618 Lindsay	8199839	199839 - MB STRATHMORE	Yes	34	199661 Strathmore	8199809	199809 - MB STRATHMORE	Yes	13
199619 Strathmore	8199809	199809 - MB STRATHMORE	Yes	13	199662 Lindsay	8199806	199806 - MB LINDSAY	Yes	4
199620 Strathmore	8199844	199844 - MB STRATHMORE	Yes	38	199663 Strathmore	8199848	199848 - MB STRATHMORE	Yes	42
199621 Strathmore	8199844	199844 - MB STRATHMORE	Yes	38	199664 Strathmore	8199839	199839 - MB STRATHMORE	Yes	34
199622 Strathmore	8199844	199844 - MB STRATHMORE	Yes	38	199665 Strathmore	8199841	199841 - MB LINDSAY	Yes	35
199623 Strathmore	8199841	199841 - MB LINDSAY	Yes	35	199666 Strathmore	8199809	199809 - MB STRATHMORE	Yes	13
199624 Strathmore	8199845	199845 - MB STRATHMORE	Yes	39	199667 Strathmore	8199811	199811 - MB STRATHMORE	Yes	14
199625 Strathmore	8199811	199811 - MB STRATHMORE	Yes	14	199668 Strathmore	8199841	199841 - MB LINDSAY	Yes	35
199626 Strathmore	8199837	199837 - MB STRATHMORE	Yes	33	199669 Strathmore	8199809	199809 - MB STRATHMORE	Yes	13
199627 Strathmore	8199837	199837 - MB STRATHMORE	Yes	33	199670 Strathmore	8199837	199837 - MB STRATHMORE	Yes	33
199628 Porterville	8199846	199846 - MB PORTERVILLE	Yes	40	199671 Porterville	8199847	199847 - MB PORTERVILLE	Yes	41
199629 Porterville	8199847	199847 - MB PORTERVILLE	Yes	41	199672 Strathmore	8199839	199839 - MB STRATHMORE	Yes	34
199630 Strathmore	8199844	199844 - MB STRATHMORE	Yes	38	199673 Strathmore	8199849	199849 - MB STRATHMORE	Yes	43
199631 Porterville	8199847	199847 - MB PORTERVILLE	Yes	41	199674 Woodville	8199850	199850 - MB WOODVILLE	Yes	44
199632 Lindsay	8199806	199806 - MB LINDSAY	Yes	4	199675 Woodville	8199849	199849 - MB STRATHMORE	Yes	43
199633 Lindsay	8199806	199806 - MB LINDSAY	Yes	4	199676 Porterville	8199843	199843 - MB PORTERVILLE	Yes	37
199634 Lindsay	8199806	199806 - MB LINDSAY	Yes	4	199677 Strathmore	8199837	199837 - MB STRATHMORE	Yes	33
199635 Lindsay	8199839	199839 - MB STRATHMORE	Yes	34	199678 Strathmore	8199837	199837 - MB STRATHMORE	Yes	33
199636 Lindsay	8199806	199806 - MB LINDSAY	Yes	4	199679 Strathmore	8199837	199837 - MB STRATHMORE	Yes	33

Regular Precinct	Absentee	Voting Precinct	MB?	Bal Type	Regular Precinct	Absentee	Voting Precinct	MB?	Bal Type
199680 Woodlake	8199826	199826 - MB LEMON COVE	Yes	24	205216 Tulare	8205805	205805 - MB TULARE	Yes	49
199681 Strathmore	8199837	199837 - MB STRATHMORE	Yes	33	205301 Tulare	8205807	205807 - MB TULARE	Yes	51
199682 Strathmore	8199837	199837 - MB STRATHMORE	Yes	33	205302 Tulare	8205302	205302 - WAYSIDE NAZ 1		52
199683 Woodville	8199812	199812 - MB WOODVILLE	Yes	15	205303 Tulare	8205807	205807 - MB TULARE	Yes	51
205101 Tulare	8205801	205801 - MB TULARE	Yes	45	205304 Tulare	8205304	205304 - WAYSIDE NAZ 2		53
205102 Tulare	8205801	205801 - MB TULARE	Yes	45	205305 Tulare	8205304	205304 - WAYSIDE NAZ 2		53
205103 Tulare	8205801	205801 - MB TULARE	Yes	45	205306 Tulare	8205807	205807 - MB TULARE	Yes	51
205104 Tulare	8205801	205801 - MB TULARE	Yes	45	205307 Tulare	8205807	205807 - MB TULARE	Yes	51
205105 Tulare	8205105	205105 - MISSIONARY BAPTIST		46	205308 Tulare	8205308	205308 - TULARE CO AG		54
205106 Tulare	8205106	205106 - TULARE CHURCH OF GOD		47	205309 Tulare	8205807	205807 - MB TULARE	Yes	51
205107 Tulare	8205801	205801 - MB TULARE	Yes	45	205310 Tulare	8205810	205810 - MB TULARE	Yes	54
205108 Tulare	8205801	205801 - MB TULARE	Yes	45	205311 Tulare	8205304	205304 - WAYSIDE NAZ 2		53
205109 Tulare	8205802	205802 - MB TULARE	Yes	46	205312 Tulare	8205808	205808 - MB TULARE	Yes	52
205110 Tulare	8205802	205802 - MB TULARE	Yes	46	205313 Tulare	8205810	205810 - MB TULARE	Yes	54
205111 Tulare	8205801	205801 - MB TULARE	Yes	45	205314 Tulare	8205810	205810 - MB TULARE	Yes	54
205112 Tulare	8205801	205801 - MB TULARE	Yes	45	205315 Tulare	8205810	205810 - MB TULARE	Yes	54
205113 Tulare	8205105	205105 - MISSIONARY BAPTIST		46	205316 Tulare	8205808	205808 - MB TULARE	Yes	52
205114 Tulare	8205802	205802 - MB TULARE	Yes	46	205317 Tulare	8205810	205810 - MB TULARE	Yes	54
205115 Tulare	8205803	205803 - MB TULARE	Yes	47	205318 Tulare	8205807	205807 - MB TULARE	Yes	51
205116 Tulare	8205803	205803 - MB TULARE	Yes	47	205319 Tulare	8205808	205808 - MB TULARE	Yes	52
205117 Tulare	8205803	205803 - MB TULARE	Yes	47	205320 Tulare	8205810	205810 - MB TULARE	Yes	54
205118 Tulare	8205801	205801 - MB TULARE	Yes	45	205321 Tulare	8205808	205808 - MB TULARE	Yes	52
205119 Tulare	8205801	205801 - MB TULARE	Yes	45	205322 Tulare	8205308	205308 - TULARE CO AG		54
205120 Tulare	8205106	205106 - TULARE CHURCH OF GOD		47	205323 Tulare	8205809	205809 - MB TULARE	Yes	53
205121 Tulare	8205801	205801 - MB TULARE	Yes	45	205324 Tulare	8205308	205308 - TULARE CO AG		54
205122 Tulare	8205801	205801 - MB TULARE	Yes	45	205325 Tulare	8205807	205807 - MB TULARE	Yes	51
205123 Tulare	8205801	205801 - MB TULARE	Yes	45	205326 Tulare	8205810	205810 - MB TULARE	Yes	54
205124 Tulare	8205801	205801 - MB TULARE	Yes	45	205327 Tulare	8205810	205810 - MB TULARE	Yes	54
205201 Tulare	8205201	205201 - CHURCH OF CHRIST 1		48	205328 Tulare	8205810	205810 - MB TULARE	Yes	54
205202 Tulare	8205805	205805 - MB TULARE	Yes	49	205329 Tulare	8205809	205809 - MB TULARE	Yes	53
205203 Tulare	8205804	205804 - MB TULARE	Yes	48	205401 Tulare	8205401	205401 - CHURCH OF CHRIST 2		48
205204 Tulare	8205806	205806 - MB TULARE	Yes	50	205402 Tulare	8205401	205401 - CHURCH OF CHRIST 2		48
205205 Tulare	8205806	205806 - MB TULARE	Yes	50	205403 Tulare	8205804	205804 - MB TULARE	Yes	48
205206 Tulare	8205201	205201 - CHURCH OF CHRIST 1		48	205404 Tulare	8205401	205401 - CHURCH OF CHRIST 2		48
205207 Tulare	8205804	205804 - MB TULARE	Yes	48	205405 Tulare	8205805	205805 - MB TULARE	Yes	49
205208 Tulare	8205804	205804 - MB TULARE	Yes	48	205406 Tulare	8205406	205406 - TULARE COMM CHURCH		49
205209 Tulare	8205804	205804 - MB TULARE	Yes	48	205407 Tulare	8205805	205805 - MB TULARE	Yes	49
205210 Tulare	8205804	205804 - MB TULARE	Yes	48	205408 Tulare	8205805	205805 - MB TULARE	Yes	49
205211 Tulare	8205806	205806 - MB TULARE	Yes	50	205409 Tulare	8205406	205406 - TULARE COMM CHURCH		49
205212 Tulare	8205804	205804 - MB TULARE	Yes	48	205410 Tulare	8205805	205805 - MB TULARE	Yes	49
205213 Tulare	8205806	205806 - MB TULARE	Yes	50	205411 Tulare	8205805	205805 - MB TULARE	Yes	49
205214 Tulare	8205201	205201 - CHURCH OF CHRIST 1		48	205412 Tulare	8205804	205804 - MB TULARE	Yes	48
205215 Tulare	8205806	205806 - MB TULARE	Yes	50	205413 Tulare	8205804	205804 - MB TULARE	Yes	48

Regular Precinct	Absentee	Voting Precinct	MB?	Bal Type	Regular Precinct	Absentee	Voting Precinct	MB?	Bal Type
205414 Tulare	8205804	205804 - MB TULARE	Yes	48	299010 Tulare	8299804	299804 - MB TULARE	Yes	58
205415 Tulare	8205806	205806 - MB TULARE	Yes	50	299011 Tipton	8299805	299805 - MB TULARE	Yes	59
205416 Tulare	8205804	205804 - MB TULARE	Yes	48	299012 Tulare	8299804	299804 - MB TULARE	Yes	58
205417 Tulare	8205804	205804 - MB TULARE	Yes	48	299013 Tulare	8299802	299802 - MB TULARE	Yes	49
205418 Tulare	8205418	205418 - PROSPERITY BAPTIST 1		50	299014 Waukena	8299806	299806 - MB WAUKENA	Yes	60
205419 Tulare	8205806	205806 - MB TULARE	Yes	50	299015 Tulare	8299802	299802 - MB TULARE	Yes	49
205421 Tulare	8205804	205804 - MB TULARE	Yes	48	299016 Tulare	8299802	299802 - MB TULARE	Yes	49
205422 Tulare	8205804	205804 - MB TULARE	Yes	48	299017 Tulare	8299802	299802 - MB TULARE	Yes	49
205423 Tulare	8205806	205806 - MB TULARE	Yes	50	299018 Tulare	8299801	299801 - MB TULARE	Yes	48
205424 Tulare	8205806	205806 - MB TULARE	Yes	50	299019 Tulare	8299802	299802 - MB TULARE	Yes	49
205425 Tulare	8205806	205806 - MB TULARE	Yes	50	299020 Waukena	8299806	299806 - MB WAUKENA	Yes	60
205426 Tulare	8205806	205806 - MB TULARE	Yes	50	299021 Waukena	8299806	299806 - MB WAUKENA	Yes	60
205427 Tulare	8205805	205805 - MB TULARE	Yes	49	299022 Tulare	8299804	299804 - MB TULARE	Yes	58
205428 Tulare	8205406	205406 - TULARE COMM CHURCH		49	299023 Tulare	8299802	299802 - MB TULARE	Yes	49
205429 Tulare	8205804	205804 - MB TULARE	Yes	48	299024 Tulare	8299804	299804 - MB TULARE	Yes	58
205430 Tulare	8205805	205805 - MB TULARE	Yes	49	299025 Tulare	8299802	299802 - MB TULARE	Yes	49
205431 Tulare	8205804	205804 - MB TULARE	Yes	48	299026 Tulare	8299802	299802 - MB TULARE	Yes	49
205432 Tulare	8205401	205401 - CHURCH OF CHRIST 2		48	299027 Waukena	8299802	299802 - MB TULARE	Yes	49
205501 Tulare	8205501	205501 - PROSPERITY BAPTIST 2		55	299028 Tulare	8299801	299801 - MB TULARE	Yes	48
205502 Tulare	8205502	205502 - TULARE MEM 1		56	299029 Tulare	8299801	299801 - MB TULARE	Yes	48
205503 Tulare	8205501	205501 - PROSPERITY BAPTIST 2		55	299030 Tulare	8299802	299802 - MB TULARE	Yes	49
205504 Tulare	8205502	205502 - TULARE MEM 1		56	299031 Tulare	8299802	299802 - MB TULARE	Yes	49
205505 Tulare	8205811	205811 - MB TULARE	Yes	56	299032 Tulare	8299802	299802 - MB TULARE	Yes	49
205506 Tulare	8205502	205502 - TULARE MEM 1		56	299033 Tulare	8299802	299802 - MB TULARE	Yes	49
205507 Tulare	8205507	205507 - TULARE MEM 2		56	299034 Tulare	8299804	299804 - MB TULARE	Yes	58
205508 Tulare	8205812	205812 - MB TULARE	Yes	57	299035 Waukena	8299806	299806 - MB WAUKENA	Yes	60
205509 Tulare	8205507	205507 - TULARE MEM 2		56	299036 Tulare	8299802	299802 - MB TULARE	Yes	49
205510 Tulare	8205501	205501 - PROSPERITY BAPTIST 2		55	299037 Tulare	8299802	299802 - MB TULARE	Yes	49
205511 Tulare	8205501	205501 - PROSPERITY BAPTIST 2		55	299038 Tulare	8299802	299802 - MB TULARE	Yes	49
205512 Tulare	8205811	205811 - MB TULARE	Yes	56	299039 Tulare	8299802	299802 - MB TULARE	Yes	49
205513 Tulare	8205811	205811 - MB TULARE	Yes	56	299040 Tulare	8299804	299804 - MB TULARE	Yes	58
205514 Tulare	8205507	205507 - TULARE MEM 2		56	299041 Tulare	8299802	299802 - MB TULARE	Yes	49
205515 Tulare	8205515	205515 - WAYSIDE NAZ 3		57	299042 Tulare	8299804	299804 - MB TULARE	Yes	58
205516 Tulare	8205812	205812 - MB TULARE	Yes	57	299043 Tulare	8299804	299804 - MB TULARE	Yes	58
299001 Tulare	8299801	299801 - MB TULARE	Yes	48	299044 Tulare	8299805	299805 - MB TULARE	Yes	59
299002 Tulare	8299804	299804 - MB TULARE	Yes	58	299045 Tulare	8299805	299805 - MB TULARE	Yes	59
299003 Tulare	8299802	299802 - MB TULARE	Yes	49	299046 Tulare	8299802	299802 - MB TULARE	Yes	49
299004 Tulare	8299804	299804 - MB TULARE	Yes	58	299047 Waukena	8299806	299806 - MB WAUKENA	Yes	60
299005 Tulare	8299802	299802 - MB TULARE	Yes	49	299048 Tulare	8299802	299802 - MB TULARE	Yes	49
299006 Tulare	8299804	299804 - MB TULARE	Yes	58	299049 Tulare	8299802	299802 - MB TULARE	Yes	49
299007 Tulare	8299802	299802 - MB TULARE	Yes	49	299050 Tulare	8299802	299802 - MB TULARE	Yes	49
299008 Tulare	8299804	299804 - MB TULARE	Yes	58	299051 Tulare	8299802	299802 - MB TULARE	Yes	49
299009 Tipton	8299804	299804 - MB TULARE	Yes	58	299052 Tulare	8299802	299802 - MB TULARE	Yes	49

Regular Precinct	Absentee	Voting Precinct	MB?	Bal Type	Regular Precinct	Absentee	Voting Precinct	MB?	Bal Type
299054 Tulare	8299802	299802 - MB TULARE	Yes	49	299614 Woodville	8299808	299808 - MB WOODVILLE	Yes	62
299055 Tulare	8299803	299803 - MB TULARE	Yes	50	299615 Woodville	8299808	299808 - MB WOODVILLE	Yes	62
299056 Tulare	8299804	299804 - MB TULARE	Yes	58	299616 Poplar	8299811	299811 - MB POPLAR	Yes	65
299057 Tulare	8299807	299807 - MB TULARE	Yes	61	299617 Earlimart	8299812	299812 - MB EARLIMART	Yes	66
299058 Woodville	8299808	299808 - MB WOODVILLE	Yes	62	299618 Earlimart	8299813	299813 - MB EARLIMART	Yes	67
299059 Tulare	8299804	299804 - MB TULARE	Yes	58	299619 Richgrove	8299809	299809 - MB DUCOR	Yes	63
299060 Tulare	8299804	299804 - MB TULARE	Yes	58	299620 Delano	8299812	299812 - MB EARLIMART	Yes	66
299061 Tulare	8299804	299804 - MB TULARE	Yes	58	299621 Delano	8299812	299812 - MB EARLIMART	Yes	66
299062 Tulare	8299801	299801 - MB TULARE	Yes	48	299622 Richgrove	8299809	299809 - MB DUCOR	Yes	63
299063 Tulare	8299804	299804 - MB TULARE	Yes	58	299623 Richgrove	8299809	299809 - MB DUCOR	Yes	63
299064 Tulare	8299802	299802 - MB TULARE	Yes	49	299624 Richgrove	8299809	299809 - MB DUCOR	Yes	63
299065 Tulare	8299802	299802 - MB TULARE	Yes	49	299625 Terra Bella	8299810	299810 - MB DUCOR	Yes	64
299066 Tulare	8299802	299802 - MB TULARE	Yes	49	299626 Terra Bella	8299810	299810 - MB DUCOR	Yes	64
299067 Tulare	8299801	299801 - MB TULARE	Yes	48	299627 Ducor	8299810	299810 - MB DUCOR	Yes	64
299069 Tulare	8299801	299801 - MB TULARE	Yes	48	299628 Ducor	8299810	299810 - MB DUCOR	Yes	64
299070 Tulare	8299801	299801 - MB TULARE	Yes	48	299629 Poplar	8299814	299814 - MB POPLAR	Yes	68
299071 Tulare	8299802	299802 - MB TULARE	Yes	49	299630 Poplar	8299814	299814 - MB POPLAR	Yes	68
299072 Tulare	8299801	299801 - MB TULARE	Yes	48	299631 Terra Bella	8299810	299810 - MB DUCOR	Yes	64
299073 Tulare	8299801	299801 - MB TULARE	Yes	48	299632 Terra Bella	8299810	299810 - MB DUCOR	Yes	64
299074 Tulare	8299801	299801 - MB TULARE	Yes	48	299633 Poplar	8299810	299810 - MB DUCOR	Yes	64
299075 Tulare	8299802	299802 - MB TULARE	Yes	49	299634 Terra Bella	8299810	299810 - MB DUCOR	Yes	64
299076 Tulare	8299801	299801 - MB TULARE	Yes	48	299635 Earlimart	8299813	299813 - MB EARLIMART	Yes	67
299077 Tulare	8299801	299801 - MB TULARE	Yes	48	299636 Pixley	8299810	299810 - MB DUCOR	Yes	64
299078 Tulare	8299802	299802 - MB TULARE	Yes	49	299637 Ducor	8299810	299810 - MB DUCOR	Yes	64
299079 Tulare	8299804	299804 - MB TULARE	Yes	58	299638 Delano	8299809	299809 - MB DUCOR	Yes	63
299080 Tulare	8299802	299802 - MB TULARE	Yes	49	299639 Earlimart	8299812	299812 - MB EARLIMART	Yes	66
299081 Tulare	8299802	299802 - MB TULARE	Yes	49	299640 Earlimart	8299813	299813 - MB EARLIMART	Yes	67
299082 Waukena	8299802	299802 - MB TULARE	Yes	49	299641 Pixley	8299805	299805 - MB TULARE	Yes	59
299083 Tulare	8299801	299801 - MB TULARE	Yes	48	299642 Pixley	8299805	299805 - MB TULARE	Yes	59
299084 Tulare	8299802	299802 - MB TULARE	Yes	49	299643 Pixley	8299805	299805 - MB TULARE	Yes	59
299601 Ducor	8299809	299809 - MB DUCOR	Yes	63	299644 Pixley	8299805	299805 - MB TULARE	Yes	59
299602 Ducor	8299810	299810 - MB DUCOR	Yes	64	299645 Pixley	8299805	299805 - MB TULARE	Yes	59
299603 Richgrove	8299810	299810 - MB DUCOR	Yes	64	299646 Pixley	8299805	299805 - MB TULARE	Yes	59
299604 Poplar	8299810	299810 - MB DUCOR	Yes	64	299647 Pixley	8299805	299805 - MB TULARE	Yes	59
299605 Poplar	8299810	299810 - MB DUCOR	Yes	64	299648 Pixley	8299805	299805 - MB TULARE	Yes	59
299606 Poplar	8299810	299810 - MB DUCOR	Yes	64	299649 Pixley	8299805	299805 - MB TULARE	Yes	59
299607 Pixley	8299810	299810 - MB DUCOR	Yes	64	299650 Pixley	8299805	299805 - MB TULARE	Yes	59
299608 Pixley	8299810	299810 - MB DUCOR	Yes	64	299651 Pixley	8299813	299813 - MB EARLIMART	Yes	67
299609 Poplar	8299810	299810 - MB DUCOR	Yes	64	299652 Earlimart	8299805	299805 - MB TULARE	Yes	59
299610 Poplar	8299810	299810 - MB DUCOR	Yes	64	299653 Earlimart	8299805	299805 - MB TULARE	Yes	59
299611 Poplar	8299810	299810 - MB DUCOR	Yes	64	299654 Earlimart	8299805	299805 - MB TULARE	Yes	59
299612 Terra Bella	8299810	299810 - MB DUCOR	Yes	64	299655 Pixley	8299805	299805 - MB TULARE	Yes	59
299613 Terra Bella	8299810	299810 - MB DUCOR	Yes	64	299656 Pixley	8299805	299805 - MB TULARE	Yes	59



Regular Precinct	Absentee	Voting Precinct	MB?	Bal Type	Regular Precinct	Absentee	Voting Precinct	MB?	Bal Type
299657 Tipton	8299805	299805 - MB TULARE	Yes	59	299723 Pixley	8299805	299805 - MB TULARE	Yes	59
299658 Tipton	8299805	299805 - MB TULARE	Yes	59	299724 Delano	8299812	299812 - MB EARLIMART	Yes	66
299681 Alpaugh	8299815	299815 - MB ALPAUGH	Yes	69	299725 Earlimart	8299813	299813 - MB EARLIMART	Yes	67
299682 Earlimart	8299813	299813 - MB EARLIMART	Yes	67	299726 Allensworth	8299817	299817 - MB ALLENSWORTH	Yes	71
299683 Earlimart	8299813	299813 - MB EARLIMART	Yes	67	299727 Earlimart	8299813	299813 - MB EARLIMART	Yes	67
299684 Earlimart	8299816	299816 - MB EARLIMART	Yes	70	299728 Earlimart	8299813	299813 - MB EARLIMART	Yes	67
299685 Allensworth	8299817	299817 - MB ALLENSWORTH	Yes	71	299729 Earlimart	8299813	299813 - MB EARLIMART	Yes	67
299686 Alpaugh	8299818	299818 - MB ALPAUGH	Yes	72	299730 Earlimart	8299813	299813 - MB EARLIMART	Yes	67
299687 Alpaugh	8299818	299818 - MB ALPAUGH	Yes	72	299731 Alpaugh	8299805	299805 - MB TULARE	Yes	59
299688 Corcoran	8299819	299819 - MB CORCORAN	Yes	73	299732 Pixley	8299805	299805 - MB TULARE	Yes	59
299689 Pixley	8299805	299805 - MB TULARE	Yes	59	299733 Pixley	8299805	299805 - MB TULARE	Yes	59
299690 Pixley	8299805	299805 - MB TULARE	Yes	59	299734 Alpaugh	8299822	299822 - MB ALPAUGH	Yes	76
299691 Pixley	8299805	299805 - MB TULARE	Yes	59	299735 Alpaugh	8299822	299822 - MB ALPAUGH	Yes	76
299692 Pixley	8299805	299805 - MB TULARE	Yes	59	299736 Alpaugh	8299815	299815 - MB ALPAUGH	Yes	69
299693 Pixley	8299805	299805 - MB TULARE	Yes	59	299737 Alpaugh	8299822	299822 - MB ALPAUGH	Yes	76
299694 Pixley	8299805	299805 - MB TULARE	Yes	59	299738 Alpaugh	8299822	299822 - MB ALPAUGH	Yes	76
299695 Pixley	8299805	299805 - MB TULARE	Yes	59	299739 Alpaugh	8299822	299822 - MB ALPAUGH	Yes	76
299696 Pixley	8299805	299805 - MB TULARE	Yes	59	299740 Alpaugh	8299822	299822 - MB ALPAUGH	Yes	76
299697 Pixley	8299805	299805 - MB TULARE	Yes	59	299741 Allensworth	8299817	299817 - MB ALLENSWORTH	Yes	71
299698 Pixley	8299805	299805 - MB TULARE	Yes	59	299742 Allensworth	8299817	299817 - MB ALLENSWORTH	Yes	71
299699 Pixley	8299805	299805 - MB TULARE	Yes	59	299743 Allensworth	8299812	299812 - MB EARLIMART	Yes	66
299701 Tipton	8299701	299701 - TIPTON MEM		59	299744 Pixley	8299805	299805 - MB TULARE	Yes	59
299702 Tipton	8299805	299805 - MB TULARE	Yes	59	299745 Pixley	8299805	299805 - MB TULARE	Yes	59
299703 Tipton	8299819	299819 - MB CORCORAN	Yes	73	299746 Alpaugh	8299805	299805 - MB TULARE	Yes	59
299704 Tipton	8299820	299820 - MB TIPTON	Yes	74	299747 Earlimart	8299813	299813 - MB EARLIMART	Yes	67
299705 Pixley	8299805	299805 - MB TULARE	Yes	59	299748 Earlimart	8299748	299748 - EARLIMART MEM		67
299706 Pixley	8299805	299805 - MB TULARE	Yes	59	299749 Earlimart	8299813	299813 - MB EARLIMART	Yes	67
299707 Alpaugh	8299821	299821 - MB ALPAUGH	Yes	75	299750 Earlimart	8299813	299813 - MB EARLIMART	Yes	67
299708 Waukena	8299806	299806 - MB WAUKENA	Yes	60	299751 Earlimart	8299813	299813 - MB EARLIMART	Yes	67
299709 Tipton	8299819	299819 - MB CORCORAN	Yes	73	299752 Tipton	8299820	299820 - MB TIPTON	Yes	74
299710 Pixley	8299819	299819 - MB CORCORAN	Yes	73	299753 Tipton	8299805	299805 - MB TULARE	Yes	59
299711 Pixley	8299819	299819 - MB CORCORAN	Yes	73	299754 Earlimart	8299813	299813 - MB EARLIMART	Yes	67
299712 Tipton	8299810	299810 - MB DUCOR	Yes	64	299755 Earlimart	8299813	299813 - MB EARLIMART	Yes	67
299713 Woodville	8299808	299808 - MB WOODVILLE	Yes	62	299756 Earlimart	8299813	299813 - MB EARLIMART	Yes	67
299714 Pixley	8299805	299805 - MB TULARE	Yes	59	299757 Earlimart	8299813	299813 - MB EARLIMART	Yes	67
299715 Alpaugh	8299821	299821 - MB ALPAUGH	Yes	75	299758 Earlimart	8299748	299748 - EARLIMART MEM		67
299716 Pixley	8299805	299805 - MB TULARE	Yes	59	299759 Earlimart	8299813	299813 - MB EARLIMART	Yes	67
299717 Corcoran	8299801	299801 - MB TULARE	Yes	48	299760 Woodville	8299808	299808 - MB WOODVILLE	Yes	62
299718 Corcoran	8299819	299819 - MB CORCORAN	Yes	73	299761 Pixley	8299805	299805 - MB TULARE	Yes	59
299719 Corcoran	8299819	299819 - MB CORCORAN	Yes	73	299762 Alpaugh	8299823	299823 - MB ALPAUGH	Yes	77
299720 Allensworth	8299812	299812 - MB EARLIMART	Yes	66	299763 Pixley	8299805	299805 - MB TULARE	Yes	59
299721 Pixley	8299805	299805 - MB TULARE	Yes	59	299764 Alpaugh	8299823	299823 - MB ALPAUGH	Yes	77
299722 Earlimart	8299813	299813 - MB EARLIMART	Yes	67	299765 Alpaugh	8299823	299823 - MB ALPAUGH	Yes	77

Regular Precinct	Absentee	Voting Precinct	MB?	Bal Type	Regular Precinct	Absentee	Voting Precinct	MB?	Bal Type
299766 Alpaugh	8299822	299822 - MB ALPAUGH	Yes	76	306012 Visalia	8306804	306804 - MB VISALIA	Yes	84
299767 Earlimart	8299813	299813 - MB EARLIMART	Yes	67	306013 Visalia	8306013	306013 - GATEWAY CHURCH VISA		84
299768 Earlimart	8299813	299813 - MB EARLIMART	Yes	67	306014 Visalia	8306014	306014 - VISALIA COMM CHURCH 2		84
299769 Earlimart	8299813	299813 - MB EARLIMART	Yes	67	306015 Visalia	8306009	306009 - SEVENTH DAY ADVENT		83
299770 Pixley	8299805	299805 - MB TULARE	Yes	59	306016 Visalia	8306009	306009 - SEVENTH DAY ADVENT		83
299771 Pixley	8299805	299805 - MB TULARE	Yes	59	306017 Visalia	8306017	306017 - CHRIST LUTHERAN 1		81
299772 Pixley	8299805	299805 - MB TULARE	Yes	59	306018 Visalia	8306017	306017 - CHRIST LUTHERAN 1		81
299773 Pixley	8299805	299805 - MB TULARE	Yes	59	306019 Visalia	8306019	306019 - CHRIST LUTHERAN 2		81
299774 Pixley	8299805	299805 - MB TULARE	Yes	59	306020 Visalia	8306019	306019 - CHRIST LUTHERAN 2		81
299775 Pixley	8299805	299805 - MB TULARE	Yes	59	306021 Visalia	8306021	306021 - FIRST ASSEMBLY 1		81
299776 Corcoran	8299824	299824 - MB CORCORAN	Yes	78	306022 Visalia	8306802	306802 - MB VISALIA	Yes	81
299777 Corcoran	8299825	299825 - MB CORCORAN	Yes	79	306023 Visalia	8306804	306804 - MB VISALIA	Yes	84
299778 Tipton	8299805	299805 - MB TULARE	Yes	59	306024 Visalia	8306803	306803 - MB VISALIA	Yes	82
299779 Tipton	8299805	299805 - MB TULARE	Yes	59	306025 Visalia	8306803	306803 - MB VISALIA	Yes	82
299780 Tipton	8299805	299805 - MB TULARE	Yes	59	306026 Visalia	8306803	306803 - MB VISALIA	Yes	82
299781 Tipton	8299805	299805 - MB TULARE	Yes	59	306027 Visalia	8306805	306805 - MB VISALIA	Yes	85
299782 Alpaugh	8299821	299821 - MB ALPAUGH	Yes	75	306028 Visalia	8306008	306008 - VISALIA CONV CTR		82
299783 Alpaugh	8299822	299822 - MB ALPAUGH	Yes	76	306029 Visalia	8306029	306029 - THE ROAD		84
299784 Earlimart	8299813	299813 - MB EARLIMART	Yes	67	306030 Visalia	8306804	306804 - MB VISALIA	Yes	84
299785 Pixley	8299805	299805 - MB TULARE	Yes	59	306031 Visalia	8306013	306013 - GATEWAY CHURCH VISA		84
299786 Pixley	8299805	299805 - MB TULARE	Yes	59	306032 Visalia	8306029	306029 - THE ROAD		84
299787 Pixley	8299805	299805 - MB TULARE	Yes	59	306033 Visalia	8306029	306029 - THE ROAD		84
299788 Tipton	8299819	299819 - MB CORCORAN	Yes	73	306034 Visalia	8306014	306014 - VISALIA COMM CHURCH 2		84
299789 Tipton	8299819	299819 - MB CORCORAN	Yes	73	306035 Visalia	8306014	306014 - VISALIA COMM CHURCH 2		84
299790 Pixley	8299805	299805 - MB TULARE	Yes	59	306036 Visalia	8306036	306036 - VISALIA NAZ 2		85
299791 Alpaugh	8299822	299822 - MB ALPAUGH	Yes	76	306037 Visalia	8306037	306037 - HEART OF THE VALLEY		86
299792 Tipton	8299805	299805 - MB TULARE	Yes	59	306038 Visalia	8306036	306036 - VISALIA NAZ 2		85
299793 Pixley	8299805	299805 - MB TULARE	Yes	59	306039 Visalia	8306021	306021 - FIRST ASSEMBLY 1		81
299794 Corcoran	8299819	299819 - MB CORCORAN	Yes	73	306040 Visalia	8306040	306040 - SEQUOIA BAPTIST		81
299795 Tipton	8299805	299805 - MB TULARE	Yes	59	306041 Visalia	8306040	306040 - SEQUOIA BAPTIST		81
299796 Alpaugh	8299822	299822 - MB ALPAUGH	Yes	76	306042 Visalia	8306802	306802 - MB VISALIA	Yes	81
299797 Alpaugh	8299822	299822 - MB ALPAUGH	Yes	76	306043 Visalia	8306043	306043 - FIRST ASSEMBLY 2		81
299798 Alpaugh	8299822	299822 - MB ALPAUGH	Yes	76	306044 Visalia	8306043	306043 - FIRST ASSEMBLY 2		81
306001 Visalia	8306001	306001 - VISALIA COMM CHURCH 1		80	306045 Visalia	8306043	306043 - FIRST ASSEMBLY 2		81
306002 Visalia	8306001	306001 - VISALIA COMM CHURCH 1		80	306046 Visalia	8306036	306036 - VISALIA NAZ 2		85
306003 Visalia	8306003	306003 - VISALIA NAZ 1		81	306047 Visalia	8306803	306803 - MB VISALIA	Yes	82
306004 Visalia	8306001	306001 - VISALIA COMM CHURCH 1		80	306048 Visalia	8306806	306806 - MB VISALIA	Yes	86
306006 Visalia	8306001	306001 - VISALIA COMM CHURCH 1		80	306050 Visalia	8306802	306802 - MB VISALIA	Yes	81
306007 Visalia	8306801	306801 - MB VISALIA	Yes	80	306051 Visalia	8306802	306802 - MB VISALIA	Yes	81
306008 Visalia	8306008	306008 - VISALIA CONV CTR		82	306052 Visalia	8306802	306802 - MB VISALIA	Yes	81
306009 Visalia	8306009	306009 - SEVENTH DAY ADVENT		83	306053 Visalia	8306807	306807 - MB VISALIA	Yes	87
306010 Visalia	8306009	306009 - SEVENTH DAY ADVENT		83	306910 Visalia	8306910	306910 - ST. PAULS PARISH		86
306011 Visalia	8306804	306804 - MB VISALIA	Yes	84	306911 Visalia	8306910	306910 - ST. PAULS PARISH		86

Regular Precinct	Absentee	Voting Precinct	MB?	Bal Type	Regular Precinct	Absentee	Voting Precinct	MB?	Bal Type
306912 Visalia	8306912	306912 - SONS OF ITALY 1		88	306960 Visalia	8306802	306802 - MB VISALIA	Yes	81
306913 Visalia	8306912	306912 - SONS OF ITALY 1		88	306961 Visalia	8306802	306802 - MB VISALIA	Yes	81
306914 Visalia	8306914	306914 - FIRST CHRISTIAN VISA		81	306963 Visalia	8306802	306802 - MB VISALIA	Yes	81
306915 Visalia	8306915	306915 - ANTHONY COMM CENTER		89	399001 Visalia	8399803	399803 - MB VISALIA	Yes	92
306916 Visalia	8306808	306808 - MB VISALIA	Yes	89	399002 Visalia	8399803	399803 - MB VISALIA	Yes	92
306918 Visalia	8306918	306918 - MANUEL HERNANDEZ 1		90	399003 Visalia	8399805	399805 - MB VISALIA	Yes	93
306922 Visalia	8306808	306808 - MB VISALIA	Yes	89	399004 Visalia	8399803	399803 - MB VISALIA	Yes	92
306923 Visalia	8306923	306923 - SONS OF ITALY 3		91	399005 Visalia	8399803	399803 - MB VISALIA	Yes	92
306924 Visalia	8306923	306923 - SONS OF ITALY 3		91	399006 Visalia	8399803	399803 - MB VISALIA	Yes	92
306925 Visalia	8306923	306923 - SONS OF ITALY 3		91	399007 Visalia	8399801	399801 - MB VISALIA	Yes	49
306926 Visalia	8306808	306808 - MB VISALIA	Yes	89	399008 Visalia	8399803	399803 - MB VISALIA	Yes	92
306927 Visalia	8306912	306912 - SONS OF ITALY 1		88	399009 Visalia	8399803	399803 - MB VISALIA	Yes	92
306928 Visalia	8306802	306802 - MB VISALIA	Yes	81	399010 Visalia	8399803	399803 - MB VISALIA	Yes	92
306929 Visalia	8306802	306802 - MB VISALIA	Yes	81	399011 Visalia	8399803	399803 - MB VISALIA	Yes	92
306930 Visalia	8306808	306808 - MB VISALIA	Yes	89	399012 Visalia	8399803	399803 - MB VISALIA	Yes	92
306931 Visalia	8306931	306931 - WYNDHAM HOTEL		89	399013 Visalia	8399803	399803 - MB VISALIA	Yes	92
306932 Visalia	8306931	306931 - WYNDHAM HOTEL		89	399014 Visalia	8399801	399801 - MB VISALIA	Yes	49
306933 Visalia	8306933	306933 - SONS OF ITALY 4		91	399015 Visalia	8399803	399803 - MB VISALIA	Yes	92
306934 Visalia	8306933	306933 - SONS OF ITALY 4		91	399016 Visalia	8399803	399803 - MB VISALIA	Yes	92
306935 Visalia	8306808	306808 - MB VISALIA	Yes	89	399017 Visalia	8399803	399803 - MB VISALIA	Yes	92
306936 Visalia	8306808	306808 - MB VISALIA	Yes	89	399018 Visalia	8399803	399803 - MB VISALIA	Yes	92
306937 Visalia	8306808	306808 - MB VISALIA	Yes	89	399019 Visalia	8399803	399803 - MB VISALIA	Yes	92
306938 Visalia	8306915	306915 - ANTHONY COMM CENTER		89	399020 Goshen	8399803	399803 - MB VISALIA	Yes	92
306939 Visalia	8306807	306807 - MB VISALIA	Yes	87	399021 Visalia	8399803	399803 - MB VISALIA	Yes	92
306940 Visalia	8306808	306808 - MB VISALIA	Yes	89	399022 Visalia	8399803	399803 - MB VISALIA	Yes	92
306941 Visalia	8306808	306808 - MB VISALIA	Yes	89	399023 Visalia	8399806	399806 - MB VISALIA	Yes	94
306943 Visalia	8306808	306808 - MB VISALIA	Yes	89	399024 Goshen	8399804	399804 - MB GOSHEN	Yes	93
306944 Visalia	8306807	306807 - MB VISALIA	Yes	87	399025 Goshen	8399802	399802 - MB GOSHEN	Yes	92
306945 Visalia	8306807	306807 - MB VISALIA	Yes	87	399026 Visalia	8399803	399803 - MB VISALIA	Yes	92
306946 Visalia	8306807	306807 - MB VISALIA	Yes	87	399027 Visalia	8399803	399803 - MB VISALIA	Yes	92
306947 Visalia	8306914	306914 - FIRST CHRISTIAN VISA		81	399028 Visalia	8399803	399803 - MB VISALIA	Yes	92
306948 Visalia	8306802	306802 - MB VISALIA	Yes	81	399029 Goshen	8399803	399803 - MB VISALIA	Yes	92
306949 Visalia	8306808	306808 - MB VISALIA	Yes	89	399030 Visalia	8399807	399807 - MB VISALIA	Yes	95
306950 Visalia	8306914	306914 - FIRST CHRISTIAN VISA		81	399031 Goshen	8399803	399803 - MB VISALIA	Yes	92
306951 Visalia	8306933	306933 - SONS OF ITALY 4		91	399032 Goshen	8399802	399802 - MB GOSHEN	Yes	92
306952 Visalia	8306808	306808 - MB VISALIA	Yes	89	399033 Goshen	8399803	399803 - MB VISALIA	Yes	92
306953 Visalia	8306918	306918 - MANUEL HERNANDEZ 1		90	399034 Visalia	8399803	399803 - MB VISALIA	Yes	92
306954 Visalia	8306808	306808 - MB VISALIA	Yes	89	399035 Visalia	8399806	399806 - MB VISALIA	Yes	94
306955 Visalia	8306955	306955 - SONS OF ITALY 2		88	399036 Visalia	8399806	399806 - MB VISALIA	Yes	94
306956 Visalia	8306915	306915 - ANTHONY COMM CENTER		89	399037 Visalia	8399806	399806 - MB VISALIA	Yes	94
306957 Visalia	8306807	306807 - MB VISALIA	Yes	87	399038 Goshen	8399808	399808 - MB GOSHEN	Yes	96
306958 Visalia	8306808	306808 - MB VISALIA	Yes	89	399039 Goshen	8399802	399802 - MB GOSHEN	Yes	92
306959 Visalia	8306955	306955 - SONS OF ITALY 2		88	399040 Goshen	8399808	399808 - MB GOSHEN	Yes	96

Regular Precinct	Absentee	Voting Precinct	MB?	Bal Type	Regular Precinct	Absentee	Voting Precinct	MB?	Bal Type
399041 Visalia	8399803	399803 - MB VISALIA	Yes	92	401412 Dinuba - Ward 4	8401801	401801 - MB DINUBA	Yes	48
399042 Visalia	8399805	399805 - MB VISALIA	Yes	93	401413 Dinuba - Ward 4	8401801	401801 - MB DINUBA	Yes	48
399043 Goshen	8399802	399802 - MB GOSHEN	Yes	92	401501 Dinuba - Ward 5	8401802	401802 - MB DINUBA	Yes	97
399044 Visalia	8399801	399801 - MB VISALIA	Yes	49	401502 Dinuba - Ward 5	8401802	401802 - MB DINUBA	Yes	97
399045 Visalia	8399806	399806 - MB VISALIA	Yes	94	401503 Dinuba - Ward 5	8401802	401802 - MB DINUBA	Yes	97
399046 Visalia	8399803	399803 - MB VISALIA	Yes	92	401504 Dinuba - Ward 5	8401802	401802 - MB DINUBA	Yes	97
401101 Dinuba - Ward 1	8401101	401101 - DINUBA COMMUNITY		48	401505 Dinuba - Ward 5	8401802	401802 - MB DINUBA	Yes	97
401102 Dinuba - Ward 1	8401801	401801 - MB DINUBA	Yes	48	401506 Dinuba - Ward 5	8401802	401802 - MB DINUBA	Yes	97
401103 Dinuba - Ward 1	8401801	401801 - MB DINUBA	Yes	48	401507 Dinuba - Ward 5	8401802	401802 - MB DINUBA	Yes	97
401104 Dinuba - Ward 1	8401801	401801 - MB DINUBA	Yes	48	401508 Dinuba - Ward 5	8401802	401802 - MB DINUBA	Yes	97
401105 Dinuba - Ward 1	8401801	401801 - MB DINUBA	Yes	48	401509 Dinuba - Ward 5	8401802	401802 - MB DINUBA	Yes	97
401106 Dinuba - Ward 1	8401801	401801 - MB DINUBA	Yes	48	401510 Dinuba - Ward 5	8401802	401802 - MB DINUBA	Yes	97
401107 Dinuba - Ward 1	8401801	401801 - MB DINUBA	Yes	48	401511 Dinuba - Ward 5	8401802	401802 - MB DINUBA	Yes	97
401108 Dinuba - Ward 1	8401801	401801 - MB DINUBA	Yes	48	401512 Dinuba - Ward 5	8401802	401802 - MB DINUBA	Yes	97
401109 Dinuba - Ward 1	8401801	401801 - MB DINUBA	Yes	48	401513 Dinuba - Ward 5	8401802	401802 - MB DINUBA	Yes	97
401201 Dinuba - Ward 2	8401801	401801 - MB DINUBA	Yes	48	401514 Dinuba - Ward 5	8401802	401802 - MB DINUBA	Yes	97
401202 Dinuba - Ward 2	8401801	401801 - MB DINUBA	Yes	48	401515 Dinuba - Ward 5	8401802	401802 - MB DINUBA	Yes	97
401203 Dinuba - Ward 2	8401203	401203 - DINUBA MEM		48	401516 Dinuba - Ward 5	8401802	401802 - MB DINUBA	Yes	97
401204 Dinuba - Ward 2	8401801	401801 - MB DINUBA	Yes	48	401517 Dinuba - Ward 5	8401802	401802 - MB DINUBA	Yes	97
401205 Dinuba - Ward 2	8401801	401801 - MB DINUBA	Yes	48	406905 Visalia	8406905	406905 - BOY SCOUTS 2		90
401206 Dinuba - Ward 2	8401801	401801 - MB DINUBA	Yes	48	406916 Visalia	8406801	406801 - MB VISALIA	Yes	89
401207 Dinuba - Ward 2	8401801	401801 - MB DINUBA	Yes	48	406917 Visalia	8406917	406917 - MANUEL HERNANDEZ 2		98
401208 Dinuba - Ward 2	8401801	401801 - MB DINUBA	Yes	48	406919 Visalia	8406905	406905 - BOY SCOUTS 2		90
401209 Dinuba - Ward 2	8401801	401801 - MB DINUBA	Yes	48	406920 Visalia	8406920	406920 - BOY SCOUTS 1		89
401210 Dinuba - Ward 2	8401801	401801 - MB DINUBA	Yes	48	406921 Visalia	8406801	406801 - MB VISALIA	Yes	89
401301 Dinuba - Ward 3	8401801	401801 - MB DINUBA	Yes	48	406949 Visalia	8406917	406917 - MANUEL HERNANDEZ 2		98
401302 Dinuba - Ward 3	8401101	401101 - DINUBA COMMUNITY		48	407001 Woodlake	8407001	407001 - WOODLAKE MEM 1		99
401303 Dinuba - Ward 3	8401801	401801 - MB DINUBA	Yes	48	407002 Woodlake	8407001	407001 - WOODLAKE MEM 1		99
401304 Dinuba - Ward 3	8401801	401801 - MB DINUBA	Yes	48	407003 Woodlake	8407801	407801 - MB WOODLAKE	Yes	100
401305 Dinuba - Ward 3	8401801	401801 - MB DINUBA	Yes	48	407004 Woodlake	8407004	407004 - WOODLAKE MEM 2		100
401306 Dinuba - Ward 3	8401306	401306 - DINUBA CHRISTIAN		48	407005 Woodlake	8407802	407802 - MB WOODLAKE	Yes	101
401307 Dinuba - Ward 3	8401801	401801 - MB DINUBA	Yes	48	407006 Woodlake	8407801	407801 - MB WOODLAKE	Yes	100
401401 Dinuba - Ward 4	8401203	401203 - DINUBA MEM		48	407007 Woodlake	8407004	407004 - WOODLAKE MEM 2		100
401402 Dinuba - Ward 4	8401306	401306 - DINUBA CHRISTIAN		48	407008 Woodlake	8407001	407001 - WOODLAKE MEM 1		99
401403 Dinuba - Ward 4	8401801	401801 - MB DINUBA	Yes	48	407009 Woodlake	8407001	407001 - WOODLAKE MEM 1		99
401404 Dinuba - Ward 4	8401801	401801 - MB DINUBA	Yes	48	407010 Woodlake	8407801	407801 - MB WOODLAKE	Yes	100
401405 Dinuba - Ward 4	8401801	401801 - MB DINUBA	Yes	48	499001 Visalia	8499807	499807 - MB VISALIA	Yes	95
401406 Dinuba - Ward 4	8401801	401801 - MB DINUBA	Yes	48	499002 Visalia	8499804	499804 - MB VISALIA	Yes	94
401407 Dinuba - Ward 4	8401801	401801 - MB DINUBA	Yes	48	499003 Visalia	8499806	499806 - MB VISALIA	Yes	95
401408 Dinuba - Ward 4	8401801	401801 - MB DINUBA	Yes	48	499004 Goshen	8499803	499803 - MB GOSHEN	Yes	93
401409 Dinuba - Ward 4	8401801	401801 - MB DINUBA	Yes	48	499005 Goshen	8499803	499803 - MB GOSHEN	Yes	93
401410 Dinuba - Ward 4	8401801	401801 - MB DINUBA	Yes	48	499006 Goshen	8499006	499006 - GOSHEN CSD		102
401411 Dinuba - Ward 4	8401801	401801 - MB DINUBA	Yes	48	499007 Traver	8499810	499810 - MB TRAVER	Yes	103

Regular Precinct	Absentee	Voting Precinct	MB?	Bal Type	Regular Precinct	Absentee	Voting Precinct	MB?	Bal Type
499008 Goshen	8499802	499802 - MB GOSHEN	Yes	92	499051 Traver	8499810	499810 - MB TRAVER	Yes	103
499009 Goshen	8499804	499804 - MB VISALIA	Yes	94	499052 Traver	8499810	499810 - MB TRAVER	Yes	103
499010 Monson-Sultana	8499801	499801 - MB MONSON SULTANA	Yes	48	499053 Visalia	8499806	499806 - MB VISALIA	Yes	95
499011 Cutler-Orosi	8499811	499811 - MB CUTLER OROSI	Yes	104	499054 Monson-Sultana	8499801	499801 - MB MONSON SULTANA	Yes	48
499012 Visalia	8499806	499806 - MB VISALIA	Yes	95	499055 Monson-Sultana	8499801	499801 - MB MONSON SULTANA	Yes	48
499013 Visalia	8499806	499806 - MB VISALIA	Yes	95	499056 Monson-Sultana	8499801	499801 - MB MONSON SULTANA	Yes	48
499014 Kingsburg	8499810	499810 - MB TRAVER	Yes	103	499057 Monson-Sultana	8499801	499801 - MB MONSON SULTANA	Yes	48
499015 Kingsburg	8499801	499801 - MB MONSON SULTANA	Yes	48	499058 Monson-Sultana	8499801	499801 - MB MONSON SULTANA	Yes	48
499016 Traver	8499806	499806 - MB VISALIA	Yes	95	499059 Monson-Sultana	8499801	499801 - MB MONSON SULTANA	Yes	48
499017 Dinuba	8499801	499801 - MB MONSON SULTANA	Yes	48	499060 Monson-Sultana	8499801	499801 - MB MONSON SULTANA	Yes	48
499018 Dinuba	8499801	499801 - MB MONSON SULTANA	Yes	48	499061 Monson-Sultana	8499801	499801 - MB MONSON SULTANA	Yes	48
499019 Dinuba	8499801	499801 - MB MONSON SULTANA	Yes	48	499062 Monson-Sultana	8499801	499801 - MB MONSON SULTANA	Yes	48
499020 Dinuba	8499801	499801 - MB MONSON SULTANA	Yes	48	499063 London	8499801	499801 - MB MONSON SULTANA	Yes	48
499021 Monson-Sultana	8499801	499801 - MB MONSON SULTANA	Yes	48	499064 Monson-Sultana	8499801	499801 - MB MONSON SULTANA	Yes	48
499022 Traver	8499801	499801 - MB MONSON SULTANA	Yes	48	499065 Monson-Sultana	8499801	499801 - MB MONSON SULTANA	Yes	48
499023 Dinuba	8499801	499801 - MB MONSON SULTANA	Yes	48	499066 Monson-Sultana	8499801	499801 - MB MONSON SULTANA	Yes	48
499024 Dinuba	8499801	499801 - MB MONSON SULTANA	Yes	48	499067 Monson-Sultana	8499801	499801 - MB MONSON SULTANA	Yes	48
499025 Dinuba	8499801	499801 - MB MONSON SULTANA	Yes	48	499068 Monson-Sultana	8499801	499801 - MB MONSON SULTANA	Yes	48
499026 Dinuba	8499801	499801 - MB MONSON SULTANA	Yes	48	499069 Monson-Sultana	8499801	499801 - MB MONSON SULTANA	Yes	48
499027 Visalia	8499806	499806 - MB VISALIA	Yes	95	499070 Traver	8499801	499801 - MB MONSON SULTANA	Yes	48
499028 Dinuba	8499801	499801 - MB MONSON SULTANA	Yes	48	499071 Goshen	8499802	499802 - MB GOSHEN	Yes	92
499029 Dinuba	8499801	499801 - MB MONSON SULTANA	Yes	48	499072 Goshen	8499804	499804 - MB VISALIA	Yes	94
499030 Reedley	8499801	499801 - MB MONSON SULTANA	Yes	48	499073 Goshen	8499804	499804 - MB VISALIA	Yes	94
499031 Kingsburg	8499810	499810 - MB TRAVER	Yes	103	499074 Goshen	8499808	499808 - MB WOODLAKE	Yes	96
499032 Dinuba	8499801	499801 - MB MONSON SULTANA	Yes	48	499075 Goshen	8499809	499809 - MB GOSHEN	Yes	102
499033 Kingsburg	8499810	499810 - MB TRAVER	Yes	103	499076 Dinuba	8499801	499801 - MB MONSON SULTANA	Yes	48
499034 Dinuba	8499801	499801 - MB MONSON SULTANA	Yes	48	499077 Cutler-Orosi	8499811	499811 - MB CUTLER OROSI	Yes	104
499035 Dinuba	8499801	499801 - MB MONSON SULTANA	Yes	48	499078 Kingsburg	8499810	499810 - MB TRAVER	Yes	103
499036 Traver	8499810	499810 - MB TRAVER	Yes	103	499079 Dinuba	8499801	499801 - MB MONSON SULTANA	Yes	48
499037 London	8499801	499801 - MB MONSON SULTANA	Yes	48	499080 Kingsburg	8499801	499801 - MB MONSON SULTANA	Yes	48
499038 Monson-Sultana	8499801	499801 - MB MONSON SULTANA	Yes	48	499081 Dinuba	8499801	499801 - MB MONSON SULTANA	Yes	48
499039 Monson-Sultana	8499801	499801 - MB MONSON SULTANA	Yes	48	499082 Traver	8499810	499810 - MB TRAVER	Yes	103
499040 Monson-Sultana	8499801	499801 - MB MONSON SULTANA	Yes	48	499083 Monson-Sultana	8499801	499801 - MB MONSON SULTANA	Yes	48
499041 Kingsburg	8499801	499801 - MB MONSON SULTANA	Yes	48	499084 Monson-Sultana	8499801	499801 - MB MONSON SULTANA	Yes	48
499042 Traver	8499810	499810 - MB TRAVER	Yes	103	499085 Monson-Sultana	8499801	499801 - MB MONSON SULTANA	Yes	48
499043 Dinuba	8499801	499801 - MB MONSON SULTANA	Yes	48	499086 Traver	8499801	499801 - MB MONSON SULTANA	Yes	48
499044 Kingsburg	8499044	499044 - KINGS RIVER SCHOOL		48	499087 Traver	8499801	499801 - MB MONSON SULTANA	Yes	48
499045 Reedley	8499801	499801 - MB MONSON SULTANA	Yes	48	499088 Kingsburg	8499810	499810 - MB TRAVER	Yes	103
499046 Woodlake	8499808	499808 - MB WOODLAKE	Yes	96	499089 Kingsburg	8499810	499810 - MB TRAVER	Yes	103
499047 Cutler-Orosi	8499811	499811 - MB CUTLER OROSI	Yes	104	499090 Kingsburg	8499810	499810 - MB TRAVER	Yes	103
499048 Visalia	8499806	499806 - MB VISALIA	Yes	95	499091 Kingsburg	8499801	499801 - MB MONSON SULTANA	Yes	48
499049 Visalia	8499806	499806 - MB VISALIA	Yes	95	499092 Kingsburg	8499801	499801 - MB MONSON SULTANA	Yes	48
499050 Visalia	8499807	499807 - MB VISALIA	Yes	95	499093 Traver	8499810	499810 - MB TRAVER	Yes	103

Regular Precinct	Absentee	Voting Precinct	MB?	Bal Type	Regular Precinct	Absentee	Voting Precinct	MB?	Bal Type
499094 Kingsburg	8499801	499801 - MB MONSON SULTANA	Yes	48	499138 Yettem	8499811	499811 - MB CUTLER OROSI	Yes	104
499095 Dinuba	8499801	499801 - MB MONSON SULTANA	Yes	48	499139 Cutler-Orosi	8499815	499815 - MB CUTLER OROSI	Yes	108
499096 Dinuba	8499801	499801 - MB MONSON SULTANA	Yes	48	499140 Dinuba	8499801	499801 - MB MONSON SULTANA	Yes	48
499097 Dinuba	8499801	499801 - MB MONSON SULTANA	Yes	48	499141 Dinuba	8499801	499801 - MB MONSON SULTANA	Yes	48
499098 Dinuba	8499801	499801 - MB MONSON SULTANA	Yes	48	499142 Cutler-Orosi	8499811	499811 - MB CUTLER OROSI	Yes	104
499099 Kingsburg	8499810	499810 - MB TRAVER	Yes	103	499143 Cutler-Orosi	8499811	499811 - MB CUTLER OROSI	Yes	104
499101 London	8499801	499801 - MB MONSON SULTANA	Yes	48	499144 Cutler-Orosi	8499811	499811 - MB CUTLER OROSI	Yes	104
499102 Visalia	8499102	499102 - VALLEY OAK		95	499145 Cutler-Orosi	8499815	499815 - MB CUTLER OROSI	Yes	108
499103 Visalia	8499807	499807 - MB VISALIA	Yes	95	499146 Cutler-Orosi	8499811	499811 - MB CUTLER OROSI	Yes	104
499104 Visalia	8499807	499807 - MB VISALIA	Yes	95	499147 Cutler-Orosi	8499811	499811 - MB CUTLER OROSI	Yes	104
499105 Ivanhoe	8499807	499807 - MB VISALIA	Yes	95	499148 Cutler-Orosi	8499812	499812 - MB CUTLER OROSI	Yes	105
499106 Ivanhoe	8499806	499806 - MB VISALIA	Yes	95	499149 Goshen	8499809	499809 - MB GOSHEN	Yes	102
499107 Visalia	8499806	499806 - MB VISALIA	Yes	95	499150 Ivanhoe	8499806	499806 - MB VISALIA	Yes	95
499108 Visalia	8499804	499804 - MB VISALIA	Yes	94	499151 Cutler-Orosi	8499812	499812 - MB CUTLER OROSI	Yes	105
499109 Visalia	8499805	499805 - MB VISALIA	Yes	94	499152 Yettem	8499811	499811 - MB CUTLER OROSI	Yes	104
499110 Ivanhoe	8499804	499804 - MB VISALIA	Yes	94	499153 Visalia	8499807	499807 - MB VISALIA	Yes	95
499111 Visalia	8499805	499805 - MB VISALIA	Yes	94	499154 Visalia	8499806	499806 - MB VISALIA	Yes	95
499112 Visalia	8499806	499806 - MB VISALIA	Yes	95	499155 Ivanhoe	8499806	499806 - MB VISALIA	Yes	95
499113 Cutler-Orosi	8499812	499812 - MB CUTLER OROSI	Yes	105	499156 Visalia	8499804	499804 - MB VISALIA	Yes	94
499114 Visalia	8499806	499806 - MB VISALIA	Yes	95	499157 Ivanhoe	8499804	499804 - MB VISALIA	Yes	94
499115 Ivanhoe	8499804	499804 - MB VISALIA	Yes	94	499158 Visalia	8499804	499804 - MB VISALIA	Yes	94
499116 Cutler-Orosi	8499813	499813 - MB CUTLER OROSI	Yes	106	499159 Visalia	8499804	499804 - MB VISALIA	Yes	94
499117 Cutler-Orosi	8499814	499814 - MB CUTLER OROSI	Yes	107	499160 Monson-Sultana	8499801	499801 - MB MONSON SULTANA	Yes	48
499118 Cutler-Orosi	8499811	499811 - MB CUTLER OROSI	Yes	104	499161 Cutler-Orosi	8499806	499806 - MB VISALIA	Yes	95
499119 Cutler-Orosi	8499811	499811 - MB CUTLER OROSI	Yes	104	499162 Visalia	8499806	499806 - MB VISALIA	Yes	95
499120 Cutler-Orosi	8499811	499811 - MB CUTLER OROSI	Yes	104	499163 Ivanhoe	8499806	499806 - MB VISALIA	Yes	95
499121 Cutler-Orosi	8499811	499811 - MB CUTLER OROSI	Yes	104	499164 Ivanhoe	8499806	499806 - MB VISALIA	Yes	95
499122 Cutler-Orosi	8499812	499812 - MB CUTLER OROSI	Yes	105	499165 Visalia	8499806	499806 - MB VISALIA	Yes	95
499123 Cutler-Orosi	8499811	499811 - MB CUTLER OROSI	Yes	104	499166 Visalia	8499806	499806 - MB VISALIA	Yes	95
499124 Visalia	8499806	499806 - MB VISALIA	Yes	95	499167 Ivanhoe	8499807	499807 - MB VISALIA	Yes	95
499125 Visalia	8499806	499806 - MB VISALIA	Yes	95	499168 Ivanhoe	8499807	499807 - MB VISALIA	Yes	95
499126 Cutler-Orosi	8499126	499126 - CUTLER SCHOOL		106	499169 Yettem	8499801	499801 - MB MONSON SULTANA	Yes	48
499127 Monson-Sultana	8499801	499801 - MB MONSON SULTANA	Yes	48	499170 Cutler-Orosi	8499813	499813 - MB CUTLER OROSI	Yes	106
499128 Cutler-Orosi	8499815	499815 - MB CUTLER OROSI	Yes	108	499172 Visalia	8499806	499806 - MB VISALIA	Yes	95
499129 Cutler-Orosi	8499815	499815 - MB CUTLER OROSI	Yes	108	499173 Cutler-Orosi	8499815	499815 - MB CUTLER OROSI	Yes	108
499130 Monson-Sultana	8499801	499801 - MB MONSON SULTANA	Yes	48	499174 Visalia	8499806	499806 - MB VISALIA	Yes	95
499131 Monson-Sultana	8499801	499801 - MB MONSON SULTANA	Yes	48	499175 Cutler-Orosi	8499815	499815 - MB CUTLER OROSI	Yes	108
499132 Cutler-Orosi	8499132	499132 - OROSI MEM		104	499176 Cutler-Orosi	8499813	499813 - MB CUTLER OROSI	Yes	106
499133 Monson-Sultana	8499801	499801 - MB MONSON SULTANA	Yes	48	499177 Cutler-Orosi	8499815	499815 - MB CUTLER OROSI	Yes	108
499134 Cutler-Orosi	8499811	499811 - MB CUTLER OROSI	Yes	104	499178 Cutler-Orosi	8499811	499811 - MB CUTLER OROSI	Yes	104
499135 Visalia	8499806	499806 - MB VISALIA	Yes	95	499179 Cutler-Orosi	8499811	499811 - MB CUTLER OROSI	Yes	104
499136 Cutler-Orosi	8499811	499811 - MB CUTLER OROSI	Yes	104	499180 Cutler-Orosi	8499813	499813 - MB CUTLER OROSI	Yes	106
499137 Yettem	8499811	499811 - MB CUTLER OROSI	Yes	104	499181 Cutler-Orosi	8499815	499815 - MB CUTLER OROSI	Yes	108

Regular Precinct	Absentee	Voting Precinct	MB?	Bal Type	Regular Precinct	Absentee	Voting Precinct	MB?	Bal Type
499182 Cutler-Orosi	8499813	499813 - MB CUTLER OROSI	Yes	106	499231 Ivanhoe	8499806	499806 - MB VISALIA	Yes	95
499183 Cutler-Orosi	8499815	499815 - MB CUTLER OROSI	Yes	108	499232 Ivanhoe	8499804	499804 - MB VISALIA	Yes	94
499184 Cutler-Orosi	8499811	499811 - MB CUTLER OROSI	Yes	104	499233 Yettem	8499817	499817 - MB WOODLAKE	Yes	110
499185 Cutler-Orosi	8499811	499811 - MB CUTLER OROSI	Yes	104	499234 Woodlake	8499823	499823 - MB WOODLAKE	Yes	114
499186 Visalia	8499806	499806 - MB VISALIA	Yes	95	499235 Woodlake	8499818	499818 - MB WOODLAKE	Yes	111
499187 Visalia	8499806	499806 - MB VISALIA	Yes	95	499236 Woodlake	8499820	499820 - MB WOODLAKE	Yes	112
499188 Visalia	8499806	499806 - MB VISALIA	Yes	95	499237 Yettem	8499817	499817 - MB WOODLAKE	Yes	110
499189 Visalia	8499804	499804 - MB VISALIA	Yes	94	499238 Woodlake	8499817	499817 - MB WOODLAKE	Yes	110
499190 Visalia	8499807	499807 - MB VISALIA	Yes	95	499239 Yettem	8499822	499822 - MB WOODLAKE	Yes	114
499191 Ivanhoe	8499806	499806 - MB VISALIA	Yes	95	499240 Yettem	8499801	499801 - MB MONSON SULTANA	Yes	48
499192 Cutler-Orosi	8499813	499813 - MB CUTLER OROSI	Yes	106	499241 Yettem	8499801	499801 - MB MONSON SULTANA	Yes	48
499194 Cutler-Orosi	8499811	499811 - MB CUTLER OROSI	Yes	104	499242 Yettem	8499801	499801 - MB MONSON SULTANA	Yes	48
499195 Visalia	8499807	499807 - MB VISALIA	Yes	95	499243 Woodlake	8499820	499820 - MB WOODLAKE	Yes	112
499201 Exeter	8499816	499816 - MB EXETER	Yes	109	499244 Woodlake	8499801	499801 - MB MONSON SULTANA	Yes	48
499202 Woodlake	8499817	499817 - MB WOODLAKE	Yes	110	499245 Ivanhoe	8499806	499806 - MB VISALIA	Yes	95
499203 Yettem	8499801	499801 - MB MONSON SULTANA	Yes	48	499246 Ivanhoe	8499806	499806 - MB VISALIA	Yes	95
499204 Woodlake	8499818	499818 - MB WOODLAKE	Yes	111	499247 Ivanhoe	8499806	499806 - MB VISALIA	Yes	95
499205 Woodlake	8499818	499818 - MB WOODLAKE	Yes	111	499248 Ivanhoe	8499806	499806 - MB VISALIA	Yes	95
499206 Woodlake	8499820	499820 - MB WOODLAKE	Yes	112	499249 Ivanhoe	8499249	499249 - IVANHOE MEM		95
499207 Woodlake	8499801	499801 - MB MONSON SULTANA	Yes	48	499250 Ivanhoe	8499806	499806 - MB VISALIA	Yes	95
499208 Woodlake	8499817	499817 - MB WOODLAKE	Yes	110	499251 Ivanhoe	8499806	499806 - MB VISALIA	Yes	95
499209 Woodlake	8499801	499801 - MB MONSON SULTANA	Yes	48	499252 Ivanhoe	8499806	499806 - MB VISALIA	Yes	95
499210 Woodlake	8499817	499817 - MB WOODLAKE	Yes	110	499253 Yettem	8499822	499822 - MB WOODLAKE	Yes	114
499211 Woodlake	8499801	499801 - MB MONSON SULTANA	Yes	48	499254 Yettem	8499822	499822 - MB WOODLAKE	Yes	114
499212 Cutler-Orosi	8499821	499821 - MB CUTLER OROSI	Yes	113	499255 Ivanhoe	8499806	499806 - MB VISALIA	Yes	95
499213 Woodlake	8499818	499818 - MB WOODLAKE	Yes	111	499256 Woodlake	8499806	499806 - MB VISALIA	Yes	95
499214 Woodlake	8499818	499818 - MB WOODLAKE	Yes	111	499258 Cutler-Orosi	8499812	499812 - MB CUTLER OROSI	Yes	105
499215 Woodlake	8499801	499801 - MB MONSON SULTANA	Yes	48	499259 Yettem	8499817	499817 - MB WOODLAKE	Yes	110
499216 Woodlake	8499817	499817 - MB WOODLAKE	Yes	110	499260 Woodlake	8499824	499824 - MB WOODLAKE	Yes	115
499217 Woodlake	8499801	499801 - MB MONSON SULTANA	Yes	48	499261 Woodlake	8499824	499824 - MB WOODLAKE	Yes	115
499218 Woodlake	8499823	499823 - MB WOODLAKE	Yes	114	499262 Woodlake	8499824	499824 - MB WOODLAKE	Yes	115
499219 Woodlake	8499801	499801 - MB MONSON SULTANA	Yes	48	499263 Yettem	8499822	499822 - MB WOODLAKE	Yes	114
499220 Woodlake	8499822	499822 - MB WOODLAKE	Yes	114	499264 Cutler-Orosi	8499821	499821 - MB CUTLER OROSI	Yes	113
499221 Yettem	8499822	499822 - MB WOODLAKE	Yes	114	499265 Cutler-Orosi	8499821	499821 - MB CUTLER OROSI	Yes	113
499222 Yettem	8499823	499823 - MB WOODLAKE	Yes	114	499266 Cutler-Orosi	8499821	499821 - MB CUTLER OROSI	Yes	113
499223 Woodlake	8499818	499818 - MB WOODLAKE	Yes	111	499267 Yettem	8499822	499822 - MB WOODLAKE	Yes	114
499224 Woodlake	8499818	499818 - MB WOODLAKE	Yes	111	499268 Woodlake	8499801	499801 - MB MONSON SULTANA	Yes	48
499225 Woodlake	8499820	499820 - MB WOODLAKE	Yes	112	499269 Woodlake	8499801	499801 - MB MONSON SULTANA	Yes	48
499226 Woodlake	8499817	499817 - MB WOODLAKE	Yes	110	499270 Woodlake	8499818	499818 - MB WOODLAKE	Yes	111
499227 Woodlake	8499801	499801 - MB MONSON SULTANA	Yes	48	499271 Ivanhoe	8499816	499816 - MB EXETER	Yes	109
499228 Cutler-Orosi	8499821	499821 - MB CUTLER OROSI	Yes	113	499272 Cutler-Orosi	8499812	499812 - MB CUTLER OROSI	Yes	105
499229 Ivanhoe	8499806	499806 - MB VISALIA	Yes	95	499273 Ivanhoe	8499806	499806 - MB VISALIA	Yes	95
499230 Woodlake	8499806	499806 - MB VISALIA	Yes	95	499274 Yettem	8499801	499801 - MB MONSON SULTANA	Yes	48

Regular Precinct	Absentee	Voting Precinct	MB?	Bal Type	Regular Precinct	Absentee	Voting Precinct	MB?	Bal Type
499275 Woodlake	8499801	499801 - MB MONSON SULTANA	Yes	48	499322 Three Rivers	8499824	499824 - MB WOODLAKE	Yes	115
499277 Woodlake	8499823	499823 - MB WOODLAKE	Yes	114	499323 Woodlake	8499824	499824 - MB WOODLAKE	Yes	115
499278 Woodlake	8499823	499823 - MB WOODLAKE	Yes	114	499324 Badger	8499822	499822 - MB WOODLAKE	Yes	114
499279 Yettem	8499801	499801 - MB MONSON SULTANA	Yes	48	499325 Three Rivers	8499824	499824 - MB WOODLAKE	Yes	115
499280 Yettem	8499801	499801 - MB MONSON SULTANA	Yes	48	499326 Three Rivers	8499824	499824 - MB WOODLAKE	Yes	115
499281 Woodlake	8499801	499801 - MB MONSON SULTANA	Yes	48	499327 Cutler-Orosi	8499821	499821 - MB CUTLER OROSI	Yes	113
499282 Ivanhoe	8499806	499806 - MB VISALIA	Yes	95	499328 Orange Cove	8499811	499811 - MB CUTLER OROSI	Yes	104
499283 Exeter	8499801	499801 - MB MONSON SULTANA	Yes	48	499329 Orange Cove	8499811	499811 - MB CUTLER OROSI	Yes	104
499284 Yettem	8499817	499817 - MB WOODLAKE	Yes	110	499331 Three Rivers	8499824	499824 - MB WOODLAKE	Yes	115
499285 Ivanhoe	8499806	499806 - MB VISALIA	Yes	95	499332 Woodlake	8499823	499823 - MB WOODLAKE	Yes	114
499286 Ivanhoe	8499806	499806 - MB VISALIA	Yes	95	499333 Woodlake	8499822	499822 - MB WOODLAKE	Yes	114
499287 Ivanhoe	8499806	499806 - MB VISALIA	Yes	95	499334 Cutler-Orosi	8499811	499811 - MB CUTLER OROSI	Yes	104
499288 Yettem	8499823	499823 - MB WOODLAKE	Yes	114	499335 Cutler-Orosi	8499811	499811 - MB CUTLER OROSI	Yes	104
499289 Yettem	8499823	499823 - MB WOODLAKE	Yes	114	499336 Badger	8499821	499821 - MB CUTLER OROSI	Yes	113
499290 Cutler-Orosi	8499812	499812 - MB CUTLER OROSI	Yes	105	499337 Cutler-Orosi	8499811	499811 - MB CUTLER OROSI	Yes	104
499291 Woodlake	8499801	499801 - MB MONSON SULTANA	Yes	48	499338 Cutler-Orosi	8499811	499811 - MB CUTLER OROSI	Yes	104
499292 Ivanhoe	8499806	499806 - MB VISALIA	Yes	95	499339 Woodlake	8499824	499824 - MB WOODLAKE	Yes	115
499293 Ivanhoe	8499806	499806 - MB VISALIA	Yes	95	499340 Cutler-Orosi	8499811	499811 - MB CUTLER OROSI	Yes	104
499294 Ivanhoe	8499806	499806 - MB VISALIA	Yes	95	499341 Cutler-Orosi	8499811	499811 - MB CUTLER OROSI	Yes	104
499295 Woodlake	8499801	499801 - MB MONSON SULTANA	Yes	48	499342 Woodlake	8499822	499822 - MB WOODLAKE	Yes	114
499296 Yettem	8499817	499817 - MB WOODLAKE	Yes	110	499343 Woodlake	8499822	499822 - MB WOODLAKE	Yes	114
499297 Ivanhoe	8499806	499806 - MB VISALIA	Yes	95	499344 Orange Cove	8499811	499811 - MB CUTLER OROSI	Yes	104
499301 Badger	8499821	499821 - MB CUTLER OROSI	Yes	113	499345 Orange Cove	8499811	499811 - MB CUTLER OROSI	Yes	104
499302 Badger	8499811	499811 - MB CUTLER OROSI	Yes	104	499346 Cutler-Orosi	8499813	499813 - MB CUTLER OROSI	Yes	106
499303 Badger	8499822	499822 - MB WOODLAKE	Yes	114	499347 Cutler-Orosi	8499811	499811 - MB CUTLER OROSI	Yes	104
499304 Badger	8499822	499822 - MB WOODLAKE	Yes	114	499348 Cutler-Orosi	8499811	499811 - MB CUTLER OROSI	Yes	104
499305 Three Rivers	8499824	499824 - MB WOODLAKE	Yes	115	499349 Cutler-Orosi	8499811	499811 - MB CUTLER OROSI	Yes	104
499306 Orange Cove	8499811	499811 - MB CUTLER OROSI	Yes	104	499350 Cutler-Orosi	8499811	499811 - MB CUTLER OROSI	Yes	104
499307 Badger	8499822	499822 - MB WOODLAKE	Yes	114	499351 Cutler-Orosi	8499811	499811 - MB CUTLER OROSI	Yes	104
499308 Badger	8499822	499822 - MB WOODLAKE	Yes	114	499352 Cutler-Orosi	8499811	499811 - MB CUTLER OROSI	Yes	104
499309 Badger	8499822	499822 - MB WOODLAKE	Yes	114	499353 Badger	8499819	499819 - MB BADGER	Yes	112
499310 Woodlake	8499823	499823 - MB WOODLAKE	Yes	114	499354 Badger	8499822	499822 - MB WOODLAKE	Yes	114
499311 Woodlake	8499823	499823 - MB WOODLAKE	Yes	114	499355 Three Rivers	8499824	499824 - MB WOODLAKE	Yes	115
499312 Woodlake	8499823	499823 - MB WOODLAKE	Yes	114	499356 Cutler-Orosi	8499811	499811 - MB CUTLER OROSI	Yes	104
499313 Woodlake	8499822	499822 - MB WOODLAKE	Yes	114	499357 Orange Cove	8499811	499811 - MB CUTLER OROSI	Yes	104
499314 Cutler-Orosi	8499811	499811 - MB CUTLER OROSI	Yes	104	499358 Cutler-Orosi	8499801	499801 - MB MONSON SULTANA	Yes	48
499315 Cutler-Orosi	8499811	499811 - MB CUTLER OROSI	Yes	104	499446 Cutler-Orosi	8499811	499811 - MB CUTLER OROSI	Yes	104
499316 Cutler-Orosi	8499811	499811 - MB CUTLER OROSI	Yes	104	499447 Dinuba	8499801	499801 - MB MONSON SULTANA	Yes	48
499317 Cutler-Orosi	8499811	499811 - MB CUTLER OROSI	Yes	104	499448 Dinuba	8499801	499801 - MB MONSON SULTANA	Yes	48
499318 Orange Cove	8499811	499811 - MB CUTLER OROSI	Yes	104	499449 Dinuba	8499801	499801 - MB MONSON SULTANA	Yes	48
499319 Orange Cove	8499811	499811 - MB CUTLER OROSI	Yes	104	499450 Dinuba	8499801	499801 - MB MONSON SULTANA	Yes	48
499320 Orange Cove	8499811	499811 - MB CUTLER OROSI	Yes	104	499911 Kingsburg	8499810	499810 - MB TRAVER	Yes	103
499321 Cutler-Orosi	8499811	499811 - MB CUTLER OROSI	Yes	104	504001 Porterville	8504001	504001 - FIRST BAPTIST CHURCH		116



Regular Precinct	Absentee	Voting Precinct	MB?	Bal Type	Regular Precinct	Absentee	Voting Precinct	MB?	Bal Type
504002 Porterville	8504002	504002 - 1ST UNITED METHODIST 1		116	504047 Porterville	8504801	504801 - MB PORTERVILLE	Yes	116
504003 Porterville	8504001	504001 - FIRST BAPTIST CHURCH		116	504048 Porterville	8504801	504801 - MB PORTERVILLE	Yes	116
504004 Porterville	8504801	504801 - MB PORTERVILLE	Yes	116	504049 Porterville	8504801	504801 - MB PORTERVILLE	Yes	116
504005 Porterville	8504005	504005 - PORTERVILLE MEM 3		117	504901 Porterville	8504901	504901 - SOUTHERN BAPTIST		120
504006 Porterville	8504801	504801 - MB PORTERVILLE	Yes	116	504902 Porterville	8504801	504801 - MB PORTERVILLE	Yes	116
504007 Porterville	8504801	504801 - MB PORTERVILLE	Yes	116	504903 Porterville	8504002	504002 - 1ST UNITED METHODIST 1		116
504008 Porterville	8504801	504801 - MB PORTERVILLE	Yes	116	504904 Porterville	8504904	504904 - GRAND AVE METHODIST		116
504009 Porterville	8504803	504803 - MB PORTERVILLE	Yes	118	504905 Porterville	8504905	504905 - FIRST CHRISTIAN PORT		116
504010 Porterville	8504804	504804 - MB PORTERVILLE	Yes	119	504906 Porterville	8504801	504801 - MB PORTERVILLE	Yes	116
504011 Porterville	8504802	504802 - MB PORTERVILLE	Yes	117	504907 Porterville	8504907	504907 - HENDERSON BAPTIST 1		121
504012 Porterville	8504801	504801 - MB PORTERVILLE	Yes	116	504908 Porterville	8504805	504805 - MB PORTERVILLE	Yes	120
504013 Porterville	8504013	504013 - PORTERVILLE MEM 4		119	504909 Porterville	8504804	504804 - MB PORTERVILLE	Yes	119
504014 Porterville	8504801	504801 - MB PORTERVILLE	Yes	116	504910 Porterville	8504806	504806 - MB PORTERVILLE	Yes	121
504015 Porterville	8504801	504801 - MB PORTERVILLE	Yes	116	504911 Porterville	8504805	504805 - MB PORTERVILLE	Yes	120
504016 Porterville	8504801	504801 - MB PORTERVILLE	Yes	116	504912 Porterville	8504806	504806 - MB PORTERVILLE	Yes	121
504017 Porterville	8504801	504801 - MB PORTERVILLE	Yes	116	504913 Porterville	8504801	504801 - MB PORTERVILLE	Yes	116
504018 Porterville	8504801	504801 - MB PORTERVILLE	Yes	116	504914 Porterville	8504806	504806 - MB PORTERVILLE	Yes	121
504019 Porterville	8504801	504801 - MB PORTERVILLE	Yes	116	504915 Porterville	8504907	504907 - HENDERSON BAPTIST 1		121
504020 Porterville	8504801	504801 - MB PORTERVILLE	Yes	116	504916 Porterville	8504806	504806 - MB PORTERVILLE	Yes	121
504021 Porterville	8504801	504801 - MB PORTERVILLE	Yes	116	504917 Porterville	8504801	504801 - MB PORTERVILLE	Yes	116
504022 Porterville	8504801	504801 - MB PORTERVILLE	Yes	116	504918 Porterville	8504806	504806 - MB PORTERVILLE	Yes	121
504023 Porterville	8504801	504801 - MB PORTERVILLE	Yes	116	504919 Porterville	8504806	504806 - MB PORTERVILLE	Yes	121
504024 Porterville	8504801	504801 - MB PORTERVILLE	Yes	116	504920 Porterville	8504920	504920 - PORTERVILLE MEM 2		116
504025 Porterville	8504801	504801 - MB PORTERVILLE	Yes	116	504921 Porterville	8504905	504905 - FIRST CHRISTIAN PORT		116
504026 Porterville	8504801	504801 - MB PORTERVILLE	Yes	116	504922 Porterville	8504801	504801 - MB PORTERVILLE	Yes	116
504027 Porterville	8504801	504801 - MB PORTERVILLE	Yes	116	504923 Porterville	8504801	504801 - MB PORTERVILLE	Yes	116
504028 Porterville	8504803	504803 - MB PORTERVILLE	Yes	118	504924 Porterville	8504805	504805 - MB PORTERVILLE	Yes	120
504029 Porterville	8504802	504802 - MB PORTERVILLE	Yes	117	504925 Porterville	8504806	504806 - MB PORTERVILLE	Yes	121
504030 Porterville	8504801	504801 - MB PORTERVILLE	Yes	116	504926 Porterville	8504806	504806 - MB PORTERVILLE	Yes	121
504031 Porterville	8504801	504801 - MB PORTERVILLE	Yes	116	504927 Porterville	8504806	504806 - MB PORTERVILLE	Yes	121
504032 Porterville	8504801	504801 - MB PORTERVILLE	Yes	116	504928 Porterville	8504806	504806 - MB PORTERVILLE	Yes	121
504035 Porterville	8504801	504801 - MB PORTERVILLE	Yes	116	504929 Porterville	8504805	504805 - MB PORTERVILLE	Yes	120
504036 Porterville	8504801	504801 - MB PORTERVILLE	Yes	116	504930 Porterville	8504930	504930 - HENDERSON BAPTIST 2		121
504037 Porterville	8504801	504801 - MB PORTERVILLE	Yes	116	504931 Porterville	8504801	504801 - MB PORTERVILLE	Yes	116
504038 Porterville	8504801	504801 - MB PORTERVILLE	Yes	116	504932 Porterville	8504806	504806 - MB PORTERVILLE	Yes	121
504039 Porterville	8504801	504801 - MB PORTERVILLE	Yes	116	504933 Porterville	8504806	504806 - MB PORTERVILLE	Yes	121
504040 Porterville	8504801	504801 - MB PORTERVILLE	Yes	116	504934 Porterville	8504806	504806 - MB PORTERVILLE	Yes	121
504041 Porterville	8504801	504801 - MB PORTERVILLE	Yes	116	504935 Porterville	8504935	504935 - TRINITY LUTHERAN		116
504042 Porterville	8504801	504801 - MB PORTERVILLE	Yes	116	504936 Porterville	8504935	504935 - TRINITY LUTHERAN		116
504043 Porterville	8504801	504801 - MB PORTERVILLE	Yes	116	504937 Porterville	8504806	504806 - MB PORTERVILLE	Yes	121
504044 Porterville	8504801	504801 - MB PORTERVILLE	Yes	116	504938 Porterville	8504801	504801 - MB PORTERVILLE	Yes	116
504045 Porterville	8504801	504801 - MB PORTERVILLE	Yes	116	504939 Porterville	8504801	504801 - MB PORTERVILLE	Yes	116
504046 Porterville	8504801	504801 - MB PORTERVILLE	Yes	116	504940 Porterville	8504801	504801 - MB PORTERVILLE	Yes	116

Regular Precinct	Absentee	Voting Precinct	MB?	Bal Type	Regular Precinct	Absentee	Voting Precinct	MB?	Bal Type
504941 Porterville	8504801	504801 - MB PORTERVILLE	Yes	116	599320 Inyokern	8599810	599810 - MB CA HOT SPRINGS	Yes	124
504942 Porterville	8504801	504801 - MB PORTERVILLE	Yes	116	599321 Springville	8599806	599806 - MB SPRINGVILLE	Yes	68
504943 Porterville	8504801	504801 - MB PORTERVILLE	Yes	116	599322 Posey	8599806	599806 - MB SPRINGVILLE	Yes	68
504944 Porterville	8504801	504801 - MB PORTERVILLE	Yes	116	599323 Terra Bella	8599806	599806 - MB SPRINGVILLE	Yes	68
504945 Porterville	8504945	504945 - 1ST UNITED METHODIST 2		116	599324 Terra Bella	8599802	599802 - MB TERRA BELLA	Yes	64
504946 Porterville	8504801	504801 - MB PORTERVILLE	Yes	116	599325 Terra Bella	8599802	599802 - MB TERRA BELLA	Yes	64
504947 Porterville	8504801	504801 - MB PORTERVILLE	Yes	116	599326 Terra Bella	8599802	599802 - MB TERRA BELLA	Yes	64
504948 Porterville	8504801	504801 - MB PORTERVILLE	Yes	116	599327 Inyokern	8599804	599804 - MB INYOKERN	Yes	68
504949 Porterville	8504801	504801 - MB PORTERVILLE	Yes	116	599328 Terra Bella	8599806	599806 - MB SPRINGVILLE	Yes	68
504950 Porterville	8504801	504801 - MB PORTERVILLE	Yes	116	599329 Terra Bella	8599802	599802 - MB TERRA BELLA	Yes	64
504951 Porterville	8504801	504801 - MB PORTERVILLE	Yes	116	599330 Porterville	8599806	599806 - MB SPRINGVILLE	Yes	68
504952 Porterville	8504801	504801 - MB PORTERVILLE	Yes	116	599331 Porterville	8599806	599806 - MB SPRINGVILLE	Yes	68
504953 Porterville	8504801	504801 - MB PORTERVILLE	Yes	116	599332 Porterville	8599806	599806 - MB SPRINGVILLE	Yes	68
504954 Porterville	8504935	504935 - TRINITY LUTHERAN		116	599333 Porterville	8599806	599806 - MB SPRINGVILLE	Yes	68
504955 Porterville	8504930	504930 - HENDERSON BAPTIST 2		121	599334 Porterville	8599806	599806 - MB SPRINGVILLE	Yes	68
504956 Porterville	8504945	504945 - 1ST UNITED METHODIST 2		116	599335 Porterville	8599806	599806 - MB SPRINGVILLE	Yes	68
504957 Porterville	8504801	504801 - MB PORTERVILLE	Yes	116	599336 Springville	8599306	599306 - SPRINGVILLE MEM 1		68
504958 Porterville	8504801	504801 - MB PORTERVILLE	Yes	116	599337 Springville	8599806	599806 - MB SPRINGVILLE	Yes	68
504959 Porterville	8504801	504801 - MB PORTERVILLE	Yes	116	599338 Springville	8599806	599806 - MB SPRINGVILLE	Yes	68
504960 Porterville	8504801	504801 - MB PORTERVILLE	Yes	116	599339 Springville	8599806	599806 - MB SPRINGVILLE	Yes	68
504961 Porterville	8504806	504806 - MB PORTERVILLE	Yes	121	599340 Springville	8599806	599806 - MB SPRINGVILLE	Yes	68
504962 Porterville	8504806	504806 - MB PORTERVILLE	Yes	121	599341 Springville	8599806	599806 - MB SPRINGVILLE	Yes	68
504963 Porterville	8504804	504804 - MB PORTERVILLE	Yes	119	599342 Springville	8599806	599806 - MB SPRINGVILLE	Yes	68
504964 Porterville	8504802	504802 - MB PORTERVILLE	Yes	117	599343 Springville	8599806	599806 - MB SPRINGVILLE	Yes	68
599301 Yokohl Valley	8599808	599808 - MB YOKOHL VALLEY	Yes	122	599344 Springville	8599806	599806 - MB SPRINGVILLE	Yes	68
599302 Yokohl Valley	8599809	599809 - MB YOKOHL VALLEY	Yes	123	599345 Springville	8599806	599806 - MB SPRINGVILLE	Yes	68
599303 Yokhol Valley	8599806	599806 - MB SPRINGVILLE	Yes	68	599346 Springville	8599806	599806 - MB SPRINGVILLE	Yes	68
599304 Calif Hot Springs	8599806	599806 - MB SPRINGVILLE	Yes	68	599347 Springville	8599806	599806 - MB SPRINGVILLE	Yes	68
599305 Inyokern	8599804	599804 - MB INYOKERN	Yes	68	599348 Springville	8599806	599806 - MB SPRINGVILLE	Yes	68
599306 Springville	8599306	599306 - SPRINGVILLE MEM 1		68	599349 Springville	8599806	599806 - MB SPRINGVILLE	Yes	68
599307 Springville	8599804	599804 - MB INYOKERN	Yes	68	599350 Terra Bella	8599802	599802 - MB TERRA BELLA	Yes	64
599308 Posey	8599806	599806 - MB SPRINGVILLE	Yes	68	599351 Terra Bella	8599802	599802 - MB TERRA BELLA	Yes	64
599309 Calif Hot Springs	8599810	599810 - MB CA HOT SPRINGS	Yes	124	599352 Terra Bella	8599802	599802 - MB TERRA BELLA	Yes	64
599310 Calif Hot Springs	8599810	599810 - MB CA HOT SPRINGS	Yes	124	599353 Terra Bella	8599802	599802 - MB TERRA BELLA	Yes	64
599311 Springville	8599806	599806 - MB SPRINGVILLE	Yes	68	599354 Terra Bella	8599802	599802 - MB TERRA BELLA	Yes	64
599312 Terra Bella	8599806	599806 - MB SPRINGVILLE	Yes	68	599355 Terra Bella	8599802	599802 - MB TERRA BELLA	Yes	64
599313 Strathmore	8599806	599806 - MB SPRINGVILLE	Yes	68	599356 Terra Bella	8599802	599802 - MB TERRA BELLA	Yes	64
599314 Inyokern	8599804	599804 - MB INYOKERN	Yes	68	599357 Terra Bella	8599802	599802 - MB TERRA BELLA	Yes	64
599315 Porterville	8599806	599806 - MB SPRINGVILLE	Yes	68	599358 Porterville	8599806	599806 - MB SPRINGVILLE	Yes	68
599316 Porterville	8599806	599806 - MB SPRINGVILLE	Yes	68	599359 Porterville	8599806	599806 - MB SPRINGVILLE	Yes	68
599317 Springville	8599306	599306 - SPRINGVILLE MEM 1		68	599360 Porterville	8599806	599806 - MB SPRINGVILLE	Yes	68
599318 Inyokern	8599804	599804 - MB INYOKERN	Yes	68	599361 Springville	8599361	599361 - SPRINGVILLE MEM 2		68
599319 Springville	8599811	599811 - MB SPRINGVILLE	Yes	125	599362 Springville	8599806	599806 - MB SPRINGVILLE	Yes	68

Regular Precinct	Absentee	Voting Precinct	MB?	Bal Type	Regular Precinct	Absentee	Voting Precinct	MB?	Bal Type
599363 Springville	8599806	599806 - MB SPRINGVILLE	Yes	68	599528 Terra Bella	8599802	599802 - MB TERRA BELLA	Yes	64
599364 Springville	8599806	599806 - MB SPRINGVILLE	Yes	68	599531 Porterville	8599806	599806 - MB SPRINGVILLE	Yes	68
599365 Springville	8599806	599806 - MB SPRINGVILLE	Yes	68	599532 Porterville	8599806	599806 - MB SPRINGVILLE	Yes	68
599366 Springville	8599806	599806 - MB SPRINGVILLE	Yes	68	599533 Porterville	8599806	599806 - MB SPRINGVILLE	Yes	68
599367 Terra Bella	8599806	599806 - MB SPRINGVILLE	Yes	68	599534 Porterville	8599806	599806 - MB SPRINGVILLE	Yes	68
599368 Terra Bella	8599806	599806 - MB SPRINGVILLE	Yes	68	599535 Terra Bella	8599806	599806 - MB SPRINGVILLE	Yes	68
599369 Terra Bella	8599806	599806 - MB SPRINGVILLE	Yes	68	599536 Porterville	8599805	599805 - MB PORTERVILLE	Yes	68
599370 Porterville	8599806	599806 - MB SPRINGVILLE	Yes	68	599537 Porterville	8599805	599805 - MB PORTERVILLE	Yes	68
599371 Springville	8599812	599812 - MB SPRINGVILLE	Yes	125	599538 Porterville	8599805	599805 - MB PORTERVILLE	Yes	68
599372 Porterville	8599806	599806 - MB SPRINGVILLE	Yes	68	599539 Porterville	8599805	599805 - MB PORTERVILLE	Yes	68
599373 Springville	8599806	599806 - MB SPRINGVILLE	Yes	68	599540 Porterville	8599805	599805 - MB PORTERVILLE	Yes	68
599374 Springville	8599361	599361 - SPRINGVILLE MEM 2		68	599541 Porterville	8599805	599805 - MB PORTERVILLE	Yes	68
599375 Springville	8599806	599806 - MB SPRINGVILLE	Yes	68	599542 Porterville	8599805	599805 - MB PORTERVILLE	Yes	68
599376 Springville	8599361	599361 - SPRINGVILLE MEM 2		68	599543 Porterville	8599805	599805 - MB PORTERVILLE	Yes	68
599377 Terra Bella	8599802	599802 - MB TERRA BELLA	Yes	64	599544 Porterville	8599805	599805 - MB PORTERVILLE	Yes	68
599380 Three Rivers	8599807	599807 - MB THREE RIVERS	Yes	114	599545 Porterville	8599805	599805 - MB PORTERVILLE	Yes	68
599381 Three Rivers	8599811	599811 - MB SPRINGVILLE	Yes	125	599546 Porterville	8599805	599805 - MB PORTERVILLE	Yes	68
599501 Porterville	8599806	599806 - MB SPRINGVILLE	Yes	68	599547 Terra Bella	8599802	599802 - MB TERRA BELLA	Yes	64
599502 Terra Bella	8599802	599802 - MB TERRA BELLA	Yes	64	599548 Porterville	8599806	599806 - MB SPRINGVILLE	Yes	68
599503 Porterville	8599806	599806 - MB SPRINGVILLE	Yes	68	599549 Porterville	8599806	599806 - MB SPRINGVILLE	Yes	68
599504 Porterville	8599806	599806 - MB SPRINGVILLE	Yes	68	599550 Porterville	8599805	599805 - MB PORTERVILLE	Yes	68
599505 Porterville	8599806	599806 - MB SPRINGVILLE	Yes	68	599551 Porterville	8599806	599806 - MB SPRINGVILLE	Yes	68
599506 Lindsay	8599806	599806 - MB SPRINGVILLE	Yes	68	599552 Porterville	8599805	599805 - MB PORTERVILLE	Yes	68
599507 Strathmore	8599806	599806 - MB SPRINGVILLE	Yes	68	599553 Porterville	8599805	599805 - MB PORTERVILLE	Yes	68
599508 Strathmore	8599806	599806 - MB SPRINGVILLE	Yes	68	599554 Porterville	8599805	599805 - MB PORTERVILLE	Yes	68
599509 Porterville	8599805	599805 - MB PORTERVILLE	Yes	68	599555 Porterville	8599805	599805 - MB PORTERVILLE	Yes	68
599510 Porterville	8599805	599805 - MB PORTERVILLE	Yes	68	599556 Porterville	8599805	599805 - MB PORTERVILLE	Yes	68
599511 Porterville	8599805	599805 - MB PORTERVILLE	Yes	68	599557 Porterville	8599805	599805 - MB PORTERVILLE	Yes	68
599512 Porterville	8599805	599805 - MB PORTERVILLE	Yes	68	599559 Porterville	8599805	599805 - MB PORTERVILLE	Yes	68
599513 Porterville	8599805	599805 - MB PORTERVILLE	Yes	68	599560 Porterville	8599805	599805 - MB PORTERVILLE	Yes	68
599514 Porterville	8599805	599805 - MB PORTERVILLE	Yes	68	599561 Strathmore	8599806	599806 - MB SPRINGVILLE	Yes	68
599515 Porterville	8599805	599805 - MB PORTERVILLE	Yes	68	599562 Strathmore	8599806	599806 - MB SPRINGVILLE	Yes	68
599516 Porterville	8599805	599805 - MB PORTERVILLE	Yes	68	599563 Porterville	8599805	599805 - MB PORTERVILLE	Yes	68
599517 Porterville	8599806	599806 - MB SPRINGVILLE	Yes	68	599564 Porterville	8599806	599806 - MB SPRINGVILLE	Yes	68
599518 Porterville	8599806	599806 - MB SPRINGVILLE	Yes	68	599565 Porterville	8599806	599806 - MB SPRINGVILLE	Yes	68
599519 Terra Bella	8599806	599806 - MB SPRINGVILLE	Yes	68	599566 Porterville	8599806	599806 - MB SPRINGVILLE	Yes	68
599520 Porterville	8599805	599805 - MB PORTERVILLE	Yes	68	599567 Porterville	8599806	599806 - MB SPRINGVILLE	Yes	68
599521 Porterville	8599805	599805 - MB PORTERVILLE	Yes	68	599568 Porterville	8599806	599806 - MB SPRINGVILLE	Yes	68
599522 Porterville	8599805	599805 - MB PORTERVILLE	Yes	68	599569 Porterville	8599806	599806 - MB SPRINGVILLE	Yes	68
599523 Porterville	8599805	599805 - MB PORTERVILLE	Yes	68	599570 Porterville	8599806	599806 - MB SPRINGVILLE	Yes	68
599524 Porterville	8599805	599805 - MB PORTERVILLE	Yes	68	599571 Porterville	8599806	599806 - MB SPRINGVILLE	Yes	68
599526 Terra Bella	8599802	599802 - MB TERRA BELLA	Yes	64	599573 Porterville	8599805	599805 - MB PORTERVILLE	Yes	68
599527 Terra Bella	8599802	599802 - MB TERRA BELLA	Yes	64	599574 Porterville	8599805	599805 - MB PORTERVILLE	Yes	68

Regular Precinct	Absentee	Voting Precinct	MB?	Bal Type	Regular Precinct	Absentee	Voting Precinct	MB?	Bal Type
599575 Porterville	8599805	599805 - MB PORTERVILLE	Yes	68	599634 Porterville	8599634	599634 - PORTERVILLE MEM 1		68
599576 Porterville	8599806	599806 - MB SPRINGVILLE	Yes	68	599635 Porterville	8599805	599805 - MB PORTERVILLE	Yes	68
599577 Porterville	8599805	599805 - MB PORTERVILLE	Yes	68	599636 Porterville	8599816	599816 - MB PORTERVILLE	Yes	129
599578 Porterville	8599805	599805 - MB PORTERVILLE	Yes	68	599637 Porterville	8599816	599816 - MB PORTERVILLE	Yes	129
599579 Porterville	8599806	599806 - MB SPRINGVILLE	Yes	68	599639 Porterville	8599816	599816 - MB PORTERVILLE	Yes	129
599580 Porterville	8599805	599805 - MB PORTERVILLE	Yes	68	599640 Porterville	8599823	599823 - MB PORTERVILLE	Yes	136
599581 Porterville	8599806	599806 - MB SPRINGVILLE	Yes	68	599641 Poplar	8599818	599818 - MB WOODVILLE	Yes	131
599582 Porterville	8599805	599805 - MB PORTERVILLE	Yes	68	599642 Woodville	8599818	599818 - MB WOODVILLE	Yes	131
599583 Terra Bella	8599802	599802 - MB TERRA BELLA	Yes	64	599643 Porterville	8599802	599802 - MB TERRA BELLA	Yes	64
599584 Porterville	8599805	599805 - MB PORTERVILLE	Yes	68	599644 Porterville	8599824	599824 - MB PORTERVILLE	Yes	137
599601 Porterville	8599805	599805 - MB PORTERVILLE	Yes	68	599645 Poplar	8599803	599803 - MB POPLAR	Yes	65
599602 Poplar	8599803	599803 - MB POPLAR	Yes	65	599646 Poplar	8599803	599803 - MB POPLAR	Yes	65
599603 Poplar	8599805	599805 - MB PORTERVILLE	Yes	68	599647 Poplar	8599803	599803 - MB POPLAR	Yes	65
599604 Porterville	8599805	599805 - MB PORTERVILLE	Yes	68	599648 Poplar	8599803	599803 - MB POPLAR	Yes	65
599605 Poplar	8599805	599805 - MB PORTERVILLE	Yes	68	599649 Poplar	8599803	599803 - MB POPLAR	Yes	65
599606 Poplar	8599802	599802 - MB TERRA BELLA	Yes	64	599650 Poplar	8599803	599803 - MB POPLAR	Yes	65
599607 Poplar	8599805	599805 - MB PORTERVILLE	Yes	68	599651 Poplar	8599803	599803 - MB POPLAR	Yes	65
599608 Porterville	8599813	599813 - MB PORTERVILLE	Yes	126	599652 Poplar	8599803	599803 - MB POPLAR	Yes	65
599609 Porterville	8599814	599814 - MB PORTERVILLE	Yes	127	599653 Porterville	8599805	599805 - MB PORTERVILLE	Yes	68
599610 Porterville	8599813	599813 - MB PORTERVILLE	Yes	126	599655 Porterville	8599805	599805 - MB PORTERVILLE	Yes	68
599611 Porterville	8599815	599815 - MB PORTERVILLE	Yes	128	599656 Poplar	8599803	599803 - MB POPLAR	Yes	65
599612 Porterville	8599816	599816 - MB PORTERVILLE	Yes	129	599657 Poplar	8599803	599803 - MB POPLAR	Yes	65
599613 Porterville	8599805	599805 - MB PORTERVILLE	Yes	68	599658 Porterville	8599805	599805 - MB PORTERVILLE	Yes	68
599614 Porterville	8599805	599805 - MB PORTERVILLE	Yes	68	599659 Porterville	8599816	599816 - MB PORTERVILLE	Yes	129
599615 Woodville	8599817	599817 - MB WOODVILLE	Yes	130	599660 Porterville	8599822	599822 - MB PORTERVILLE	Yes	135
599616 Woodville	8599818	599818 - MB WOODVILLE	Yes	131	599661 Porterville	8599816	599816 - MB PORTERVILLE	Yes	129
599617 Woodville	8599817	599817 - MB WOODVILLE	Yes	130	599662 Porterville	8599805	599805 - MB PORTERVILLE	Yes	68
599618 Poplar	8599805	599805 - MB PORTERVILLE	Yes	68	599663 Porterville	8599805	599805 - MB PORTERVILLE	Yes	68
599619 Poplar	8599805	599805 - MB PORTERVILLE	Yes	68	599664 Porterville	8599821	599821 - MB PORTERVILLE	Yes	134
599620 Poplar	8599805	599805 - MB PORTERVILLE	Yes	68	599665 Porterville	8599821	599821 - MB PORTERVILLE	Yes	134
599621 Porterville	8599805	599805 - MB PORTERVILLE	Yes	68	599666 Porterville	8599805	599805 - MB PORTERVILLE	Yes	68
599622 Porterville	8599802	599802 - MB TERRA BELLA	Yes	64	599667 Porterville	8599805	599805 - MB PORTERVILLE	Yes	68
599623 Porterville	8599805	599805 - MB PORTERVILLE	Yes	68	599668 Poplar	8599803	599803 - MB POPLAR	Yes	65
599624 Porterville	8599805	599805 - MB PORTERVILLE	Yes	68	599669 Poplar	8599803	599803 - MB POPLAR	Yes	65
599625 Woodville	8599801	599801 - MB WOODVILLE	Yes	62	599670 Poplar	8599803	599803 - MB POPLAR	Yes	65
599626 Poplar	8599819	599819 - MB POPLAR	Yes	132	599671 Porterville	8599805	599805 - MB PORTERVILLE	Yes	68
599627 Poplar	8599820	599820 - MB POPLAR	Yes	133	599672 Porterville	8599805	599805 - MB PORTERVILLE	Yes	68
599628 Poplar	8599803	599803 - MB POPLAR	Yes	65	599673 Porterville	8599816	599816 - MB PORTERVILLE	Yes	129
599629 Porterville	8599813	599813 - MB PORTERVILLE	Yes	126	599674 Porterville	8599805	599805 - MB PORTERVILLE	Yes	68
599630 Porterville	8599814	599814 - MB PORTERVILLE	Yes	127	599675 Porterville	8599822	599822 - MB PORTERVILLE	Yes	135
599631 Porterville	8599821	599821 - MB PORTERVILLE	Yes	134	599676 Porterville	8599816	599816 - MB PORTERVILLE	Yes	129
599632 Porterville	8599813	599813 - MB PORTERVILLE	Yes	126	599677 Porterville	8599813	599813 - MB PORTERVILLE	Yes	126
599633 Porterville	8599822	599822 - MB PORTERVILLE	Yes	135	599678 Porterville	8599805	599805 - MB PORTERVILLE	Yes	68

Regular Precinct	Absentee	Voting Precinct	MB?	Bal Type	Regular Precinct	Absentee	Voting Precinct	MB?	Bal Type
599679 Porterville	8599823	599823 - MB PORTERVILLE	Yes	136	599819 Ducor	8599802	599802 - MB TERRA BELLA	Yes	64
599680 Woodville	8599817	599817 - MB WOODVILLE	Yes	130	599820 Terra Bella	8599802	599802 - MB TERRA BELLA	Yes	64
599681 Porterville	8599805	599805 - MB PORTERVILLE	Yes	68	599821 Terra Bella	8599802	599802 - MB TERRA BELLA	Yes	64
599682 Porterville	8599805	599805 - MB PORTERVILLE	Yes	68	599822 Terra Bella	8599802	599802 - MB TERRA BELLA	Yes	64
599684 Porterville	8599814	599814 - MB PORTERVILLE	Yes	127	599823 Terra Bella	8599802	599802 - MB TERRA BELLA	Yes	64
599685 Porterville	8599805	599805 - MB PORTERVILLE	Yes	68	599824 Terra Bella	8599802	599802 - MB TERRA BELLA	Yes	64
599686 Porterville	8599805	599805 - MB PORTERVILLE	Yes	68	599825 Terra Bella	8599802	599802 - MB TERRA BELLA	Yes	64
599687 Porterville	8599813	599813 - MB PORTERVILLE	Yes	126	599826 Ducor	8599802	599802 - MB TERRA BELLA	Yes	64
599688 Porterville	8599805	599805 - MB PORTERVILLE	Yes	68	599827 Terra Bella	8599802	599802 - MB TERRA BELLA	Yes	64
599689 Porterville	8599823	599823 - MB PORTERVILLE	Yes	136	599828 Terra Bella	8599802	599802 - MB TERRA BELLA	Yes	64
599690 Poplar	8599805	599805 - MB PORTERVILLE	Yes	68	599829 Terra Bella	8599802	599802 - MB TERRA BELLA	Yes	64
599691 Terra Bella	8599802	599802 - MB TERRA BELLA	Yes	64	599830 Terra Bella	8599802	599802 - MB TERRA BELLA	Yes	64
599692 Ducor	8599802	599802 - MB TERRA BELLA	Yes	64	599831 Terra Bella	8599802	599802 - MB TERRA BELLA	Yes	64
599693 Richgrove	8599693	599693 - RICHGROVE MEM		63	599832 Terra Bella	8599802	599802 - MB TERRA BELLA	Yes	64
599694 Richgrove	8599802	599802 - MB TERRA BELLA	Yes	64	599833 Terra Bella	8599802	599802 - MB TERRA BELLA	Yes	64
599695 Ducor	8599802	599802 - MB TERRA BELLA	Yes	64	599834 Terra Bella	8599802	599802 - MB TERRA BELLA	Yes	64
599696 Poplar	8599805	599805 - MB PORTERVILLE	Yes	68	599835 Terra Bella	8599802	599802 - MB TERRA BELLA	Yes	64
599697 Poplar	8599805	599805 - MB PORTERVILLE	Yes	68	599836 Terra Bella	8599802	599802 - MB TERRA BELLA	Yes	64
599698 Poplar	8599803	599803 - MB POPLAR	Yes	65	599837 Terra Bella	8599802	599802 - MB TERRA BELLA	Yes	64
599701 Poplar	8599803	599803 - MB POPLAR	Yes	65	599838 Terra Bella	8599802	599802 - MB TERRA BELLA	Yes	64
599702 Poplar	8599803	599803 - MB POPLAR	Yes	65	599839 Terra Bella	8599802	599802 - MB TERRA BELLA	Yes	64
599703 Poplar	8599803	599803 - MB POPLAR	Yes	65	599840 Terra Bella	8599802	599802 - MB TERRA BELLA	Yes	64
599704 Poplar	8599803	599803 - MB POPLAR	Yes	65	599841 Terra Bella	8599802	599802 - MB TERRA BELLA	Yes	64
599705 Poplar	8599803	599803 - MB POPLAR	Yes	65	599842 Terra Bella	8599802	599802 - MB TERRA BELLA	Yes	64
599706 Poplar	8599805	599805 - MB PORTERVILLE	Yes	68	599843 Terra Bella	8599802	599802 - MB TERRA BELLA	Yes	64
599801 Terra Bella	8599805	599805 - MB PORTERVILLE	Yes	68	599844 Terra Bella	8599802	599802 - MB TERRA BELLA	Yes	64
599802 Terra Bella	8599802	599802 - MB TERRA BELLA	Yes	64	599845 Terra Bella	8599802	599802 - MB TERRA BELLA	Yes	64
599803 Terra Bella	8599802	599802 - MB TERRA BELLA	Yes	64	599846 Terra Bella	8599802	599802 - MB TERRA BELLA	Yes	64
599804 Terra Bella	8599802	599802 - MB TERRA BELLA	Yes	64	599847 Terra Bella	8599802	599802 - MB TERRA BELLA	Yes	64
599805 Porterville	8599802	599802 - MB TERRA BELLA	Yes	64	599848 Terra Bella	8599802	599802 - MB TERRA BELLA	Yes	64
599806 Ducor	8599802	599802 - MB TERRA BELLA	Yes	64	599849 Terra Bella	8599802	599802 - MB TERRA BELLA	Yes	64
599807 Terra Bella	8599802	599802 - MB TERRA BELLA	Yes	64	599850 Terra Bella	8599802	599802 - MB TERRA BELLA	Yes	64
599808 Richgrove	8599693	599693 - RICHGROVE MEM		63	599851 Terra Bella	8599802	599802 - MB TERRA BELLA	Yes	64
599809 Richgrove	8599802	599802 - MB TERRA BELLA	Yes	64	599852 Terra Bella	8599802	599802 - MB TERRA BELLA	Yes	64
599810 Terra Bella	8599805	599805 - MB PORTERVILLE	Yes	68	599853 Terra Bella	8599802	599802 - MB TERRA BELLA	Yes	64
599811 Terra Bella	8599805	599805 - MB PORTERVILLE	Yes	68	599854 Richgrove	8599693	599693 - RICHGROVE MEM		63
599812 Ducor	8599802	599802 - MB TERRA BELLA	Yes	64	599855 Ducor	8599802	599802 - MB TERRA BELLA	Yes	64
599813 Ducor	8599802	599802 - MB TERRA BELLA	Yes	64	599856 Terra Bella	8599802	599802 - MB TERRA BELLA	Yes	64
599814 Ducor	8599802	599802 - MB TERRA BELLA	Yes	64	599857 Terra Bella	8599802	599802 - MB TERRA BELLA	Yes	64
599815 Ducor	8599802	599802 - MB TERRA BELLA	Yes	64	599858 Terra Bella	8599802	599802 - MB TERRA BELLA	Yes	64
599816 Ducor	8599802	599802 - MB TERRA BELLA	Yes	64	599859 Terra Bella	8599805	599805 - MB PORTERVILLE	Yes	68
599817 Ducor	8599802	599802 - MB TERRA BELLA	Yes	64	599860 Porterville	8599802	599802 - MB TERRA BELLA	Yes	64
599818 Ducor	8599802	599802 - MB TERRA BELLA	Yes	64	599861 Terra Bella	8599802	599802 - MB TERRA BELLA	Yes	64

Regular Precinct	Absentee	Voting Precinct	MB?	Bal Type	Regular Precinct	Absentee	Voting Precinct	MB?	Bal Type
599862 Terra Bella	8599802	599802 - MB TERRA BELLA	Yes	64					
599863 Terra Bella	8599802	599802 - MB TERRA BELLA	Yes	64					
599864 Terra Bella	8599802	599802 - MB TERRA BELLA	Yes	64					
599865 Terra Bella	8599802	599802 - MB TERRA BELLA	Yes	64					
599866 Terra Bella	8599802	599802 - MB TERRA BELLA	Yes	64					
599867 Terra Bella	8599802	599802 - MB TERRA BELLA	Yes	64					
599868 Terra Bella	8599802	599802 - MB TERRA BELLA	Yes	64					
599869 Terra Bella	8599802	599802 - MB TERRA BELLA	Yes	64					
599870 Porterville	8599805	599805 - MB PORTERVILLE	Yes	68					
599871 Terra Bella	8599802	599802 - MB TERRA BELLA	Yes	64					
599872 Terra Bella	8599802	599802 - MB TERRA BELLA	Yes	64					
599873 Ducor	8599802	599802 - MB TERRA BELLA	Yes	64					
599875 Terra Bella	8599802	599802 - MB TERRA BELLA	Yes	64					
599877 Ducor	8599802	599802 - MB TERRA BELLA	Yes	64					
599878 Terra Bella	8599802	599802 - MB TERRA BELLA	Yes	64					
599879 Terra Bella	8599802	599802 - MB TERRA BELLA	Yes	64					
599880 Terra Bella	8599802	599802 - MB TERRA BELLA	Yes	64					
599881 Terra Bella	8599805	599805 - MB PORTERVILLE	Yes	68					
599882 Porterville	8599805	599805 - MB PORTERVILLE	Yes	68					
599883 Terra Bella	8599802	599802 - MB TERRA BELLA	Yes	64					
599884 Terra Bella	8599802	599802 - MB TERRA BELLA	Yes	64					
599885 Ducor	8599802	599802 - MB TERRA BELLA	Yes	64					
599886 Terra Bella	8599802	599802 - MB TERRA BELLA	Yes	64					
599887 Terra Bella	8599802	599802 - MB TERRA BELLA	Yes	64					
599888 Terra Bella	8599802	599802 - MB TERRA BELLA	Yes	64					
599889 Ducor	8599802	599802 - MB TERRA BELLA	Yes	64					
599890 Terra Bella	8599802	599802 - MB TERRA BELLA	Yes	64					
599891 Terra Bella	8599802	599802 - MB TERRA BELLA	Yes	64					
599892 Terra Bella	8599802	599802 - MB TERRA BELLA	Yes	64					
599894 Terra Bella	8599802	599802 - MB TERRA BELLA	Yes	64					
599895 Terra Bella	8599802	599802 - MB TERRA BELLA	Yes	64					
599896 Terra Bella	8599802	599802 - MB TERRA BELLA	Yes	64					
599897 Terra Bella	8599802	599802 - MB TERRA BELLA	Yes	64					
599898 Terra Bella	8599802	599802 - MB TERRA BELLA	Yes	64					
599899 Terra Bella	8599802	599802 - MB TERRA BELLA	Yes	64					

# Appendix D

## Polling Place List

List of Polling Sites with Voting Precincts											
General Election - November 08, 2016											
Sorted by Poll Place Name											
ID	Polling Place Name	Phone				Ballot	Table	Reg	AV		
Home Pct:	Sample Ballot Address	Map Number	User Codes	Accessible	Voting Precinct(s)	Type	ID	Count	Count*	Consolidation	
All Precincts	All Precinct Nov										
405 306940	Anthony Community Center  345 N Jacob St Visalia, CA 93291-4731	(559)713-4365	510	Yes	306915 ANTHONY COMM CENT	000089		1,611	871	306915	306938 306956
Sub Total:								1,611	871		
532 306938	Boy Scouts Of America Heaquarters  230 NW 3rd Ave Visalia, CA 93291-3628	(559)732-3424		Yes	406905 BOY SCOUTS 2 406920 BOY SCOUTS 1	000090 000089	2 1	617 965	347 536	406905	406919 406920
Sub Total:								1,582	883		
309 106012	Cal Fire Walnut Avenue Enterance 1968 S Lovers Ln Visalia, CA 93292-5650	(559)636-4129x24hr	110	Yes	106003 CAL FIRE 1 106007 CAL FIRE 2	000006 000006	1 2	1,707 1,320	960 761	106003	106005 106009
Sub Total:								3,027	1,721		
523 306010	Christ Lutheran Church  3830 W Tulare Ave Visalia, CA 93277	(559)732-1851		Yes	306017 CHRIST LUTHERAN 1 306019 CHRIST LUTHERAN 2	000081 000081	1 2	1,575 1,679	834 1,003	306017	306018 306020
Sub Total:								3,254	1,837		
293 205402	Church Of Christ  500 N Blackstone St Tulare, CA 93274-2904	(559)686-2821		Yes	205201 CHURCH OF CHRIST 1 205401 CHURCH OF CHRIST 2	000048 000048	1 2	1,955 1,583	1,050 837	205201	205206 205214 205401 205402 205404 205432
Sub Total:								3,538	1,887		
299 499116	Cutler School  40532 Road 128 Cutler, CA 93615-2109	(559)528-6931	T	Yes	499126 CUTLER SCHOOL	000106		338	201	499126	
Sub Total:								338	201		
300 401517	Dinuba Christian Church  355 E Saginaw Ave Dinuba, CA 93618-3029	(559)591-4454	T	Yes	401306 DINUBA CHRISTIAN	000048		986	584	401306	401402
Sub Total:								986	584		
495 401304	Dinuba Community Center  1390 E Elizabeth Way Dinuba, CA 93618	(559)591-5940x102	T	Yes	401101 DINUBA COMMUNITY	000048		617	377	401101	401302



ID	Polling Place Name	Phone				Ballot	Table	Reg	AV		
Home Pct:	Sample Ballot Address	Map Number	User Codes	Accessible	Voting Precinct(s)	Type	ID	Count	Count*	Consolidation	
All Precincts		All Precinct Nov									
						Sub Total:		617	377		
305 401406	Dinuba Memorial  249 S Alta Ave Dinuba, CA 93618-2134	(559)591-2223	T	Yes	401203 DINUBA MEM	000048		1,359	845	401203	401401
						Sub Total:		1,359	845		
312 299748	Earlimart Memorial  712 E Washington St Earlimart, CA 93219	(661)849-2663	T	Yes	299748 EARLIMART MEM	000067		912	466	299748	299758
						Sub Total:		912	466		
321 102031	Exeter Memorial  324 N Kaweah Ave Exeter, CA 93221-1262	(559)592-2263	T	Yes	102004 EXETER MEM 1 102022 EXETER MEM 2	000001 000002	1 2	724 308	394 162	102004	102016 102022
						Sub Total:		1,032	556		
479 108006	Farmersville City Hall  909 W Visalia Rd Farmersville, CA 93223-1843	(559)747-0458	T9	Yes	108005 FARMERSVILLE CI HAL	000010		2,072	1,166	108005 108008	108006 108010
						Sub Total:		2,072	1,166		
539 306042	First Assembly  3737 S Akers St Visalia, CA 93277	(559)733-9070		Yes	306021 FIRST ASSEMBLY 1 306043 FIRST ASSEMBLY 2	000081 000081	1 2	1,832 1,178	1,062 718	306021	306039 306043 306044 306045
						Sub Total:		3,010	1,780		
328 504903	First Baptist Church - Porterville  101 N G St Porterville, CA 93257-3407	(559)784-1620	T	Yes	504001 FIRST BAPTIST CHURC	000116		1,296	696	504001	504003
						Sub Total:		1,296	696		
521 306959	First Christian Church North Side 1023 N Chinowth St Visalia, CA 93291	(559)732-6623		Yes	306914 FIRST CHRISTIAN VISA	000081		1,531	920	306914	306947 306950
						Sub Total:		1,531	920		
531 504905	First Christian Church - Porterville  1020 N Prospect St Porterville, CA 93257	(559)784-1975		Yes	504905 FIRST CHRISTIAN PORT	000116		1,710	974	504905	504921
						Sub Total:		1,710	974		

ID Home Pct:	Polling Place Name Sample Ballot Address	Phone Map Number	User Codes	Accessible	Voting Precinct(s)	Ballot Type	Table ID	Reg Count	AV Count*	Consolidation
All Precincts		All Precinct Nov								
418 504919	First Southern Baptist Church  1641 W Henderson Ave Porterville, CA 93257-1301	(559)784-1641	T	Yes	504901 SOUTHERN BAPTIST	000120		635	357	504901
Sub Total:								635	357	
529 504945	First United Methodist  344 E Morton Ave Porterville, CA 93257	(559)784-4232		Yes	504002 1ST UNITED METHODIS 504945 1ST UNITED METHODIS	000116 000116	1 2	1,186 1,103	641 615	504002 504903 504945 504956
Sub Total:								2,289	1,256	
330 306025	Gateway Church of Visalia  1100 S Sowell St Visalia, CA 93277-2441	(559)732-4787	210	Yes	306013 GATEWAY CHURCH VIS	000084		1,403	798	306013 306031
Sub Total:								1,403	798	
486 499055	Goshen Comm. Services Dist.  6678 Avenue 308 Visalia, CA 93291-8961	(559)651-0323	265	Yes	499006 GOSHEN CSD	000102		573	278	499006
Sub Total:								573	278	
345 106906	Grace Community Church North Entrance 424 N Lovers Ln Visalia, CA 93292-6763	(559)625-8878	270	Yes	106901 GRACE COMMUNITY 1 106907 GRACE COMMUNITY 2	000007 000007	1 2	2,193 2,117	1,243 1,184	106901 106902 106903 106904 106906 106910 106907 106909 106912 106920
Sub Total:								4,310	2,427	
349 504904	Grand Ave Methodist  776 W Grand Ave Porterville, CA 93257-2031	(559)784-3791	T	Yes	504904 GRAND AVE METHODIS	000116		511	264	504904
Sub Total:								511	264	
386 306023	Heart of the Valley  2800 W Walnut Ave Visalia, CA 93277-4381	(559)733-7859	430	Yes	306037 HEART OF THE VALLEY	000086		751	395	306037
Sub Total:								751	395	
353 504915	Henderson Baptist Church  1876 W Henderson Ave Porterville, CA 93257-9020	(559)781-9358	300	Yes	504907 HENDERSON BAPTIST 504930 HENDERSON BAPTIST	000121 000121	1 2	1,367 1,361	756 700	504907 504915 504930 504955
Sub Total:								2,728	1,456	

ID Home Pct:	Polling Place Name Sample Ballot Address	Phone Map Number	User Codes	Accessible	Voting Precinct(s)	Ballot Type	Table ID	Reg Count	AV Count*	Consolidation
All Precincts		All Precinct Nov								
361 499211	Ivanhoe Memorial  33209 Hawthorne Rd Ivanhoe, CA 93235-1033	(559)798-1144	T	Yes	499249 IVANHOE MEM	000095		724	393	499249
Sub Total:								724	393	
363 499015	Kings River School  3961 Avenue 400 Kingsburg, CA 93631-9660	(559)897-7209	T	Yes	499044 KINGS RIVER SCHOOL	000048		305	166	499044
Sub Total:								305	166	
365 103024	Lindsay Memorial  775 N Elmwood Ave Lindsay, CA 93247	(559)562-2551	T	Yes	103003 LINDSAY MEM	000004		715	389	103003 103006
Sub Total:								715	389	
518 406920	Manuel Hernandez Comm Ctr  247 W Ferguson Ave Visalia, CA 93291	(559)713-4374		Yes	306918 MANUEL HERNANDEZ 1 406917 MANUEL HERNANDEZ 2	000090 000098	1 2	583 1,547	333 887	306918 306953 406917 406949
Sub Total:								2,130	1,220	
373 205105	Missionary Baptist Church  1902 W Prosperity Ave Tulare, CA 93274-7201	(559)688-3927	360	Yes	205105 MISSIONARY BAPTIST	000046		1,347	726	205105 205113
Sub Total:								1,347	726	
502 499173	Orosi Memorial  41645 Road 128 Orosi, CA 93647	(559)528-6023		Yes	499132 OROSI MEM	000104		371	232	499132
Sub Total:								371	232	
395 504908	Porterville Memorial  1900 W Olive Ave Porterville, CA 93257-2726	(559)781-7963	T	Yes	504005 PORTERVILLE MEM 3 504013 PORTERVILLE MEM 4 504920 PORTERVILLE MEM 2 599634 PORTERVILLE MEM 1	000117 000119 000116 000068	3 4 2 1	381 399 665 370	234 226 355 224	504005 504013 504920 599634
Sub Total:								1,815	1,039	
401 205506	Prosperity Baptist Church  1781 E Prosperity Ave Tulare, CA 93274-2345	(559)686-9229	490	Yes	205418 PROSPERITY BAPTIST 205501 PROSPERITY BAPTIST	000050 000055	1 2	291 1,903	164 1,157	205418 205501 205503 205510 205511
Sub Total:								2,194	1,321	

ID Home Pct:	Polling Place Name Sample Ballot Address	Phone Map Number	User Codes	Accessible	Voting Precinct(s)	Ballot Type	Table ID	Reg Count	AV Count*	Consolidation
All Precincts		All Precinct Nov								
407 599808	Richgrove Memorial  607 Richgrove Dr Richgrove, CA 93261	(661)725-9991	T	Yes	599693 RICHGROVE MEM	000063		383	200	599693 599808 599854
Sub Total:								383	200	
408 306039	Sequoia Baptist  3435 S Linwood St Visalia, CA 93277-6933	(559)625-1673	530	Yes	306040 SEQUOIA BAPTIST	000081		1,434	825	306040 306041
Sub Total:								1,434	825	
412 306010	Seventh Day Adventist  1310 S Woodland St Visalia, CA 93277-4214	(559)734-6111	550	Yes	306009 SEVENTH DAY ADVENT	000083		2,043	1,148	306009 306010 306015 306016
Sub Total:								2,043	1,148	
508 106017	Sierra Baptist Church  1437 E Walnut Ave Visalia, CA 93292	(559)738-5775		Yes	106002 SIERRA BAPTIST 2  106004 SIERRA BAPTIST 1	000006 000005	2 1	1,930 2,504	1,067 1,416	106002 106011 106014 106015 106016 106004 106006 106010
Sub Total:								4,434	2,483	
415 306959	Sons Of Italy  4211 W Goshen Ave Visalia, CA 93291	(559)732-7394	570	Yes	306912 SONS OF ITALY 1 306923 SONS OF ITALY 3 306933 SONS OF ITALY 4 306955 SONS OF ITALY 2	000088 000091 000091 000088	1 3 4 2	2,053 1,909 2,032 1,581	1,148 1,122 1,248 944	306912 306913 306927 306923 306924 306925 306933 306934 306951 306955 306959
Sub Total:								7,575	4,462	
421 599317	Springville Memorial  35994 Highway 190 Springville, CA 93265-9745	(559)539-0223	T	Yes	599306 SPRINGVILLE MEM 1 599361 SPRINGVILLE MEM 2	000068 000068	1 2	810 1,138	465 680	599306 599317 599336 599361 599374 599376
Sub Total:								1,948	1,145	
424 306910	St Paul's Parish  120 N Hall St Visalia, CA 93291-5833	(559)732-4821	610	Yes	306910 ST. PAULS PARISH	000086		1,303	753	306910 306911
Sub Total:								1,303	753	
325 106016	The Road  1021 S Burke St Visalia, CA 93292-3601	(559)747-6753	180	Yes	306029 THE ROAD	000084		1,391	819	306029 306032 306033
Sub Total:								1,391	819	

ID Home Pct:	Polling Place Name Sample Ballot Address	Phone Map Number	User Codes	Accessible	Voting Precinct(s)	Ballot Type	Table ID	Reg Count	AV Count*	Consolidation
All Precincts		All Precinct Nov								
431 199320	Three Rivers Memorial  43490 Sierra Dr Three Rivers, CA 93271-9685	(559)561-9996	T	Yes	199307 THREE RIVERS MEM 2 199320 THREE RIVERS MEM 1	000026 000025	2 1	317 937	196 582	199307 199320 199321
Sub Total:								1,254	778	
433 299701	Tipton Memorial  577 E Spencer Rd Tipton, CA 93272	(559)752-9984	650	Yes	299701 TIPTON MEM	000059		439	244	299701
Sub Total:								439	244	
434 504935	Trinity Lutheran Church  764 W Henderson Ave Porterville, CA 93257-1741	(559)784-4202	T	Yes	504935 TRINITY LUTHERAN	000116		1,246	680	504935 504936 504954
Sub Total:								1,246	680	
520 205205	Tulare Church of God  159 A Street Tulare, CA 93274	(559)686-4361		Yes	205106 TULARE CHURCH OF G	000047		1,038	589	205106 205120
Sub Total:								1,038	589	
296 205405	Tulare Community Church Back Entrance 1820 N Gem St Tulare, CA 93274-1553	(559)686-8576	50	Yes	205406 TULARE COMM CHURC	000049		1,337	759	205406 205409 205428
Sub Total:								1,337	759	
488 205311	Tulare County Ag  4437 S Laspina St Tulare, CA 93274-9585	(559)685-3323x207	860	Yes	205308 TULARE CO AG	000054		1,165	592	205308 205322 205324
Sub Total:								1,165	592	
438 205507	Tulare Memorial  1771 E Tulare Ave Tulare, CA 93274-3156	(559)686-3258	680	Yes	205502 TULARE MEM 1 205507 TULARE MEM 2	000056 000056	1 2	1,663 1,570	856 883	205502 205504 205506 205507 205509 205514
Sub Total:								3,233	1,739	
444 106902	Valley Oak Middle School  2000 N Lovers Ln Visalia, CA 93292-3104	(559)730-7529	720	Yes	499102 VALLEY OAK	000095		821	509	499102
Sub Total:								821	509	

ID Home Pct:	Polling Place Name Sample Ballot Address	Phone Map Number	User Codes	Accessible	Voting Precinct(s)	Ballot Type	Table ID	Reg Count	AV Count*	Consolidation
All Precincts		All Precinct Nov								
446 306006	Visalia Community Church Of Christ  3838 S Court St Visalia, CA 93277-6500	(559)734-4833	730	Yes	306001 VISALIA COMM CHURC  306014 VISALIA COMM CHURC	000080  000084	1  2	2,125  1,750	1,272  927	306001 306002 306004 306006 306014 306034 306035
Sub Total:								3,875	2,199	
448 306946	Visalia Convention Center South Entrance 303 E Acequia Ave Visalia, CA 93291-6341	(559)713-4004	740	Yes	306008 VISALIA CONV CTR	000082		1,298	723	306008 306028
Sub Total:								1,298	723	
332 306002	Visalia Nazarene Church West Enterance 3333 W Caldwell Ave Visalia, CA 93277-7073	(559)734-1117x11	220	Yes	306003 VISALIA NAZ 1 306036 VISALIA NAZ 2	000081 000085	1 2	1,153 1,817	678 1,032	306003 306036 306038 306046
Sub Total:								2,970	1,710	
485 205304	Wayside Church Of The Nazarene  1929 E Bardsley Ave Tulare, CA 93274-6048	(559)686-7880	780	Yes	205302 WAYSIDE NAZ 1 205304 WAYSIDE NAZ 2 205515 WAYSIDE NAZ 3	000052 000053 000057	1 2 3	338 1,571 481	174 881 265	205302 205304 205305 205311 205515
Sub Total:								2,390	1,320	
470 407002	Woodlake Memorial  355 N Acacia St Woodlake, CA 93286-1201	(559)564-8464	840	Yes	407001 WOODLAKE MEM 1  407004 WOODLAKE MEM 2	000099  000100	1  2	395  963	214  513	407001 407002 407008 407009 407004 407007
Sub Total:								1,358	727	
528 306051	Wyndham Hotel Formerly Holiday Inn West Side Enterance 9000 W Airport Dr Visalia, CA 93277	(559)651-5000		Yes	306931 WYNDHAM HOTEL	000089	1	1,744	1,093	306931 306932
Sub Total:								1,744	1,093	

ID	Polling Place Name	Phone				Ballot	Table	Reg	AV	
Home Pct:	Sample Ballot Address	Map Number	User Codes	Accessible	Voting Precinct(s)	Type	ID	Count	Count*	Consolidation
Total Selected Poll Sites: 54						Grand Total:		95,355	53,978	
Total Selected Voting Precincts: 80										
Total Unassigned Voting Precincts: 0										

ID	Polling Place Name	Phone				Ballot	Table	Reg	AV	
Home Pct:	Sample Ballot Address	Map Number	User Codes	Accessible	Voting Precinct(s)	Type	ID	Count	Count*	Consolidation

**Mail Ballot Precincts:**

102801	MB EXETER	BT: 0000 01	199812	MB WOODVILLE	BT: 0000 15
102802	MB EXETER	BT: 0000 02	199813	MB WOODVILLE	BT: 0000 16
102803	MB EXETER	BT: 0000 03	199814	MB VISALIA	BT: 0000 17
103801	MB LINDSAY	BT: 0000 04	199815	MB WOODVILLE	BT: 0000 18
106801	MB VISALIA	BT: 0000 05	199816	MB FARMERSVILLE	BT: 0000 19
106802	MB VISALIA	BT: 0000 06	199817	MB VISALIA	BT: 0000 19
106803	MB VISALIA	BT: 0000 07	199818	MB FARMERSVILLE	BT: 0000 20
106804	MB VISALIA	BT: 0000 08	199819	MB FARMERSVILLE	BT: 0000 20
108801	MB FARMERSVILLE	BT: 0000 09	199820	MB FARMERSVILLE	BT: 0000 21
108802	MB FARMERSVILLE	BT: 0000 11	199821	MB FARMERSVILLE	BT: 0000 21
199801	MB LINDSAY	BT: 0000 01	199822	MB YOKOHL VALLEY	BT: 0000 22
199802	MB LINDSAY	BT: 0000 01	199823	MB EXETER	BT: 0000 23
199803	MB EXETER	BT: 0000 02	199824	MB YOKOHL VALLEY	BT: 0000 23
199804	MB FARMERSVILLE	BT: 0000 03	199825	MB THREE RIVERS	BT: 0000 24
199805	MB FARMERSVILLE	BT: 0000 03	199826	MB LEMON COVE	BT: 0000 24
199806	MB LINDSAY	BT: 0000 04	199827	MB LEMON COVE	BT: 0000 25
199807	MB SUNDALE	BT: 0000 12	199828	MB THREE RIVERS	BT: 0000 25
199808	MB TULARE	BT: 0000 12	199829	MB THREE RIVERS	BT: 0000 26
199809	MB STRATHMORE	BT: 0000 13	199830	MB LINDSAY	BT: 0000 27
199810	MB TULARE	BT: 0000 13	199831	MB LINDSAY	BT: 0000 27
199811	MB STRATHMORE	BT: 0000 14	199832	MB EXETER	BT: 0000 28



ID	Polling Place Name	Phone				Ballot	Table	Reg	AV	
Home Pct:	Sample Ballot Address	Map Number	User Codes	Accessible	Voting Precinct(s)	Type	ID	Count	Count*	Consolidation
199833	MB WOODLAKE	BT: 0000 29	205805	MB TULARE	BT: 0000 49					
199834	MB WOODLAKE	BT: 0000 30	205806	MB TULARE	BT: 0000 50					
199835	MB EXETER	BT: 0000 31	205807	MB TULARE	BT: 0000 51					
199836	MB YOKOHL VALLEY	BT: 0000 32	205808	MB TULARE	BT: 0000 52					
199837	MB STRATHMORE	BT: 0000 33	205809	MB TULARE	BT: 0000 53					
199838	MB LINDSAY	BT: 0000 33	205810	MB TULARE	BT: 0000 54					
199839	MB STRATHMORE	BT: 0000 34	205811	MB TULARE	BT: 0000 56					
199840	MB LINDSAY	BT: 0000 34	205812	MB TULARE	BT: 0000 57					
199841	MB LINDSAY	BT: 0000 35	299801	MB TULARE	BT: 0000 48					
199842	MB WOODVILLE	BT: 0000 36	299802	MB TULARE	BT: 0000 49					
199843	MB PORTERVILLE	BT: 0000 37	299803	MB TULARE	BT: 0000 50					
199844	MB STRATHMORE	BT: 0000 38	299804	MB TULARE	BT: 0000 58					
199845	MB STRATHMORE	BT: 0000 39	299805	MB TULARE	BT: 0000 59					
199846	MB PORTERVILLE	BT: 0000 40	299806	MB WAUKENA	BT: 0000 60					
199847	MB PORTERVILLE	BT: 0000 41	299807	MB TULARE	BT: 0000 61					
199848	MB STRATHMORE	BT: 0000 42	299808	MB WOODVILLE	BT: 0000 62					
199849	MB STRATHMORE	BT: 0000 43	299809	MB DUCOR	BT: 0000 63					
199850	MB WOODVILLE	BT: 0000 44	299810	MB DUCOR	BT: 0000 64					
205801	MB TULARE	BT: 0000 45	299811	MB POPLAR	BT: 0000 65					
205802	MB TULARE	BT: 0000 46	299812	MB EARLIMART	BT: 0000 66					
205803	MB TULARE	BT: 0000 47	299813	MB EARLIMART	BT: 0000 67					
205804	MB TULARE	BT: 0000 48	299814	MB POPLAR	BT: 0000 68					

ID	Polling Place Name	Phone	User Codes	Accessible	Voting Precinct(s)	Ballot	Table	Reg	AV	
Home Pct:	Sample Ballot Address	Map Number				Type	ID	Count	Count*	Consolidation
299815	MB ALPAUGH	BT: 0000 69	399804	MB GOSHEN	BT: 0000 93					
299816	MB EARLIMART	BT: 0000 70	399805	MB VISALIA	BT: 0000 93					
299817	MB ALLENSWORTH	BT: 0000 71	399806	MB VISALIA	BT: 0000 94					
299818	MB ALPAUGH	BT: 0000 72	399807	MB VISALIA	BT: 0000 95					
299819	MB CORCORAN	BT: 0000 73	399808	MB GOSHEN	BT: 0000 96					
299820	MB TIPTON	BT: 0000 74	401801	MB DINUBA	BT: 0000 48					
299821	MB ALPAUGH	BT: 0000 75	401802	MB DINUBA	BT: 0000 97					
299822	MB ALPAUGH	BT: 0000 76	406801	MB VISALIA	BT: 0000 89					
299823	MB ALPAUGH	BT: 0000 77	407801	MB WOODLAKE	BT: 0001 00					
299824	MB CORCORAN	BT: 0000 78	407802	MB WOODLAKE	BT: 0001 01					
299825	MB CORCORAN	BT: 0000 79	499801	MB MONSON SULTANA	BT: 0000 48					
306801	MB VISALIA	BT: 0000 80	499802	MB GOSHEN	BT: 0000 92					
306802	MB VISALIA	BT: 0000 81	499803	MB GOSHEN	BT: 0000 93					
306803	MB VISALIA	BT: 0000 82	499804	MB VISALIA	BT: 0000 94					
306804	MB VISALIA	BT: 0000 84	499805	MB VISALIA	BT: 0000 94					
306805	MB VISALIA	BT: 0000 85	499806	MB VISALIA	BT: 0000 95					
306806	MB VISALIA	BT: 0000 86	499807	MB VISALIA	BT: 0000 95					
306807	MB VISALIA	BT: 0000 87	499808	MB WOODLAKE	BT: 0000 96					
306808	MB VISALIA	BT: 0000 89	499809	MB GOSHEN	BT: 0001 02					
399801	MB VISALIA	BT: 0000 49	499810	MB TRAVER	BT: 0001 03					
399802	MB GOSHEN	BT: 0000 92	499811	MB CUTLER OROSI	BT: 0001 04					
399803	MB VISALIA	BT: 0000 92	499812	MB CUTLER OROSI	BT: 0001 05					

ID	Polling Place Name	Phone				Ballot	Table	Reg	AV	
Home Pct:	Sample Ballot Address	Map Number	User Codes	Accessible	Voting Precinct(s)	Type	ID	Count	Count*	Consolidation
499813	MB CUTLER OROSI	BT: 0001 06	599805		MB PORTERVILLE	BT: 0000 68				
499814	MB CUTLER OROSI	BT: 0001 07	599806		MB SPRINGVILLE	BT: 0000 68				
499815	MB CUTLER OROSI	BT: 0001 08	599807		MB THREE RIVERS	BT: 0001 14				
499816	MB EXETER	BT: 0001 09	599808		MB YOKOHL VALLEY	BT: 0001 22				
499817	MB WOODLAKE	BT: 0001 10	599809		MB YOKOHL VALLEY	BT: 0001 23				
499818	MB WOODLAKE	BT: 0001 11	599810		MB CA HOT SPRINGS	BT: 0001 24				
499819	MB BADGER	BT: 0001 12	599811		MB SPRINGVILLE	BT: 0001 25				
499820	MB WOODLAKE	BT: 0001 12	599812		MB SPRINGVILLE	BT: 0001 25				
499821	MB CUTLER OROSI	BT: 0001 13	599813		MB PORTERVILLE	BT: 0001 26				
499822	MB WOODLAKE	BT: 0001 14	599814		MB PORTERVILLE	BT: 0001 27				
499823	MB WOODLAKE	BT: 0001 14	599815		MB PORTERVILLE	BT: 0001 28				
499824	MB WOODLAKE	BT: 0001 15	599816		MB PORTERVILLE	BT: 0001 29				
504801	MB PORTERVILLE	BT: 0001 16	599817		MB WOODVILLE	BT: 0001 30				
504802	MB PORTERVILLE	BT: 0001 17	599818		MB WOODVILLE	BT: 0001 31				
504803	MB PORTERVILLE	BT: 0001 18	599819		MB POPLAR	BT: 0001 32				
504804	MB PORTERVILLE	BT: 0001 19	599820		MB POPLAR	BT: 0001 33				
504805	MB PORTERVILLE	BT: 0001 20	599821		MB PORTERVILLE	BT: 0001 34				
504806	MB PORTERVILLE	BT: 0001 21	599822		MB PORTERVILLE	BT: 0001 35				
599801	MB WOODVILLE	BT: 0000 62	599823		MB PORTERVILLE	BT: 0001 36				
599802	MB TERRA BELLA	BT: 0000 64	599824		MB PORTERVILLE	BT: 0001 37				
599803	MB POPLAR	BT: 0000 65								
599804	MB INYOKERN	BT: 0000 68								

# Appendix E

How do I read the  
Statement of Vote?

## How do I read the Statement of Vote?

TULARE COUNTY Statement of Vote  
TUL\_20140603\_E

June 3, 2014

GOVERNOR														
100003	Registration	Ballots Cast	Turnout (%)	ROBERT NEWMAN	CHRYL SHEPARD	JOLIE LUCY								
599808 - All-Mail Precincts	78	34	43.59	0	1	0	0	0	0	0	0	0	0	0
599809 - MB THREE RIVERS	0	0	0.00	0	0	0	0	0	0	0	0	0	0	0
599809 - Vote by Mail	0	0	0.00	0	0	0	0	0	0	0	0	0	0	0
599809 - All-Mail Precincts	0	0	0.00	0	0	0	0	0	0	0	0	0	0	0
599810 - MB PORTERVILLE	2228	61	2.74	0	0	0	0	0	0	0	0	0	0	0
599810 - Vote by Mail	2228	0	0.00	0	0	0	0	0	0	0	0	0	0	0
599810 - All-Mail Precincts	2228	728	32.68	10	22	0	0	0	0	0	0	0	0	0
599811 - MB PORTERVILLE	1370	41	2.99	1	1	0	0	0	0	0	0	0	0	0
599811 - Vote by Mail	1370	0	0.00	0	0	0	0	0	0	0	0	0	0	0
599811 - All-Mail Precincts	1370	482	35.18	13	3	0	0	0	0	0	0	0	0	0
Precinct Totals	137306	12251	8.92	185	109	20	0	0	0	0	0	0	0	0
Vote by Mail Totals	137306	17157	12.50	318	163	36	0	0	0	0	0	0	0	0
All-Mail Precincts Totals	44291	14459	32.65	310	150	29	0	0	0	0	0	0	0	0
Grand Totals	137306	43867	31.96	813	422	85	0	0	0	0	0	0	0	0
California	137306	43867	31.96	813	422	85	0	0	0	0	0	0	0	0
21st Congressional District	9611	1846	32.90	58	22	3	0	0	0	0	0	0	0	0
22nd Congressional District	103934	31746	30.55	547	264	62	0	0	0	0	0	0	0	0
23rd Congressional District	27771	10273	36.99	208	136	30	0	0	0	0	0	0	0	0
8th State Senate District	2383	1105	46.37	22	18	0	0	0	0	0	0	0	0	0
14th State Senate District	50198	15451	30.78	355	166	27	0	0	0	0	0	0	0	0
16th State Senate District	84725	27311	32.23	436	238	58	0	0	0	0	0	0	0	0
23rd State Assembly District	3237	1471	45.44	24	21	0	0	0	0	0	0	0	0	0
26th State Assembly District	134059	42396	31.62	789	401	85	0	0	0	0	0	0	0	0
1st Equalization Board	137306	43867	31.96	813	422	85	0	0	0	0	0	0	0	0
1st Supervisorial District	29213	9263	31.71	185	89	25	0	0	0	0	0	0	0	0
2nd Supervisorial District	25498	7374	28.92	165	74	12	0	0	0	0	0	0	0	0
3rd Supervisorial District	36164	11845	32.75	164	102	22	0	0	0	0	0	0	0	0
4th Supervisorial District	22656	6861	30.28	124	44	9	0	0	0	0	0	0	0	0
5th Supervisorial District	23775	8524	35.85	175	113	17	0	0	0	0	0	0	0	0
Tulare County	137306	43867	31.96	813	422	85	0	0	0	0	0	0	0	0
City of Dinuba	5630	1428	25.36	23	9	2	0	0	0	0	0	0	0	0
City of Exeter	3773	1302	34.51	29	13	5	0	0	0	0	0	0	0	0
City of Farmersville	2211	418	18.91	15	2	1	0	0	0	0	0	0	0	0
City of Lindsay	2243	514	22.92	13	6	0	0	0	0	0	0	0	0	0
City of Porterville	14519	4563	31.43	99	52	13	0	0	0	0	0	0	0	0
City of Tulare	19269	5223	27.11	106	47	8	0	0	0	0	0	0	0	0
City of Visalia	50338	15675	31.14	216	140	36	0	0	0	0	0	0	0	0
City of Woodlake	1579	424	26.85	5	6	0	0	0	0	0	0	0	0	0
Unincorporated	37744	14320	37.94	307	137	20	0	0	0	0	0	0	0	0

① Only the precincts eligible to vote on the contest are shown. Each precinct number will be listed twice.

For example...

**306910 – ST PAULS PARISH** ← represents the precinct's total results

**306910 – Vote by Mail** ← represents the total votes cast within that precinct by Vote by Mail voters

② These three listings show the breakdown of the totals by **Precinct Totals**, **Vote by Mail Totals**, and **Grand Totals**.

"Precinct Totals" represent the polling place voters, but will also include the Mail Ballot (MB) Precinct voters. Mail Ballot (MB) Precinct voters have no polling place assigned to them. They are sent a Vote by Mail ballot as there are not enough voters by law to have a polling site. (EC 3005)

"Vote by Mail Totals" will include voters who requested to vote through the mail or voted early on the touch screen voting units.

③ This section is a breakdown of the "Grand Totals" results by major districts such as Congressional, State Senate, State Assembly, Board of Equalization, County Supervisorial District and City (precincts outside the city limits are included in the "unincorporated" category).