


HR ANALYTICS DASHBOARD



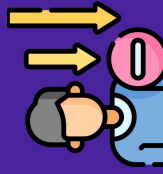
Total Employee's

1470

Attrition count



237




Attrition count

16.1%



Active Employee's

1233



Average Age

37

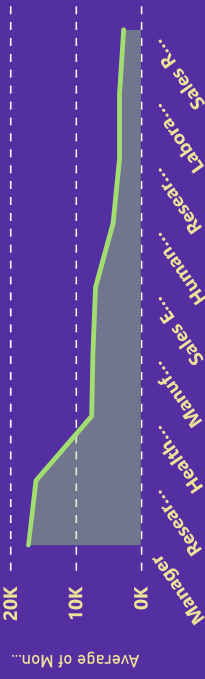
Gender

All

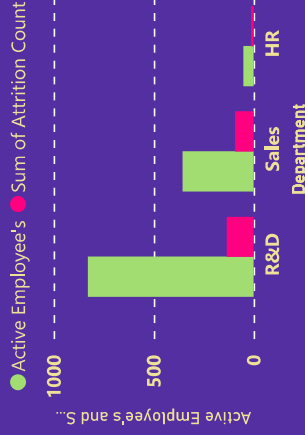
Marital Status

All

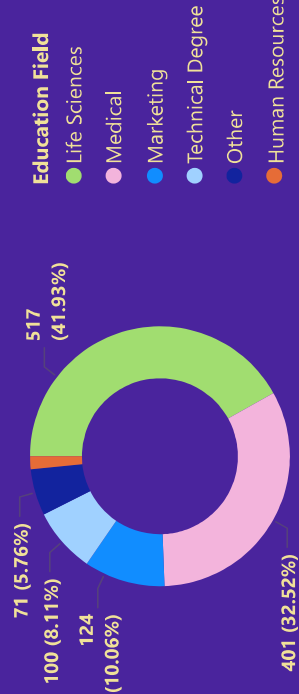
Average of Monthly Income by Job Role



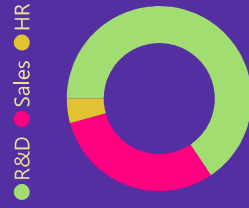
Active Employee's and Sum of Attrition Count by Department



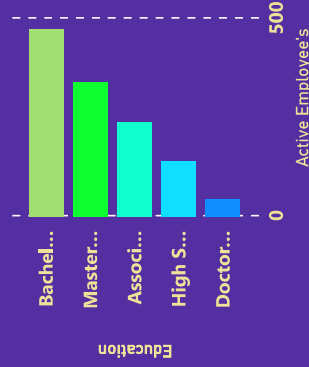
Active Employee's by Education Field



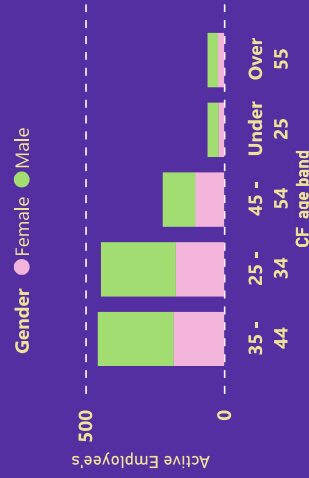
Performance Rating by Department



Active Employee's by Education



Active Employee's by CF_age band and Gender



Job Role

	1	2	3	4	Total
Sales Representative	5	11	18	16	50
Sales Executive	53	45	73	98	269
Research Scientist	41	43	75	86	245
Research Director	15	15	26	22	78
Manufacturing Director	24	30	45	36	135
Manager	20	19	26	32	97
Laboratory Technician	36	40	54	67	197
Human Resources	5	14	10	11	40
Healthcare Representative	24	17	42	39	122
Total	223	234	369	407	1233