

Sales Data Performance Dashboard

Product

All

Customer

All

Channel

All

Total Revenue

\$48.97M

Order Quantity

21K

Profit Generated

\$0M

\$18.43M

\$36.85M

Choose Period


01-01-2017



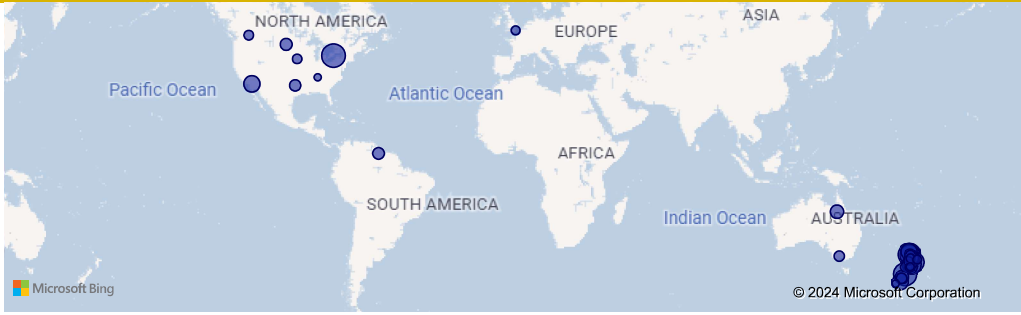
12-12-2019



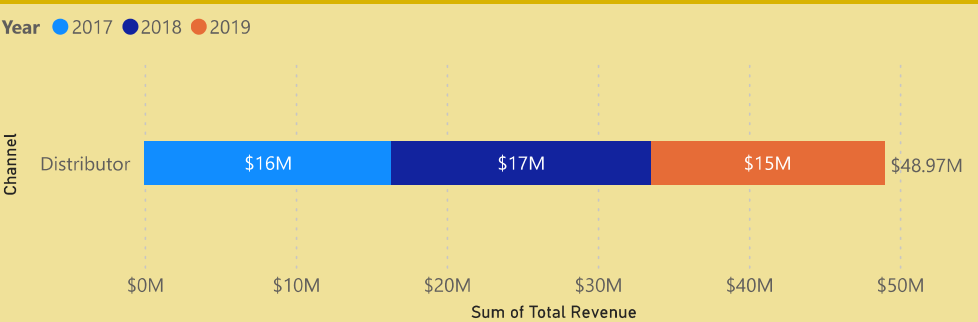
Sum of Total Revenue by Customer Names



Total Revenue by City



Revenue by Channel and Year



Revenue by Product Name

