

Exploring
introduction,
personal details,
goals and
skills.



Table of contents

01.

Introduction

02.

Personal
Details

03.

Goals

04.

Skills

01.

Introduction

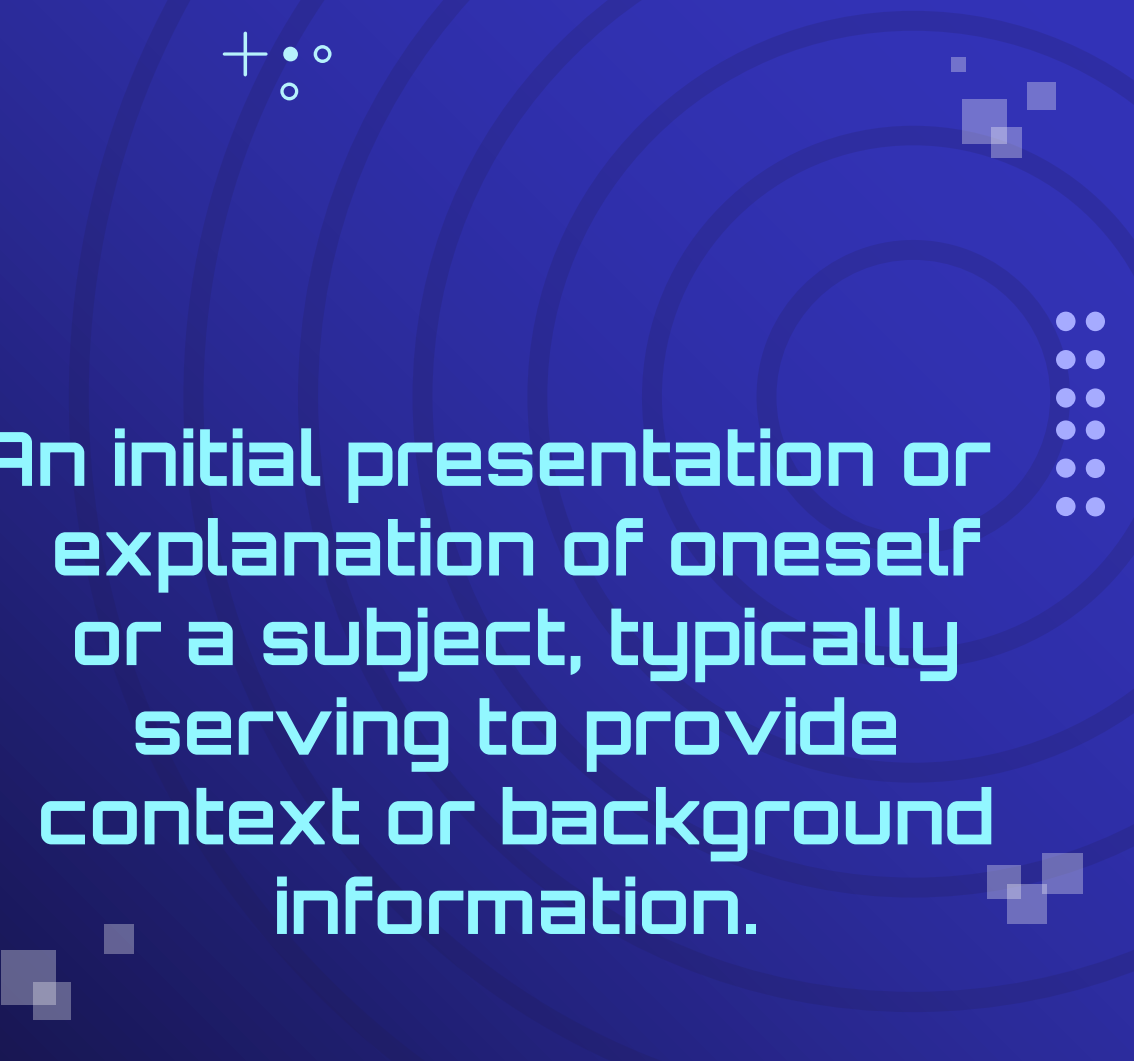
A brief overview of who I am and what I do.



What

is

an introduction

An initial presentation or
explanation of oneself
or a subject, typically
serving to provide
context or background
information.



"The initial step in forging connections with others, wherein one seeks to make a favorable impression and establish rapport through courteous and engaging communication."

From "How to Win Friends and Influence People"

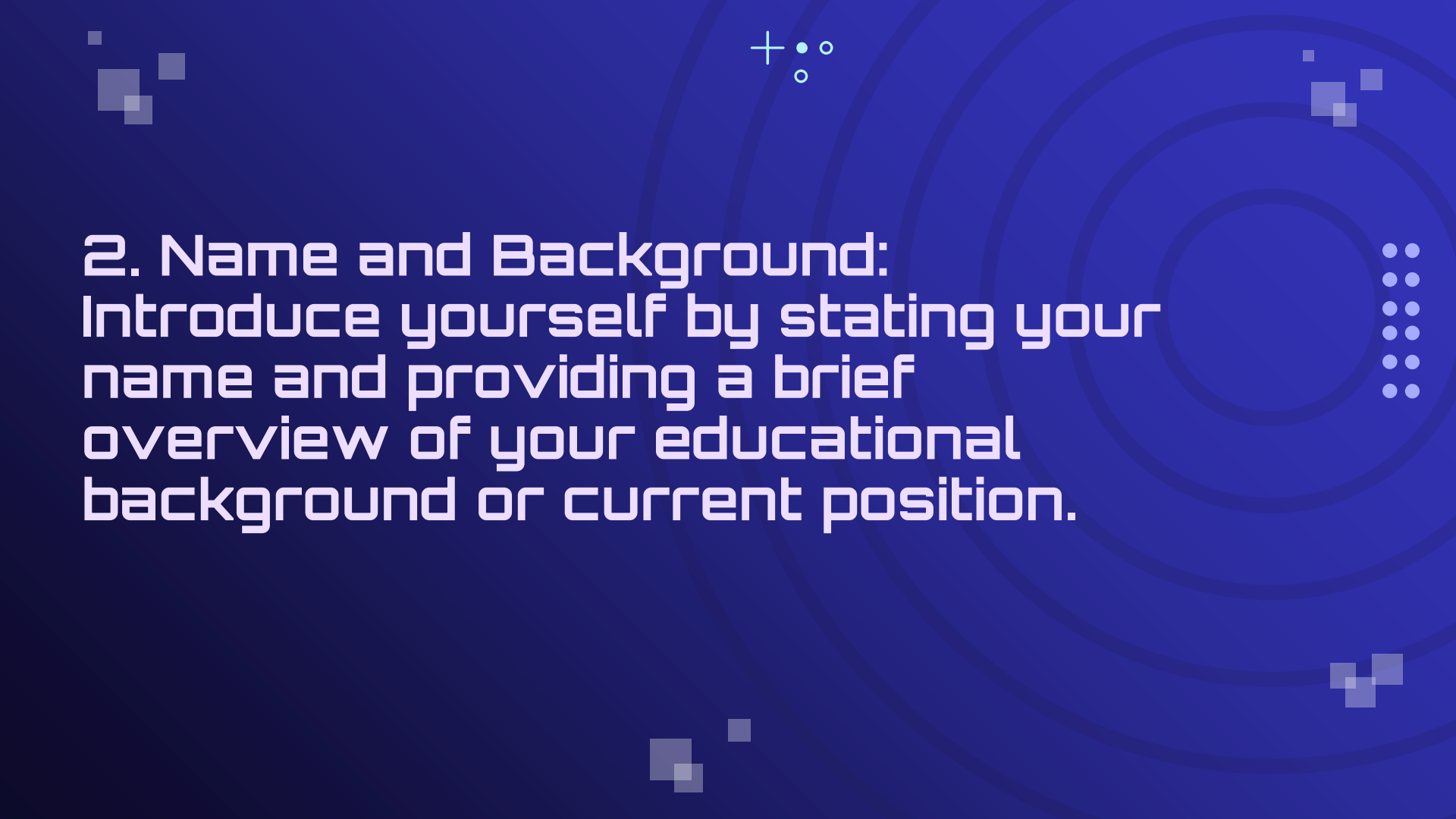


Crafting a strong introduction sets the tone for the interview and creates a positive first impression. Here's a formula and example to help you deliver an effective introduction during an interview:





1. Greeting: Start with a friendly and professional greeting to the interviewer(s).




2. Name and Background:
Introduce yourself by stating your
name and providing a brief
overview of your educational
background or current position.



3. Passion or Interest: Share a concise statement about your passion or interest related to the field or position you're applying for.





4. Excitement for the Opportunity:
Express enthusiasm for the
opportunity to interview with the
company or organization.

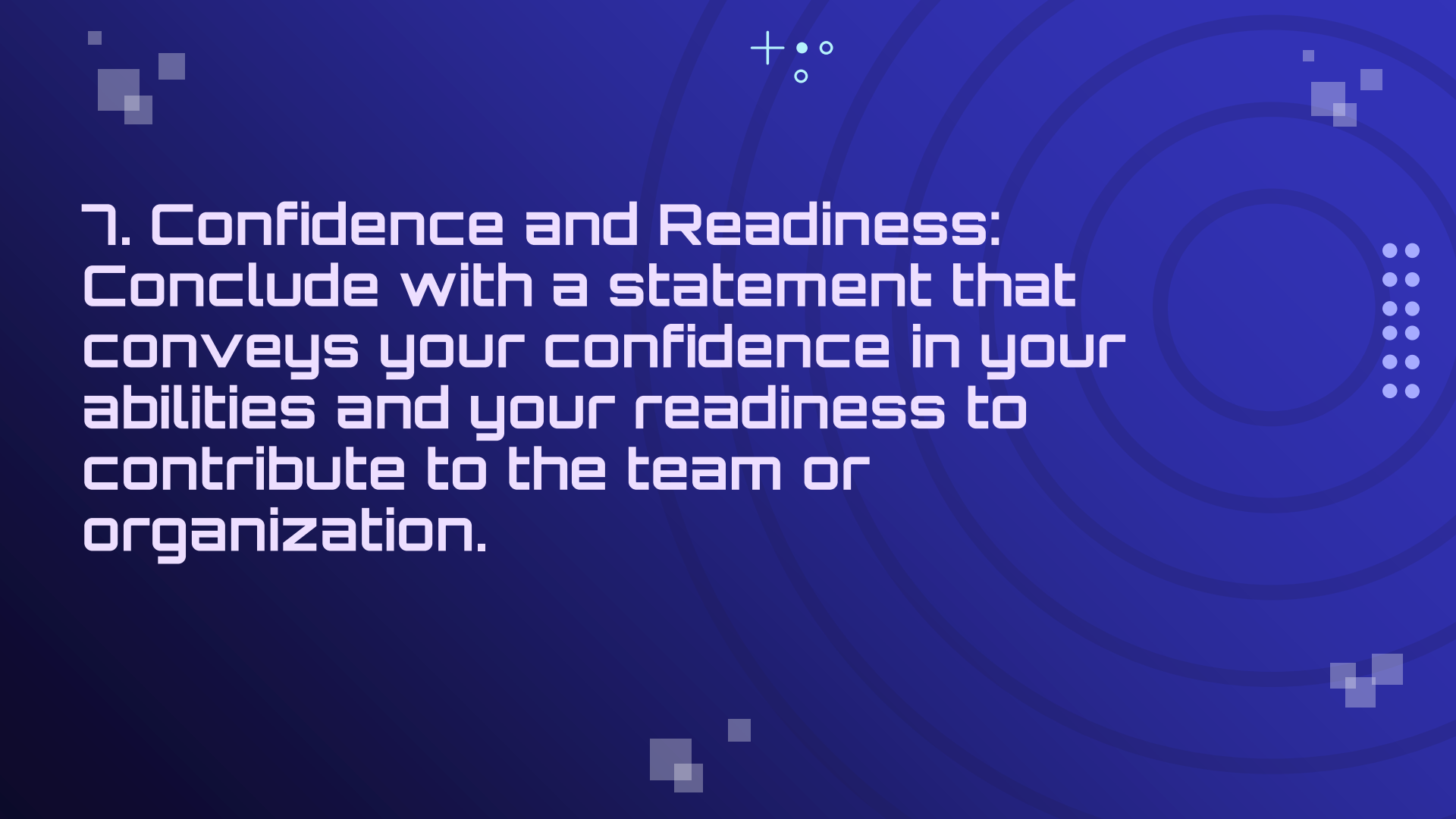


5. Relevant Experience or Achievement: Highlight one relevant experience, achievement, or project that showcases your skills and qualifications.



6. Connection to the Company/Organization: Make a connection between your background and experiences and the goals or values of the company or organization you're interviewing with.

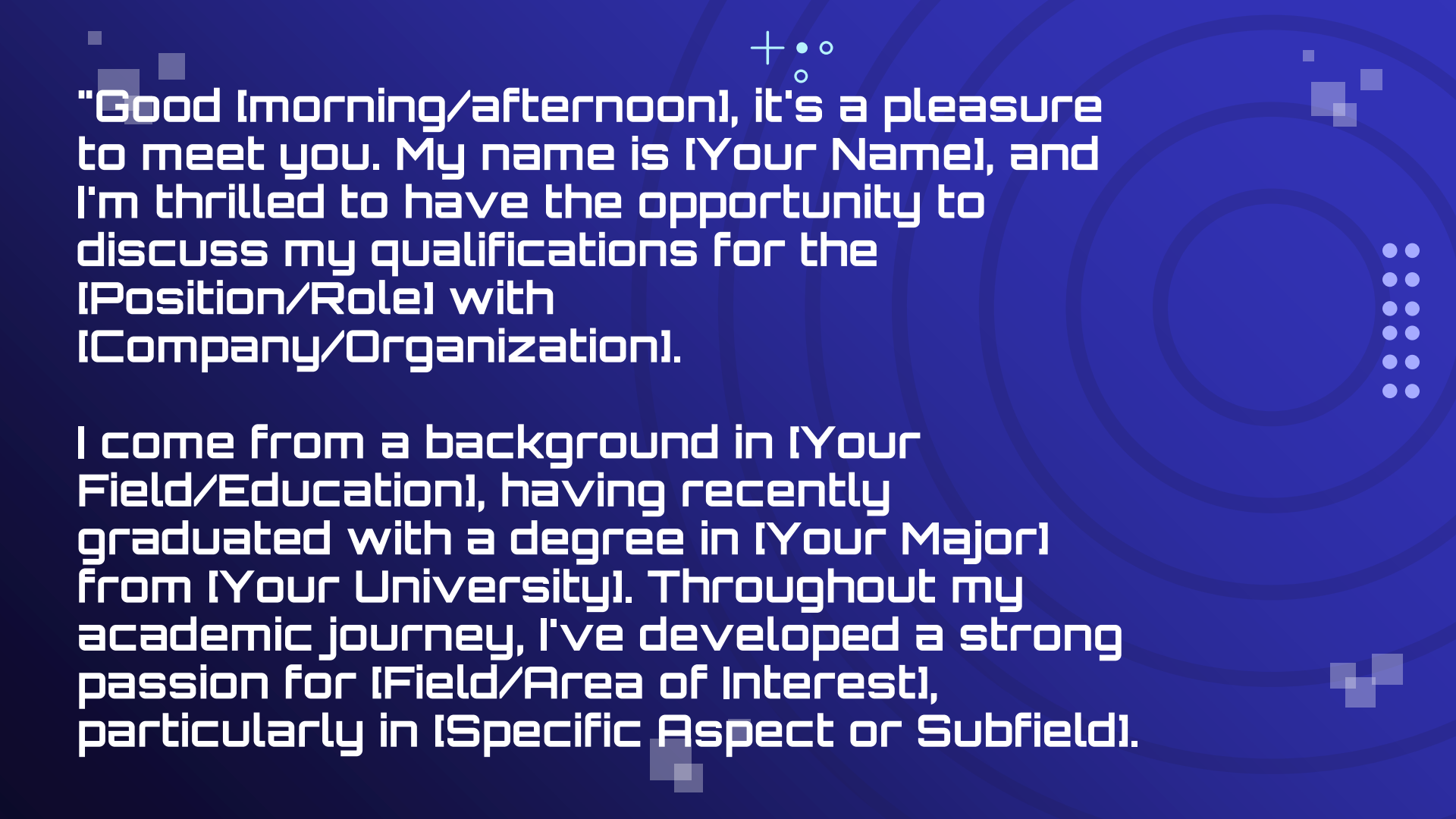




7. Confidence and Readiness:
Conclude with a statement that
conveys your confidence in your
abilities and your readiness to
contribute to the team or
organization.




How about a Template
using this formula?



+ • •
○

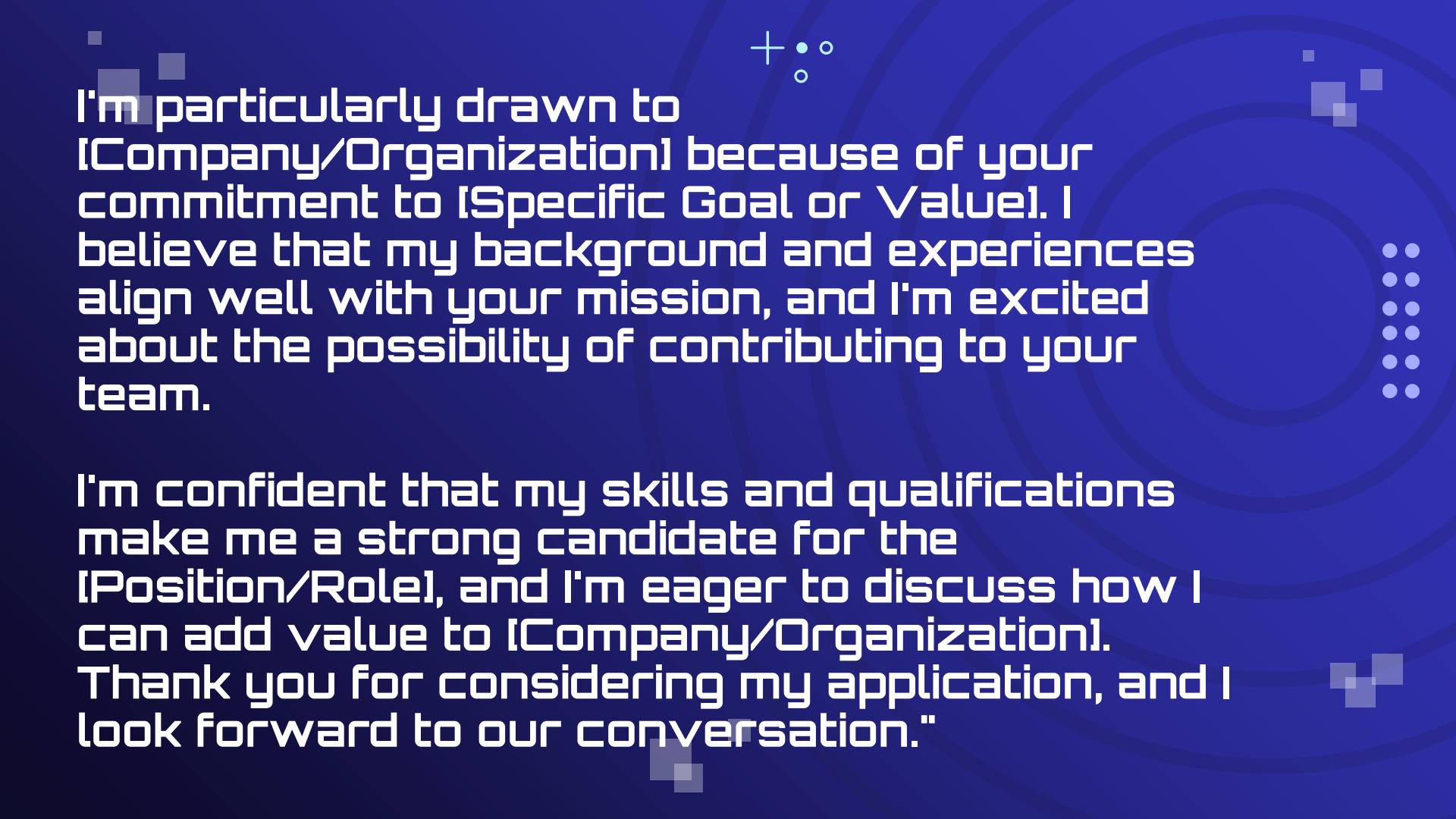
"Good [morning/afternoon], it's a pleasure to meet you. My name is [Your Name], and I'm thrilled to have the opportunity to discuss my qualifications for the [Position/Role] with [Company/Organization].

I come from a background in [Your Field/Education], having recently graduated with a degree in [Your Major] from [Your University]. Throughout my academic journey, I've developed a strong passion for [Field/Area of Interest], particularly in [Specific Aspect or Subfield].



I'm genuinely excited about the opportunity to interview with [Company/Organization]. From my research, it's evident that your company is at the forefront of [Industry/Field], and I'm eager to be a part of the innovative work you're doing.

One experience that stands out to me is my internship at [Previous Company/Organization], where I had the chance to [Brief Description of Relevant Experience or Achievement]. This experience not only honed my technical skills but also taught me the importance of collaboration and problem-solving in a team environment.



I'm particularly drawn to [Company/Organization] because of your commitment to [Specific Goal or Value]. I believe that my background and experiences align well with your mission, and I'm excited about the possibility of contributing to your team.

I'm confident that my skills and qualifications make me a strong candidate for the [Position/Role], and I'm eager to discuss how I can add value to [Company/Organization]. Thank you for considering my application, and I look forward to our conversation."

The background is a dark blue gradient. It features several concentric circles in a lighter shade of blue, centered towards the right side. Scattered throughout are various geometric shapes: small squares and rectangles in different shades of blue and white, and a small cluster of white symbols (a plus sign, a dot, and two circles) near the top center.

Here is an example:






"Good Morning, it's a pleasure to meet you. My name is Yash Patel, and I'm thrilled to have the opportunity to discuss my qualifications for the Cybersecurity expert with Wipro.

I come from a background in Diploma IT, having recently graduated from Gujarat Technological University. Throughout my academic journey, I've developed a strong passion for IT, particularly in Cybersecurity.





I'm genuinely excited about the opportunity to interview with Tops Technologies. From my research, it's evident that your company is at the forefront of IT Industry, and I'm eager to be a part of the innovative work you're doing.

One experience that stands out to me is my internship at IBM, where I had the chance to experience the industry work as well as i learn about how to work efficiently with a team and enhance my skills and knowledge . This experience not only honed my technical skills but also taught me the importance of collaboration and problem-solving in a team environment.



I'm particularly drawn to Wipro because of your commitment to become a cybersecurity expert. I believe that my background and experiences align well with your mission, and I'm excited about the possibility of contributing to your team.



I'm confident that my skills and qualifications make me a strong candidate for the Cybersecurity expert, and I'm eager to discuss how I can add value to Wipro. Thank you for considering my application, and I look forward to our conversation."

02.

Personal Details

Personal details in an interview context encompass essential information about oneself, like name, education, experience, and interests.





What


is

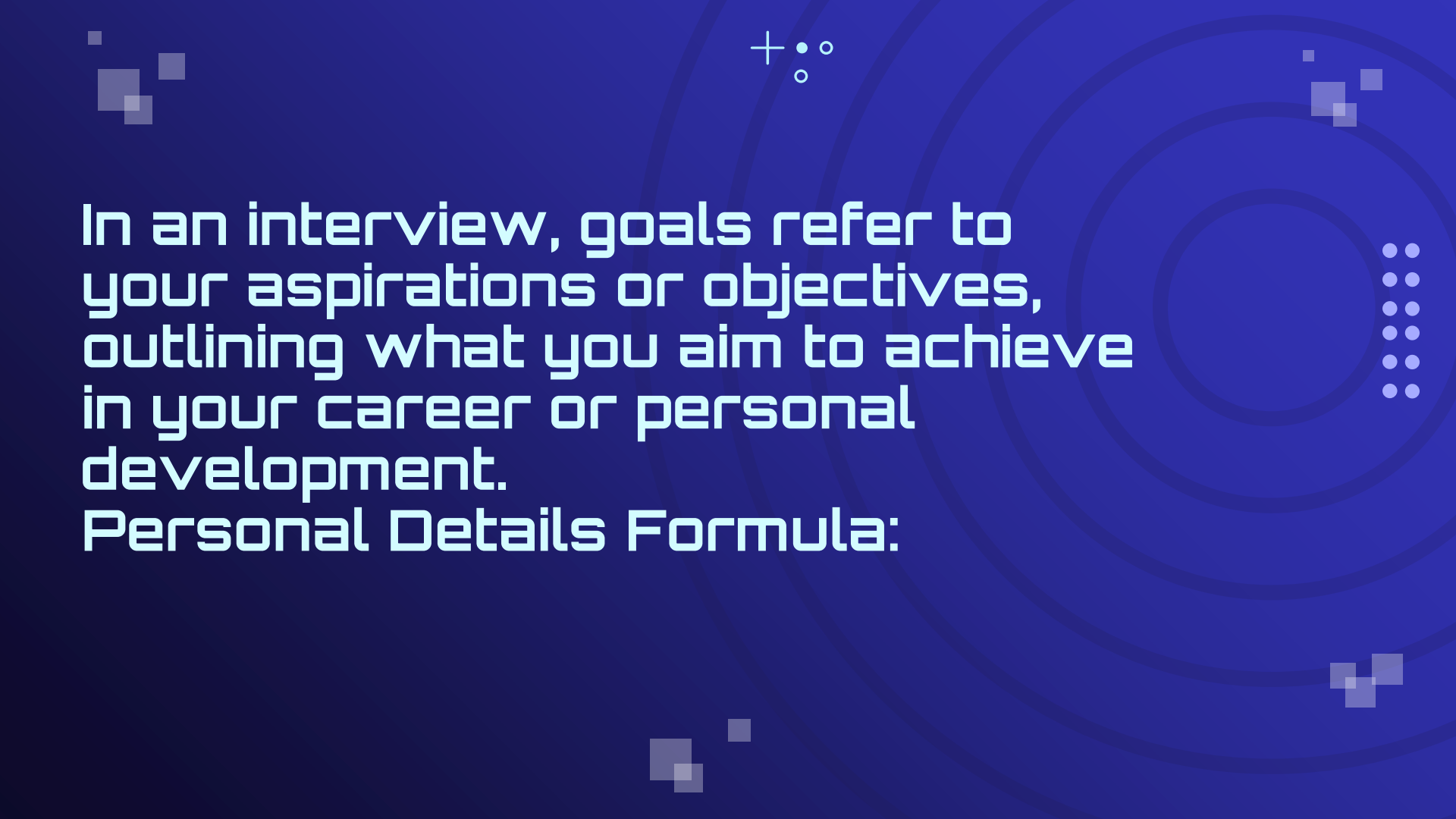
personal

details



In an interview, personal details are like puzzle pieces about yourself, such as your name, where you've studied or worked, what you've achieved, and what you love to do. They help the interviewer understand who you are and what makes you tick.



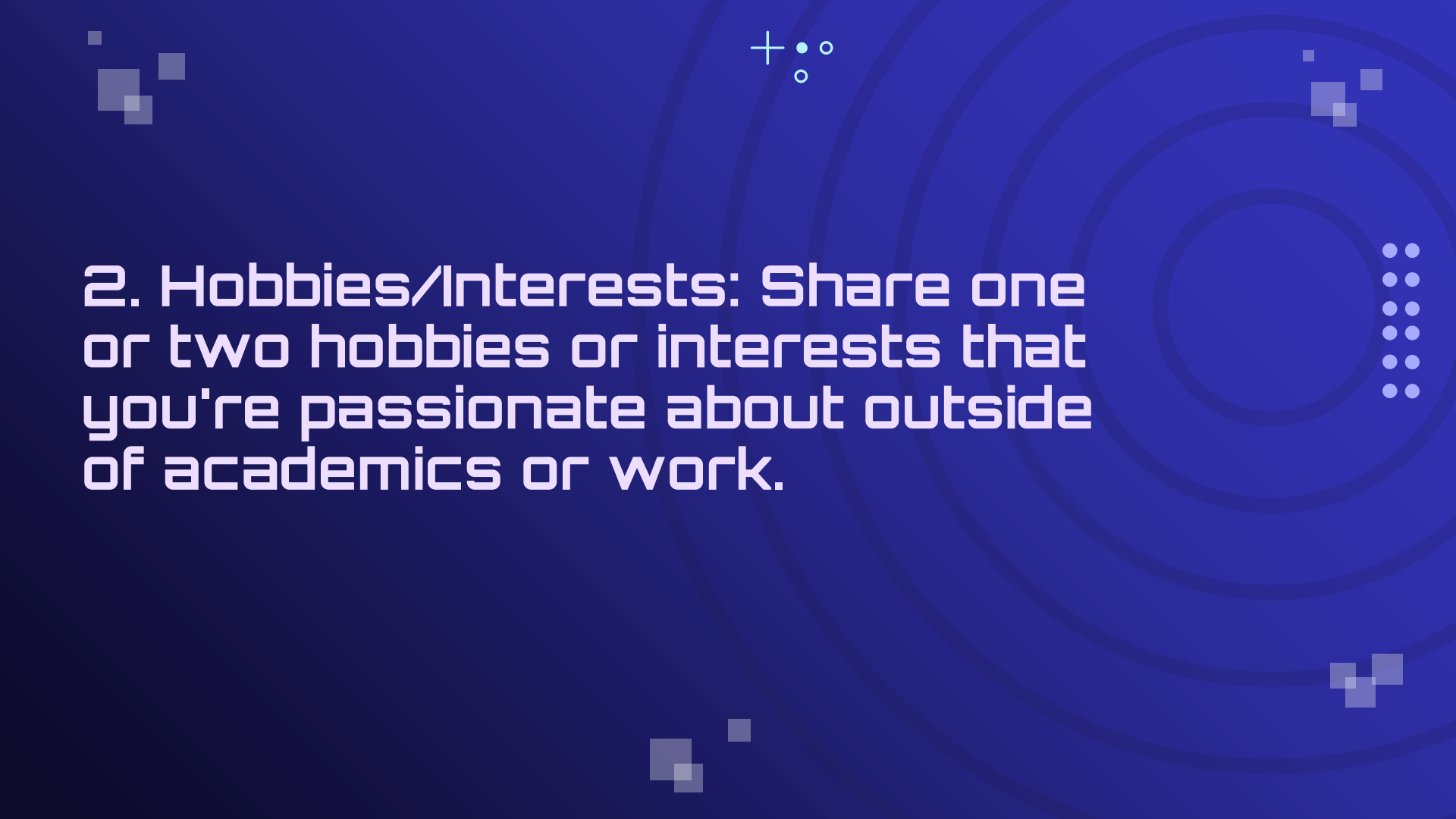


In an interview, goals refer to your aspirations or objectives, outlining what you aim to achieve in your career or personal development.

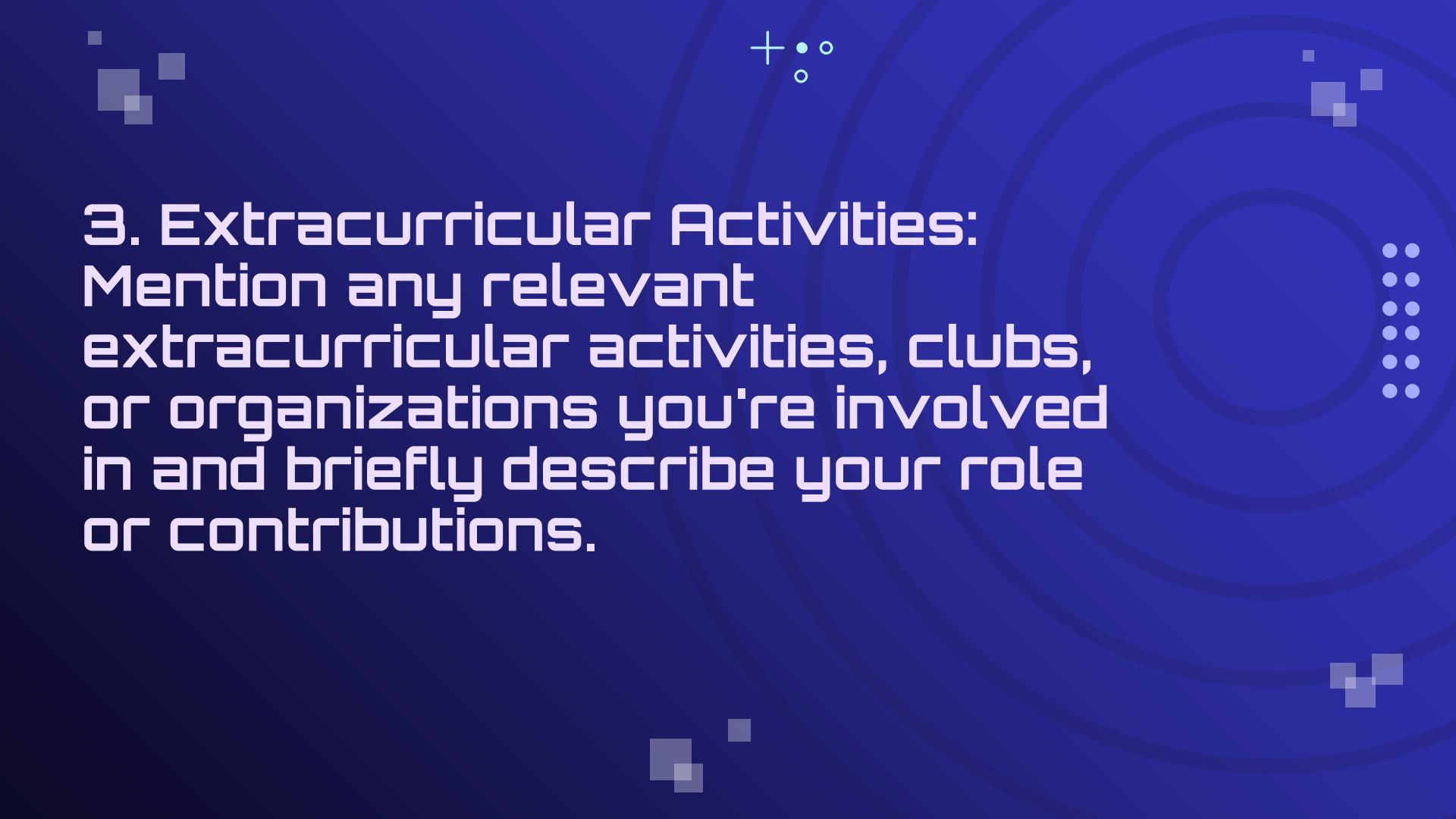
Personal Details Formula:



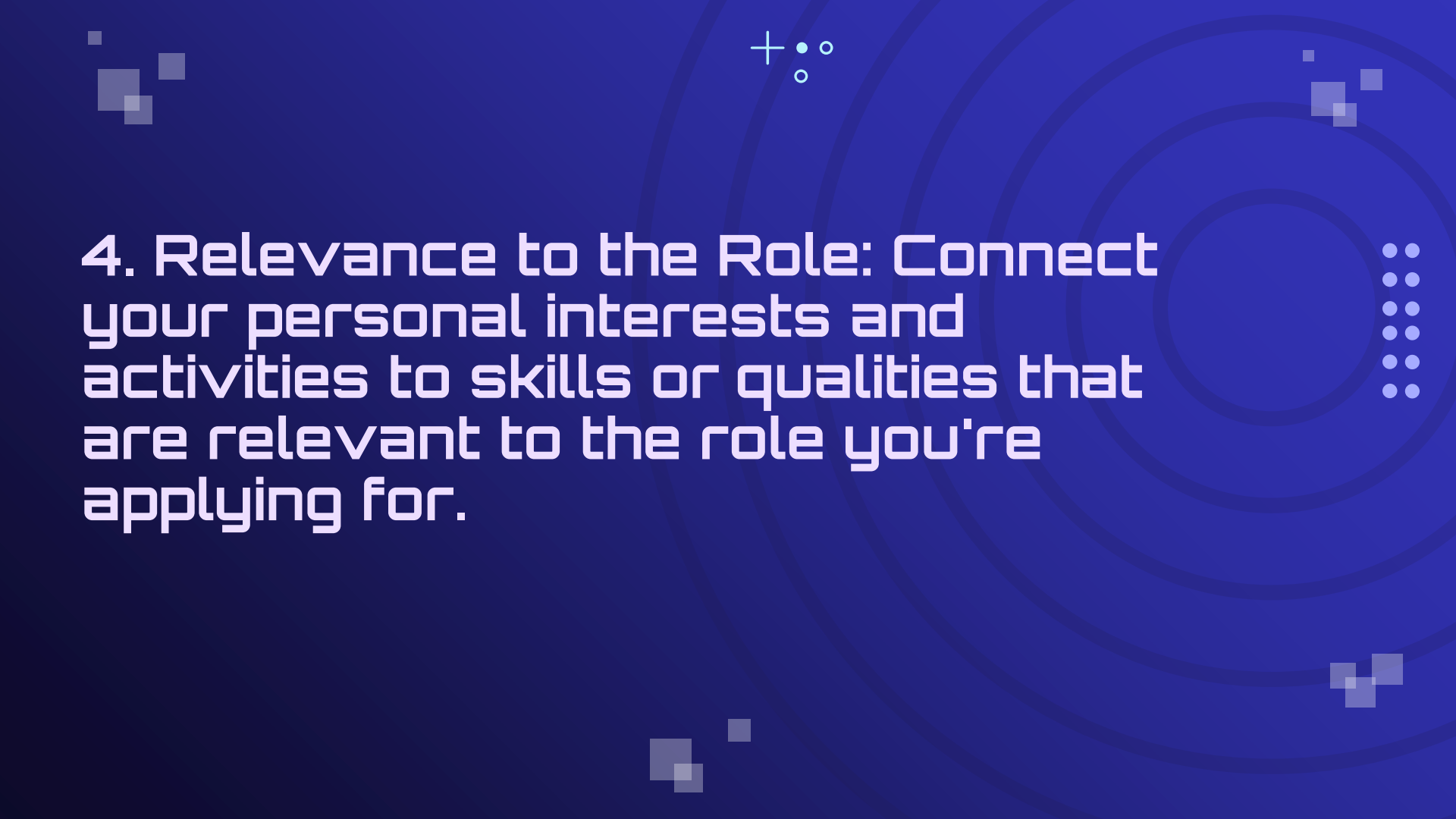
1. Introduction: Start with a brief statement reintroducing yourself or transitioning from the introduction.



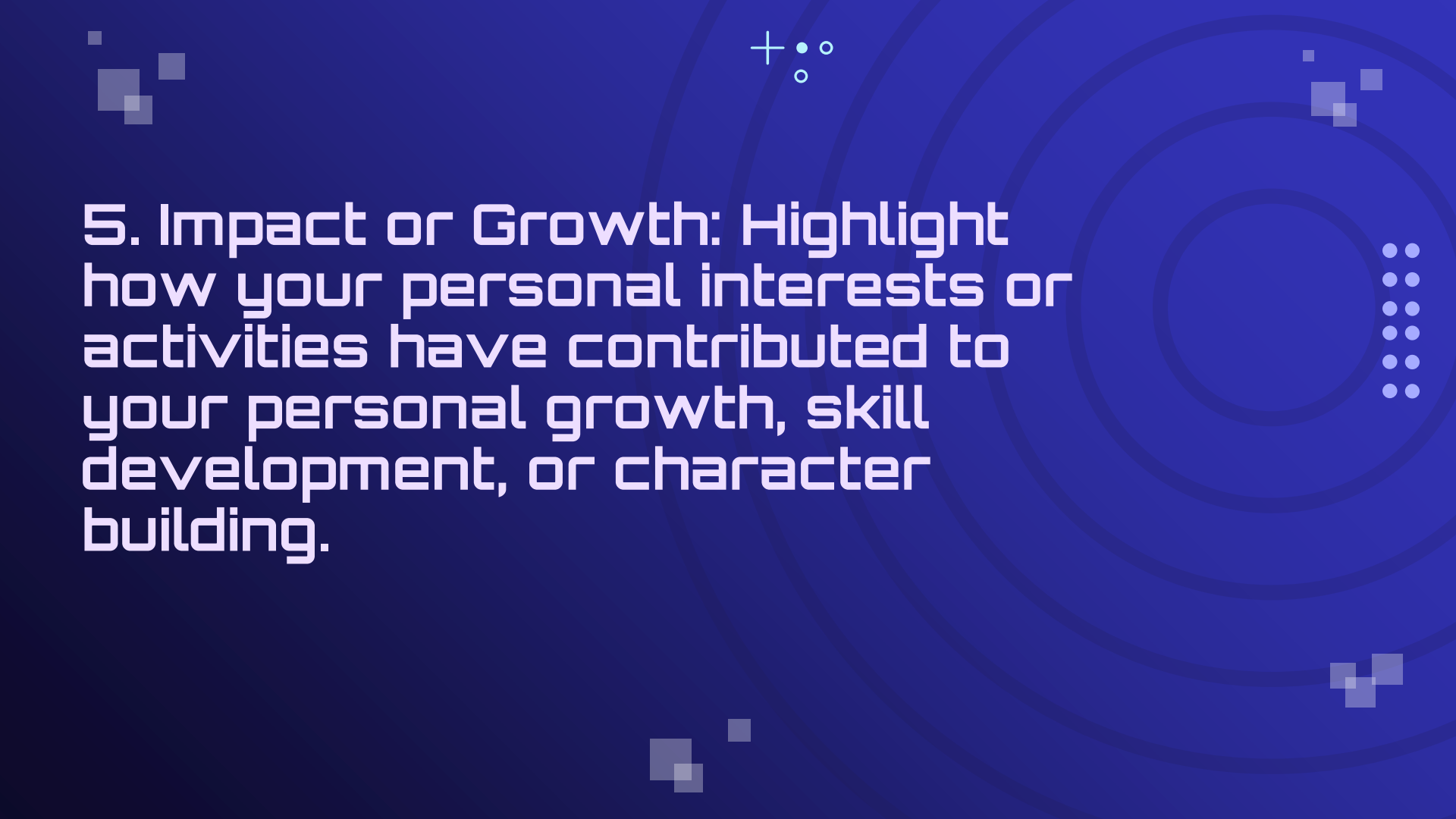
2. Hobbies/Interests: Share one or two hobbies or interests that you're passionate about outside of academics or work.




3. Extracurricular Activities:
Mention any relevant
extracurricular activities, clubs,
or organizations you're involved
in and briefly describe your role
or contributions.



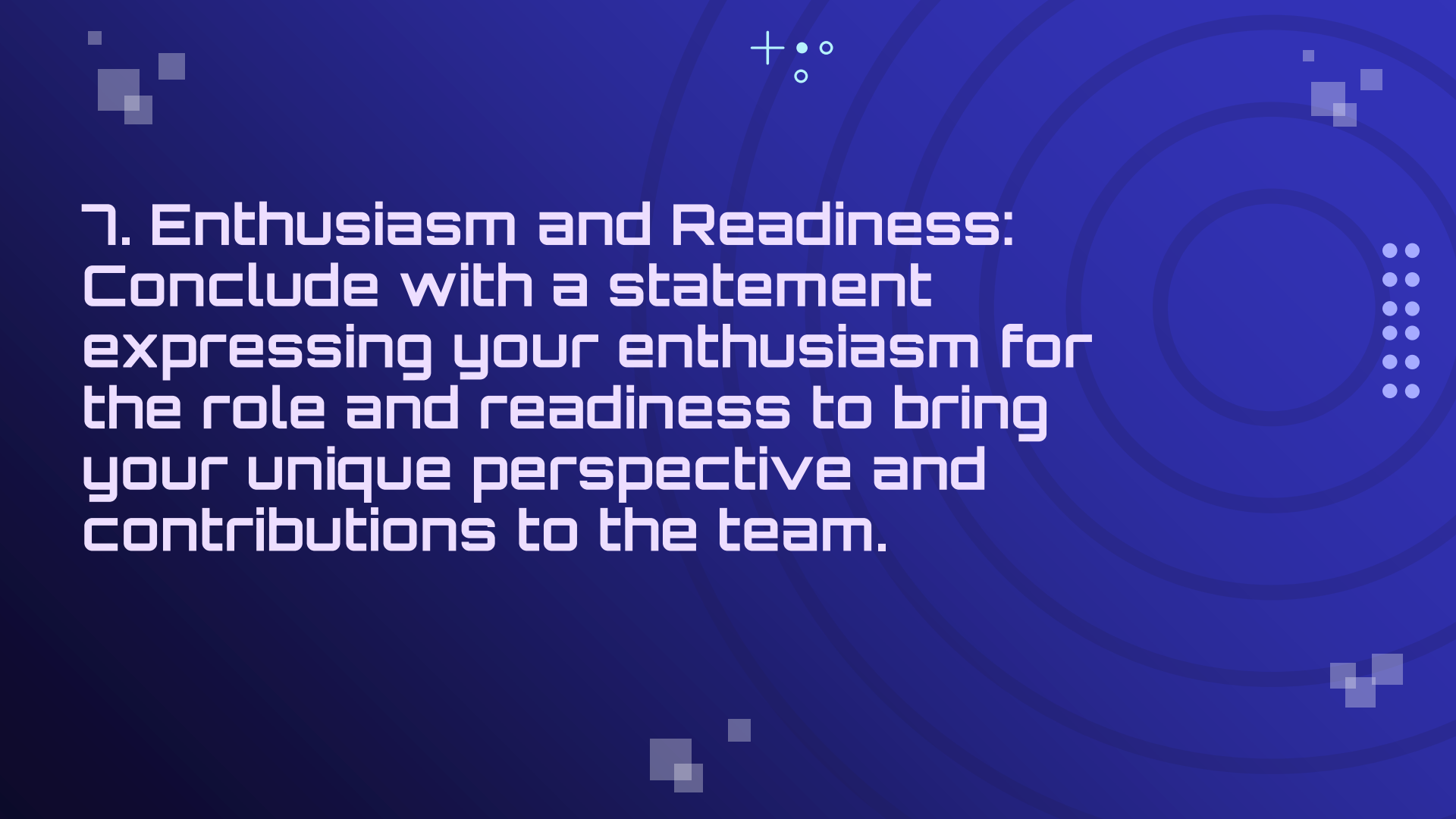
4. Relevance to the Role: Connect your personal interests and activities to skills or qualities that are relevant to the role you're applying for.



5. Impact or Growth: Highlight how your personal interests or activities have contributed to your personal growth, skill development, or character building.



6. Alignment with Company Culture: Emphasize how your personal values and interests align with the company's culture or values.



7. Enthusiasm and Readiness:
Conclude with a statement
expressing your enthusiasm for
the role and readiness to bring
your unique perspective and
contributions to the team.

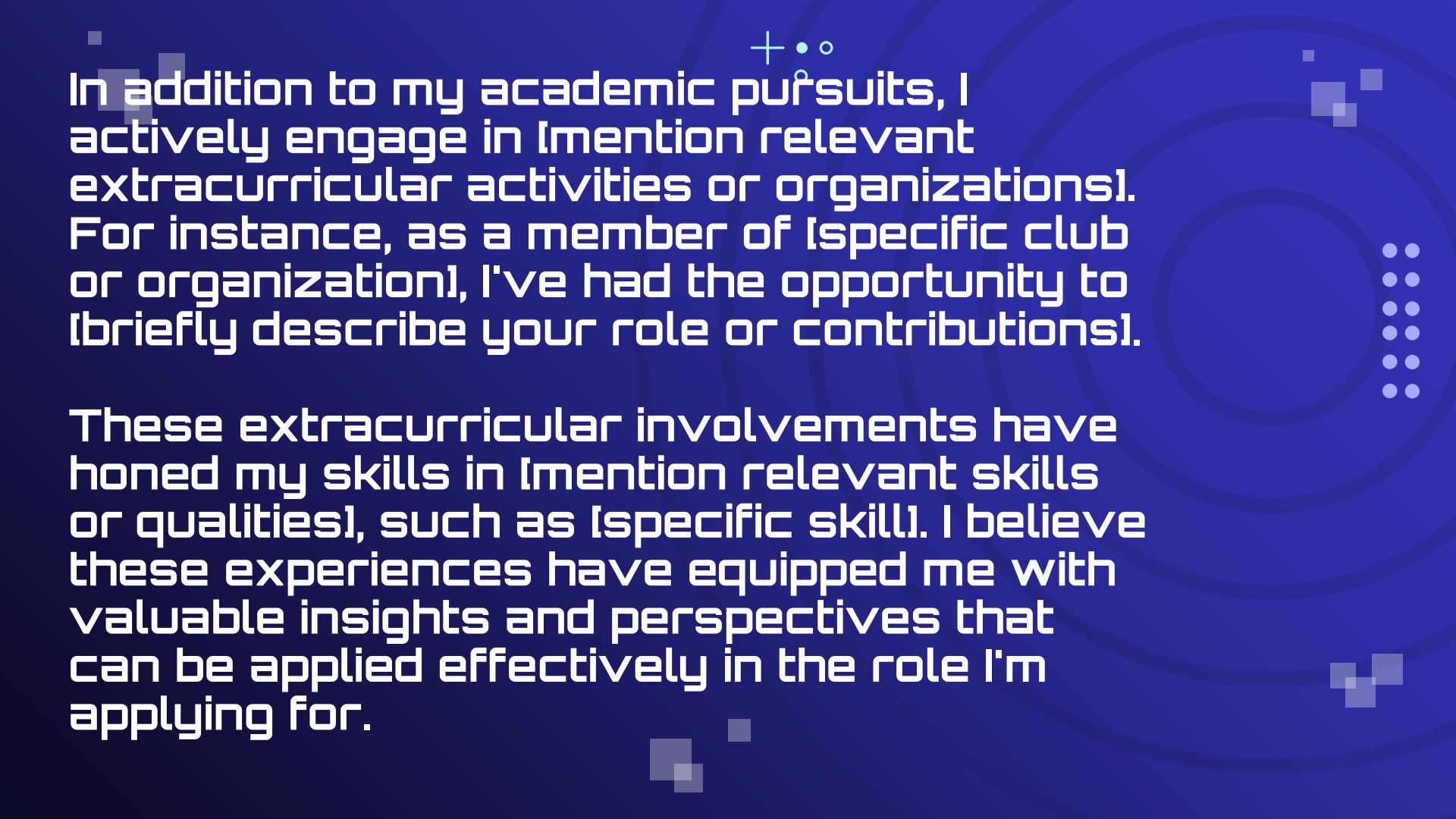


Template Using that
formula:



Allow me to reintroduce myself in the context of our conversation. My name is [Your Name], and I'm thrilled to delve deeper into how my personal interests and activities intersect with the role at hand.

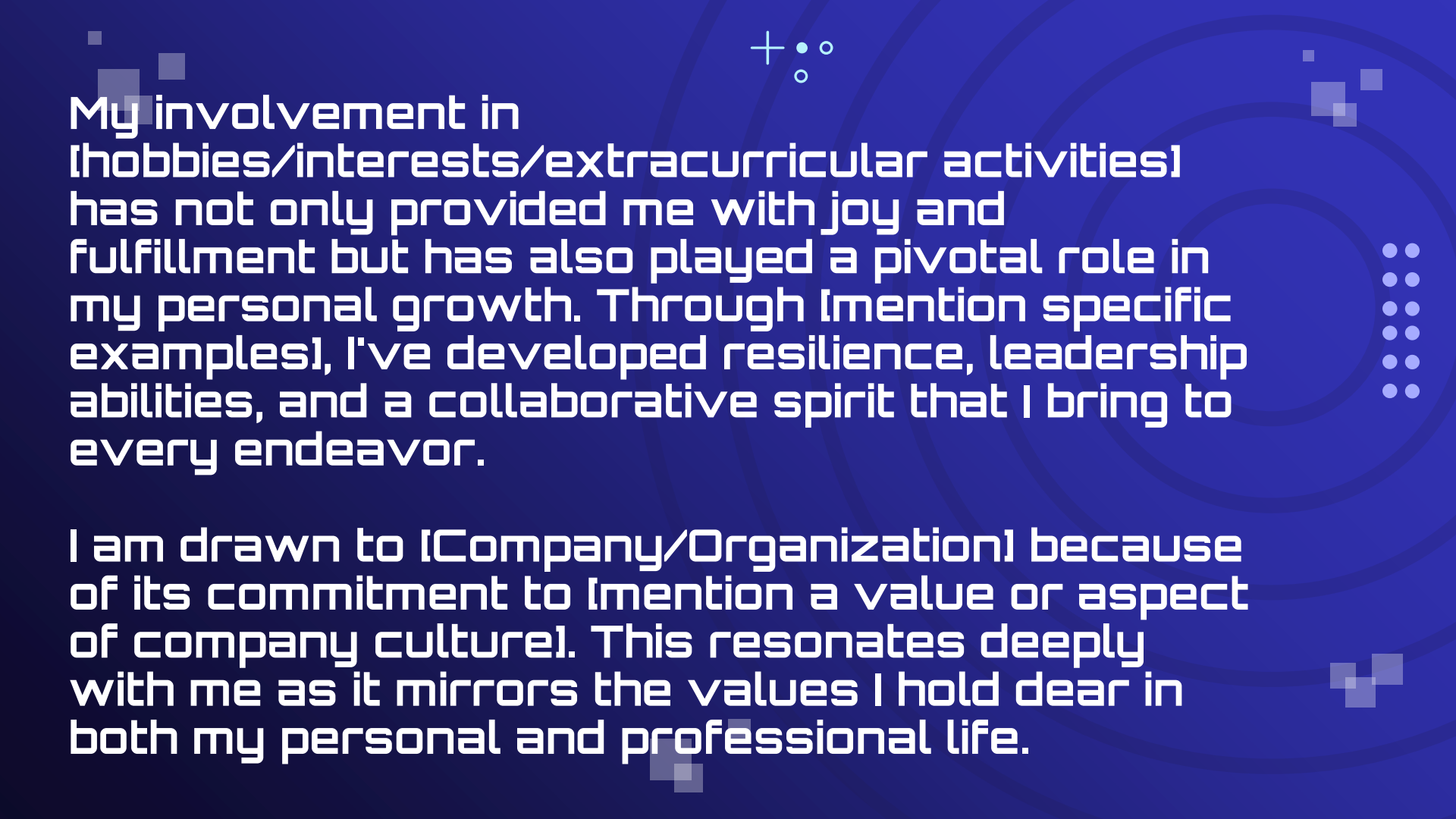
Beyond the realm of academia and work, I find solace and inspiration in [mention one or two hobbies or interests]. Whether it's [specific activity], which fuels my creativity, or [another interest], which keeps me grounded and connected to nature, these passions enrich my life in profound ways.



+ • •

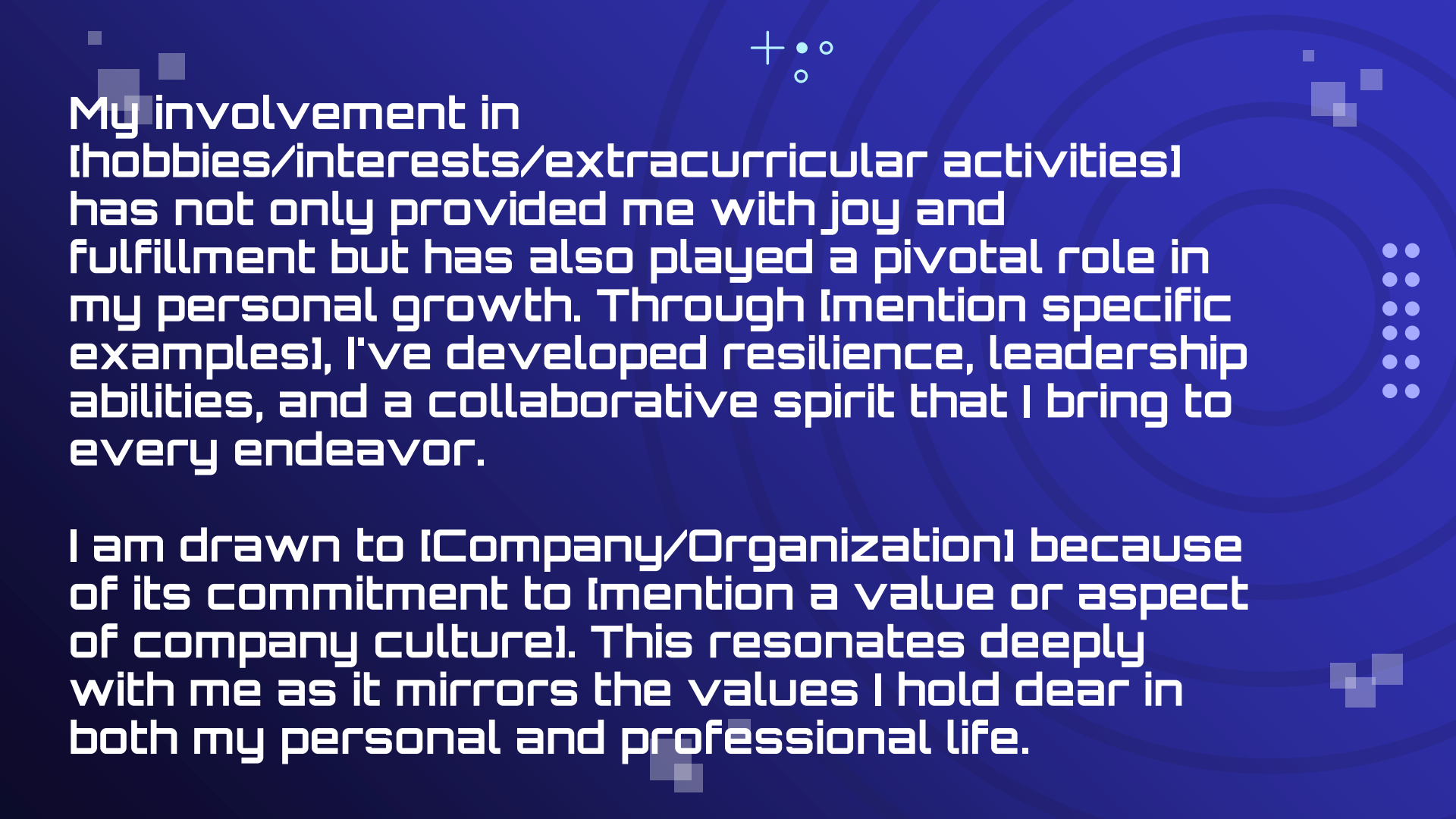
In addition to my academic pursuits, I actively engage in Imention relevant extracurricular activities or organizationsI. For instance, as a member of Ispecific club or organizationI, I've had the opportunity to Ibriefly describe your role or contributionsI.

These extracurricular involvements have honed my skills in Imention relevant skills or qualitiesI, such as Ispecific skillI. I believe these experiences have equipped me with valuable insights and perspectives that can be applied effectively in the role I'm applying for.



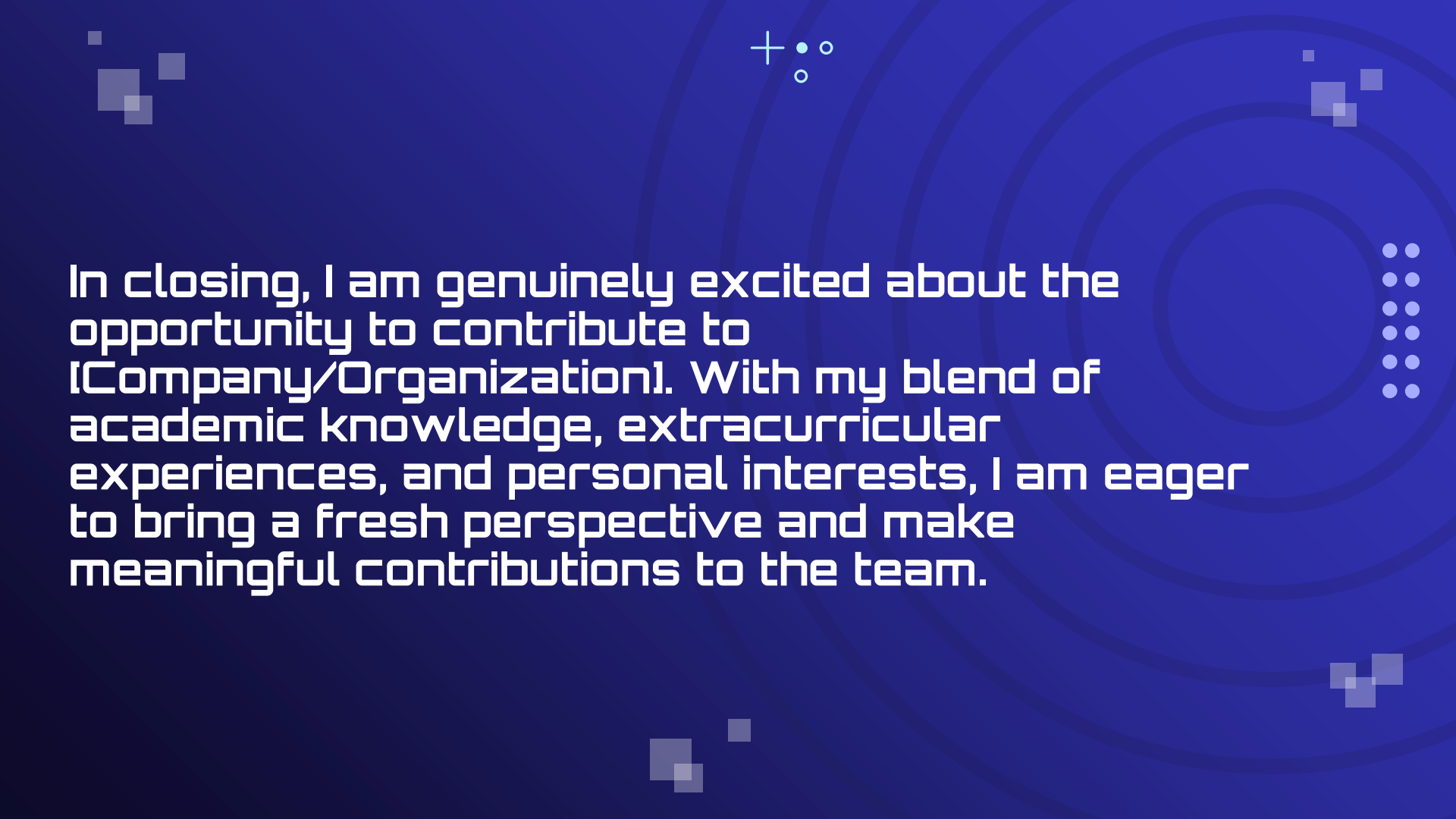
My involvement in [hobbies/interests/extracurricular activities] has not only provided me with joy and fulfillment but has also played a pivotal role in my personal growth. Through [mention specific examples], I've developed resilience, leadership abilities, and a collaborative spirit that I bring to every endeavor.

I am drawn to [Company/Organization] because of its commitment to [mention a value or aspect of company culture]. This resonates deeply with me as it mirrors the values I hold dear in both my personal and professional life.



My involvement in [hobbies/interests/extracurricular activities] has not only provided me with joy and fulfillment but has also played a pivotal role in my personal growth. Through [mention specific examples], I've developed resilience, leadership abilities, and a collaborative spirit that I bring to every endeavor.

I am drawn to [Company/Organization] because of its commitment to [mention a value or aspect of company culture]. This resonates deeply with me as it mirrors the values I hold dear in both my personal and professional life.



In closing, I am genuinely excited about the opportunity to contribute to [Company/Organization]. With my blend of academic knowledge, extracurricular experiences, and personal interests, I am eager to bring a fresh perspective and make meaningful contributions to the team.



The background is a dark blue gradient. It features several concentric circles in a lighter shade of blue, centered towards the right side. Scattered throughout are various geometric shapes: small squares and rectangles in different shades of blue and white, and a small cluster of white symbols (a plus sign, a dot, and two circles) near the top center.

Here is an example:



(Re introducing my self)

Beyond my academics and work, I find interest and inspiration in Cybersecurity.

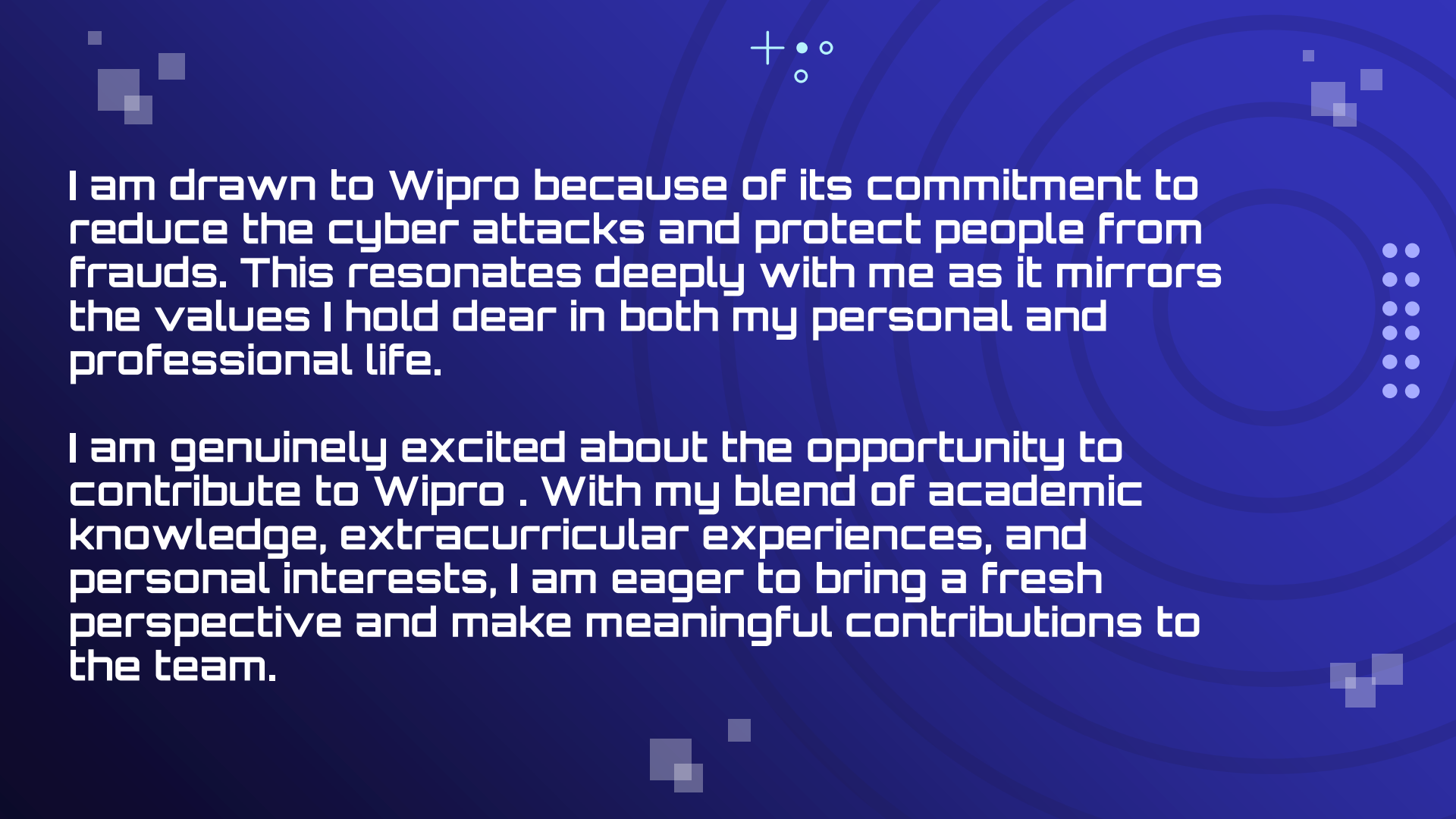


In addition to my academic pursuits, I actively engage in hackathons. These extracurricular involvements have honed my skills in Cybersecurity. I believe these experiences have equipped me with valuable insights and perspectives that can be applied effectively in the role I'm applying for.



My involvement in hackathons has not only provided me with joy and fulfillment but has also played a pivotal role in my personal growth as well as growth in my technical skills too. Through various activities like tech Fest and technical workshops in which I play a vital role as a Coordinator and participant, I've developed resilience, leadership abilities, and a collaborative spirit that I bring to every endeavor.





I am drawn to Wipro because of its commitment to reduce the cyber attacks and protect people from frauds. This resonates deeply with me as it mirrors the values I hold dear in both my personal and professional life.

I am genuinely excited about the opportunity to contribute to Wipro . With my blend of academic knowledge, extracurricular experiences, and personal interests, I am eager to bring a fresh perspective and make meaningful contributions to the team.

03.

Goals

In an interview, goals refer to your aspirations or objectives, outlining what you aim to achieve in your career or personal development.





What

is

G

O

A

L


S

?



A goal is an objective or target that a person aims to achieve within a specific timeframe, outlining what they aspire to accomplish in their personal or professional life.





Sharing your goals during an interview demonstrates your ambition, vision, and alignment with the company's objectives. Here's a formula and example to help you effectively communicate your goals during an interview:



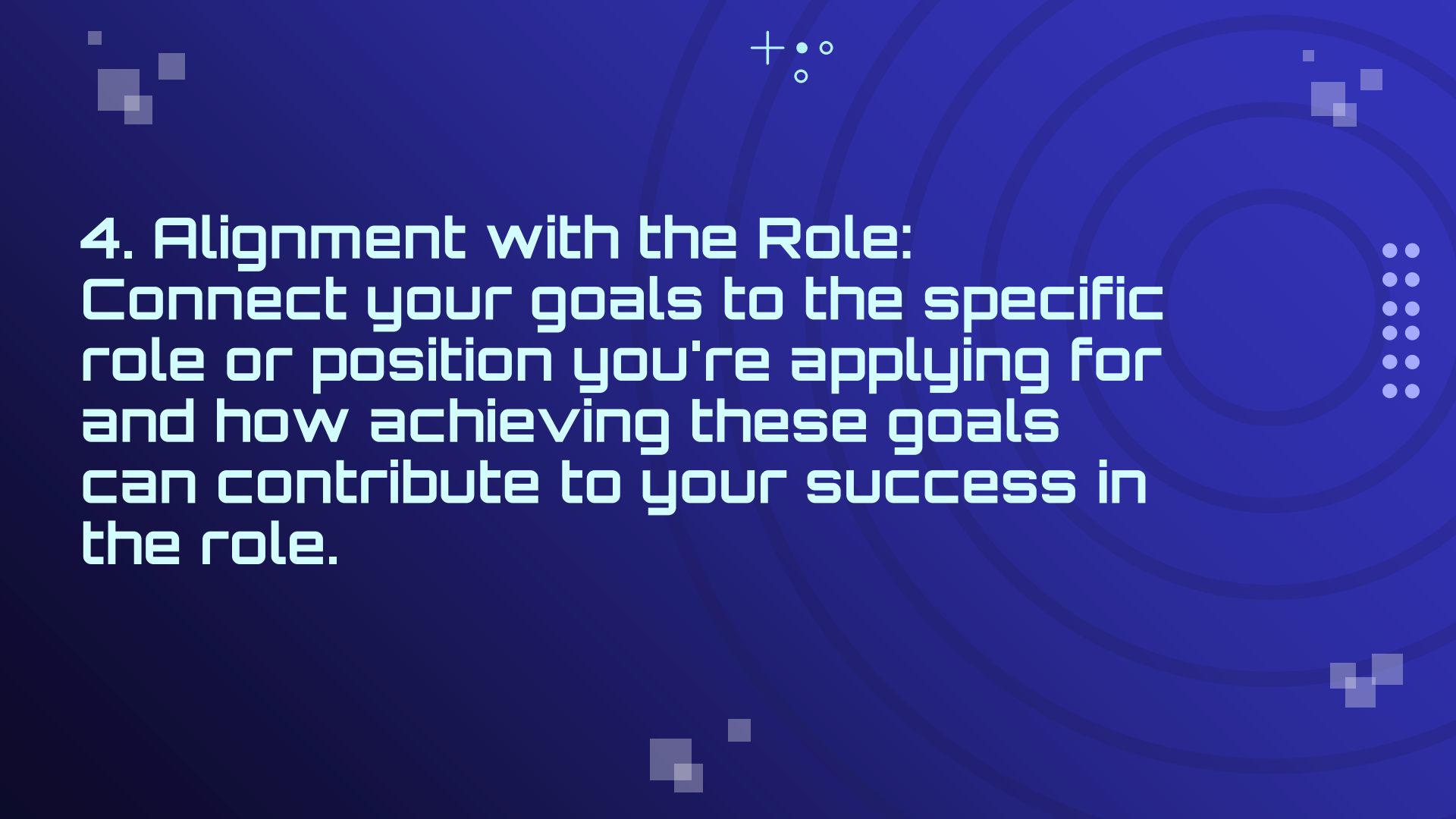
1. **Statement of Purpose: Begin with a clear statement of your career aspirations or professional goals.**



2. Short-Term Goals: Outline one or two short-term goals that you aim to achieve in the near future.



3. Long-Term Goals: Discuss your long-term ambitions or where you see yourself in the future.




4. Alignment with the Role:
Connect your goals to the specific
role or position you're applying for
and how achieving these goals
can contribute to your success in
the role.



5. Relevance to Company's Objectives: Highlight how your goals align with the company's mission, values, and objectives.



6. Commitment to Growth:
Emphasize your commitment to
continuous learning, growth, and
development to achieve your
goals.



7. Enthusiasm and Readiness:
Conclude with a statement
expressing your enthusiasm for
the opportunity to work towards
your goals within the company.

The background is a dark blue gradient featuring several concentric circles of varying shades of blue, centered towards the right side. Scattered throughout the background are various geometric shapes, including squares and circles, in lighter shades of blue and white. Some of these shapes are clustered together, while others are isolated. In the top center, there is a small white cross-like symbol with three dots. In the top right, there is a small cluster of squares. In the bottom right, there is a small cluster of squares. In the bottom center, there is a small cluster of squares.

Here is an easy to go with
template:-



My overarching career aspiration is to [clearly state your career aspiration or professional goal], driven by my passion for [mention your motivation or area of interest].

In the near future, I aim to accomplish [outline one or two specific short-term goals]. This includes [briefly describe your short-term goals and how you plan to achieve them].



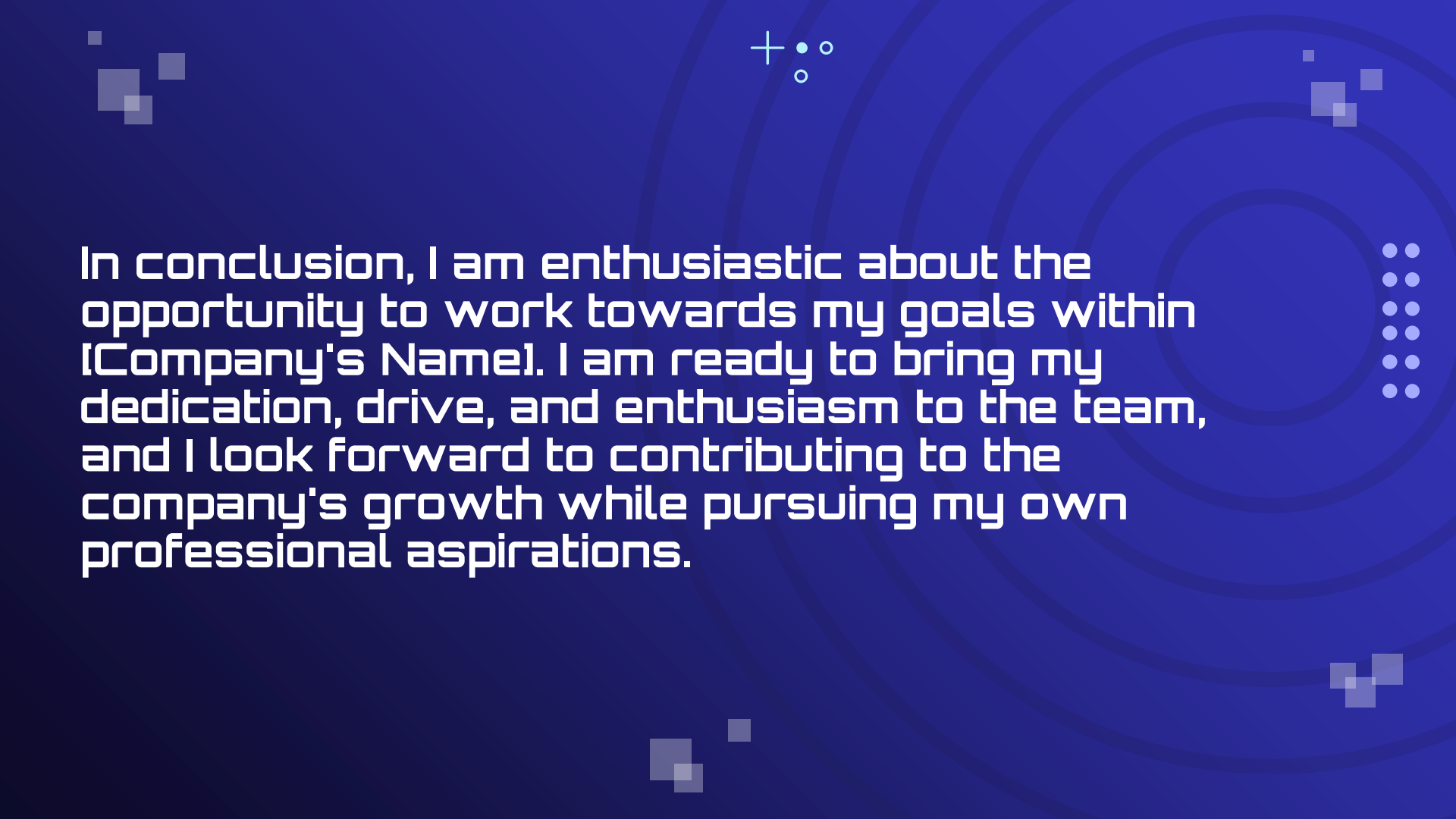
Looking ahead, my long-term ambition is to [discuss your long-term aspirations or where you see yourself in the future]. I envision myself [describe your long-term goals and the path you intend to take to achieve them].

These goals align seamlessly with the role I'm applying for, as they require [mention specific skills or qualities needed for the role]. By achieving these goals, I am confident that I will excel in the position and contribute significantly to its success.



I am drawn to [Company's Name] because of its commitment to [mention a relevant company objective or value]. My goals align closely with the company's mission, and I am eager to leverage my skills and passion to contribute to its continued success.

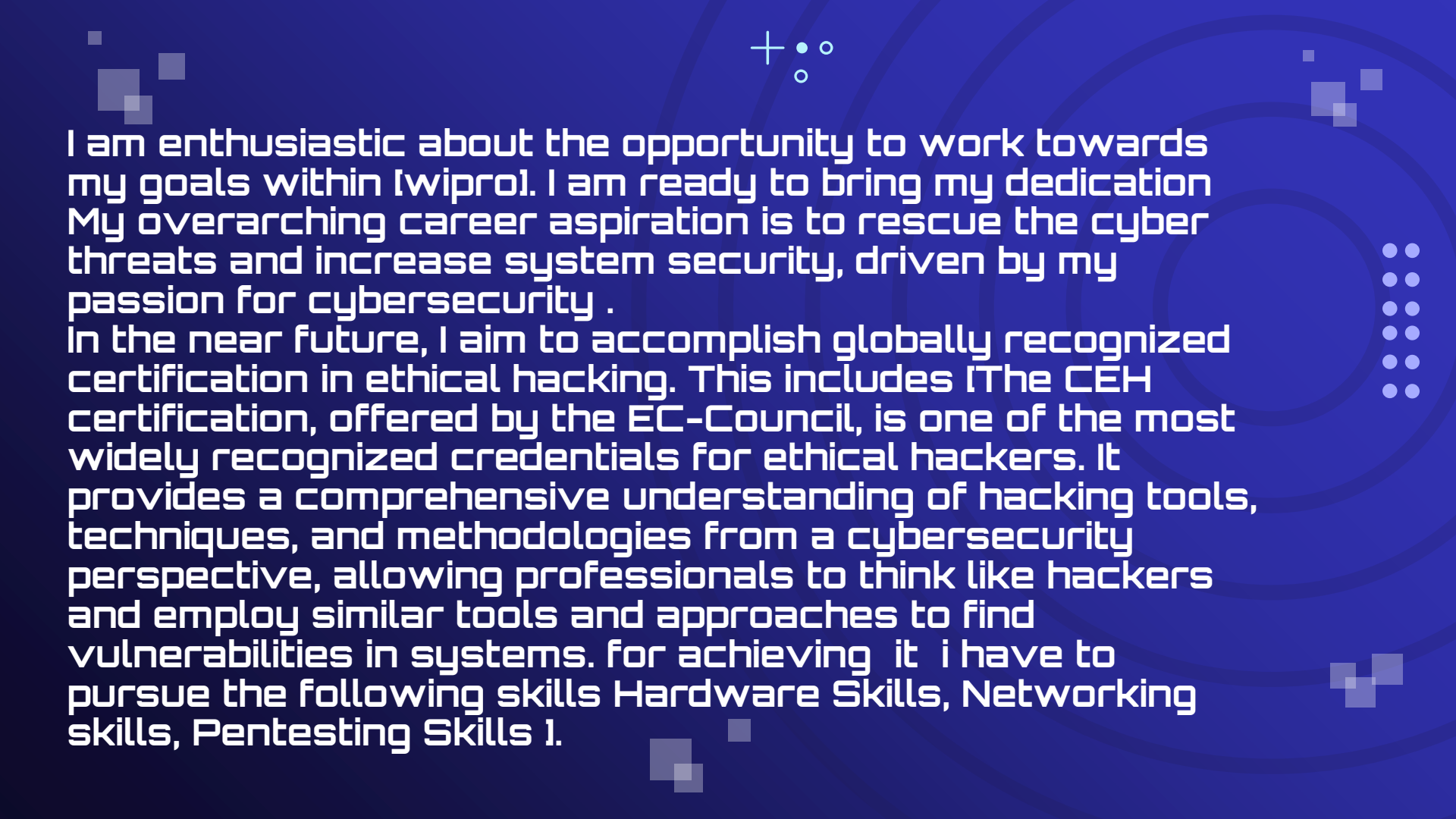
I am deeply committed to continuous learning, growth, and development to achieve my goals. I actively seek out opportunities to expand my knowledge and skills, knowing that personal and professional growth is essential for success in today's dynamic work environment.



In conclusion, I am enthusiastic about the opportunity to work towards my goals within [Company's Name]. I am ready to bring my dedication, drive, and enthusiasm to the team, and I look forward to contributing to the company's growth while pursuing my own professional aspirations.


The background is a dark blue gradient. It features several concentric circles in a lighter shade of blue, centered towards the right side. Scattered across the background are various geometric shapes: small squares, circles, and a plus sign. Some of these shapes are white, while others are a lighter blue, creating a subtle pattern.

Here is an example:



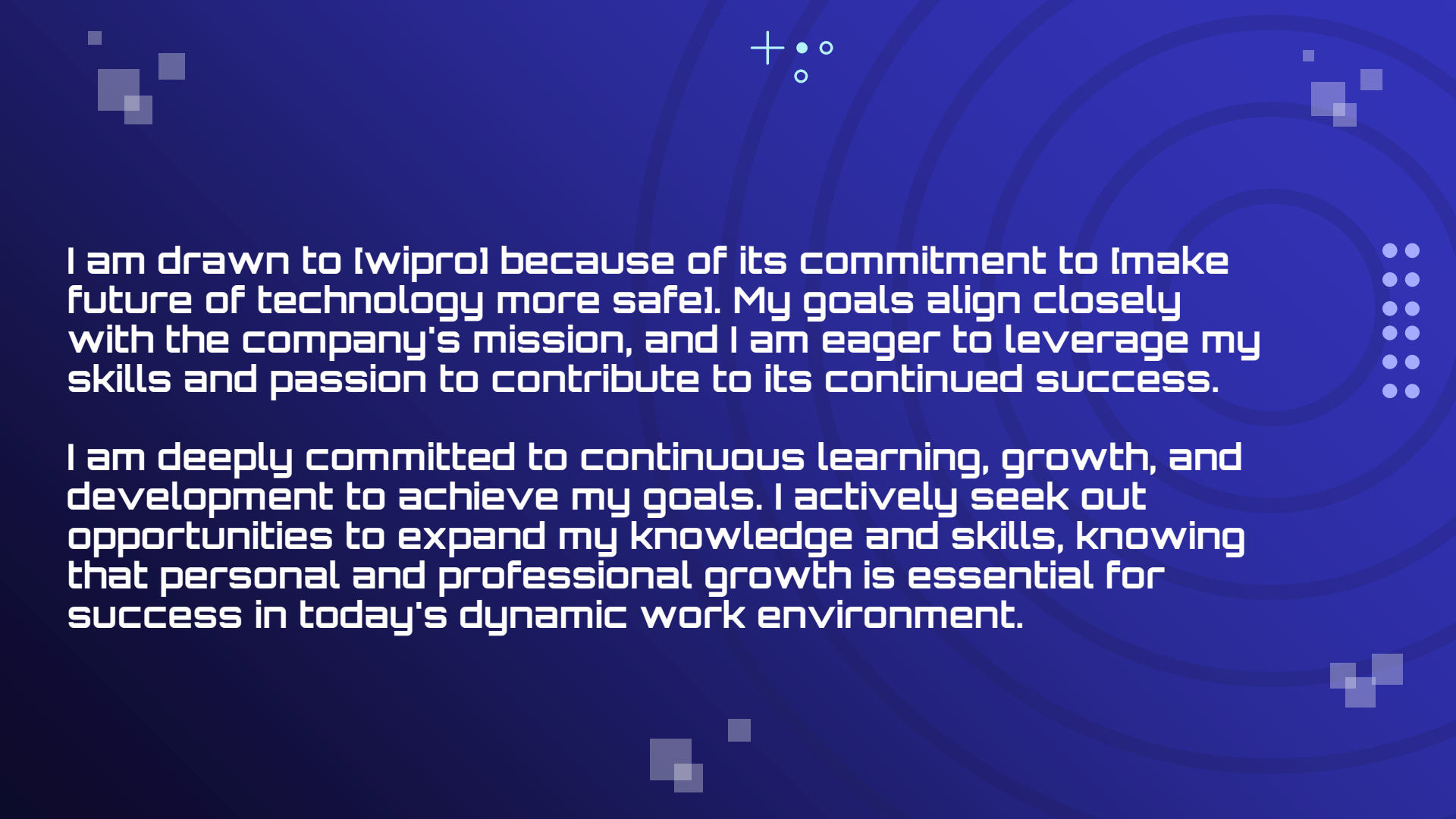
I am enthusiastic about the opportunity to work towards my goals within Iwipro. I am ready to bring my dedication. My overarching career aspiration is to rescue the cyber threats and increase system security, driven by my passion for cybersecurity.

In the near future, I aim to accomplish globally recognized certification in ethical hacking. This includes the CEH certification, offered by the EC-Council, is one of the most widely recognized credentials for ethical hackers. It provides a comprehensive understanding of hacking tools, techniques, and methodologies from a cybersecurity perspective, allowing professionals to think like hackers and employ similar tools and approaches to find vulnerabilities in systems. For achieving it, I have to pursue the following skills: Hardware Skills, Networking skills, Pentesting Skills.



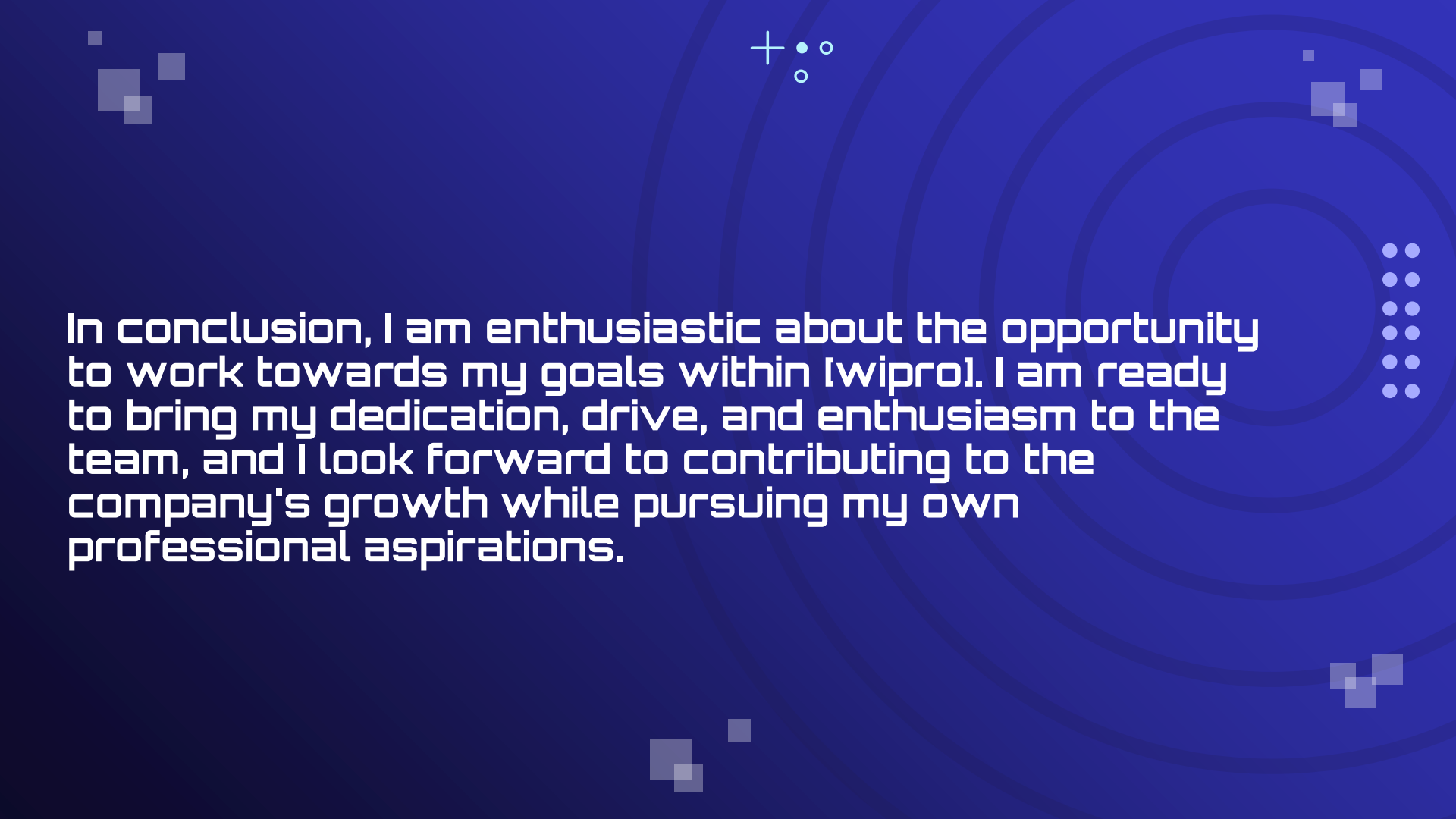
Looking ahead, my long-term ambition is to . I envision myself [I aim to mentor and educate aspiring ethical hackers and empowering them]. , drive, and enthusiasm to the team, and I look forward to contributing to the company's growth while pursuing my own professional aspirations.

These goals align seamlessly with the role I'm applying for, as they require [Communication Skills, Emotional Intelligence, Leadership Skills, Constructive feedback and Adaptability]. By achieving these goals, I am confident that I will excel in the position and contribute significantly to its success.



I am drawn to [wipro] because of its commitment to [make future of technology more safe]. My goals align closely with the company's mission, and I am eager to leverage my skills and passion to contribute to its continued success.

I am deeply committed to continuous learning, growth, and development to achieve my goals. I actively seek out opportunities to expand my knowledge and skills, knowing that personal and professional growth is essential for success in today's dynamic work environment.



In conclusion, I am enthusiastic about the opportunity to work towards my goals within [wipro]. I am ready to bring my dedication, drive, and enthusiasm to the team, and I look forward to contributing to the company's growth while pursuing my own professional aspirations.

04.

Skills

Skills in an interview context are your unique abilities or talents that make you effective in a particular role or task.





What

is


S
K
I
L
L
S

?



Skills are like tools in your personal toolbox, each one finely crafted and honed to tackle specific tasks or challenges.

They're the secret ingredients that empower you to navigate the twists and turns of life's journey, whether it's crafting a compelling story, mastering the art of negotiation, or bringing ideas to life through creative expression. Skills aren't just about what you know; they're about what you can do with that knowledge, turning potential into action and dreams into reality.

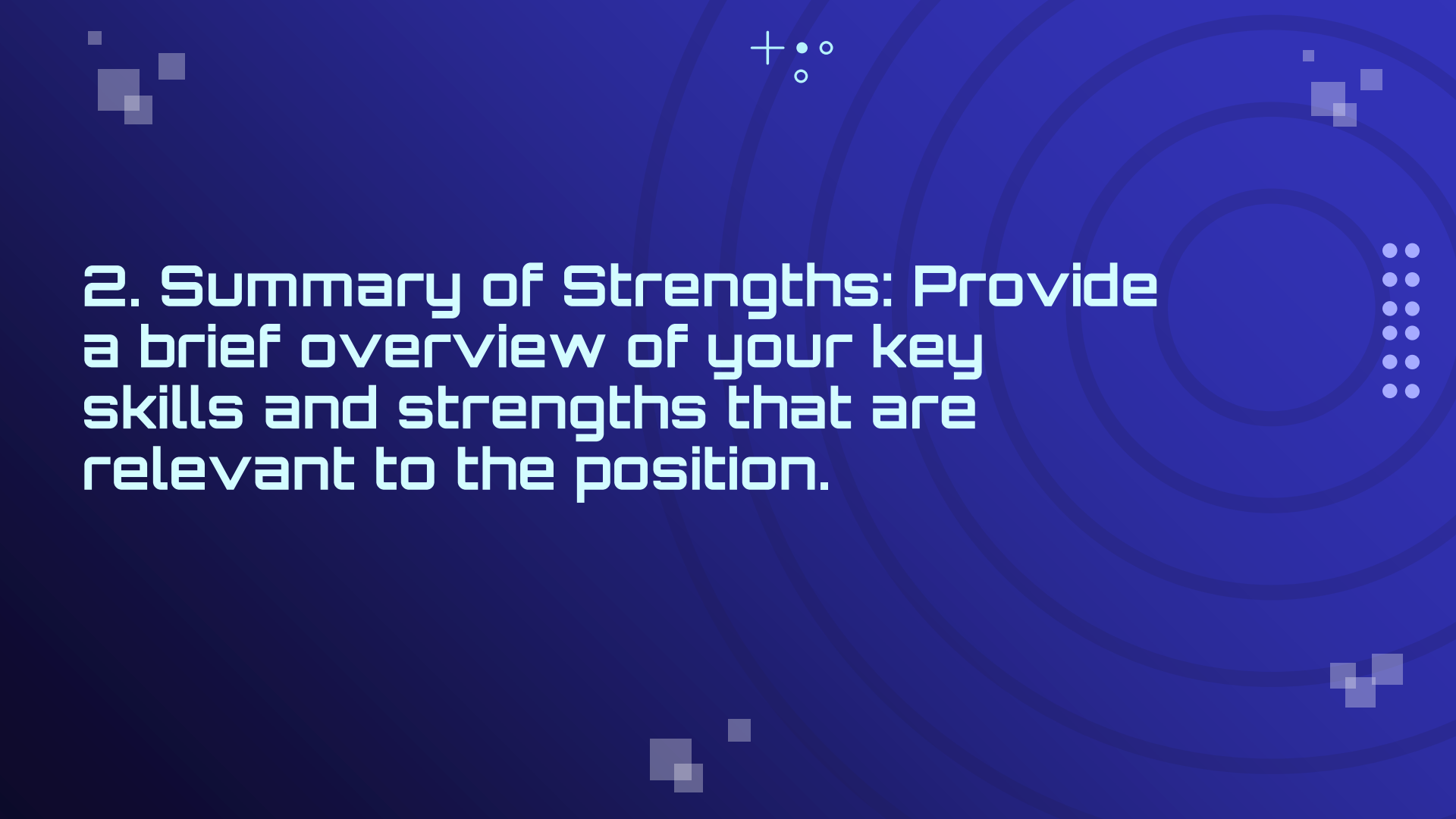




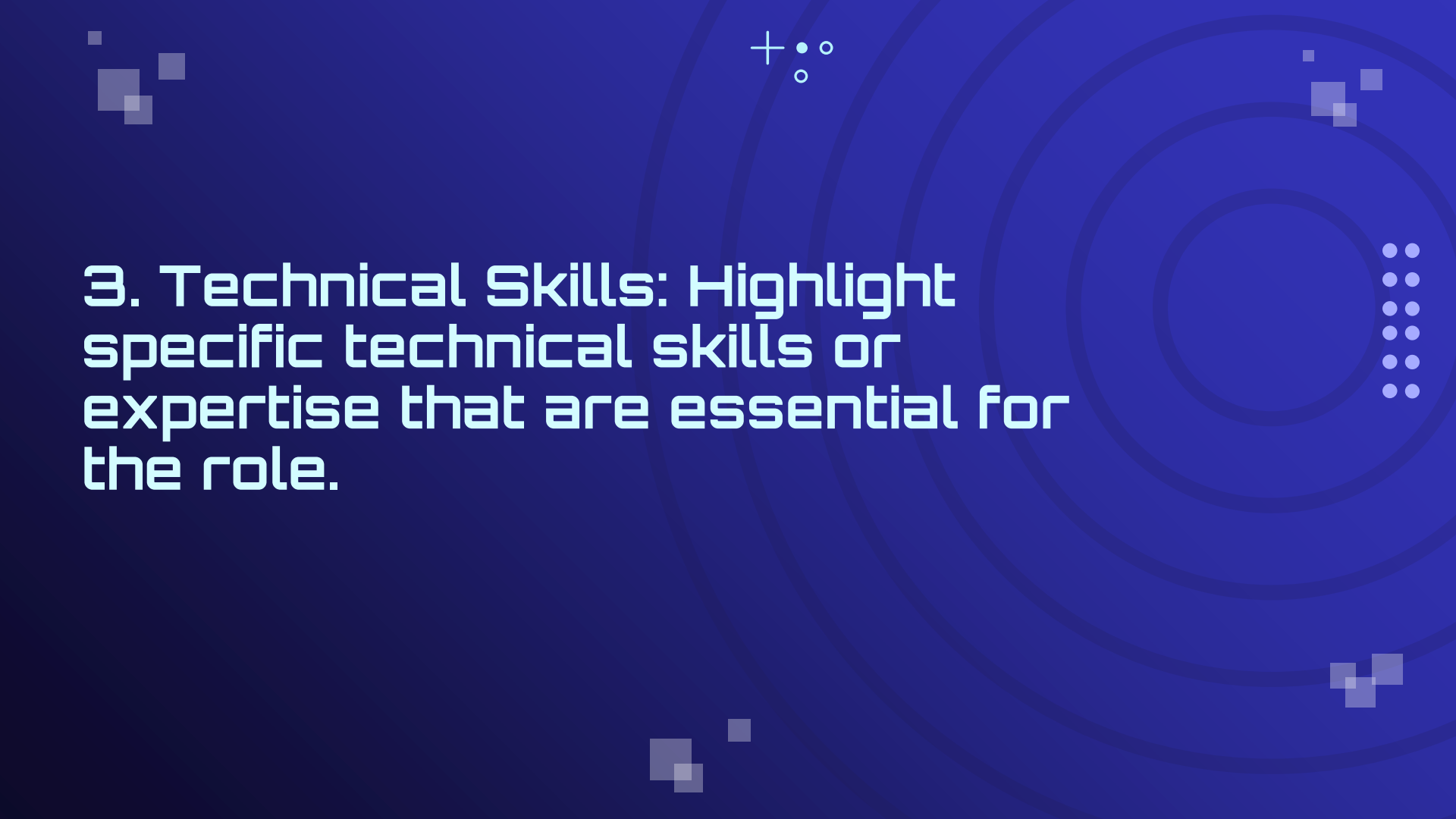
Articulating your skills during an interview is crucial as it demonstrates your qualifications and ability to perform well in the role. Here's a formula and example to help you effectively communicate your skills during an interview:



1. Introduction: Begin with a concise statement reintroducing yourself or transitioning from the previous discussion.




2. Summary of Strengths: Provide a brief overview of your key skills and strengths that are relevant to the position.



3. Technical Skills: Highlight specific technical skills or expertise that are essential for the role.



4. Soft Skills: Discuss soft skills or personal attributes that contribute to your effectiveness as a team member or leader.



5. Examples of Application:
Provide examples or anecdotes
that demonstrate how you have
applied these skills in previous
roles or experiences.



6. Value Proposition: Emphasize how your skills align with the requirements of the role and how they can contribute to the success of the team or organization.





7. Enthusiasm and Readiness:
Conclude with a statement
expressing your enthusiasm for
the opportunity to leverage your
skills in the position.

The background is a dark blue gradient. It features several concentric circles in a lighter shade of blue, centered on the right side. Scattered across the image are various pixelated squares and rectangles in different shades of blue and white. In the top center, there is a small white cross symbol followed by three small white circles. On the right side, there is a vertical column of eight small white circles.

Here is a template:



Allow me to reintroduce myself,
transitioning from our previous discussion.
My name is [Your Name], and I'm eager to
further explore how my skills align with the
requirements of the position.

In summary, my key strengths lie in [brief
overview of your key skills and strengths],
which I believe make me well-suited for the
role.



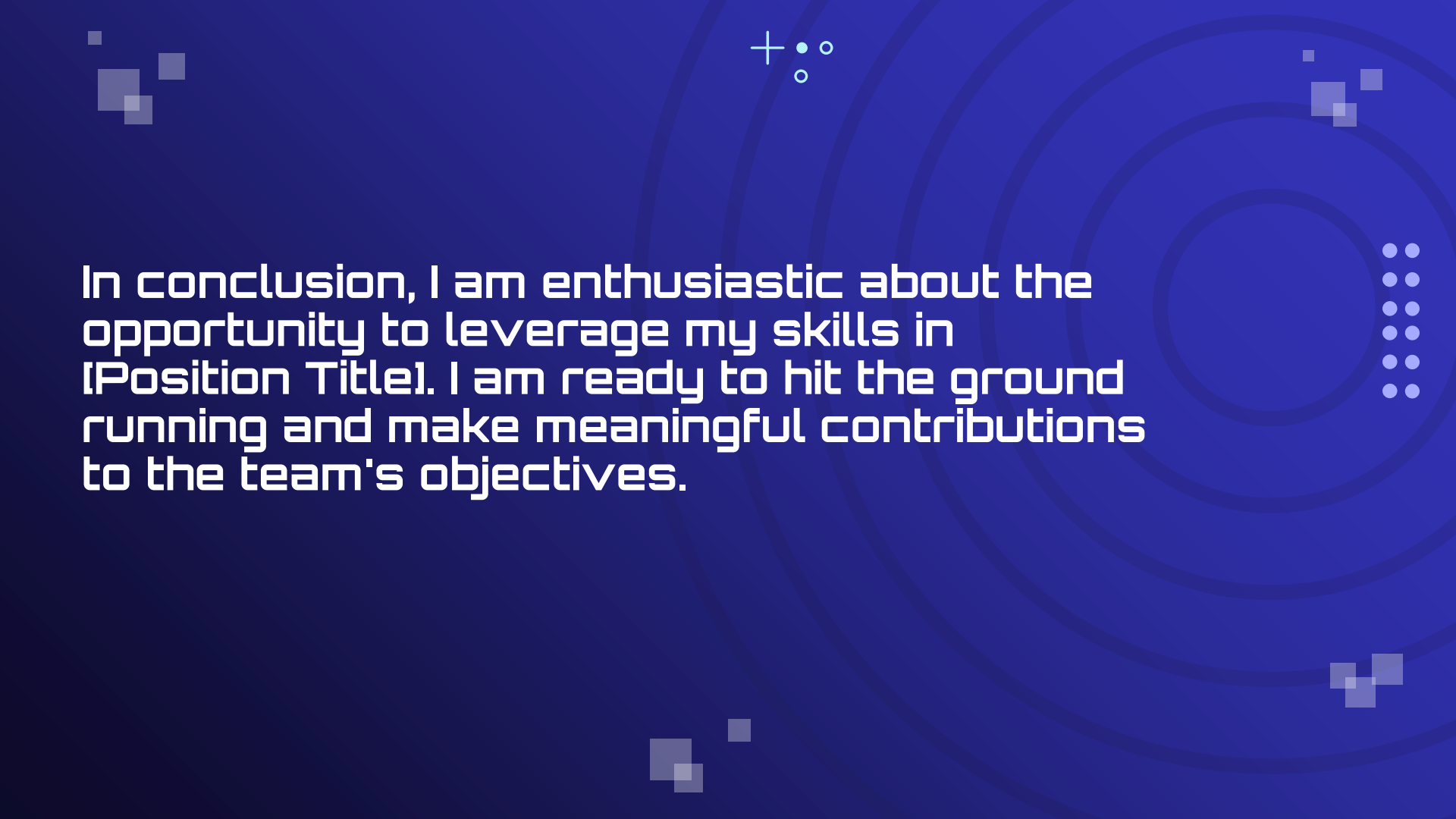
I possess expertise in [highlight specific technical skills or expertise relevant to the position], honed through [mention relevant experience or training].

Complementing my technical skills are my strong soft skills, including [discuss soft skills or personal attributes], which enable me to [mention how these attributes contribute to your effectiveness as a team member or leader].



For instance, in my previous role at [Previous Company], I utilized my [mention a specific skill] to [provide an example or anecdote demonstrating how you applied this skill effectively].

I am confident that my skills align seamlessly with the requirements of the role and can contribute significantly to the success of the team. My ability to [mention a skill relevant to the role] will enable me to [highlight how your skills can contribute to the organization's success].



In conclusion, I am enthusiastic about the opportunity to leverage my skills in [Position Title]. I am ready to hit the ground running and make meaningful contributions to the team's objectives.

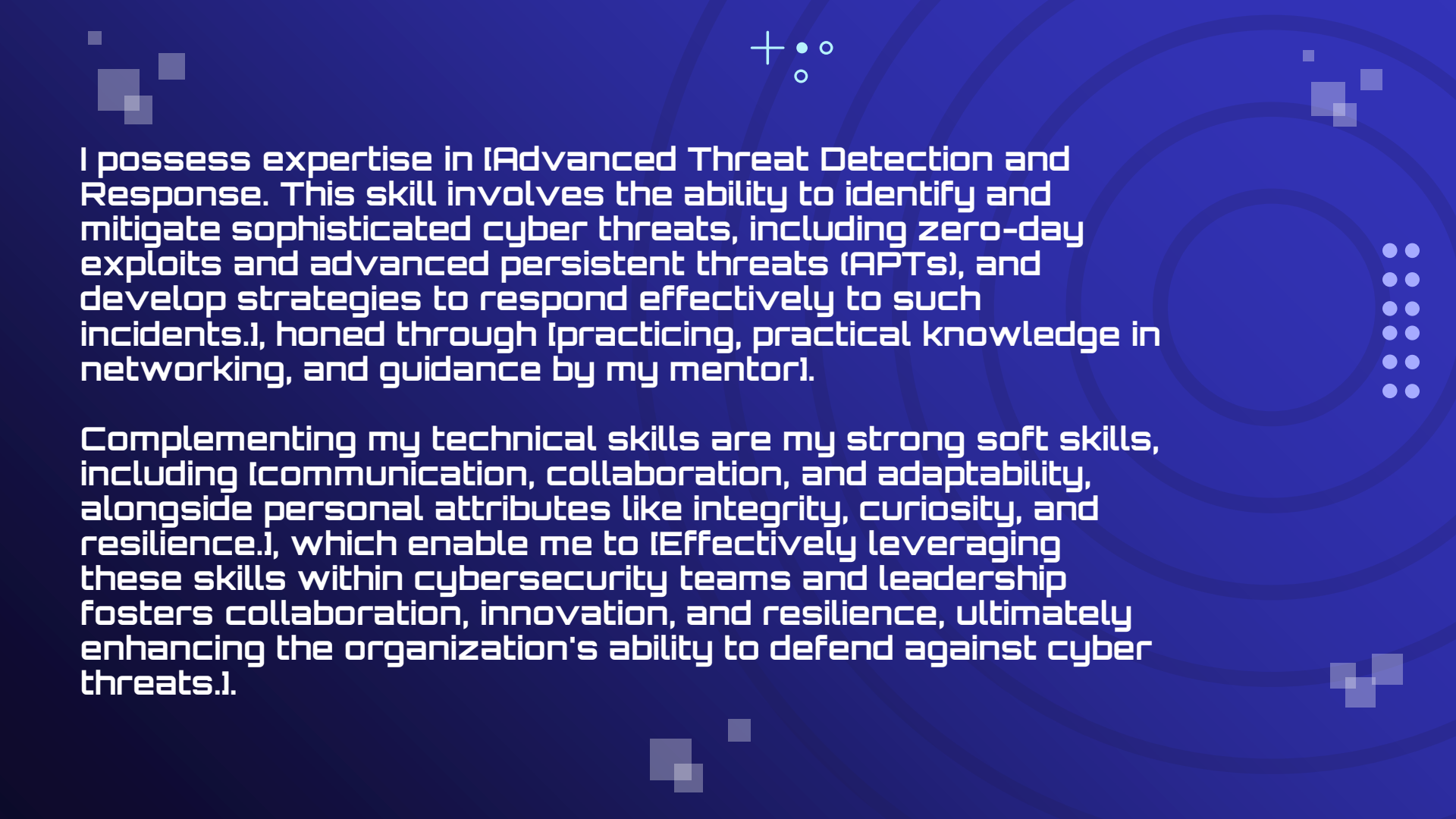
The background is a dark blue gradient. It features several concentric circles in a lighter shade of blue, centered towards the right side. Scattered throughout are various geometric shapes: small squares, a plus sign, and small circles. A prominent yellow horizontal bar is positioned in the middle-left area, containing the text 'Here is and example:'.

Here is and example:



(Reintroducing myself)

In summary, my key strengths lie in IAn effective cybersecurity professional demonstrates technical proficiency in tools and technologies, strong analytical skills for threat detection, and the ability to communicate complex security concepts to diverse audiences, alongside strengths in attention to detail, problem-solving, and a continuous learning mindset.I, which I believe make me well-suited for the role.



I possess expertise in [Advanced Threat Detection and Response. This skill involves the ability to identify and mitigate sophisticated cyber threats, including zero-day exploits and advanced persistent threats (APTs), and develop strategies to respond effectively to such incidents.], honed through [practicing, practical knowledge in networking, and guidance by my mentor].

Complementing my technical skills are my strong soft skills, including [communication, collaboration, and adaptability, alongside personal attributes like integrity, curiosity, and resilience.], which enable me to [Effectively leveraging these skills within cybersecurity teams and leadership fosters collaboration, innovation, and resilience, ultimately enhancing the organization's ability to defend against cyber threats.].



For instance, in my previous role at [Previous Company], I utilized my [Pen testing, Vulnerability Detection, Advanced Threat Detection] .

I am confident that my skills align seamlessly with the requirements of the role and can contribute significantly to the success of the team. My ability to [work as team with everyone] will enable me to [achieve growth of company and myself along with that].

In conclusion, I am enthusiastic about the opportunity to leverage my skills in [cyber security expert]. I am ready to hit the ground running and make meaningful contributions to the team's objectives.

Current And Upcoming Trends In Cyber Security



Table of contents

01.

A.I. And Maching Learning

AI detects anomalies, fortifies defenses, and predicts cyber threats

02.

IoT Devices

Secure IoT ecosystems shield against breaches and protect sensitive data.

03.

Quantum Computing

Quantum encryption bolsters cybersecurity with unbreakable cryptographic protocols

04.

Digital twins

Digital twins monitor systems, identify vulnerabilities, and preempt cyber attacks

05.

V.R and A.R

VR training simulates cyber threats, preparing defenders for real-world scenarios



This is how we intend to expound upon the subject for you.



Introduction
to the topic



Simplify the
explanation.



Protective
Measures



01. A.I And Machine learning





Artificial Intelligence (AI) is a broad field of computer science focused on creating systems that can perform tasks that typically require human intelligence. These tasks can include understanding natural language, recognizing patterns, learning from experience, problem-solving, and more. AI encompasses a variety of techniques, including machine learning, natural language processing, computer vision, robotics, and expert systems.



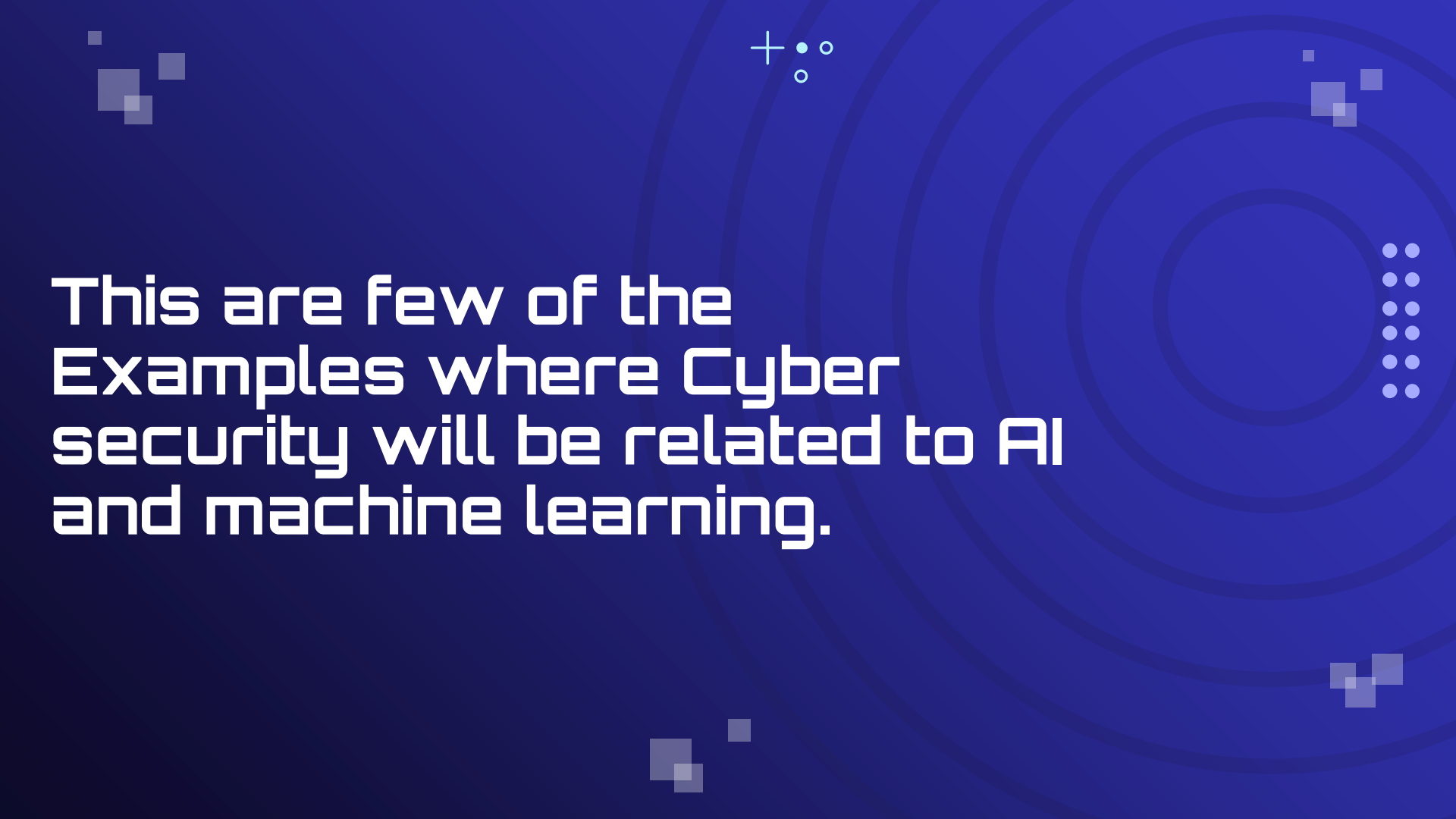
Machine Learning (ML) is a subset of AI that focuses on the development of algorithms and statistical models that enable computers to learn and improve from experience without being explicitly programmed. In machine learning, systems are trained on large datasets to recognize patterns and make predictions or decisions based on that data. There are different types of machine learning approaches, including supervised learning, unsupervised learning, and reinforcement learning, each suited to different types of tasks and data.

Artificial Intelligence (AI):

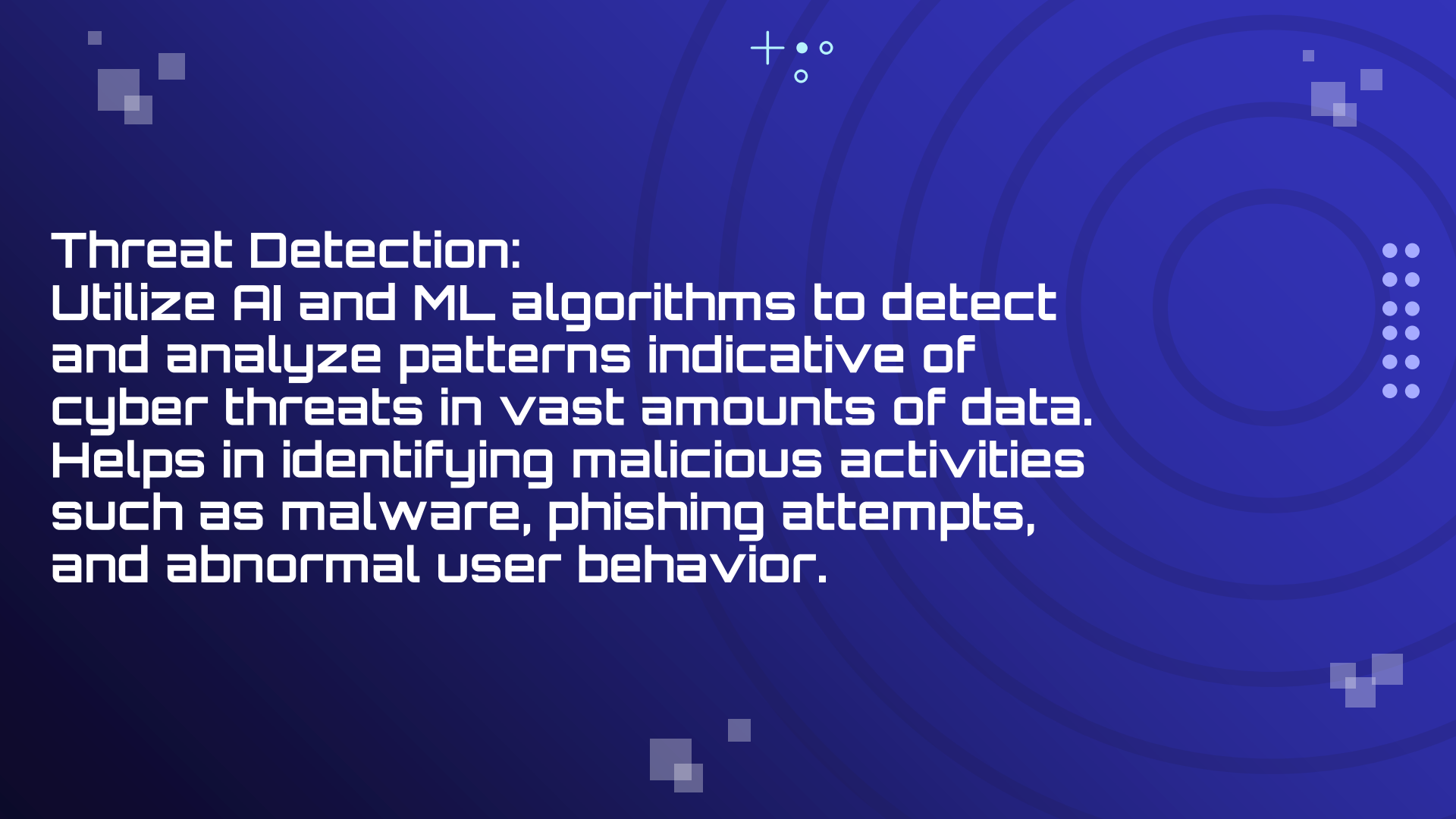
- Field of computer science.
- Focuses on creating systems with human-like intelligence.
- Tasks include natural language understanding, pattern recognition, learning, problem-solving, etc.
- Encompasses various techniques such as machine learning, natural language processing, computer vision, robotics, and expert systems.

Machine Learning (ML):

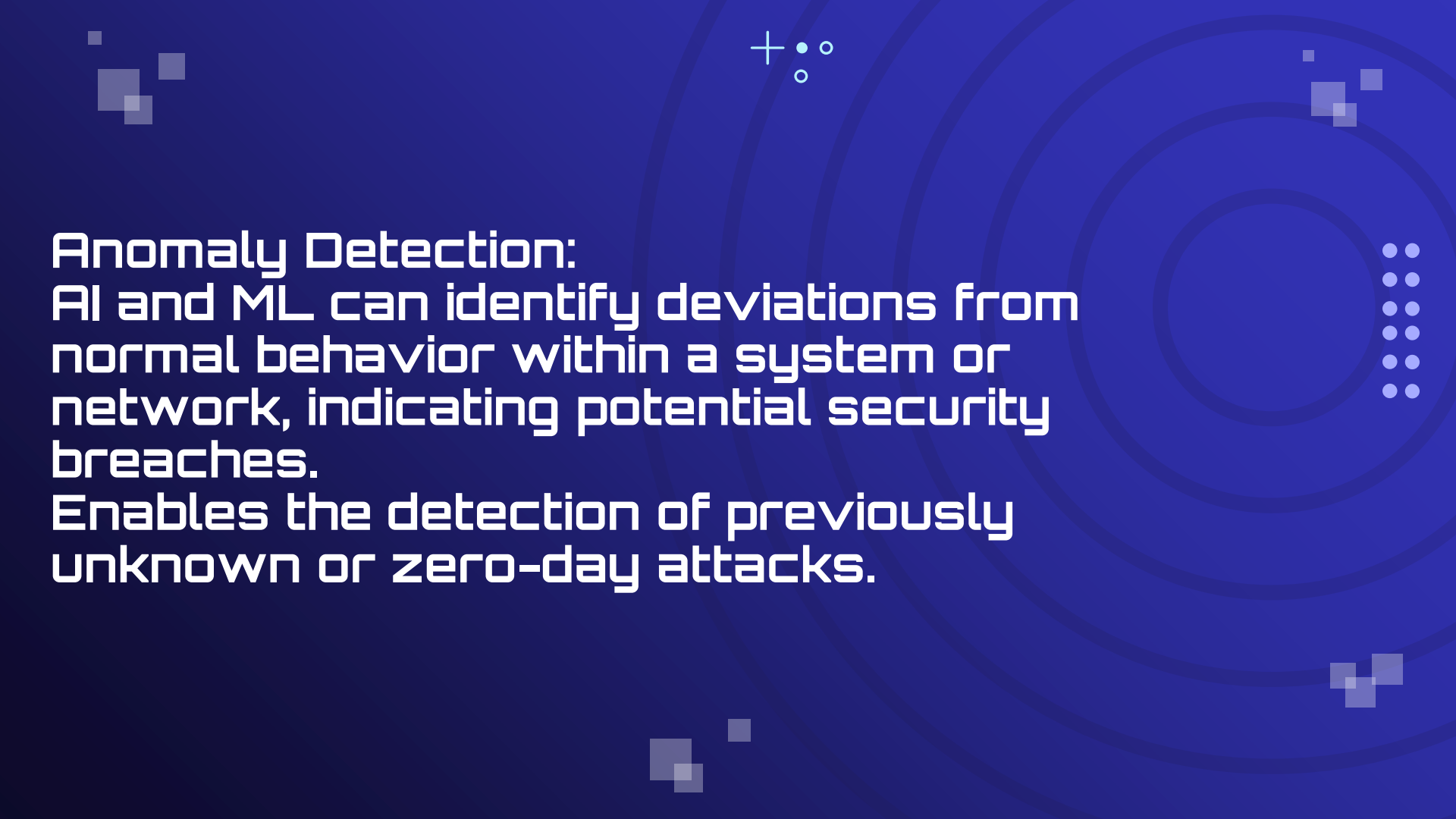
- Subset of AI.
- Concentrates on algorithms and statistical models.
- Enables computers to learn and improve from experience.
- Systems are trained on large datasets to recognize patterns.
- Types include supervised learning, unsupervised learning, and reinforcement learning.




This are few of the
Examples where Cyber
security will be related to AI
and machine learning.



Threat Detection:
Utilize AI and ML algorithms to detect and analyze patterns indicative of cyber threats in vast amounts of data. Helps in identifying malicious activities such as malware, phishing attempts, and abnormal user behavior.



Anomaly Detection:
AI and ML can identify deviations from
normal behavior within a system or
network, indicating potential security
breaches.
Enables the detection of previously
unknown or zero-day attacks.



Adaptive Security Measures:
AI-powered systems can dynamically
adapt security measures based on
evolving threats and changing attack
patterns.

Allows for real-time response and
mitigation of security risks.

The background is a dark blue gradient. It features several concentric circles in a lighter shade of blue, centered on the right side. There are also several clusters of small, semi-transparent squares and circles in various shades of blue and white, scattered across the top and bottom edges.

Some uses of AI and ML



1. Image Recognition:

AI: Systems capable of identifying objects, people, places, and activities within images or videos.

ML: Algorithms trained on labeled image datasets to classify and recognize objects accurately.

Example: Facial recognition systems used for biometric authentication, object detection in self-driving cars, or content moderation in social media platforms.



2. Natural Language Processing (NLP):

AI: Technologies enabling computers to understand, interpret, and generate human language.

ML: Algorithms trained on textual data to perform tasks such as sentiment analysis, language translation, and speech recognition.

Example: Chatbots providing customer support, virtual assistants like Siri or Alexa understanding and responding to voice commands, or language translation services like Google Translate.



3. Autonomous Vehicles:

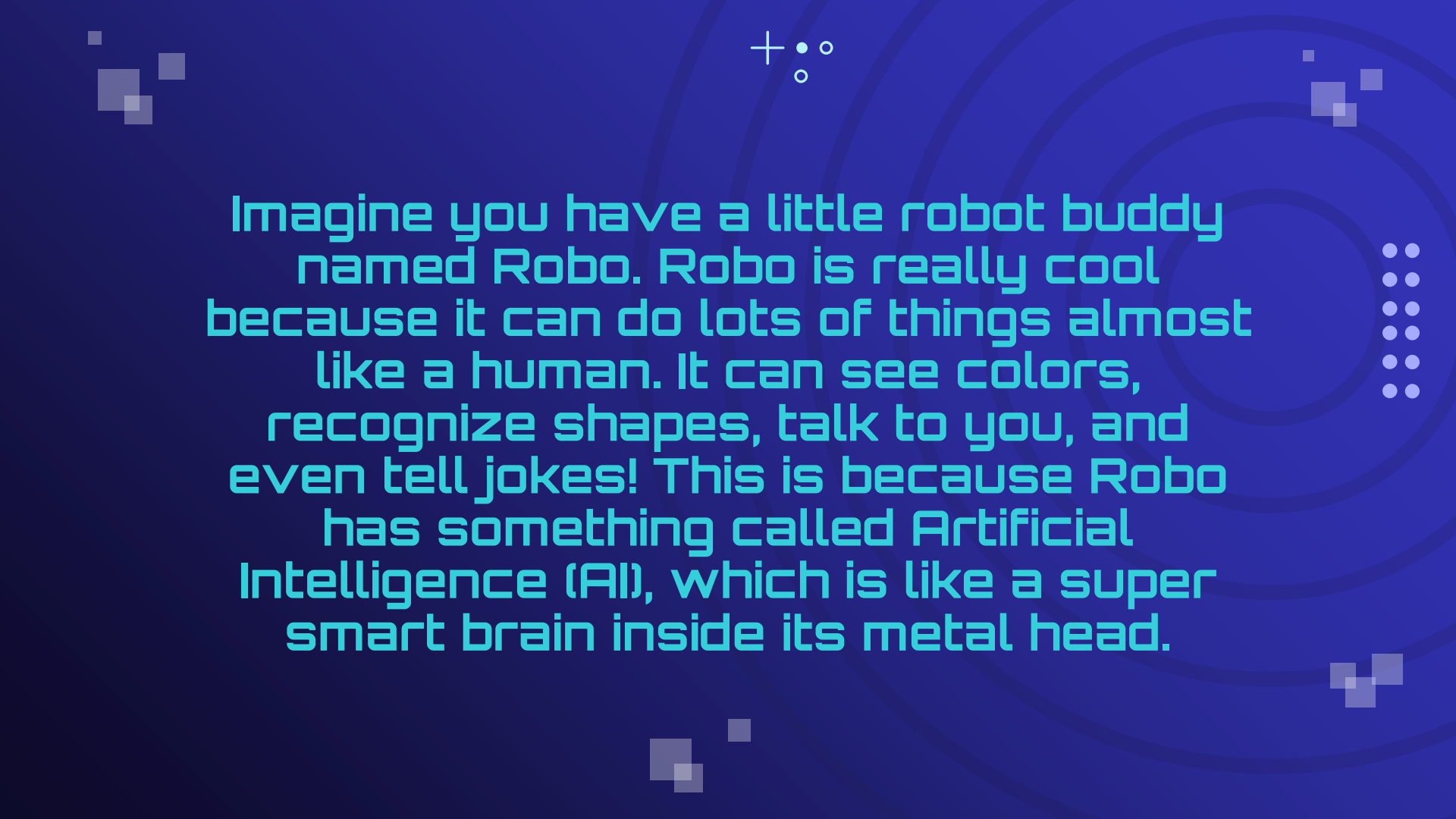
AI: Systems enabling vehicles to perceive their environment and make decisions without human intervention.

ML: Algorithms trained on sensor data to recognize objects, predict movement patterns, and navigate safely.

Example: Self-driving cars using AI and ML to detect pedestrians, other vehicles, and road signs, while making real-time decisions to navigate roads and avoid accidents.



If you Didn't Get the idea
About AI and ML,
Then here I am for you.

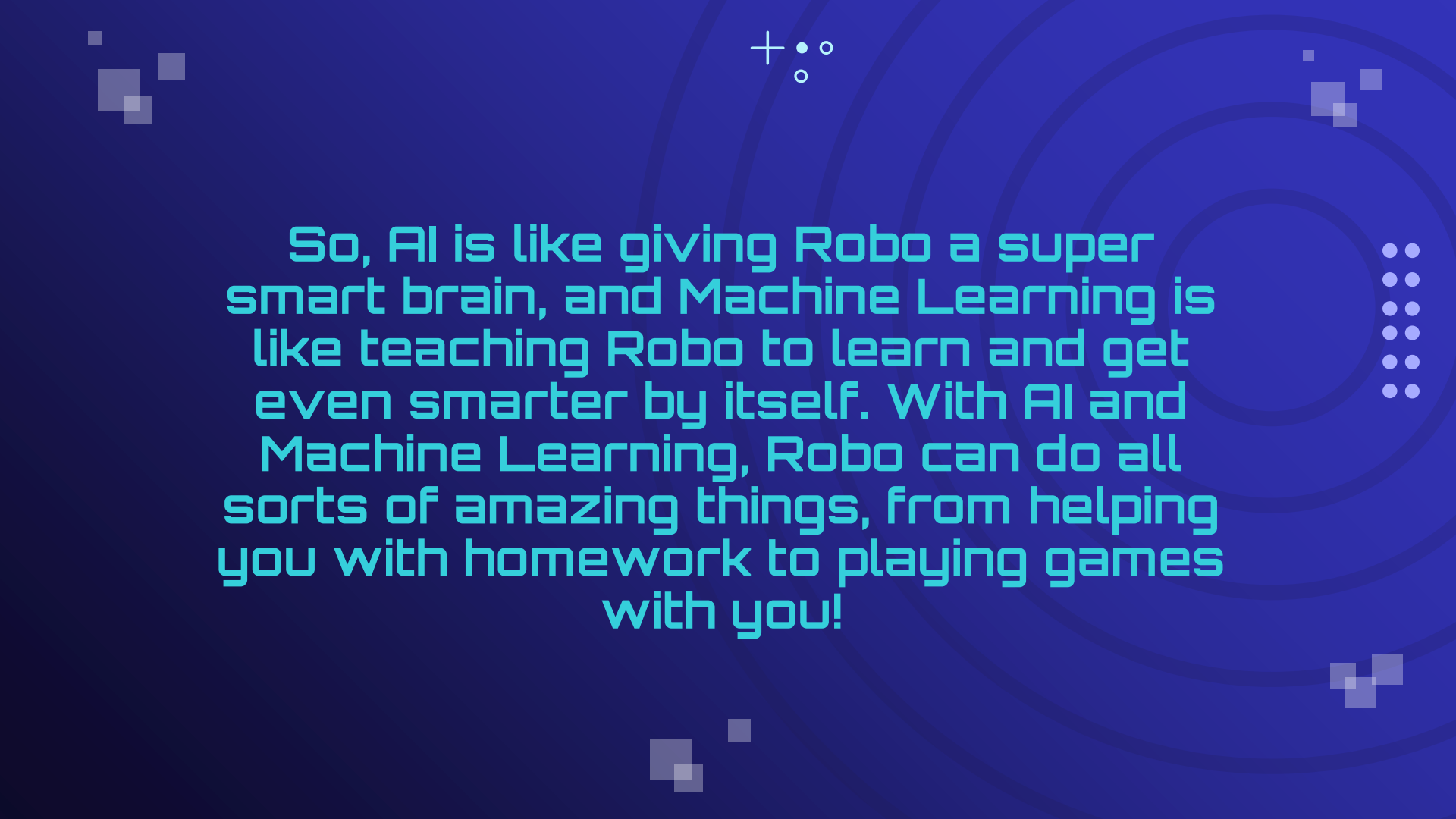


Imagine you have a little robot buddy named Robo. Robo is really cool because it can do lots of things almost like a human. It can see colors, recognize shapes, talk to you, and even tell jokes! This is because Robo has something called Artificial Intelligence (AI), which is like a super smart brain inside its metal head.

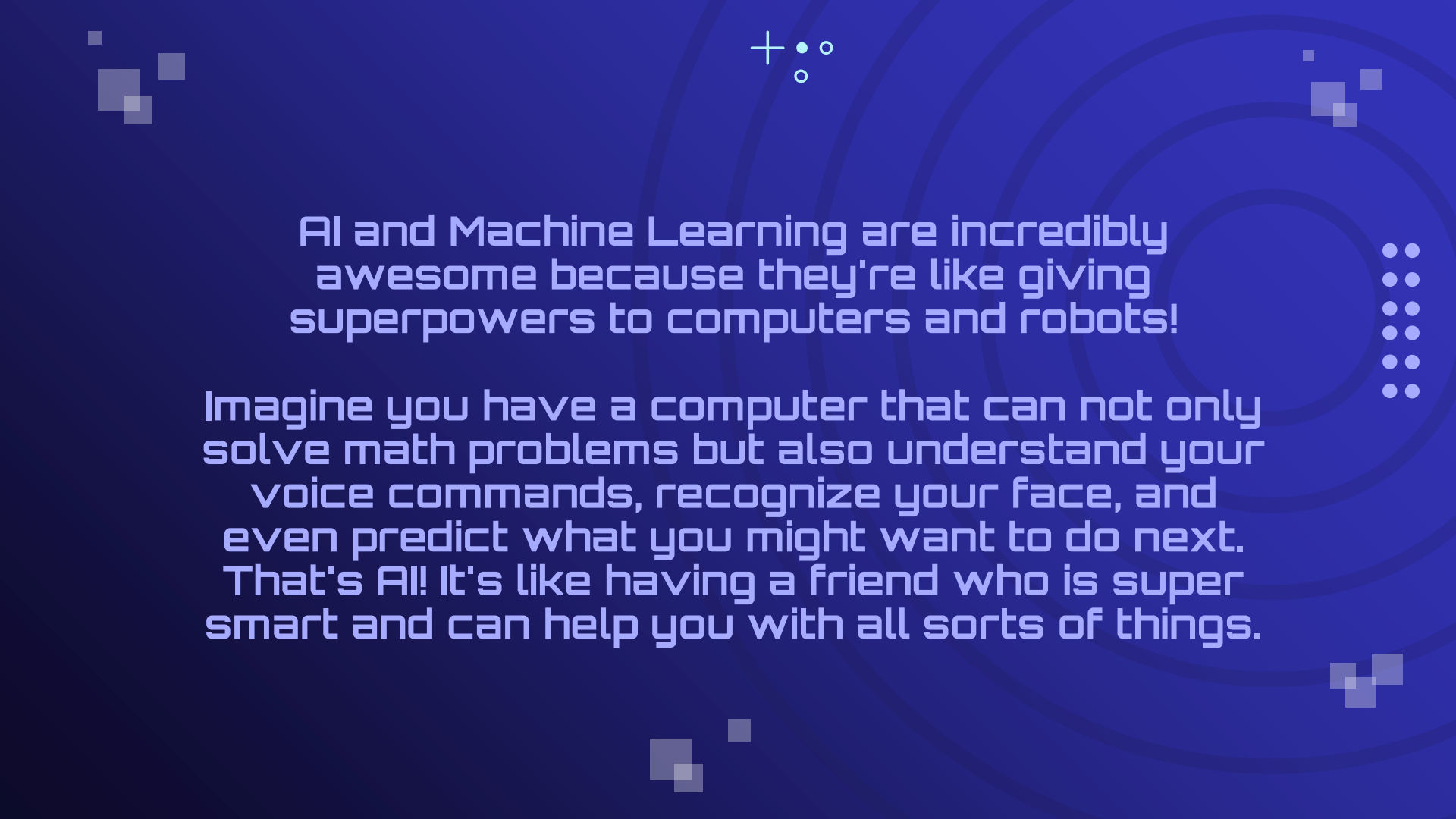


Now, let's talk about Machine Learning (ML). Imagine you want Robo to get even better at some tasks, like recognizing different types of fruits. Instead of teaching Robo about every single fruit out there, you can show it lots of pictures of fruits and tell Robo what each one is. Then, Robo can learn from those pictures and figure out by itself how to recognize other fruits it hasn't seen before.





So, AI is like giving Robo a super smart brain, and Machine Learning is like teaching Robo to learn and get even smarter by itself. With AI and Machine Learning, Robo can do all sorts of amazing things, from helping you with homework to playing games with you!



AI and Machine Learning are incredibly awesome because they're like giving superpowers to computers and robots!

Imagine you have a computer that can not only solve math problems but also understand your voice commands, recognize your face, and even predict what you might want to do next. That's AI! It's like having a friend who is super smart and can help you with all sorts of things.



And then there's Machine Learning, which is like magic training for computers. You can show a computer lots and lots of examples, like pictures of cats and dogs, and it will learn on its own how to tell them apart. It's like teaching your pet robot new tricks without having to tell it every single detail!





With AI and Machine Learning, computers can do things we never imagined possible. They can help doctors diagnose diseases faster, make cars drive themselves safely, recommend movies you'll love, and even create art! The more they learn, the better they get at helping us and making our lives easier and more fun. That's why AI and Machine Learning are so incredibly awesome!



The background is a dark blue gradient. It features several faint, concentric circles centered on the right side. Scattered across the image are various pixelated squares and rectangles in shades of light blue and white. In the top center, there is a small white symbol consisting of a plus sign and three dots. On the right side, there is a vertical column of seven small white dots.

Can it be
dangerous?



While AI and Machine Learning
bring incredible benefits, they
also introduce new challenges
and risks, especially in the realm
of cybersecurity.

The background is a solid dark blue. It features several concentric circles of varying shades of blue, centered towards the right side. There are also several small, light blue squares scattered across the background, some of which are slightly offset or overlapping. In the top center, there is a small white graphic consisting of a plus sign and three small circles. On the right side, there is a vertical column of eight small white circles.

Sophisticated Attacks:

Hackers can use AI to develop more advanced and targeted cyber attacks. For example, AI-powered malware could adapt its behavior to evade detection by traditional security measures.

Automated Attacks:

AI can automate and scale attacks, allowing cybercriminals to launch large-scale assaults without human intervention. This includes activities like generating phishing emails, spreading malware, or conducting reconnaissance on potential targets.



Adversarial Attacks:

AI systems themselves can be vulnerable to manipulation. Adversaries could use techniques like adversarial examples to deceive AI algorithms, leading to incorrect decisions or compromising security systems.

Data Privacy Concerns:

AI and ML algorithms rely heavily on data for training and decision-making. However, the misuse or compromise of sensitive data could lead to privacy breaches, identity theft, or unauthorized access to personal information.



Bias and Discrimination:

AI algorithms can inadvertently perpetuate biases present in the data they are trained on. In cybersecurity, biased algorithms may lead to discriminatory outcomes, such as profiling certain groups or unfairly flagging individuals as security risks.

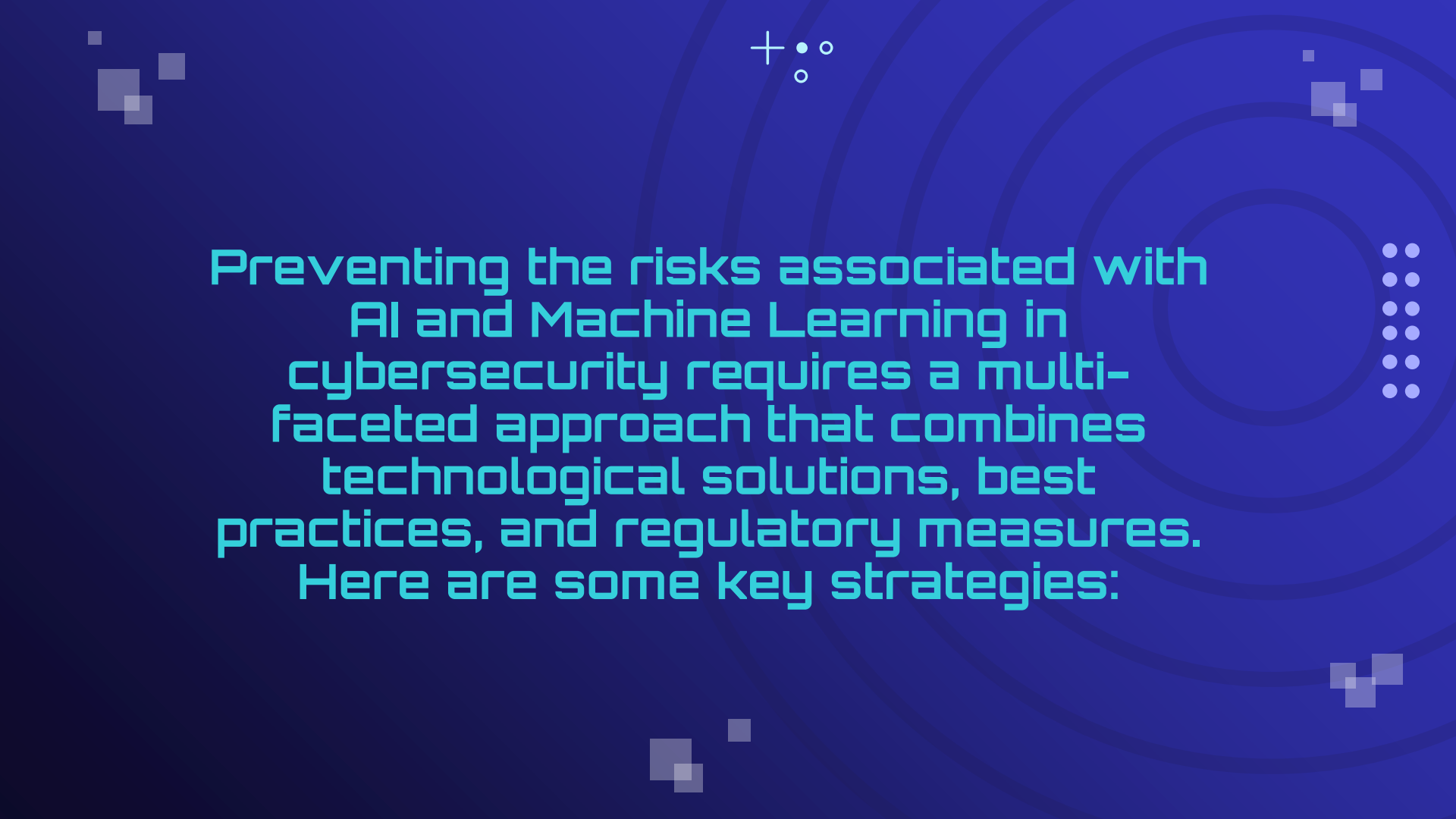
Misinformation and Deepfakes:

AI technologies can generate highly realistic fake content, including text, images, and videos. This poses significant challenges for cybersecurity, as deepfakes and misinformation can be used to spread false narratives, manipulate public opinion, or discredit individuals and organizations.



And Many more.
terrifying Right?

But Don't you worry here are some
relive for you.



Preventing the risks associated with
AI and Machine Learning in
cybersecurity requires a multi-
faceted approach that combines
technological solutions, best
practices, and regulatory measures.
Here are some key strategies:



Robust Security Measures:

Implement strong cybersecurity measures, including firewalls, encryption, access controls, and intrusion detection systems, to protect against AI-driven attacks and data breaches.

AI-Powered Defense Systems:

Deploy AI-driven security solutions that can detect and mitigate emerging threats in real-time. This includes using AI for threat detection, behavioral analysis, anomaly detection, and automated incident response.



Data Privacy and Governance:

Adhere to data privacy regulations such as GDPR, CCPA, and HIPAA to protect sensitive information from unauthorized access and misuse. Implement data governance practices to ensure the ethical and responsible use of AI technologies.

Bias Mitigation and Fairness:

Address bias and discrimination in AI algorithms by conducting thorough testing, validation, and bias mitigation techniques during model development. Promote fairness and transparency in AI systems to mitigate risks of unintended consequences.



Education and Awareness:

Educate employees, stakeholders, and the general public about the risks and implications of AI in cybersecurity. Foster awareness of common threats, best practices, and security hygiene measures to reduce vulnerabilities and promote a culture of cybersecurity.

Collaboration and Information Sharing:

Foster collaboration and information sharing among cybersecurity professionals, researchers, industry partners, and government agencies to stay informed about emerging threats and develop effective countermeasures.

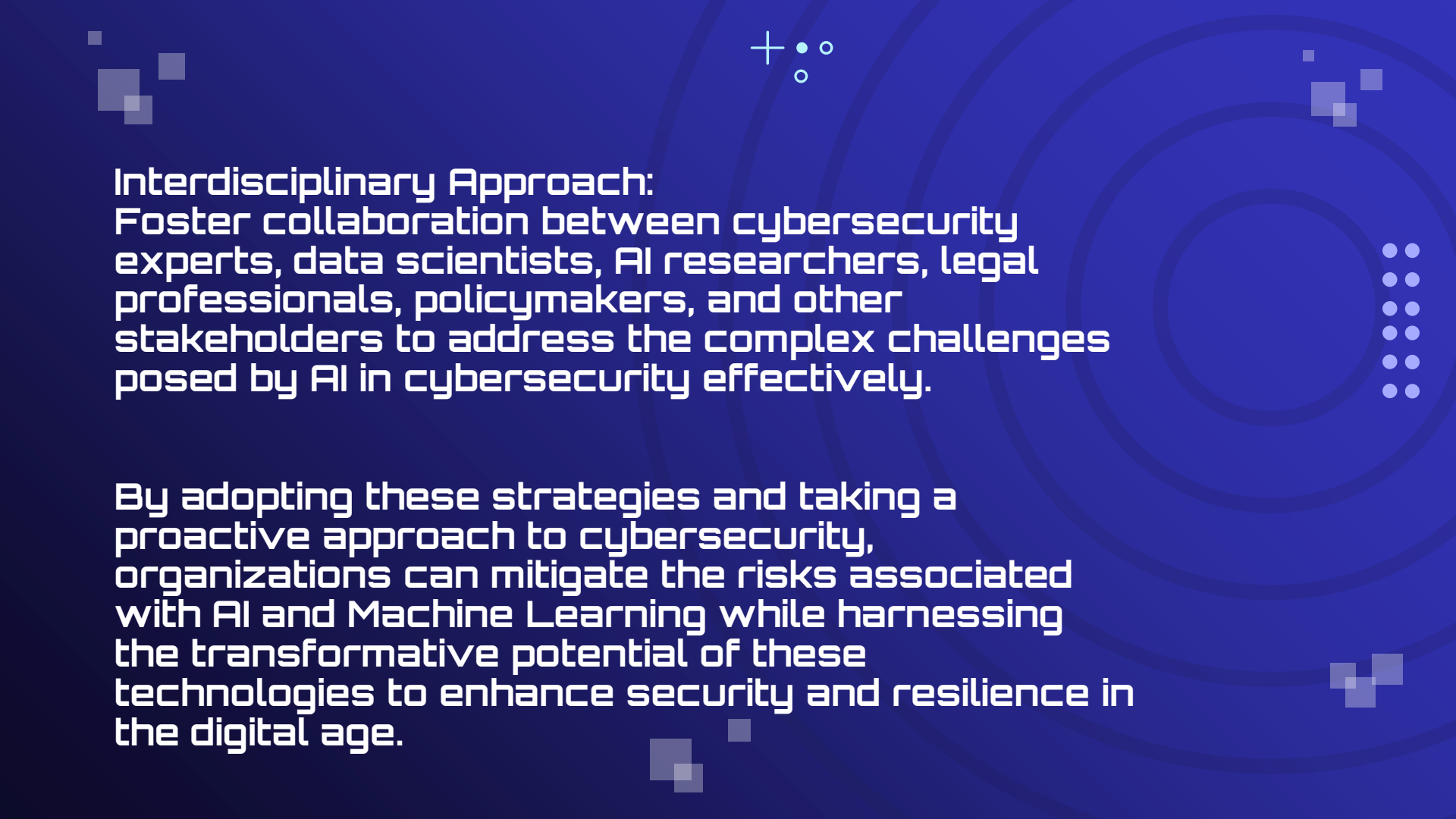
The background is a solid dark blue. It features several concentric circles in a lighter shade of blue, centered on the right side. There are also several small, light blue squares scattered across the background, some in the top left, some in the top right, and some in the bottom right. A small white graphic consisting of a plus sign and three dots is located in the top center.

Regulatory Frameworks:

Advocate for regulatory frameworks and standards that promote the responsible development and deployment of AI technologies in cybersecurity. This includes establishing guidelines for AI ethics, accountability, transparency, and governance.

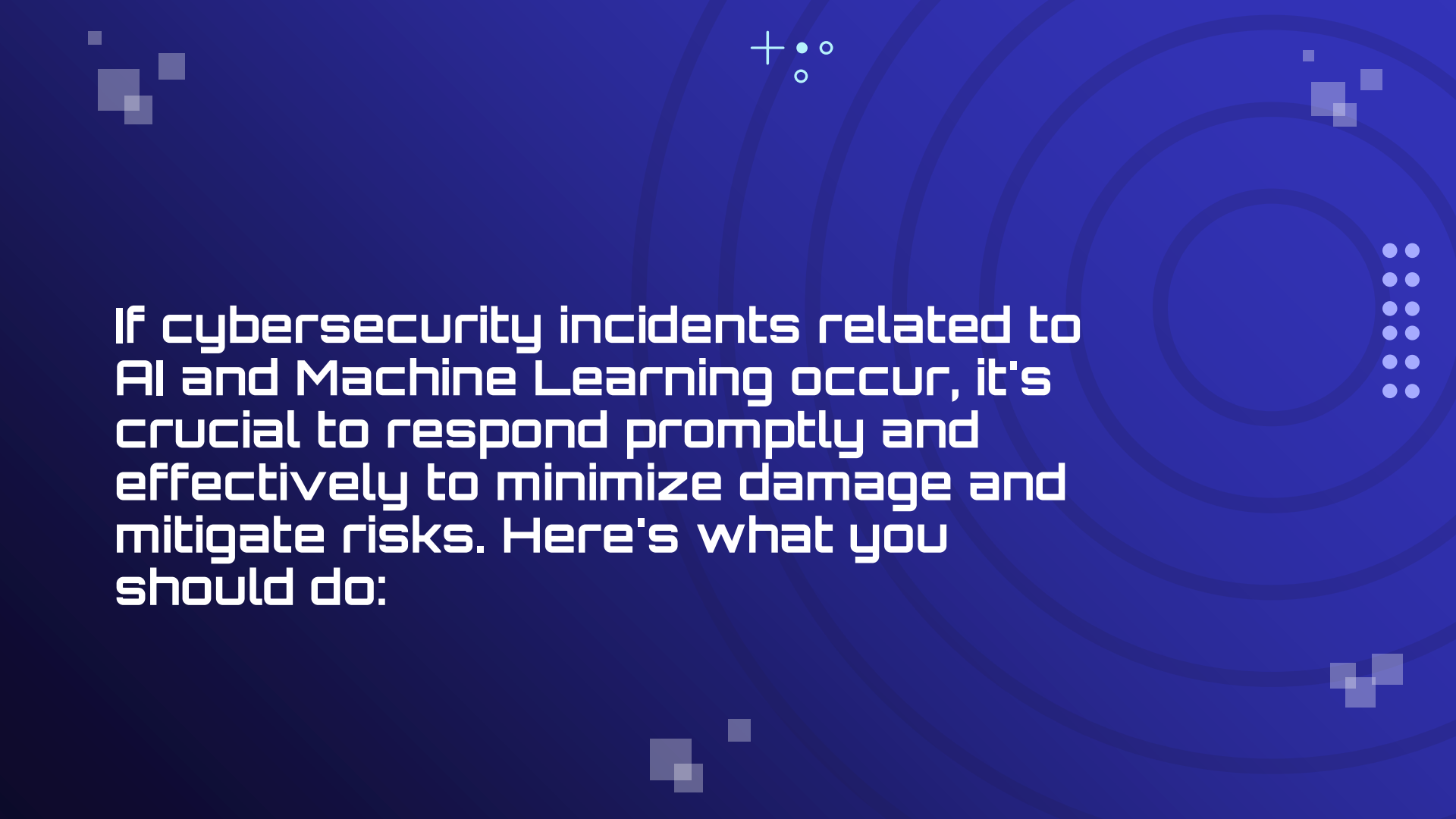
Continuous Monitoring and Adaptation:

Continuously monitor AI systems for vulnerabilities, anomalies, and adversarial attacks. Implement mechanisms for adaptive security measures and rapid response to evolving threats in real-time.



Interdisciplinary Approach:
Foster collaboration between cybersecurity experts, data scientists, AI researchers, legal professionals, policymakers, and other stakeholders to address the complex challenges posed by AI in cybersecurity effectively.

By adopting these strategies and taking a proactive approach to cybersecurity, organizations can mitigate the risks associated with AI and Machine Learning while harnessing the transformative potential of these technologies to enhance security and resilience in the digital age.



If cybersecurity incidents related to AI and Machine Learning occur, it's crucial to respond promptly and effectively to minimize damage and mitigate risks. Here's what you should do:



Containment:

Immediately isolate affected systems or data to prevent the spread of the incident to other parts of the network. Disable compromised accounts or services to limit unauthorized access.

Assessment:

Conduct a thorough assessment of the situation to determine the scope and impact of the incident. Identify the nature of the AI-related threat or vulnerability and assess its potential implications for the organization.



Communication:

Notify relevant stakeholders, including IT teams, cybersecurity experts, senior management, legal counsel, and regulatory authorities, about the incident. Maintain transparent and timely communication to coordinate response efforts and manage expectations.

Forensic Analysis:

Perform forensic analysis to gather evidence, identify the root cause of the incident, and understand the tactics, techniques, and procedures (TTPs) employed by adversaries. Preserve digital evidence for future investigations and legal proceedings.



Monitoring and Recovery:

Continuously monitor systems and networks for signs of further compromise or malicious activity. Restore affected systems and data from backups, if available, to resume normal operations and minimize disruption to business operations.

Post-Incident Analysis:

Conduct a post-incident analysis to evaluate the effectiveness of the response efforts, identify lessons learned, and implement corrective actions to prevent similar incidents in the future. Document findings and recommendations for future reference and improvement.



Regulatory Compliance:

Ensure compliance with regulatory requirements and obligations related to cybersecurity incidents, data breaches, and privacy breaches. Report the incident to relevant regulatory authorities and stakeholders in accordance with applicable laws and regulations.

Continuous Improvement:

Use the incident as an opportunity to enhance cybersecurity practices, strengthen defenses, and improve resilience against future AI-related threats. Incorporate lessons learned into cybersecurity training, policies, procedures, and risk management practices to better prepare for future incidents.

02.

IoT Devices





IoT stands for the "Internet of Things." It refers to a network of interconnected devices that can communicate and exchange data with each other over the internet, without requiring human-to-human or human-to-computer interaction. These devices are embedded with sensors, software, and other technologies that enable them to collect, transmit, and receive data, as well as perform specific functions or tasks.





Here are some examples of IoT devices:

1. Smart thermostats
2. Fitness trackers
3. Smart lighting systems
4. Connected refrigerators
5. Wearable medical devices
6. Smart doorbell cameras
7. Industrial sensors
8. Smart locks
9. Remote patient monitoring devices
10. Connected vehicles



The background is a dark blue gradient. It features several concentric circles in a lighter shade of blue, centered towards the right side of the image. Scattered throughout the background are various pixelated shapes, including small squares and a cluster of dots in the top right. In the top center, there is a small white icon consisting of a plus sign and three dots.

IoT and cybersecurity
are closely linked
because:



More Devices, More Risk: The increase in IoT devices means more potential entry points for cyberattacks.

Device Vulnerabilities: Many IoT devices lack strong security features, making them easy targets for hackers.

Privacy Concerns: IoT devices collect sensitive data, raising privacy risks if not properly secured.





Botnet Threats: Compromised IoT devices can be used to launch large-scale cyberattacks.

Supply Chain Risks: Manufacturing and distribution processes can introduce vulnerabilities in IoT devices.

Interconnected Networks: IoT devices communicate with each other, creating opportunities for cyber threats to spread.
Lack of Standards: There are no consistent security standards for IoT devices, making it hard to assess and mitigate risks.



The background is a dark blue gradient. On the right side, there are several concentric circles of varying shades of blue. Scattered across the image are various geometric shapes: small squares, a plus sign, and small circles. A cluster of small circles is located near the top center, and a vertical column of small circles is on the right side.

Making it a little bit
easier for you.



imagine you have a bunch of special toys—let's call them "magic toys." These toys can do really cool things like talking to each other and listening to your commands. They're like your own little team of helpers!

Now, these magic toys are connected to each other through invisible strings called "the internet." It's like they're all holding hands and talking to each other, even if they're far apart.

So, the Internet of Things, or "IoT" for short, is like having all these magic toys working together to do special tasks, like turning on lights when it gets dark or telling you if your plants need water. They're all connected and helping each other out, making your life a little easier and more fun!





IoT devices are incredibly awesome because they can do so many helpful things to make our lives easier and more fun! Here's why they're so cool:





Convenience: IoT devices can automate tasks and make everyday activities more convenient. For example, smart thermostats can adjust the temperature in your home automatically, and smart lights can turn on and off based on your schedule.

Efficiency: They help us use resources more efficiently. Smart appliances, like washing machines and refrigerators, can save energy and water by optimizing their usage based on our needs.



Safety and Security: IoT devices can enhance safety and security in our homes. Smart cameras and doorbells allow us to monitor our homes remotely, while smart locks provide convenient and secure access control.

Health and Wellness: IoT devices can help us lead healthier lives. Wearable fitness trackers can monitor our physical activity, sleep patterns, and even our heart rate, providing valuable insights to improve our health and wellness.



Entertainment: They add fun and entertainment to our lives. Smart speakers can play our favorite music or tell us jokes, while smart TVs can stream our favorite shows and movies with just a voice command.

Environmental Impact: IoT devices can contribute to a more sustainable future. Smart irrigation systems can conserve water by watering plants only when needed, and smart energy meters can help us track and reduce our energy consumption.



Innovation: They drive innovation and creativity. IoT technology is constantly evolving, leading to new and exciting applications that improve our quality of life and push the boundaries of what's possible.





Here is the example:

One example of IoT-related cybersecurity risk is when hackers take control of many IoT devices, like smart cameras or routers, and use them to launch massive cyberattacks, causing websites or online services to crash. This happens because hackers exploit vulnerabilities in these devices, turning them into powerful weapons without their owners even knowing.









The danger posed by
IoT-related
cybersecurity risks is
significant and
growing. Here's why:





Widespread Impact: IoT devices are everywhere, from homes and businesses to critical infrastructure like power grids and healthcare systems. If compromised, they can be used to launch large-scale attacks that disrupt essential services and infrastructure, causing widespread chaos and economic damage.





Difficult to Secure: Many IoT devices lack basic security features and are difficult to update or patch. This makes them vulnerable to exploitation by cybercriminals, who can easily breach poorly secured devices and use them as entry points into networks or as tools in coordinated attacks.





Distributed Nature: IoT attacks can be distributed across thousands or even millions of devices, making them difficult to detect and mitigate. Traditional cybersecurity measures may be insufficient to defend against attacks that originate from such a large and diverse pool of compromised devices.





To prevent IoT-related cybersecurity risks:

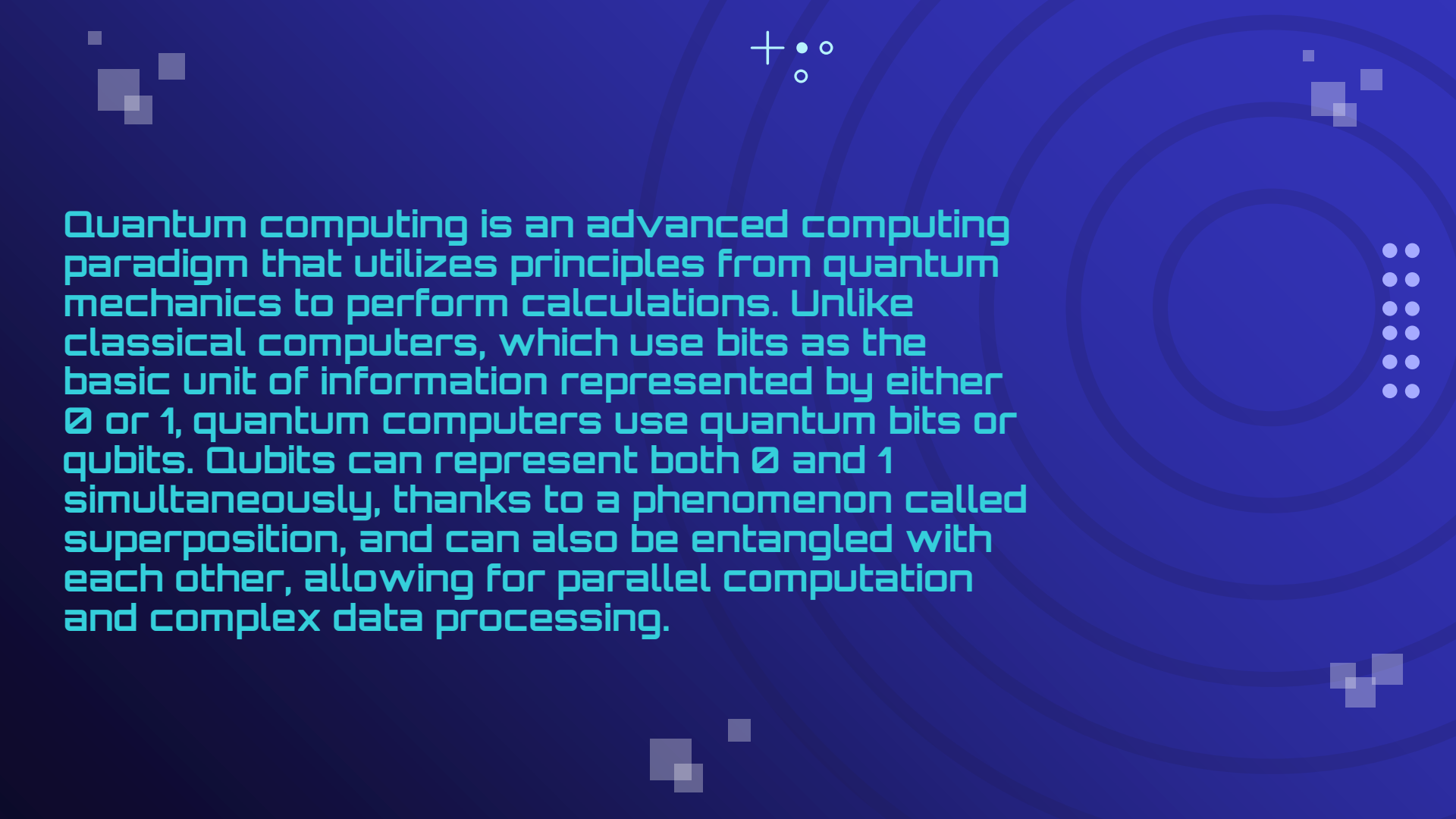
1. **Secure Development:** Manufacturers should prioritize security features in IoT devices.
2. **Regular Updates:** Ensure devices receive frequent software updates to patch vulnerabilities.
3. **Strong Authentication:** Implement strong passwords and two-factor authentication to prevent unauthorized access.
4. **Network Segmentation:** Separate IoT devices onto different network segments to limit the impact of a breach.



03.

Quantum Computing





Quantum computing is an advanced computing paradigm that utilizes principles from quantum mechanics to perform calculations. Unlike classical computers, which use bits as the basic unit of information represented by either 0 or 1, quantum computers use quantum bits or qubits. Qubits can represent both 0 and 1 simultaneously, thanks to a phenomenon called superposition, and can also be entangled with each other, allowing for parallel computation and complex data processing.



Here are some shorter examples of potential applications for quantum computing:

Cryptography: Breaking traditional encryption and enabling secure communication with quantum cryptography.

Optimization: Solving complex optimization problems like route planning and supply chain management.

Drug Discovery: Accelerating the discovery of new drugs and materials through accurate molecular simulations.



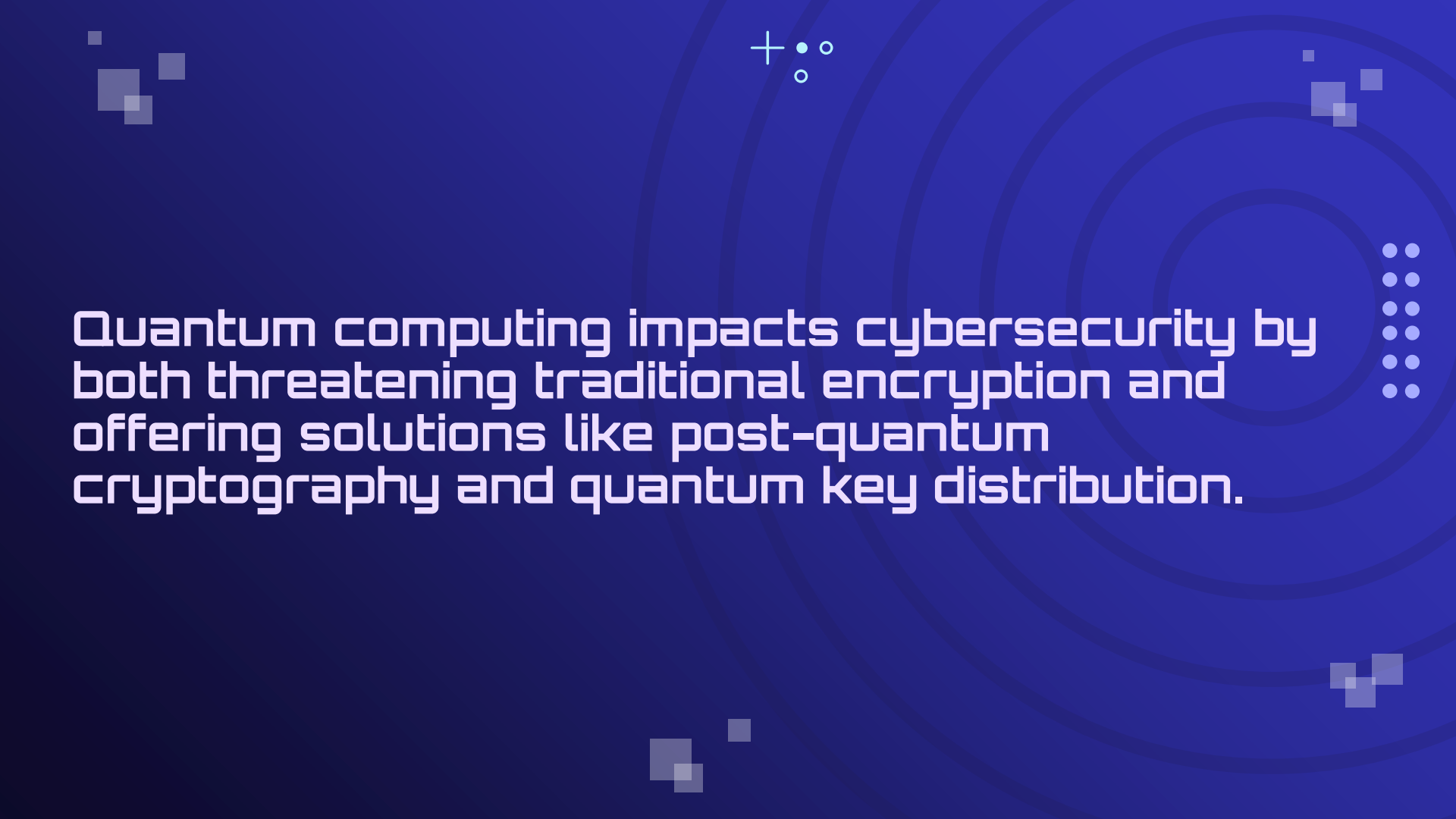
The background features a dark blue gradient with several concentric circles in a lighter shade of blue. Scattered throughout are various geometric shapes, including squares and circles of different sizes and colors (light blue, white, and dark blue).

Machine Learning: Enhancing machine learning algorithms for better pattern recognition and data analysis.


Material Science: Designing new materials with unique properties for electronics and energy storage.

Financial Modeling: Improving risk assessment and financial modeling for more accurate predictions.

Climate Modeling: Enhancing climate modeling and weather forecasting for better predictions of extreme events and climate change impacts.



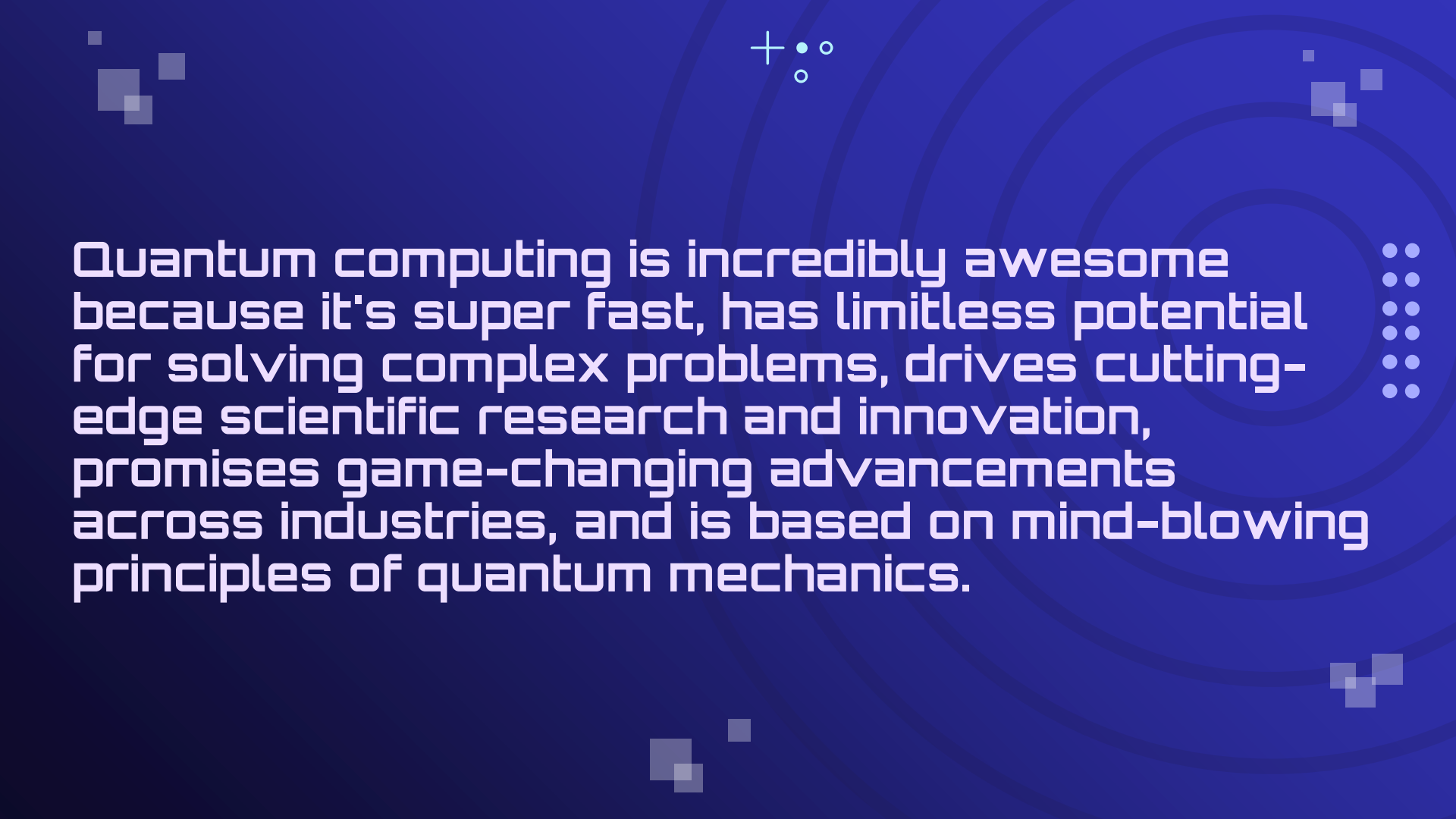
Quantum computing impacts cybersecurity by both threatening traditional encryption and offering solutions like post-quantum cryptography and quantum key distribution.



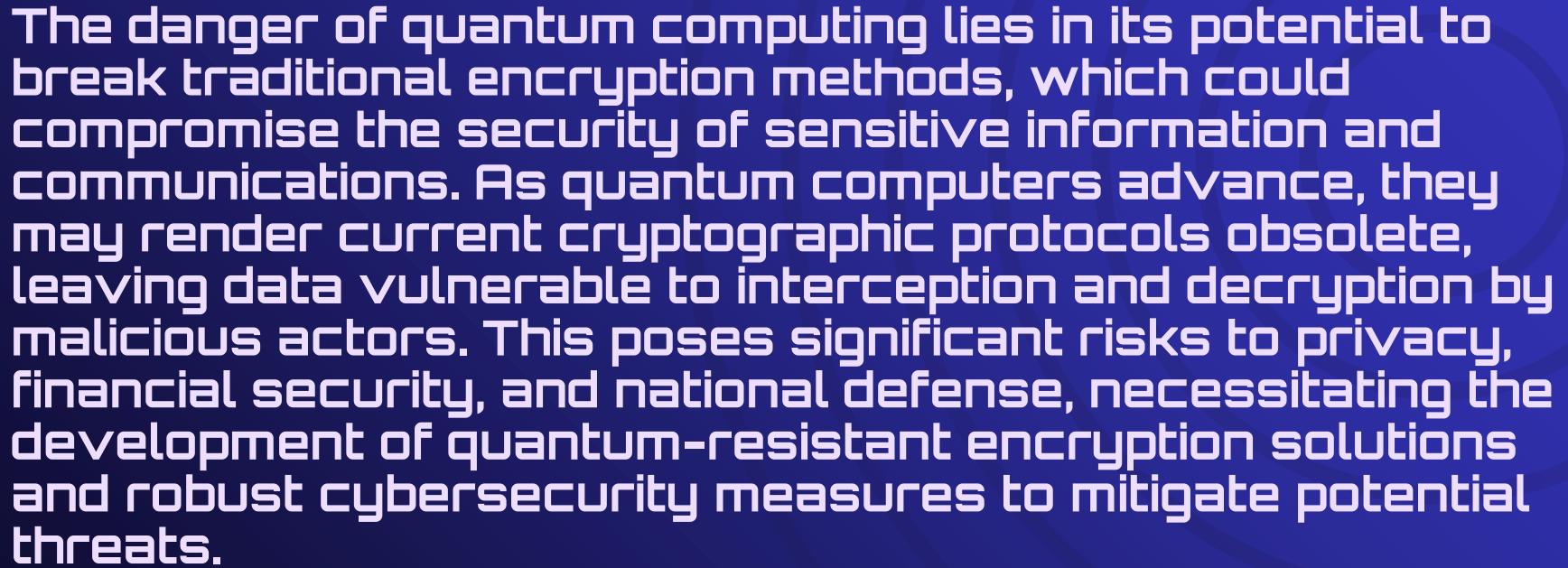
Imagine you have a magical toy that can do lots of things all at once, like singing, drawing, and even making up its own games. Well, quantum computing is like having a super magical toy that can solve really big puzzles super fast, way faster than any other toy!

You see, regular computers work with tiny pieces of information called "bits" that can only be 0 or 1, kind of like switches turning on or off. But quantum computers use special bits called "quantum bits" or "qubits" that can be 0, 1, or both at the same time! It's like having a toy that can be two colors at once, making it really, really good at solving problems in a way that regular toys just can't do.


So, with quantum computing, it's like having a magical toy that can do incredible things in the blink of an eye, making it super exciting and full of possibilities for solving all sorts of big mysteries and puzzles in the world!



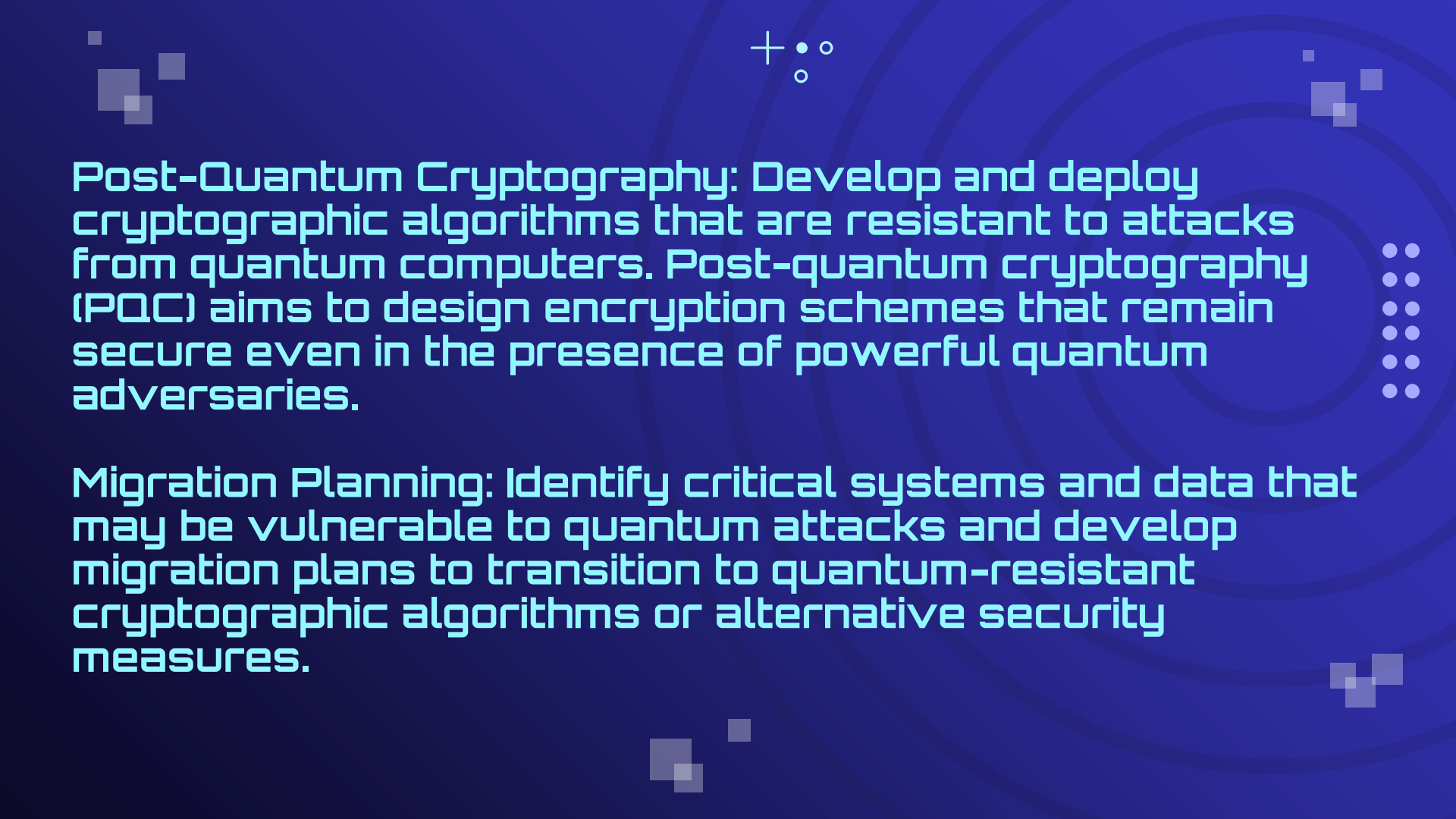
Quantum computing is incredibly awesome because it's super fast, has limitless potential for solving complex problems, drives cutting-edge scientific research and innovation, promises game-changing advancements across industries, and is based on mind-blowing principles of quantum mechanics.



The danger of quantum computing lies in its potential to break traditional encryption methods, which could compromise the security of sensitive information and communications. As quantum computers advance, they may render current cryptographic protocols obsolete, leaving data vulnerable to interception and decryption by malicious actors. This poses significant risks to privacy, financial security, and national defense, necessitating the development of quantum-resistant encryption solutions and robust cybersecurity measures to mitigate potential threats.



To prevent the potential risks posed by quantum computing to cybersecurity, several strategies can be employed:



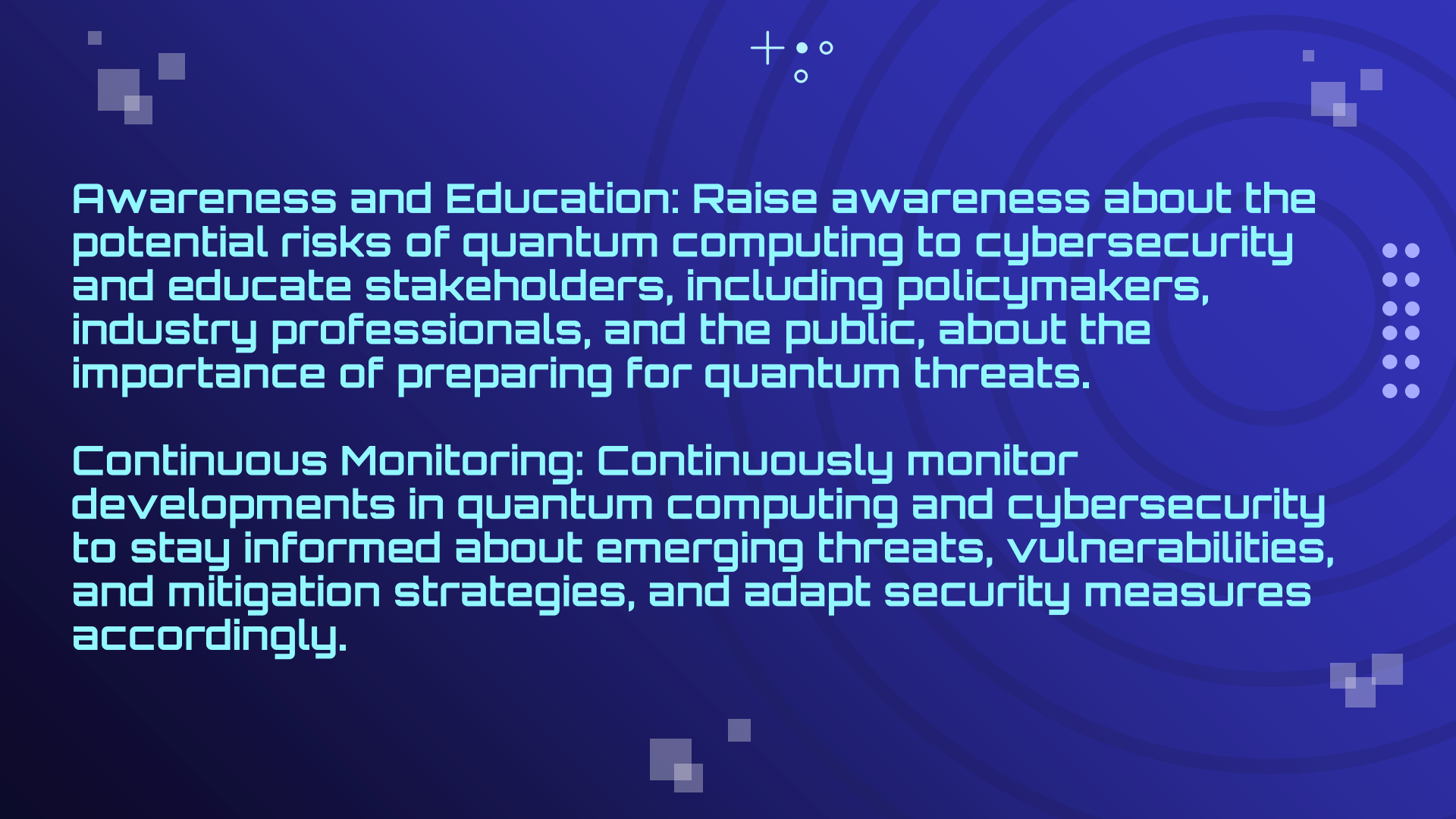
Post-Quantum Cryptography: Develop and deploy cryptographic algorithms that are resistant to attacks from quantum computers. Post-quantum cryptography (PQC) aims to design encryption schemes that remain secure even in the presence of powerful quantum adversaries.

Migration Planning: Identify critical systems and data that may be vulnerable to quantum attacks and develop migration plans to transition to quantum-resistant cryptographic algorithms or alternative security measures.



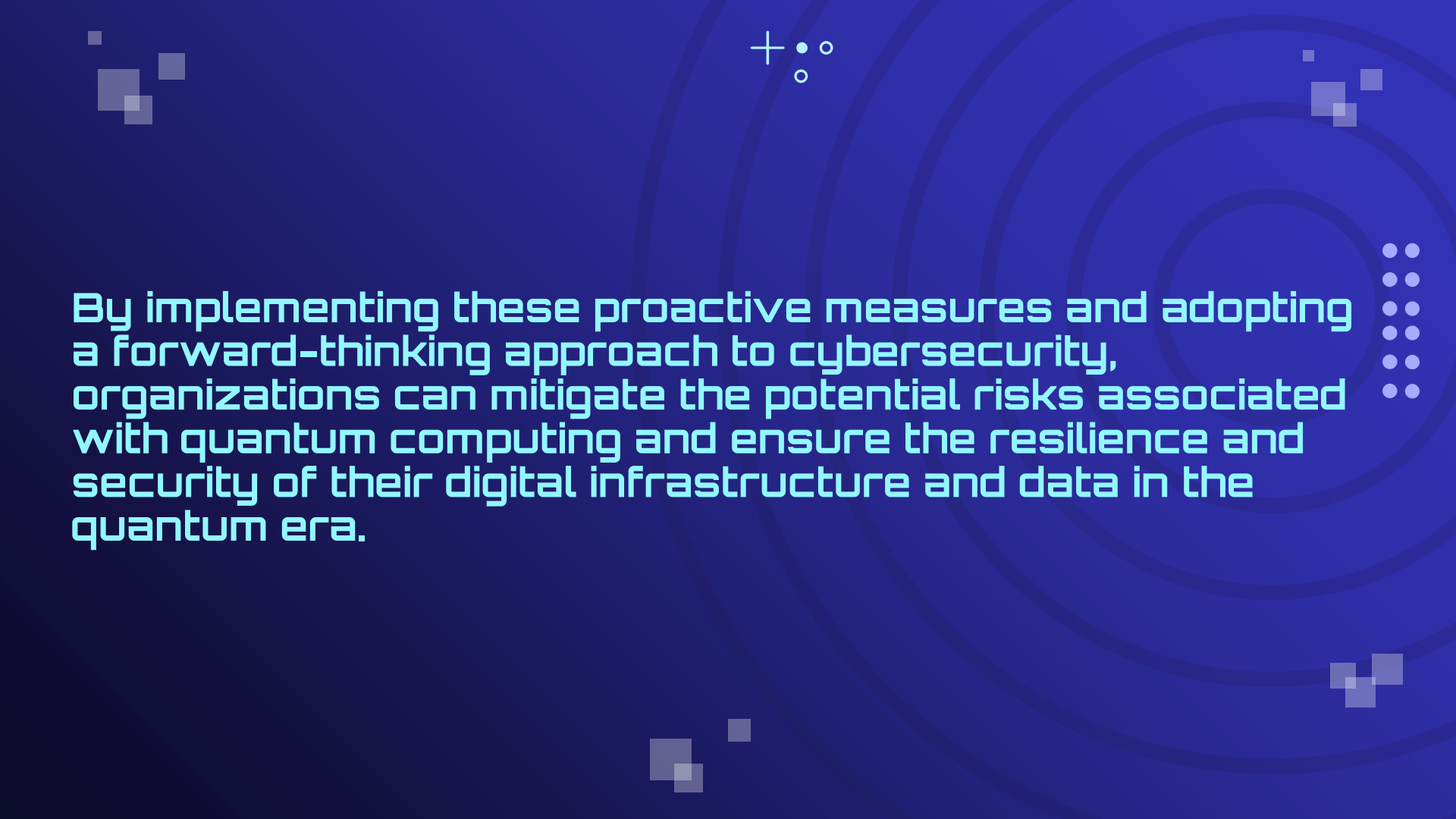
Research and Development: Invest in research and development efforts to advance the field of quantum-resistant cryptography and accelerate the adoption of quantum-safe solutions across industries and applications.

Standards and Best Practices: Establish standards and best practices for quantum-resistant encryption and cybersecurity, promoting interoperability, consistency, and security across systems and organizations.



Awareness and Education: Raise awareness about the potential risks of quantum computing to cybersecurity and educate stakeholders, including policymakers, industry professionals, and the public, about the importance of preparing for quantum threats.

Continuous Monitoring: Continuously monitor developments in quantum computing and cybersecurity to stay informed about emerging threats, vulnerabilities, and mitigation strategies, and adapt security measures accordingly.

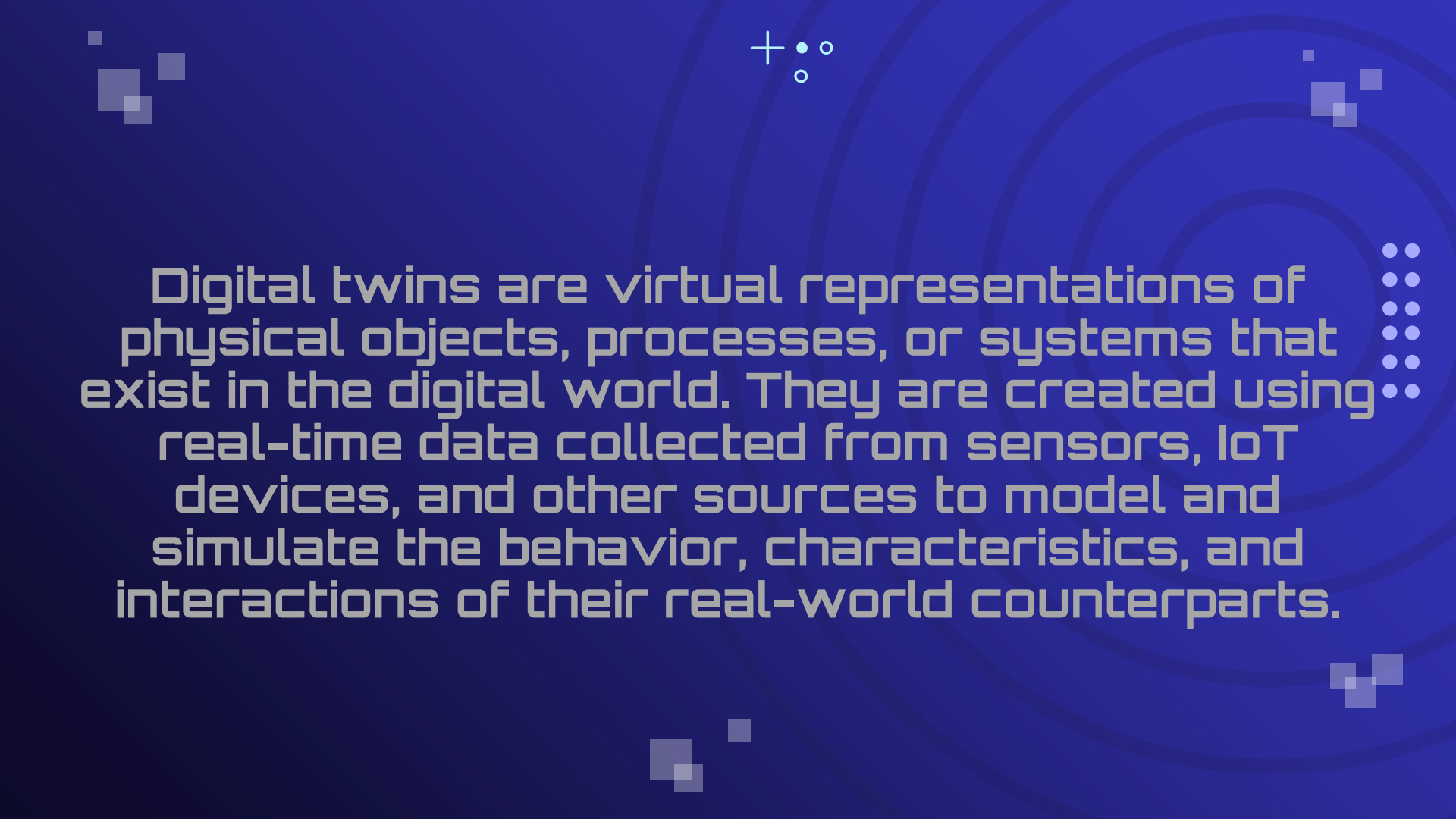
The background is a solid dark blue. It features several concentric circles in a lighter shade of blue, centered towards the right side of the frame. Scattered throughout the background are various pixelated shapes, including small squares and larger clusters of squares, some in a slightly lighter blue and others in a very light, almost white, color. In the top center, there is a small white symbol consisting of a plus sign followed by three small circles arranged in a triangular pattern. On the right side, there is a vertical column of seven small white dots.

By implementing these proactive measures and adopting a forward-thinking approach to cybersecurity, organizations can mitigate the potential risks associated with quantum computing and ensure the resilience and security of their digital infrastructure and data in the quantum era.

04.

Digital Twins

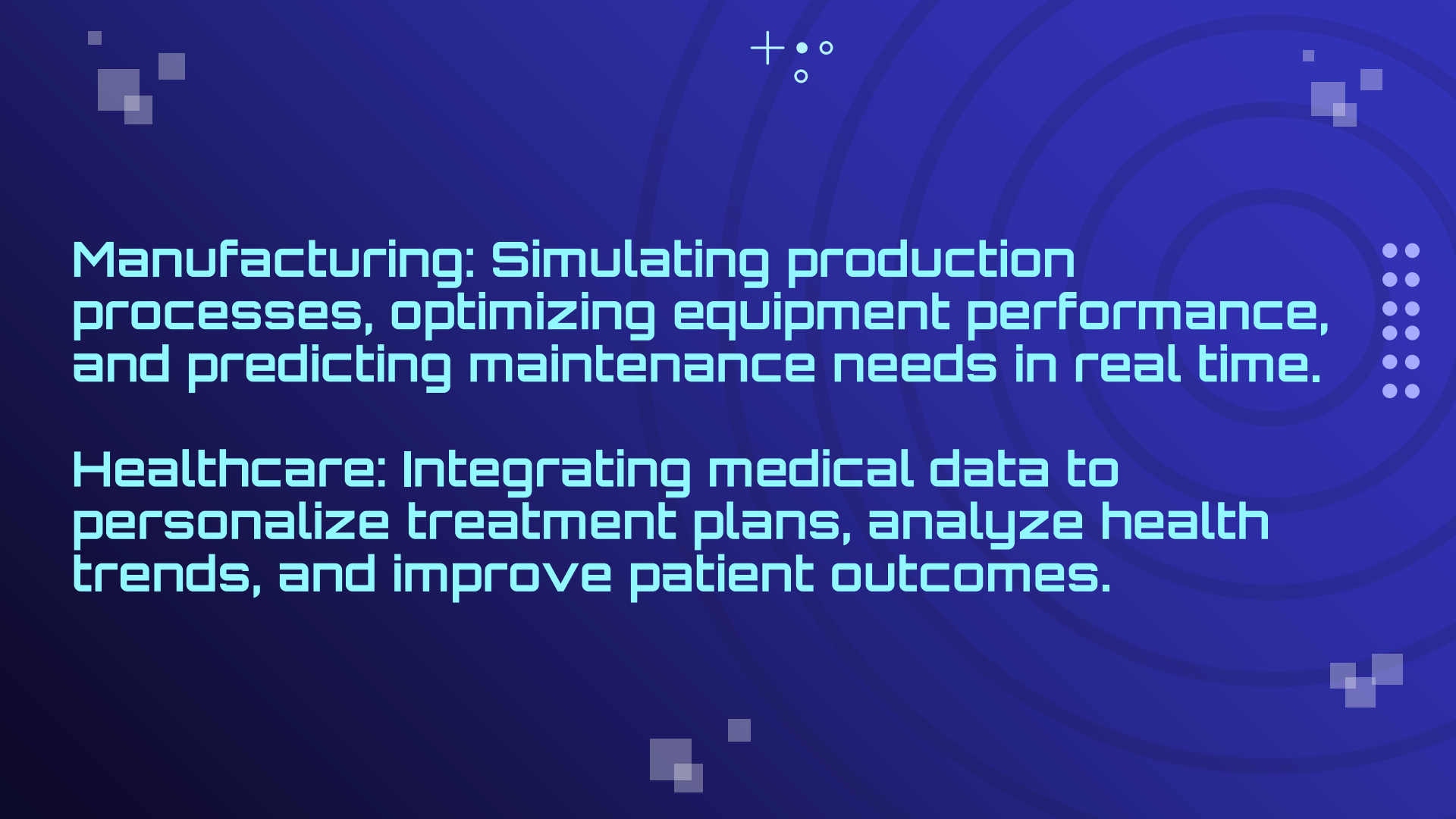




Digital twins are virtual representations of physical objects, processes, or systems that exist in the digital world. They are created using real-time data collected from sensors, IoT devices, and other sources to model and simulate the behavior, characteristics, and interactions of their real-world counterparts.

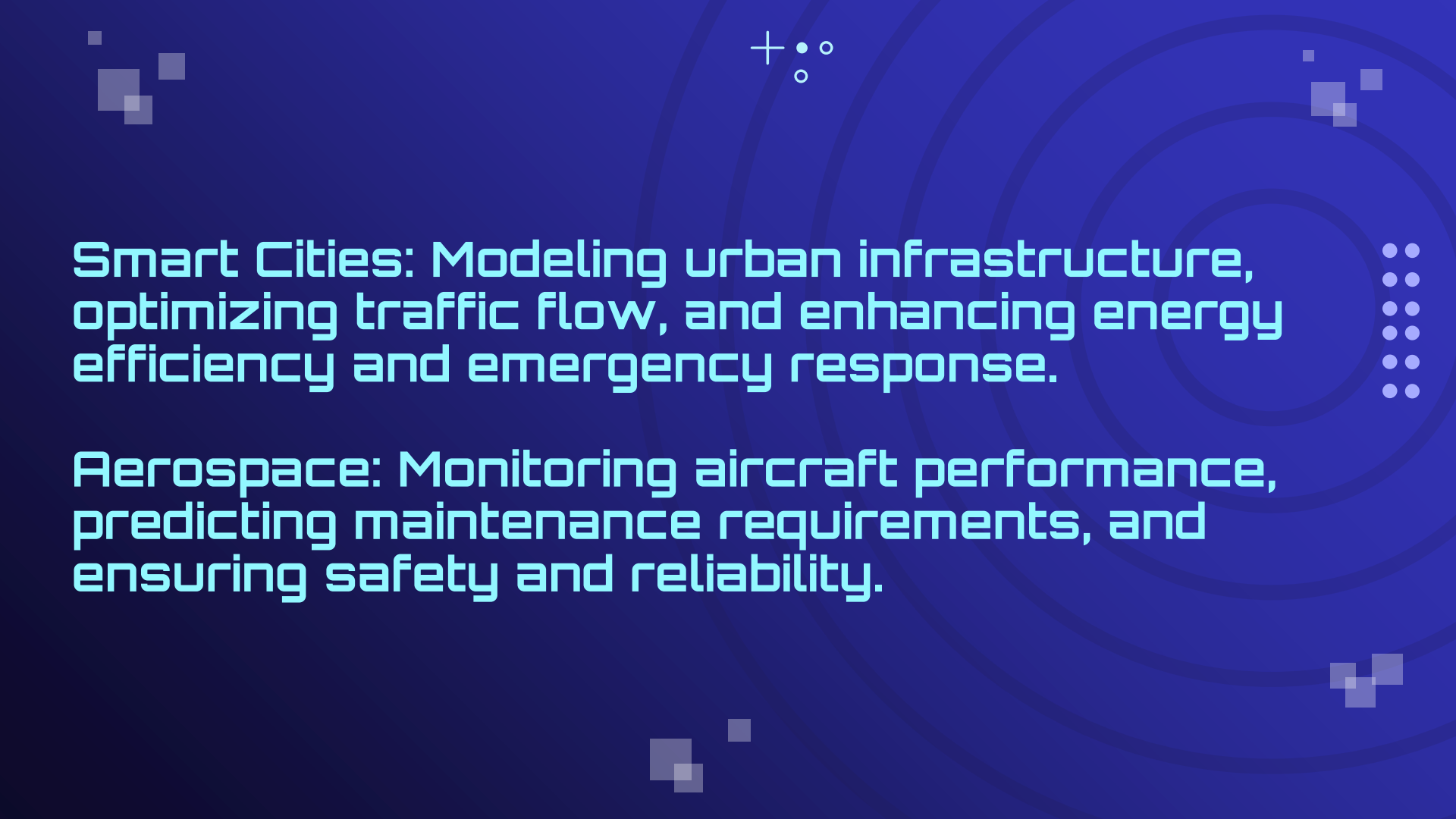
The background is a dark blue gradient. It features several concentric circles in a lighter shade of blue, centered towards the right side. Scattered across the background are various pixelated shapes, including small squares and clusters of squares in different shades of blue and white. In the top center, there is a small white icon consisting of a plus sign and three dots. On the right side, there is a vertical column of eight small white dots.

Here are some concise
examples of digital twins:



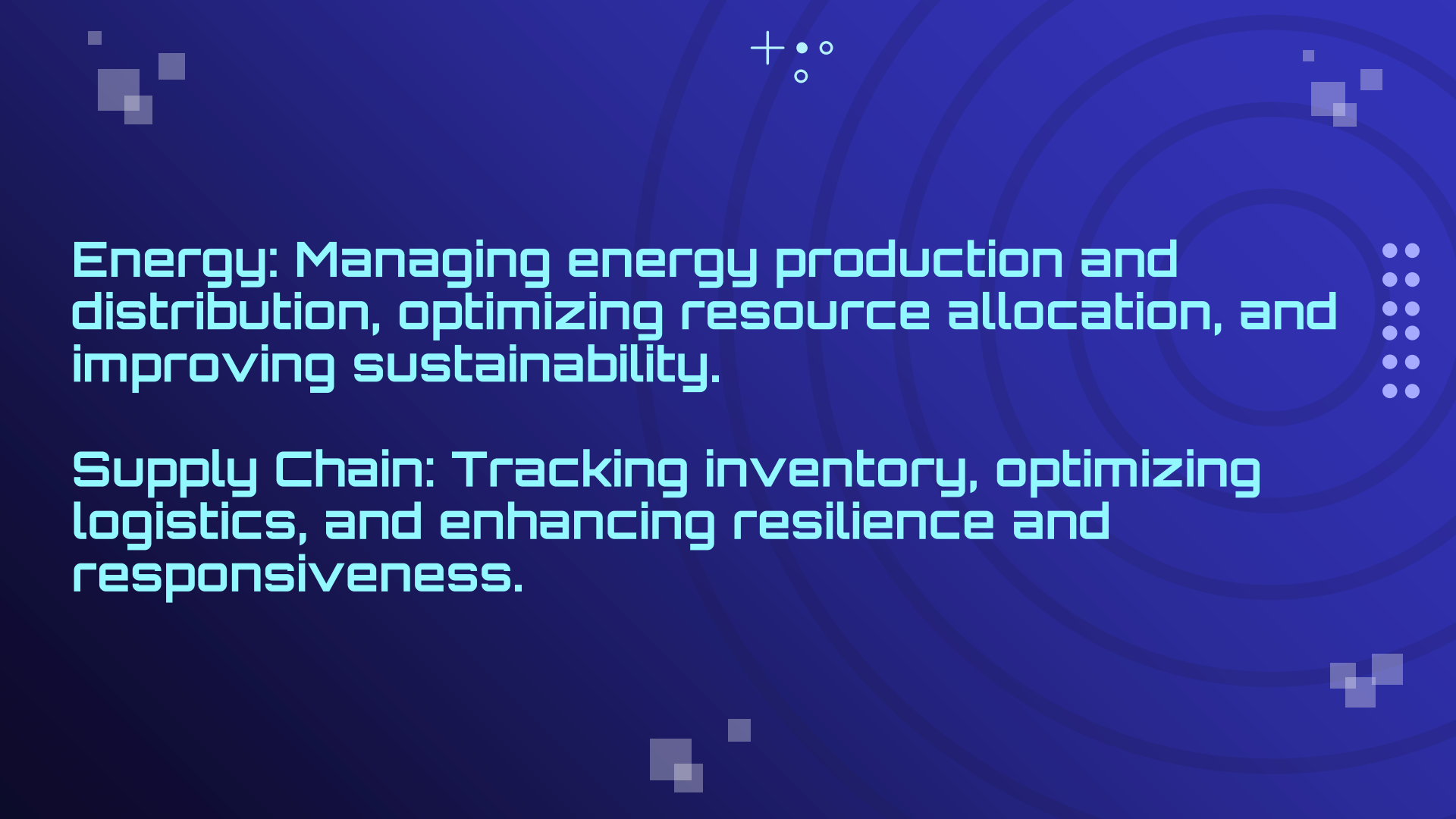
Manufacturing: Simulating production processes, optimizing equipment performance, and predicting maintenance needs in real time.

Healthcare: Integrating medical data to personalize treatment plans, analyze health trends, and improve patient outcomes.



Smart Cities: Modeling urban infrastructure, optimizing traffic flow, and enhancing energy efficiency and emergency response.

Aerospace: Monitoring aircraft performance, predicting maintenance requirements, and ensuring safety and reliability.



Energy: Managing energy production and distribution, optimizing resource allocation, and improving sustainability.

Supply Chain: Tracking inventory, optimizing logistics, and enhancing resilience and responsiveness.



Digital twins contribute to cybersecurity by:

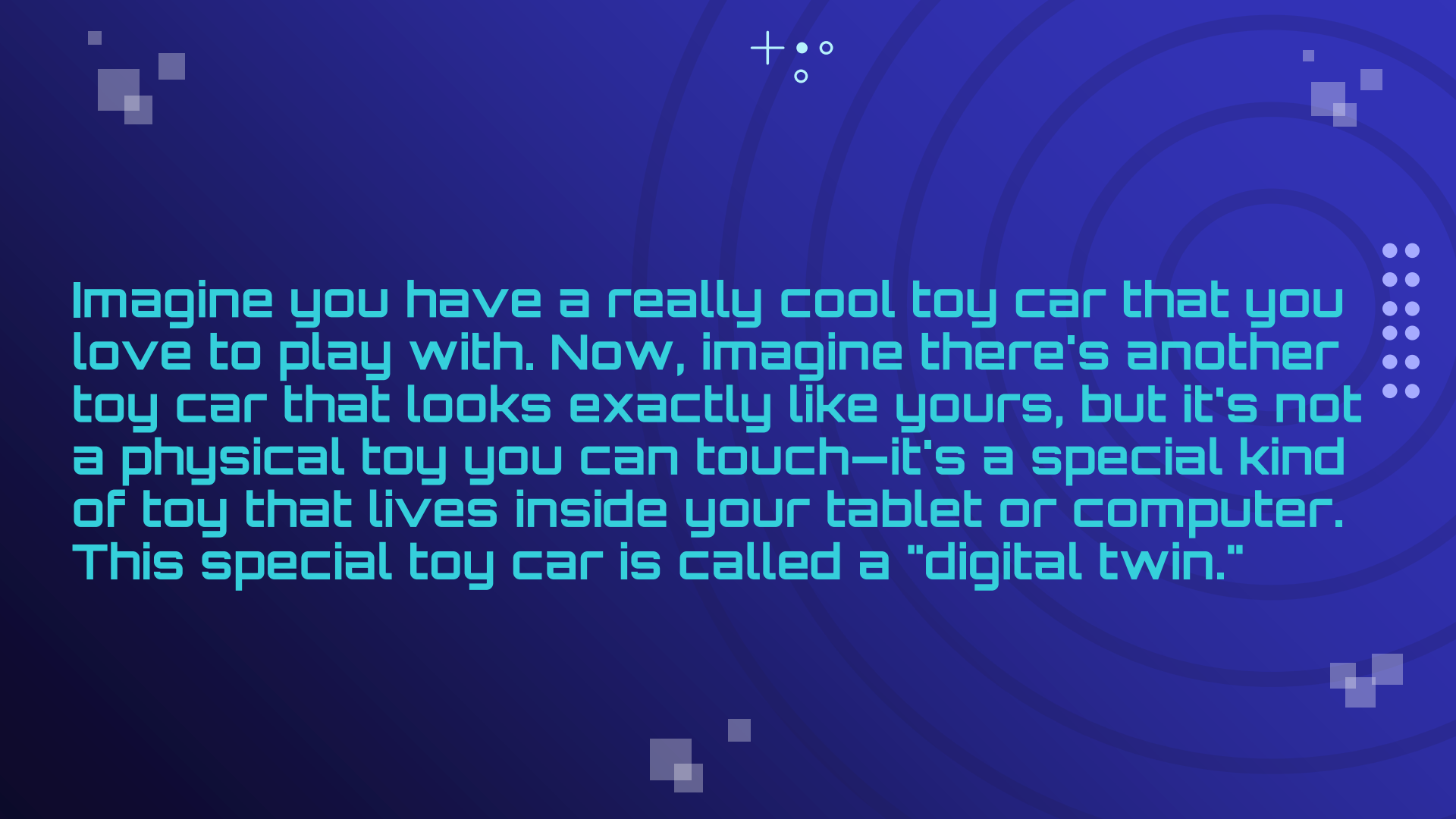
Vulnerability Assessment: Identifying cybersecurity weaknesses in cyber-physical systems through simulation.

Threat Detection: Monitoring real-time data for anomalies that signal cyber attacks.

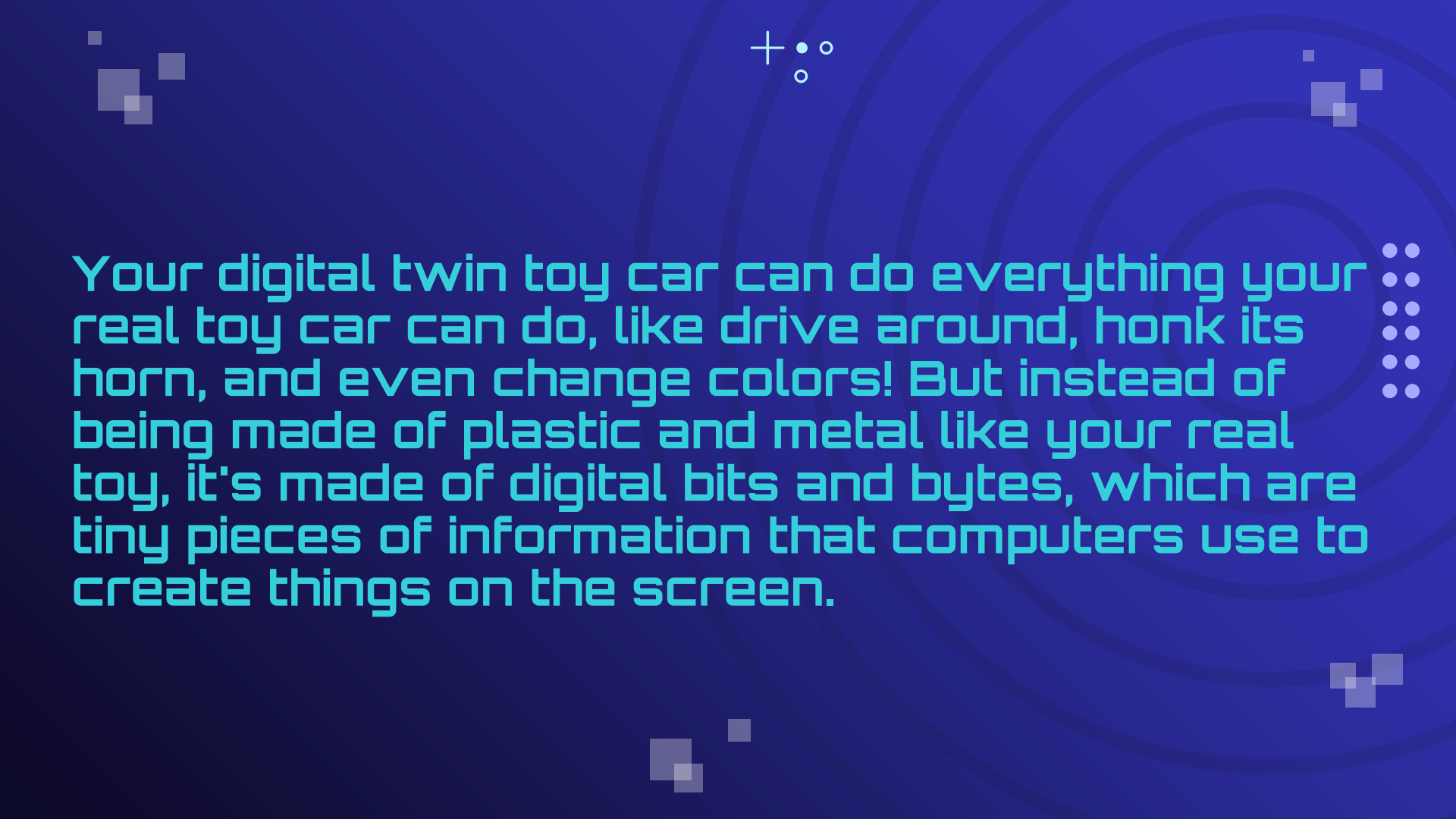
Incident Response: Providing a virtual environment for testing and implementing response measures.

Security-by-Design: Integrating security features into digital twin development to mitigate risks.






Training and Awareness: Simulating cyber threats for personnel training and awareness purposes.




Imagine you have a really cool toy car that you love to play with. Now, imagine there's another toy car that looks exactly like yours, but it's not a physical toy you can touch—it's a special kind of toy that lives inside your tablet or computer. This special toy car is called a "digital twin."

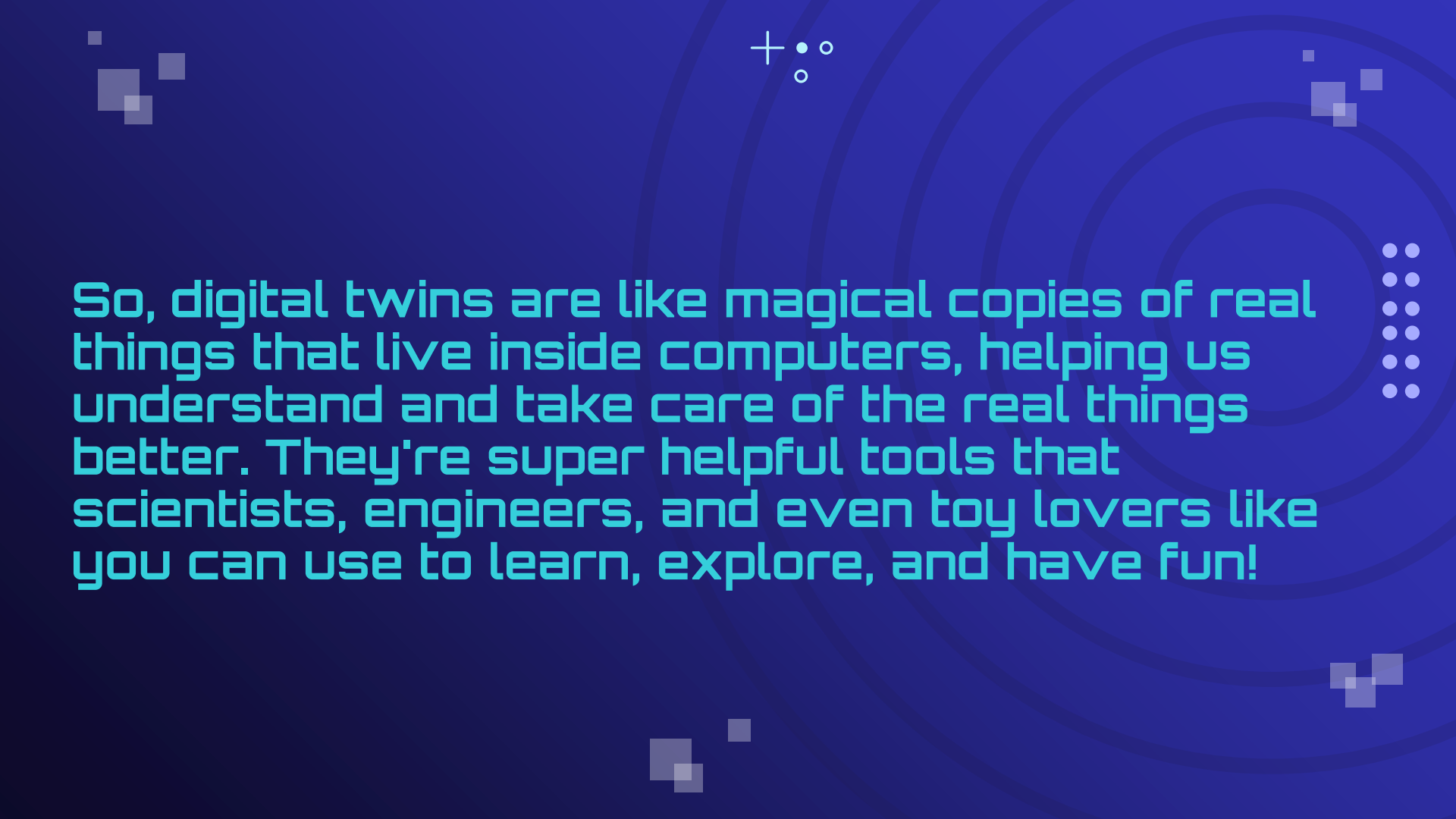


Your digital twin toy car can do everything your real toy car can do, like drive around, honk its horn, and even change colors! But instead of being made of plastic and metal like your real toy, it's made of digital bits and bytes, which are tiny pieces of information that computers use to create things on the screen.



Now, here's the really cool part: because your digital twin toy car lives inside the computer, we can use it to learn more about how your real toy car works. We can watch what it does, how it moves, and even how it might need to be fixed if something goes wrong. It's like having a secret spy who can tell us everything about your toy car without us even touching it!




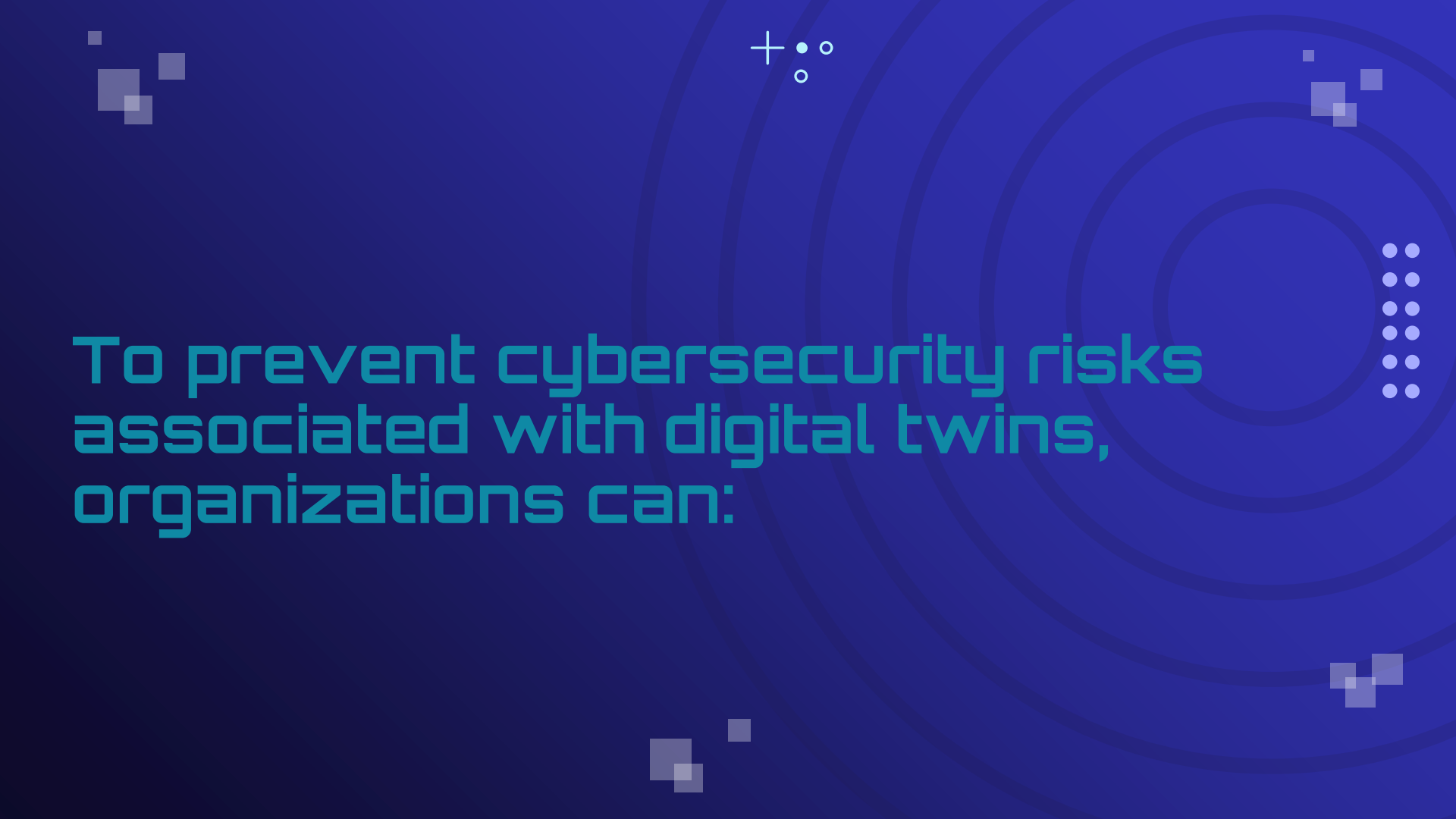


So, digital twins are like magical copies of real things that live inside computers, helping us understand and take care of the real things better. They're super helpful tools that scientists, engineers, and even toy lovers like you can use to learn, explore, and have fun!



Digital twins are incredibly awesome because they:

- Enhance Understanding: They provide insights into how things work and change over time.
 - Enable Problem-Solving: They allow us to test solutions and scenarios without real-world risks.
 - Inspire Creativity: They spark imagination and innovation by exploring new ideas and possibilities.
 - Drive Efficiency: They optimize processes and improve outcomes by finding the best solutions.
 - Facilitate Collaboration: They bring people together to share and create, regardless of location.
- 

The background is a dark blue gradient. It features several concentric circles in a lighter shade of blue, centered towards the right side. Scattered across the image are various pixelated shapes, including small squares and clusters of squares in different shades of blue and white. In the top center, there is a small white icon consisting of a plus sign and three dots. On the right side, there is a vertical column of eight small white dots.

To prevent cybersecurity risks
associated with digital twins,
organizations can:



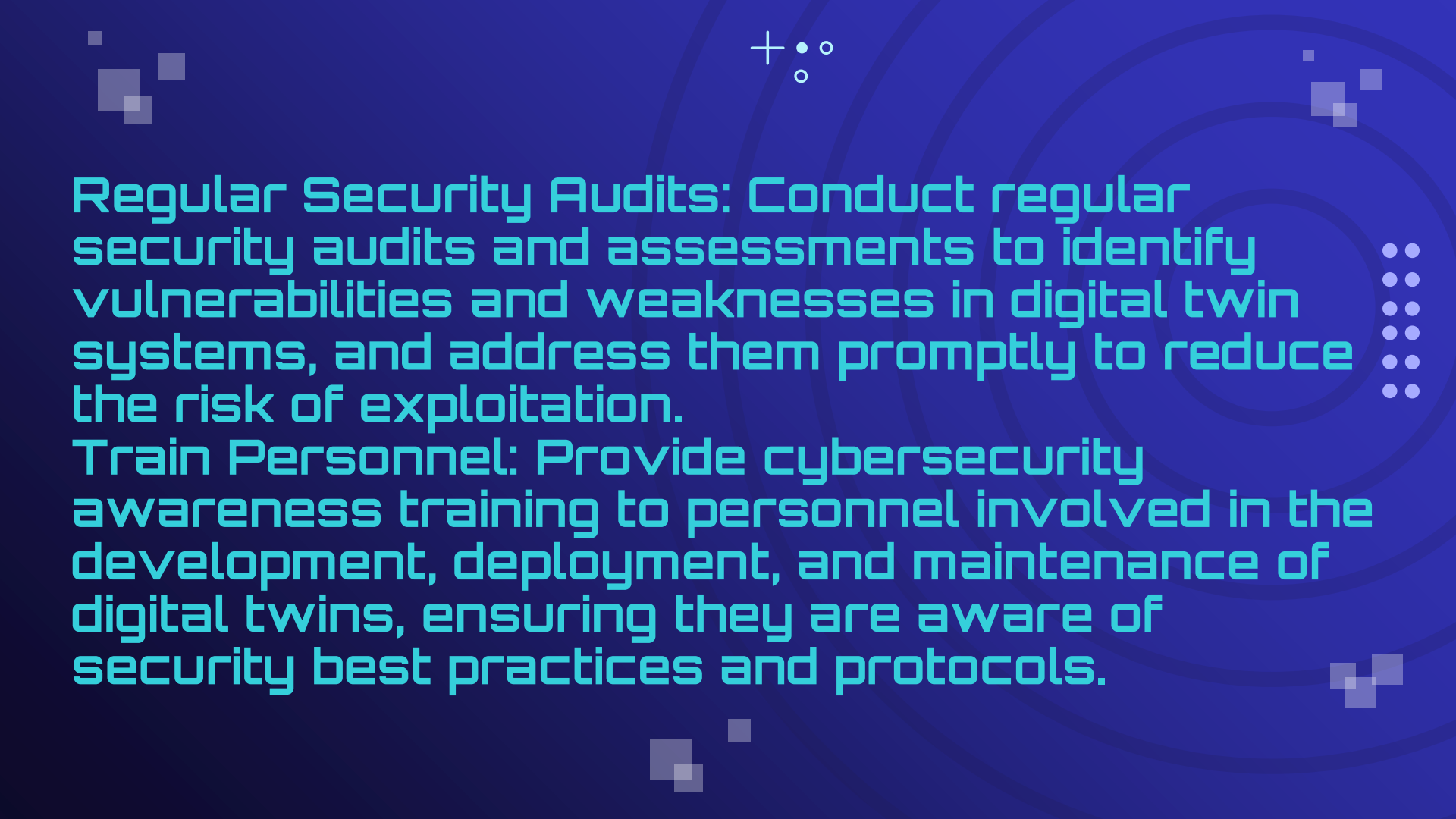
Implement Strong Authentication: Enforce multi-factor authentication and strong passwords to prevent unauthorized access to digital twin systems.

Encrypt Data: Use encryption techniques to protect sensitive data stored and transmitted within digital twin environments, minimizing the risk of data breaches.



Implement Access Controls: Limit access to digital twin systems to authorized personnel only, and enforce least privilege principles to restrict access based on roles and responsibilities.

Monitor for Anomalies: Employ continuous monitoring and anomaly detection techniques to identify suspicious activities or deviations from normal behavior within digital twin environments.




Regular Security Audits: Conduct regular security audits and assessments to identify vulnerabilities and weaknesses in digital twin systems, and address them promptly to reduce the risk of exploitation.

Train Personnel: Provide cybersecurity awareness training to personnel involved in the development, deployment, and maintenance of digital twins, ensuring they are aware of security best practices and protocols.



Secure Communication Channels: Implement secure communication protocols and channels to protect data transmitted between digital twin components and connected systems.

Patch Management: Keep digital twin systems up to date with security patches and updates to address known vulnerabilities and mitigate the risk of exploitation by cyber attackers.

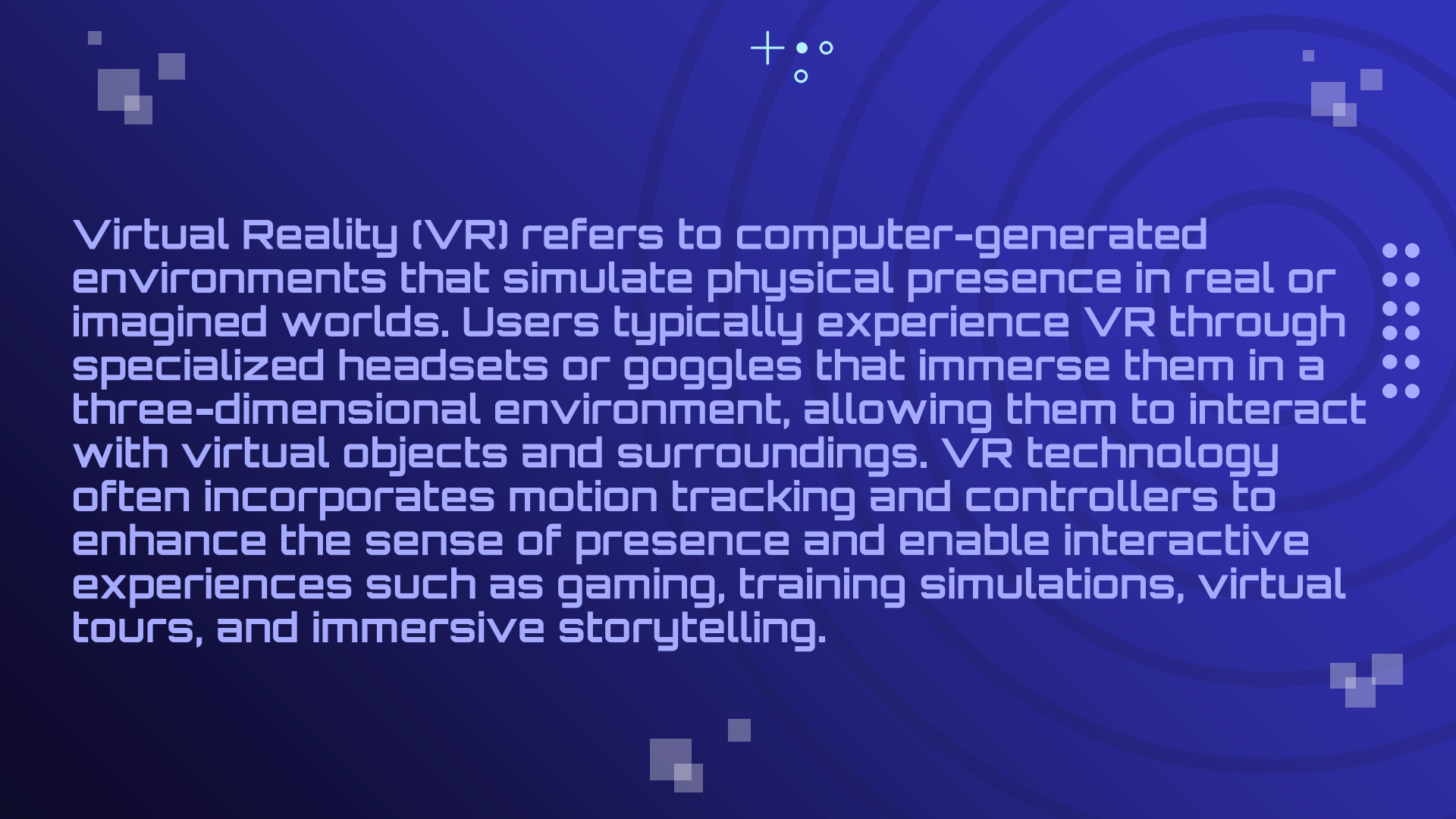


By implementing these preventive measures, organizations can enhance the security posture of their digital twin environments and reduce the likelihood and impact of cybersecurity incidents





05.

V.R and A.R







Virtual Reality (VR) refers to computer-generated environments that simulate physical presence in real or imagined worlds. Users typically experience VR through specialized headsets or goggles that immerse them in a three-dimensional environment, allowing them to interact with virtual objects and surroundings. VR technology often incorporates motion tracking and controllers to enhance the sense of presence and enable interactive experiences such as gaming, training simulations, virtual tours, and immersive storytelling.



Augmented Reality (AR), on the other hand, overlays digital content onto the real world, blending virtual elements with the user's physical environment. Unlike VR, which creates entirely digital environments, AR enhances real-world experiences by adding computer-generated graphics, text, or animations that users can interact with in real time. AR technology is commonly used in applications such as mobile apps, smart glasses, and heads-up displays to provide contextual information, enhance navigation, facilitate learning, and enable interactive experiences in various domains such as gaming, education, retail, and healthcare.



Virtual Reality (VR):

Gaming: Immersive gaming experiences like "Beat Saber" and "Job Simulator."

Training: Realistic simulations for aviation, healthcare, and military training.

Virtual Tours: Explore museums, landmarks, and tourist destinations from home.

Entertainment: Virtual concerts, movie theaters, and live events in "VRChat."

Therapy: Pain management, exposure therapy, and rehabilitation.



Augmented Reality (AR):

Mobile Apps: AR filters, navigation with "Google Maps," and educational apps like "Star Walk."

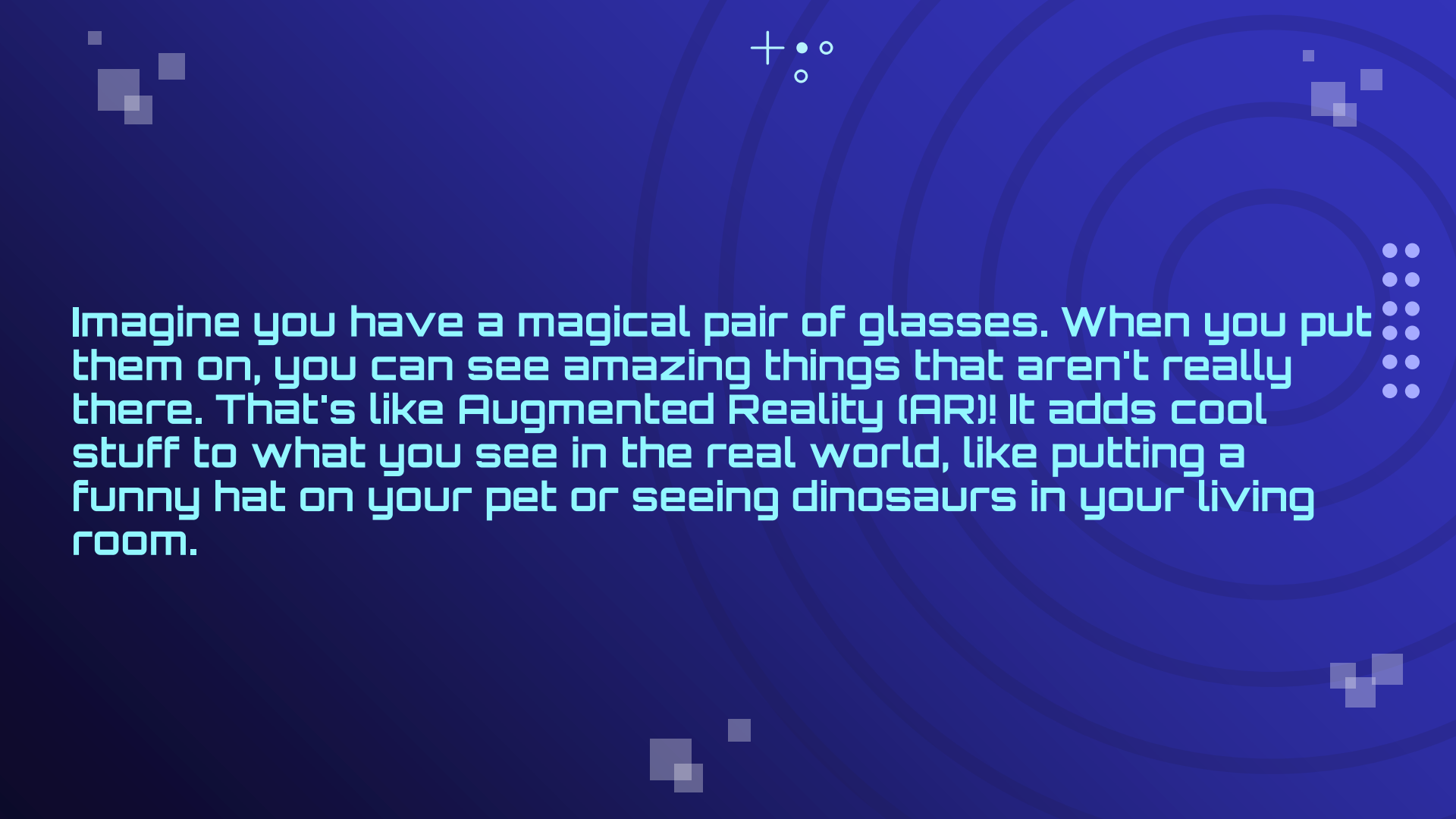
Retail: Virtual try-on, furniture visualization, and product information overlays.

Education: Interactive textbooks, anatomy models, and historical simulations.

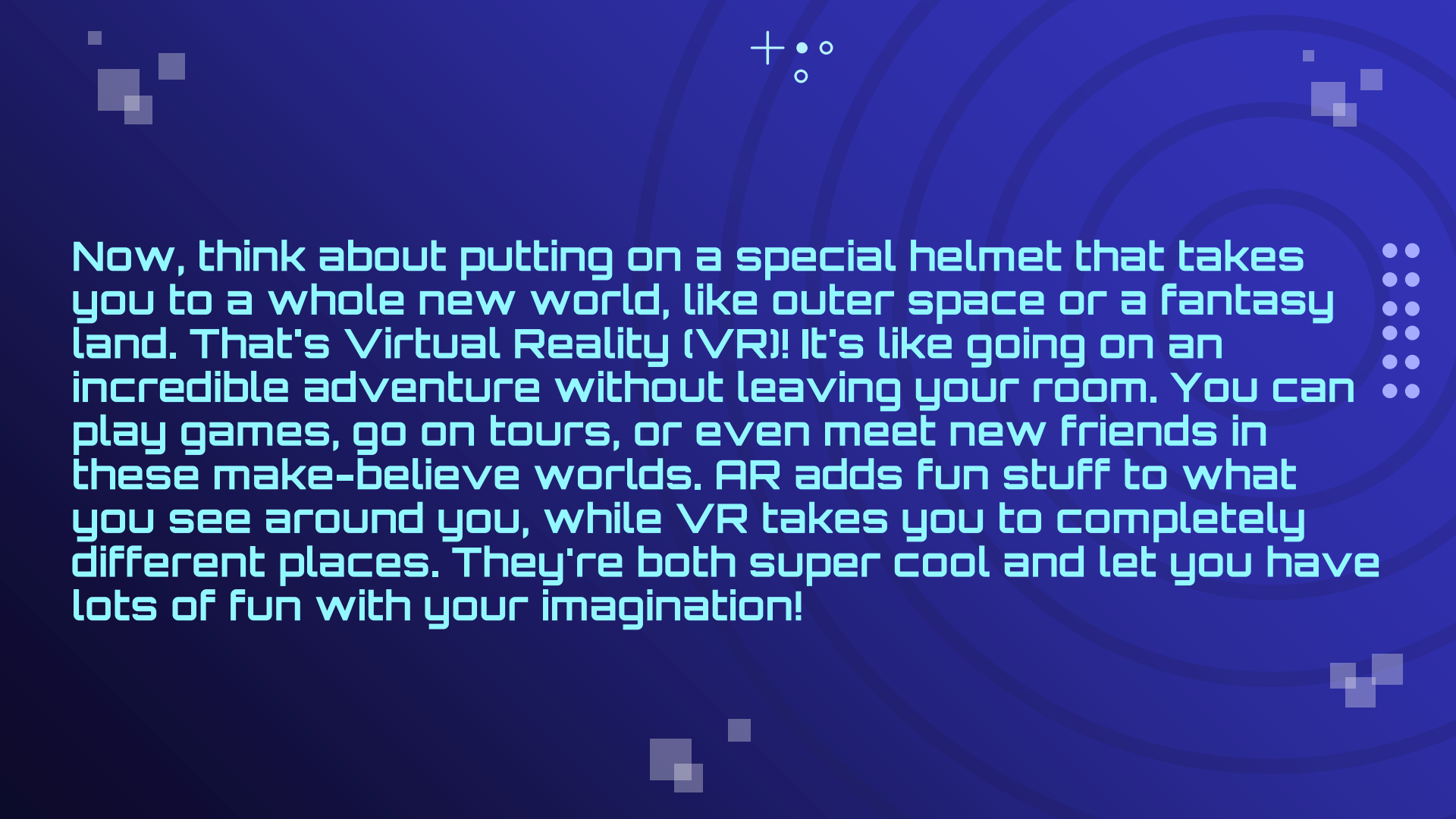
Industrial: Remote assistance, maintenance instructions, and equipment visualization.

Gaming: "Pokemon GO" and "Harry Potter: Wizards Unite" for interactive real-world gaming.





Imagine you have a magical pair of glasses. When you put them on, you can see amazing things that aren't really there. That's like Augmented Reality (AR)! It adds cool stuff to what you see in the real world, like putting a funny hat on your pet or seeing dinosaurs in your living room.



Now, think about putting on a special helmet that takes you to a whole new world, like outer space or a fantasy land. That's Virtual Reality (VR)! It's like going on an incredible adventure without leaving your room. You can play games, go on tours, or even meet new friends in these make-believe worlds. AR adds fun stuff to what you see around you, while VR takes you to completely different places. They're both super cool and let you have lots of fun with your imagination!



AR and VR are generally safe, but there are a few things to keep in mind:


Physical Awareness: Be careful not to bump into objects or trip over things in the real world while using AR and VR.

Motion Sickness: Some people may feel dizzy or uncomfortable, especially during fast-moving experiences in VR.

Cybersecurity: Be cautious with personal information and use trusted apps to avoid potential cyber threats.


Privacy: Be mindful of data collection by AR and VR devices and adjust privacy settings accordingly.






And with Virtual Reality (VR), you can go on amazing adventures to places you've only dreamed of, like exploring outer space or diving deep into the ocean. It's like stepping into your favorite storybook and becoming the hero of your own adventure!

Both AR and VR let you have incredible experiences and endless fun, all while using your imagination in ways you never thought possible. So, whether you're playing games, learning new things, or just having fun with friends, AR and VR make everything super exciting and awesome!



The background is a dark blue gradient. It features several concentric circles in a lighter shade of blue, centered towards the right side. Scattered throughout are various geometric shapes: small squares, a plus sign, and small circles, some in white and some in a light blue color. The text is positioned on the left side of the image.

To prevent cybersecurity risks
associated with AR and VR:



Use Trusted Platforms: Stick to reputable app stores and download AR and VR apps from trusted sources to reduce the risk of downloading malicious software.


Update Software: Keep your AR and VR devices and applications up to date with the latest security patches and updates to address known vulnerabilities.



Secure Connections: Use secure Wi-Fi networks and consider using a virtual private network (VPN) when accessing AR and VR content to protect your data from interception by unauthorized parties.



Strong Authentication: Enable strong authentication methods, such as biometric recognition or two-factor authentication, to prevent unauthorized access to your AR and VR devices and accounts.






Privacy Settings: Review and adjust privacy settings on your AR and VR devices and applications to limit the collection and sharing of personal information.

Educate Users: Provide training and awareness programs to educate users about cybersecurity best practices, including how to identify and avoid potential threats in AR and VR environments.




Monitor Activity: Implement monitoring and logging mechanisms to track user activity and detect suspicious behavior or unauthorized access to AR and VR systems.

Regular Audits: Conduct regular security audits and assessments of AR and VR systems to identify and address potential security vulnerabilities and weaknesses.



By implementing these preventive measures, organizations can reduce the risk of cybersecurity incidents and protect their AR and VR environments from unauthorized access, data breaches, and other security threats.



By implementing these preventive measures, organizations can reduce the risk of cybersecurity incidents and protect their AR and VR environments from unauthorized access, data breaches, and other security threats.

The background is a solid dark blue. On the right side, there are several concentric circles in a lighter shade of blue. Scattered across the image are various pixelated shapes, including small squares and clusters of squares in different shades of blue and white. In the top center, there is a small white symbol consisting of a plus sign and two small circles. In the top right, there is a small cluster of white squares. In the bottom right, there is a small cluster of white squares. In the bottom center, there is a small cluster of white squares.

Here are some key points:



Introduction:

Introduce yourself briefly, including your name and background.
Mention your interest in cybersecurity and the purpose of your presentation.

Personal Details:

Provide relevant personal details such as your educational background, professional experience, and any certifications or qualifications related to cybersecurity.
Highlight your passion for cybersecurity and your motivation for exploring upcoming and current trends in the field.

Skills:

Outline your technical skills and expertise in cybersecurity, including areas such as network security, encryption, threat detection, and incident response.

Mention any programming languages or tools you are proficient in, such as Python, Wireshark, or Metasploit.

Emphasize your ability to adapt to new technologies and stay updated on emerging trends in cybersecurity.

Goals:

Describe your career goals and aspirations in cybersecurity, including any specific roles or industries you are interested in.

Discuss your commitment to continuous learning and professional development to enhance your skills and knowledge in cybersecurity.

Mention your desire to contribute to the advancement of cybersecurity practices and technologies to address evolving threats and challenges.



Upcoming and Current Trends in Cybersecurity:

AR/VR: Explain how augmented reality (AR) and virtual reality (VR) are being used to enhance cybersecurity training, visualization, and threat detection.

Digital Twins: Discuss the concept of digital twins and their applications in cybersecurity, including simulations, training, and predictive analytics.

IoT: Highlight the cybersecurity challenges associated with the Internet of Things (IoT) devices and the importance of securing connected devices and networks.


AI and ML: Explain how artificial intelligence (AI) and machine learning (ML) are being leveraged for threat detection, anomaly detection, and predictive analytics in cybersecurity.

Quantum Computing: Discuss the potential impact of quantum computing on cybersecurity, including the development of quantum-resistant encryption algorithms and the challenges of quantum-safe cryptography.

Here is a Small like
really really small
survey, If you don't
mind.

Scan this QR...→





"Cybersecurity is not just a technology issue, it's a people, processes, and culture issue. Together, let's build a secure digital future where innovation thrives and trust prevails."

That said Let's end Our presentation hope
you liked it.



+ Sources:

Books:-

- "Deep Learning" by Ian Goodfellow, Yoshua Bengio, and Aaron Courville
- "Building the Internet of Things" by Maciej Kranz
- "Quantum Computing for Computer Scientists" by Noson S. Yanofsky and Mirco A. Mannucci
- "Digital Twin Driven Smart Manufacturing" by Fei Tao, Huihui Wang, and Lei Ren
- "The Fourth Transformation" by Robert Scoble and Shel Israel

Google:-

- Wikipedia.com
- "How to Win Friends and Influence People"
- simplilearn.com

Videos:-

- SAO,
- Terminator,
- ready player one,
- ghost in shell and etc.