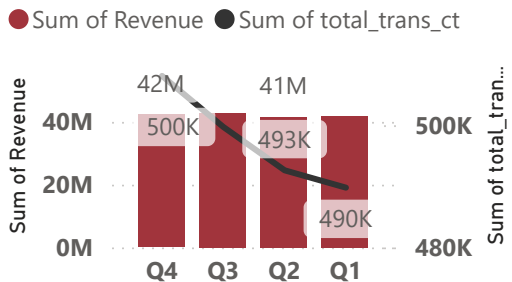


# Credit Card Transaction Report

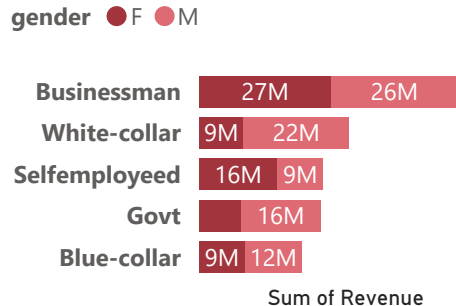
Trans\_count

2M

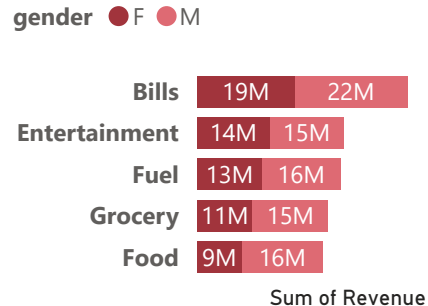
Revenue and total\_trans\_count



Revenue by customer\_job



Revenue by exp\_type



Trans\_Amount

136M

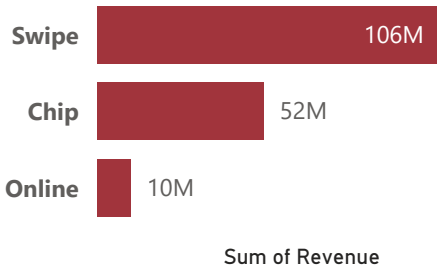
Revenue

168M

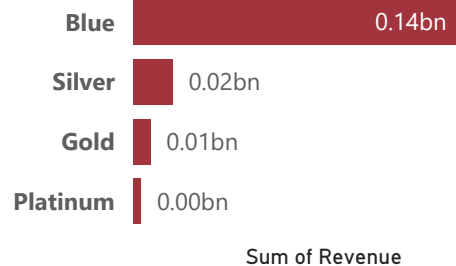
Interest\_Earned

23.81M

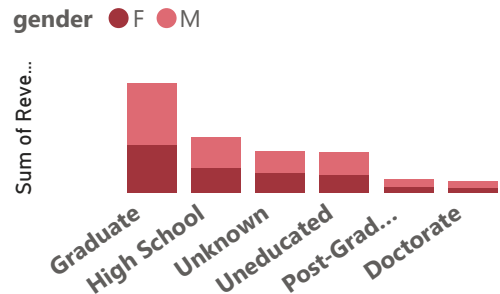
Revenue by use\_chip




Revenue by card\_category



Revenue by education\_level




client\_num by gender



client\_num by IncomeGroup



Average of client\_num by qtr



Average of client\_num by card\_category



card_category	Sum of Revenue	Sum of total_trans_amt	Sum of interest_earned
Blue	140516621	112639373	19,724,232.98
Silver	16904550	13881938	2,455,927.24
Gold	7521436	6206802	1,143,294.48
Platinum	3406824	2859942	484,887.15
Total	168349432	135588055	23,808,341.85

week\_start\_date

All