

Asset Profit Analysis [Data update instructions: 2021-10-27](#)

Exchange ▾

Total ▾

Past 7d ▾

[Share my records](#)Estimated Total Value [↗](#)

0.00918374 BTC

≈ 546.20 USD

Today's Return

-1.94 USD

0.35% [↘](#)

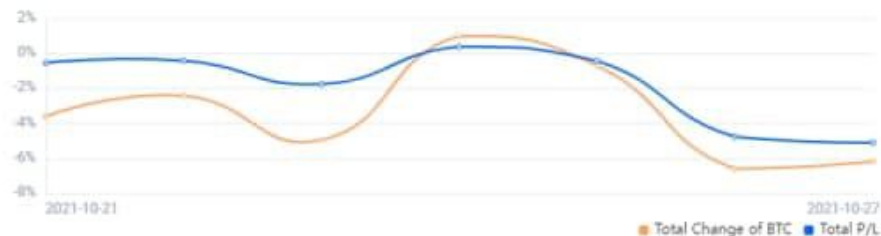
Total benefits of past 7d

-29.47 USD

5.12% [↘](#)

## Total P/L

-5.12%



## Asset Allocation



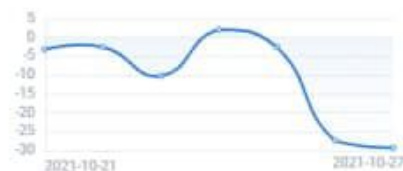
## Asset Trend

0.00918374BTC ≈ 546.20 USD



## Benefits

-29.47 USD



## Daily Benefit

-1.94 USD



## Services

Web design  
Development  
Hosting

## About

Company  
Team  
Careers

## Behtoo

sam kade behtoo be mola ma inja karaye khafan mizanim az in harfa  
teamemun kheili qavie o karaye molayi mizanim pooletoono bedin daste ma

## Login

Username

Password

SUBMIT



[don't have an account?](#)

# yek seri mataleb o etelaato az in harfa

## Services

Web design  
Development  
Hosting

## About

Company  
Team  
Careers

## Behtoo

sam kade behtoo be mola ma inja karaye khafan mizanim az in harfa  
teamemun kheili qavie o karaye molayi mizanim pooletoono bedin daste ma



Estimated Value

0.00930406 BTC = 571.25 USD

Search

Fav **USD** HUSD BTC ETH HT ALTS

All Metaverse NFT Storage ETP

Tokens	Last Price	Change
★ BTC	61398.37	+2.28%
★ ETH	3939.09	+3.91%
★ HT	7.6407	+2.40%
★ DOT	43.2740	+7.68%
★ XRP	1.15441	+2.55%
★ LINK	28.0319	+6.57%
★ BCH	642.83	+3.95%
★ LTC	191.43	+3.11%
★ BSV	172.9837	+0.88%
★ ADA	2.227747	+0.32%
★ EOS	4.6718	+2.85%
★ TRX	0.100394	+1.73%
★ XMR	270.16	-1.25%
★ IOTA	1.2099	+0.38%
★ DASH	197.03	+5.05%
★ ETC	54.8601	+2.13%
★ ZEC	127.84	+3.90%
★ USDC	1.0002	+0.00%
★ PAX	0.9999	-0.01%
★ TUSD	1.0000	0.00%
★ WBTC	61447.03	+2.20%
★ BTC*3 <b>3X Long</b>	73.7173	+7.16%
★ BTC*(-3) <b>3X Short</b>	0.00012845	-7.22%

BTC/USD

Token info

Husbi Main

61398.37

= 61398.37 USD

Change

24h High

24h Low

24h Volume

Time 1min 5min 15min 30min 1hour 4hour 1day 1week 1mon

Original

Tradingview

Depth

10-15 19:30 O:60027.78 High:62897.78 L:59985.73 C:61398.37 VOL:13955.97

MA5:58247.15 MA10:56726.92 MA30:44262.57



VOL:13955.97 MA20:16077.32



Exchange

Fee Rate

Credit card

3X Long

3X Short

5X margin

Available 154.60674801 USD

Deposit

Limit

Market

Stop-Limit

Trigger Order

Price 61396.15

Price 61396.14

Amount

BTC

Total 0.00000000 USD

Buy BTC

Available 0.00184331 BTC

Deposit

Limit

Market

Stop-Limit

Trigger Order

Price 61396.14

Amount

BTC

Total 0.00000000 USD

Sell BTC

Orderbook

Price (USD)

Amount (BTC)

Sum (BTC)

61411.78	0.127442	3.017840
61411.77	0.025529	2.890398
61408.95	0.100000	2.864869
61408.18	0.065169	2.764869
61405.41	0.004703	2.699700
61402.42	0.012800	2.694997
61402.25	0.400000	2.682197
61401.96	0.469550	2.282197
61401.58	0.195199	1.812647
61401.57	0.094930	1.617448
61401.01	0.024439	1.522518
61400.44	0.033989	1.498079
61399.15	0.000511	1.464090
61399.14	0.015000	1.463579
61399.12	0.018000	1.448579
61398.37	1.430579	1.430579

61398.37 = 61398.37 USD

More

61398.36	0.310609	0.310609
61398.33	0.153490	0.464099
61395.29	0.000744	0.464843
61393.47	0.200000	0.665297
61390.97	0.000454	0.665957
61390.57	0.000660	0.670261
61390.56	0.004304	0.670261
61390.30	0.200000	0.880261
61390.00	0.010000	0.880461
61389.95	0.000200	0.884061
61389.88	0.003600	0.884361
61389.50	0.000300	0.884761
61389.22	0.000400	0.884961
61389.21	0.000200	0.886261
61389.11	0.001300	0.886361
61388.93	0.000100	0.886361

Market Trades

Time

Price (USD)

Amount (BTC)

13:31:19	61398.37	0.001704
13:31:18	61398.36	0.000600
13:31:18	61398.35	0.007400
13:31:18	61398.35	0.000500
13:31:17	61398.14	0.000400
13:31:17	61399.14	0.001100
13:31:16	61399.15	0.000200
13:31:13	61399.15	0.007500
13:31:13	61399.14	0.000500
13:31:12	61399.14	0.015000
13:31:12	61399.14	0.000900
13:31:12	61399.15	0.000170
13:31:11	61399.15	0.002778
13:31:09	61399.15	0.001359
13:31:09	61399.14	0.005687
13:31:08	61399.15	0.001707
13:31:08	61399.15	0.000257
13:31:08	61399.15	0.003719
13:31:08	61399.15	0.018000
13:31:08	61399.15	0.009306
13:31:07	61399.15	0.053193
13:31:07	61399.15	0.002706
13:31:06	61399.15	0.000827
13:31:05	61399.15	0.005048
13:31:05	61399.15	0.005048
13:31:05	61399.15	0.001368
13:31:05	61399.15	0.009217
13:31:05	61399.15	0.007491
13:31:05	61399.15	0.001290
13:31:05	61399.14	0.000918
13:31:05	61397.65	0.002678
13:31:05	61397.65	0.000404
13:31:05	61397.64	0.000212
13:31:05	61397.63	0.000151
13:31:05	61396.15	0.002198

Switch to portrait


Open Orders Order History

Normal

Stop-Limit

Trigger Order

Time	Pair	Type	Side	Price(USD)	Amount(BTC)	Total(USD)	Executed	Unexecuted	Action
------	------	------	------	------------	-------------	------------	----------	------------	--------





Exchange 0.00917655 BTC  $\approx$  540.30 USD

Today's Return -4.09 USD(-0.75%)

 Profit Analysis

Q SEARCH

☒ Hide small balances

Tokens $\pm$	Available	On Orders	BTC Valuation $\pm$	Lock Position	Action			
 USDT Tether USDT	263.29026725	86.27800000	0.00593530 BTC $\approx$ 349.56 USD	0.00000000	Transfer	Withdraw	Deposit	$\vdots$
 XCH XCH	0.40007180	0.41240000	0.00182481 BTC $\approx$ 107.47 USD	0.00000000		Withdraw	Deposit	$\vdots$
 FTT FTX Token	0.56496780	0.00000000	0.00055512 BTC $\approx$ 32.69 USD	0.00000000		Withdraw	Deposit	$\vdots$
 XRP Ripple XRP	28.3549	0.0000	0.0005 BTC $\approx$ 29.44 USD	0.0000	Transfer	Withdraw	Deposit	$\vdots$
 XEM NEM	138.36551440	0.00000000	0.00036666 BTC $\approx$ 21.59 USD	0.00000000	Transfer	Withdraw	Deposit	$\vdots$