

مراكز الرعاية الأولية Primary care centers





Non-Saudi

Saudi

All

Total Workforces

8070

Region

- ☐ Al-Ahsa
- ☐ Eastern province saudi arabia
- ☐ Hafr Al-Batin



Physician



1794

Nurses



3705

Allied health personnel



2467

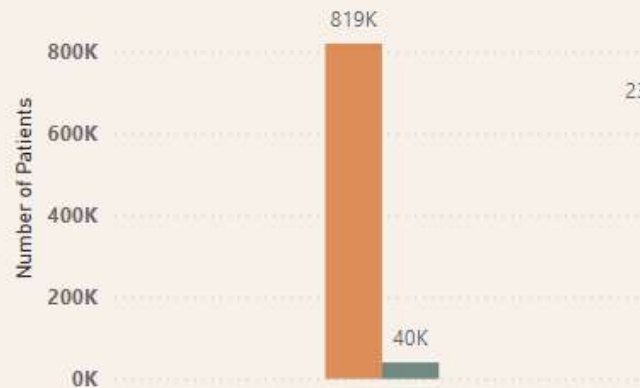
Pharmacist



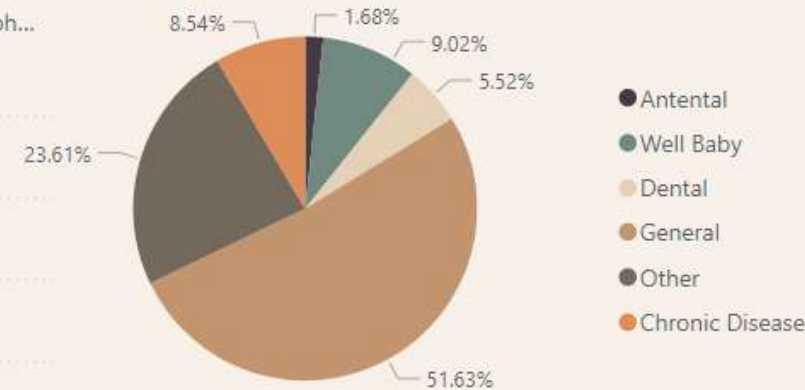
104

Laboratory and Radiography Investigations

● Sum of Laboratory investigations ● Sum of Radiograph...



MOH PHCs Visits



Non-Saudi

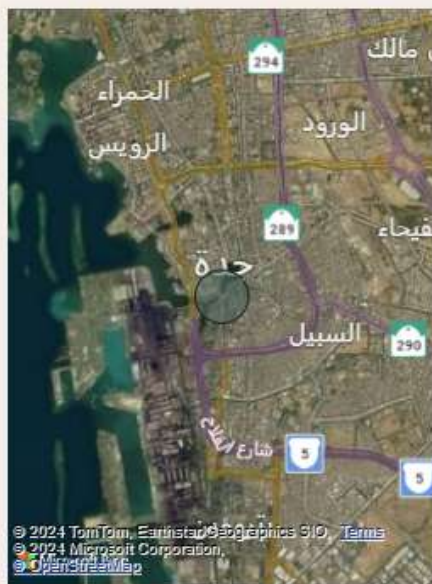
Total non saudi female Workforces

107

Region

☐ Al-Qunfudhah

Jeddah

☐ Madinah☐ Makkah

Physician



46

Nurses



59

Allied health personnel



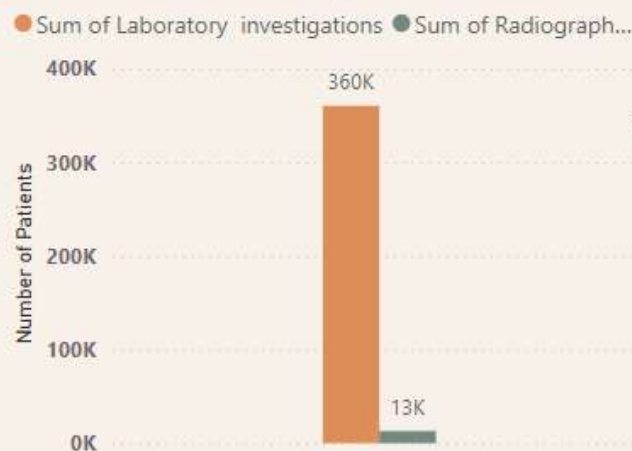
2

Pharmacist

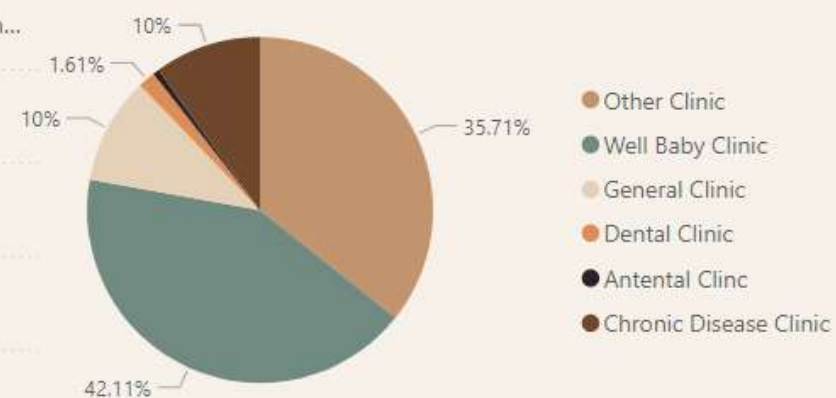


0

Laboratory and Radiography Investigations



MOH PHCs Visits



Patient experience measurement program during the years 2018-2019-2020

2018

2019

2020

Month

- ☐ April
- ☐ August
- ☒ December
- ☐ February
- ☐ January
- ☐ July
- ☐ June
- ☐ March
- ☐ May
- ☐ November
- ☐ October
- ☐ September

81.45

0.00

100.00



WORKFORCES

CLINCIS

INVESTIGATIONS

EVALUATION

Pharmacists: The highest number of employees working as pharmacists was 112 Saudi females in Riyadh and the lowest number was 0 Saudi and non-Saudi from both genders located in some cities in south, east and north regions.

Allied health personals: The highest number of employees working as allied health was 2208 Saudi males located in Riyadh and the lowest number was 0 non saudi female located in the north.

Nurses: The highest number of employees working as nurses was 2308 Saudi females in Riyadh and the lowest number was 0 non-saudi male located in jazan and najran.

Doctors: The highest number of the forces working as doctors was 1419 non-Saudi males in Riyadh and the lowest number was 2 saudi females located in the north.

Show me as graph

CLINCIS

INVESTIGATIONS

EVALUATION

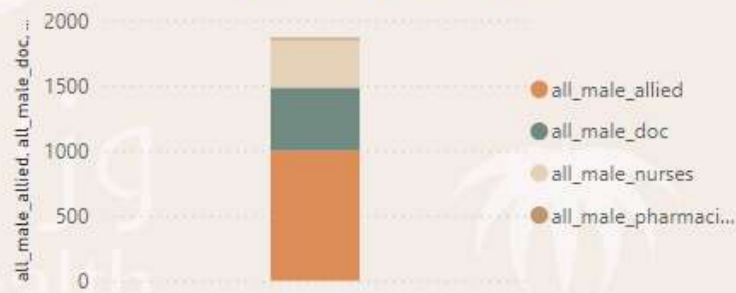


Gender comparison in terms of jobs

Region

- ☐ Al-Ahsa
- ☐ Al-Bahah
- ☐ Al-Jouf
- ☐ Al-Qassim
- ☐ Al-Qunfudhah
- ☐ Asir
- ☐ Bishah
- ☐ Eastern province saudi arabia
- ☐ Ha'il
- ☐ Hafr Al-Batin
- ☒ Jazan
- ☐ Jeddah
- ☐ Madinah
- ☐ Makkah
- ☐ Najran
- ☐ Northern borders
- ☐ Qurayyat
- ☐ Riyadh
- ☐ Tabuk

Male workforces

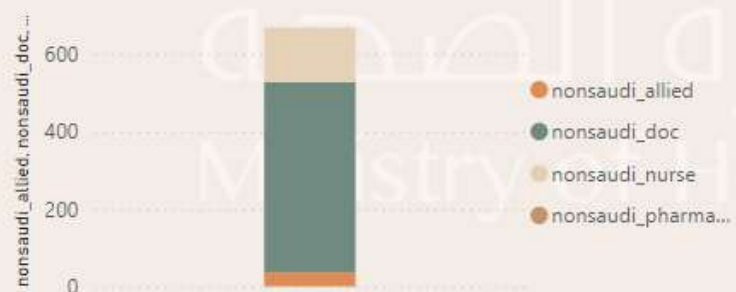


Female workforces



A comparison between Saudi nationality and others in terms of jobs

non-saudi workforces



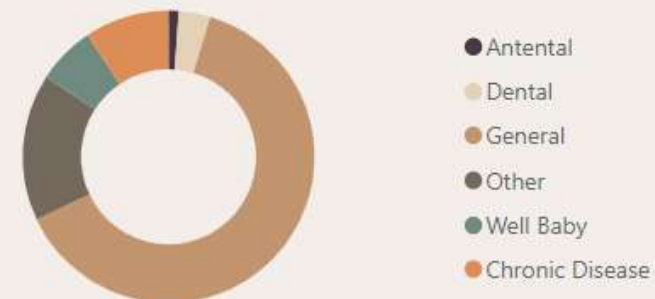
saudi workforces





WORKFORCES

MOH PHCs Visits



Show me as text

INVESTIGATIONS

EVALUATION

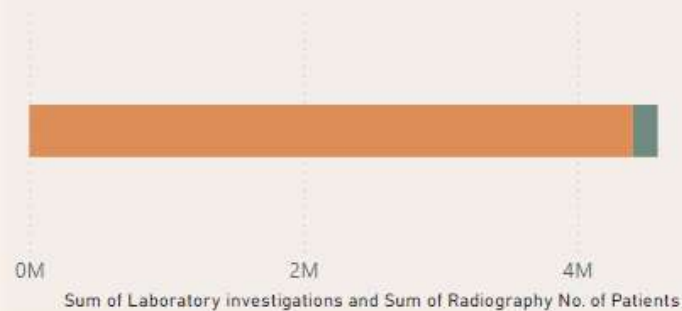


WORKFORCES

CLINCIS

Laboratory and Radiography Investigations

● Sum of Laboratory investigations ● Sum of Radiography No. of Patients



Show me as text

EVALUATION



WORKFORCES

CLINCIS

INVESTIGATIONS

In 2018: The evaluation starts in April, and the highest evaluation was 74.81/100 in November, however, the evaluation at its lowest was 70.05/100 in May.

In 2019: The highest evaluation was 75.49/100 in January, however, the evaluation at its lowest was 71.67/100 in October.

In 2020: The highest evaluation was 81.45/100 in December, however, the evaluation at its lowest was 73.75/100 in February.



Ask a question about your data

Try one of these to get started


what is the sum physicisn by
sheet 3 region

what is the sum nurse by
column 24

what is the sum nurse by
column 31

what is the sum allied by
column 23

[Show all suggestions](#)

 Filters (including highlights) from the source page have been applied.



EASTERN

WESTERN

NORTH

SOUTHERN

CENTRAL

EVALUATION



مراكز الرعاية الأولية

Primary care centers



Region	saudi female Physician
Riyadh	387
Makkah	182
Jeddah	198
Ta`if	32
Medinah	135
Qaseem	57
Eastern province	481
Al-Ahsa	79
Hafr Al-Baten	12
Aseer	58
Bishah	3
Tabouk	17
Ha`il	26
Northern borders	23
Jazan	40
Najran	5
Al-Bahah	4
Al-Jouf	9
Qurayyat	2
Qunfudah	7

saudi male Physician**non-saudi female Physician**

602	683
289	84
209	46
153	132
280	162
168	209
358	133
227	41
46	59
359	179
51	78
65	82
55	123
27	69
202	207
36	84
48	86
30	52
18	24
31	48

non-saudi male Physician**saudi female Nurses**

817	2,308
82	497
53	405
199	467
199	898
283	687
205	1,962
68	475
85	361
381	944
160	232
99	417
146	510
132	251
283	918
144	128
164	134
105	309
41	87
63	102

saudi male Nurses**non-saudi female Nurses**

1,162	417
544	27
242	59
443	236
709	126
513	257
217	174
172	89
206	49
433	277
87	81
230	42
315	83
139	32
367	141
210	145
246	225
251	19
95	11
58	61

non-saudi male Nurses**saudi female Pharmacist**

7	112
2	8
1	8
3	5
0	8
0	8
0	48
0	9
0	5
1	23
6	0
1	5
0	4
0	2
0	7
0	1
5	1
0	2
0	1
0	3

saudi male Pharmacist**non-saudi female Pharmacist**

53	0
9	0
9	0
14	0
14	2
12	0
23	1
14	0
4	0
48	0
5	0
6	2
7	0
2	0
15	0
11	0
7	0
6	0
1	0
5	0

non-saudi male Pharmacist**saudi female Allied health personnel**

2	786
0	165
0	145
0	64
0	179
0	84
0	561
0	139
0	57
0	107
1	22
0	64
0	35
0	76
0	103
0	17
3	18
0	40
0	13
0	13

saudi male Allied health personnel**non-saudi female Allied health personnel**

2,208	14
679	1
672	2
531	6
1,114	0
1,087	7
929	5
487	5
267	2
1,000	9
193	4
295	12
448	0
181	0
968	6
539	3
369	17
305	5
96	1
211	0

non-saudi male Allied health personnel**Total by region**

51	9609
1	2570
7	2056
0	2285
4	3830
3	3375
10	5107
2	1807
3	1156
7	3826
3	926
4	1341
1	1753
3	937
31	3288
2	1325
3	1330
2	1135
1	391
4	606

Total saudi female Physician

Total saudi male Physician

1,757

3,254

Total non-saudi female Physicians

Total non-saudi male Physicians

2,581

3,709

Total female Physicians

Total male Physicians

4,338

6,963

Total saudi Physicians

Total non-saudi Physicians

5,011

6,290

Total Physicians

Saudi female Physicians percentage

11,301

41

Saudi male Physicians percentage	Total saudi Physicians percentage
47	44

Total saudi female Nurses

Total saudi male Nurses

11,822

6,675

Total non-saudi female Nurses

Total non-saudi male Nurses

2,501

26

Total female Nurses

Total male Nurses

14,323

6,701

Total saudi Nurses

Total non-saudi Nurses

18,497

2,527

Total Nurses

Saudi female Nurses percentage

21,024

83

Saudi male Nurses percentage	Total saudi Nurses percentage
99.6	88

Total saudi female Pharmacist

Total saudi male Pharmacist

260

265

Total non-saudi female Pharmacist

Total non-saudi male Pharmacist

5

6

Total female Pharmacist

Total male Pharmacist

265

271

Total saudi Pharmacist

Total non-saudi Pharmacist

525

11

Total Pharmacist

Saudi female Pharmacist percentage

536

98

Saudi male Pharmacist percentage	Total saudi Pharmacist percentage
98	98

Total saudi female Allied health personnel

Total saudi male Allied health personnel

2,688

12,579

Total non-saudi female Allied health personnel	Total non-saudi male Allied health personnel
99	142

Total female Allied health personnel

Total male Allied health personnel

2,787

12,721

Total saudi Allied health personnel

Total non-saudi Allied health personnel

15,267

241

Total Allied health personnel

15,508

Saudi female Allied health personnel percentage

96

Saudi male Allied health personnel percentage

99

Total saudi Allied health personnel percentage

98

Region	Saudi-General clinics	Non Saudi-General clinics	Saudi-Chronic disease clinic
Riyadh	4,432,520	731,366	750,229
Makkah	1,490,551	495,861	373,791
Jeddah	1,789,611	199,202	219,123
Ta`if	1,242,811	80,962	194,342
Medinah	2,603,666	1,219,313	338,651
Qaseem	2,039,217	152,671	381,825
Eastern province	1,575,261	253,340	269,288
Al-Ahsa	1,301,977	80,743	250,800
Hafr Al-Baten	580,277	55,058	66,756
Aseer	2,370,776	142,101	313,250
Bishah	743,865	60,526	134,020
Tabouk	818,487	51,443	131,779
Ha`il	1,183,834	108,421	147,263
Northern borders	730,909	42,340	39,156
Jazan	2,712,184	141,328	495,795
Najran	887,494	113,859	85,018
Al-Bahah	899,105	67,190	226,980
Al-Jouf	546,620	43,628	79,131
Qurayyat	169,605	11,410	10,741
Qunfudah	625,721	33,935	129,373

Non saudi-Chronic disease clinic	Saudi -Dental clinic	Non Saudi- Dental clinic	Saudi - Antenatal clinic
□	121,133	2,644	61,811
42,765	78,180	2,604	16,914
20,982	134,263	3,381	15,828
10,606	150,909	1,187	14,591
12,306	140,344	2,021	50,954
16,660	148,455	2,723	37,202
34,639	190,319	742	38,880
11,118	169,629	2,905	70,618
3,327	46,525	1,405	9,734
10,575	109,461	3,298	36,833
6,510	50,669	681	11,803
5,830	55,922	571	24,784
6,073	40,385	137	27,420
2,339	30,852	245	15,132
14,159	117,036	2,560	47,798
14,015	40,082	14	16,358
8,282	63,269	600	20,145
3,532	48,328	510	18,850
1,155	13,748	289	9,976
2,319	34,922	847	9,821

Non Saudi - Antenatal clinic	Saudi- Well-baby clinic	Non Saudi- Well-baby clinic	Saudi- Other clinics
3,262	393,318	23,703	831,217
1,142	96,285	6,503	517,316
1,187	224,126	88,375	491,151
860	112,424	4,813	211,596
1,777	273,086	31,531	699,158
1,040	187,571	11,514	488,191
3,048	236,418	53,212	466,276
2,096	306,405	29,532	994,898
847	43,633	3,199	128,953
1,766	204,966	18,113	481,710
291	70,951	1,817	120,738
327	168,123	5,190	219,347
670	96,559	2,542	252,123
535	52,441	2,370	130,442
2,291	186,987	14,012	721,602
3,545	106,159	12,364	195,374
955	68,115	3,315	240,735
1,044	137,512	16,306	121,750
630	24,218	1,073	46,868
404	36,322	1,077	113,814

Non Saudi- Other clinics
173,441
113,311
74,940
22,749
75,880
50,624
73,932
79,908
14,828
34,640
14,597
20,500
31,823
13,788
51,473
31,531
19,197
17,857
4,540
8,938

year 2018

Month	MOH PHCs Overall Score
January	
February	
March	
April	71.91
May	70.05
June	71.86
July	72.14
August	71.62
September	73.87
October	74.43
November	74.81
December	74.65

year 2019

Month	MOH PHCs Overall Score
January	75.49
February	74.75
March	75.44
April	73.6
May	71.81
June	73.33
July	74.37
August	73.4
September	70.76
October	71.67
November	73.08
December	73.46

year 2020

Month	MOH PHCs Overall Score
January	75.54
February	73.75
March	74.59
April	79.29
May	74.9
June	76.57
July	79.35
August	77.98
September	78.25
October	80.07
November	80.82
December	81.45

Region	Laboratory investigations
Riyadh	297,687
Makkah	390,886
Jeddah	360,449
Ta`if	102,819
Medinah	430,034
Qaseem	329,522
Eastern province	291,835
Al-Ahsa	437,323
Hafr Al-Baten	90,002
Aseer	245,211
Bishah	92,464
Tabouk	89,791
Ha`il	233,553
Northern borders	122,049
Jazan	487,169
Al-Bahah	136,531
Al-Jouf	61,295
Qurayyat	26,017
Qunfudah	52,918

Radiography No. of Patients	
16,871	
20,147	
12,958	
3,312	
9,336	
10,781	
21,852	
12,165	
5,926	
9,074	
602	
1,510	
6,462	
6,189	
11,833	
7,162	
3,110	
1,103	
2,438	