



HOSPITAL EMERGENCY ROOM DASHBOARD

MONTHLY VIEW

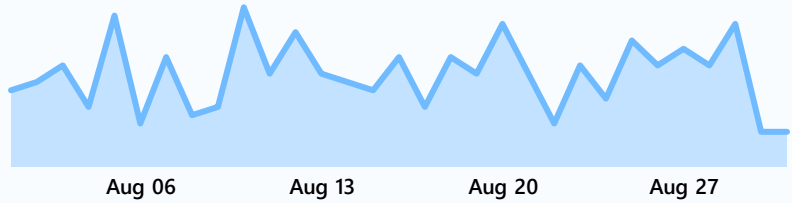
Aug 2023

Year
2023

Month Name
Aug

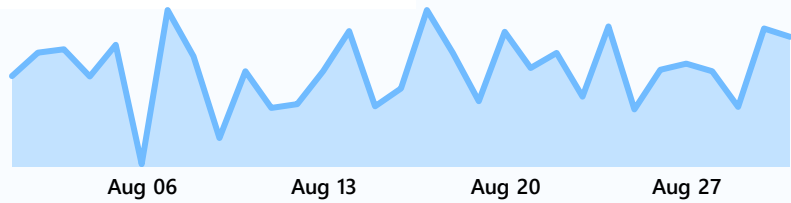
No. of Patients

493



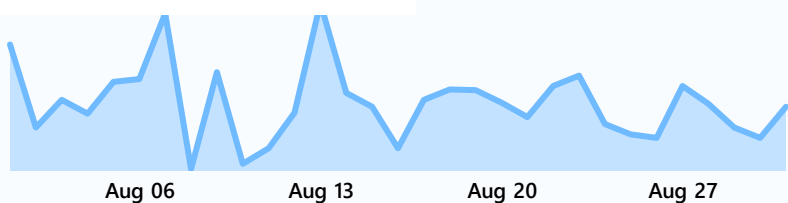
Avg Wait Time

36.4 Min



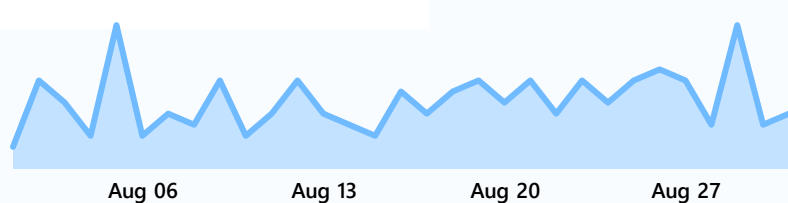
Patient Satisfaction Score

5.06




No. of Patients Referred

191



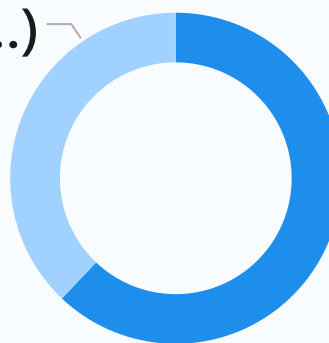
Patients Admission Status

Admitted Status	Patientnts	%of Total
Not Admitted	260	52.74%
Admitted	233	47.26%



% Waring time status

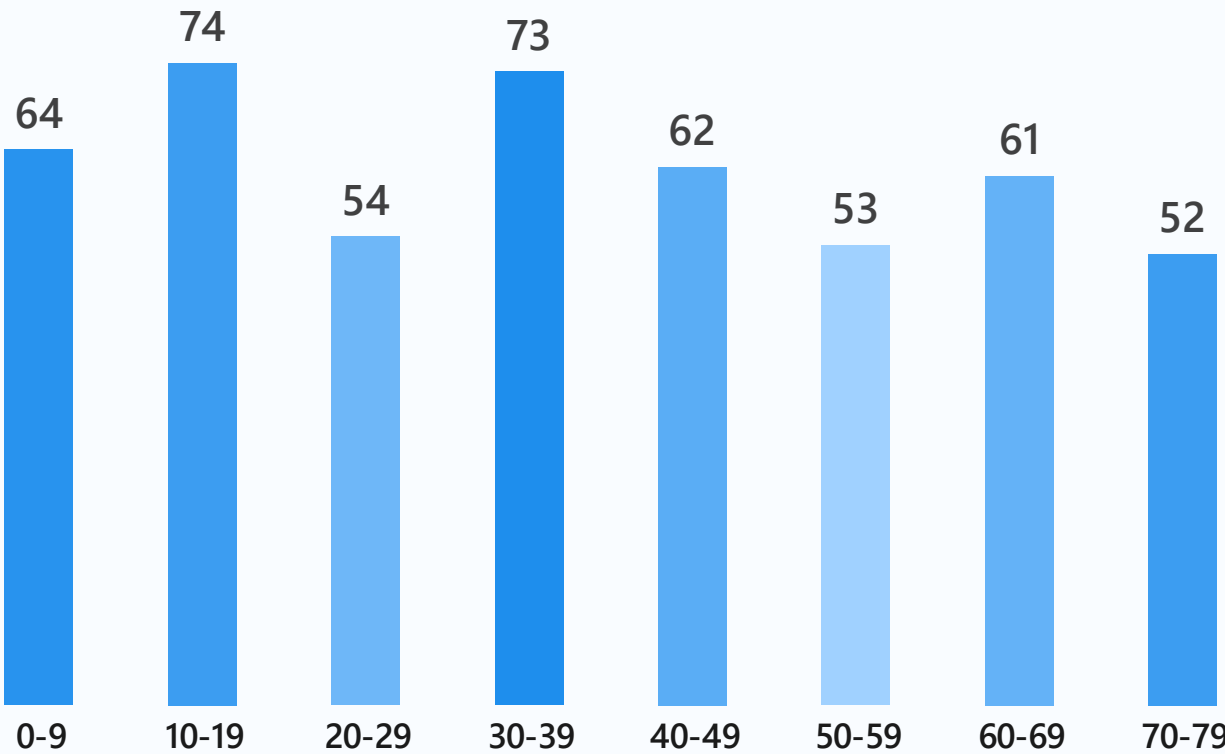
187.0 (3...)



306.0
(62%)

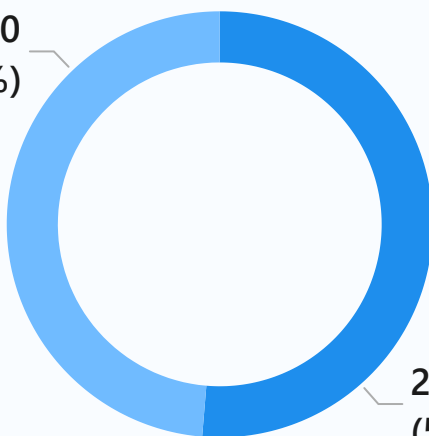
Warting time status	Mon	Tue	Wed	Thu	Fri	Sat	Sun
Target Missed	46	42	44	53	35	46	40
Within Target	20	29	27	22	31	31	27

No. of Patients by Age Group



No.of Patients by Gender

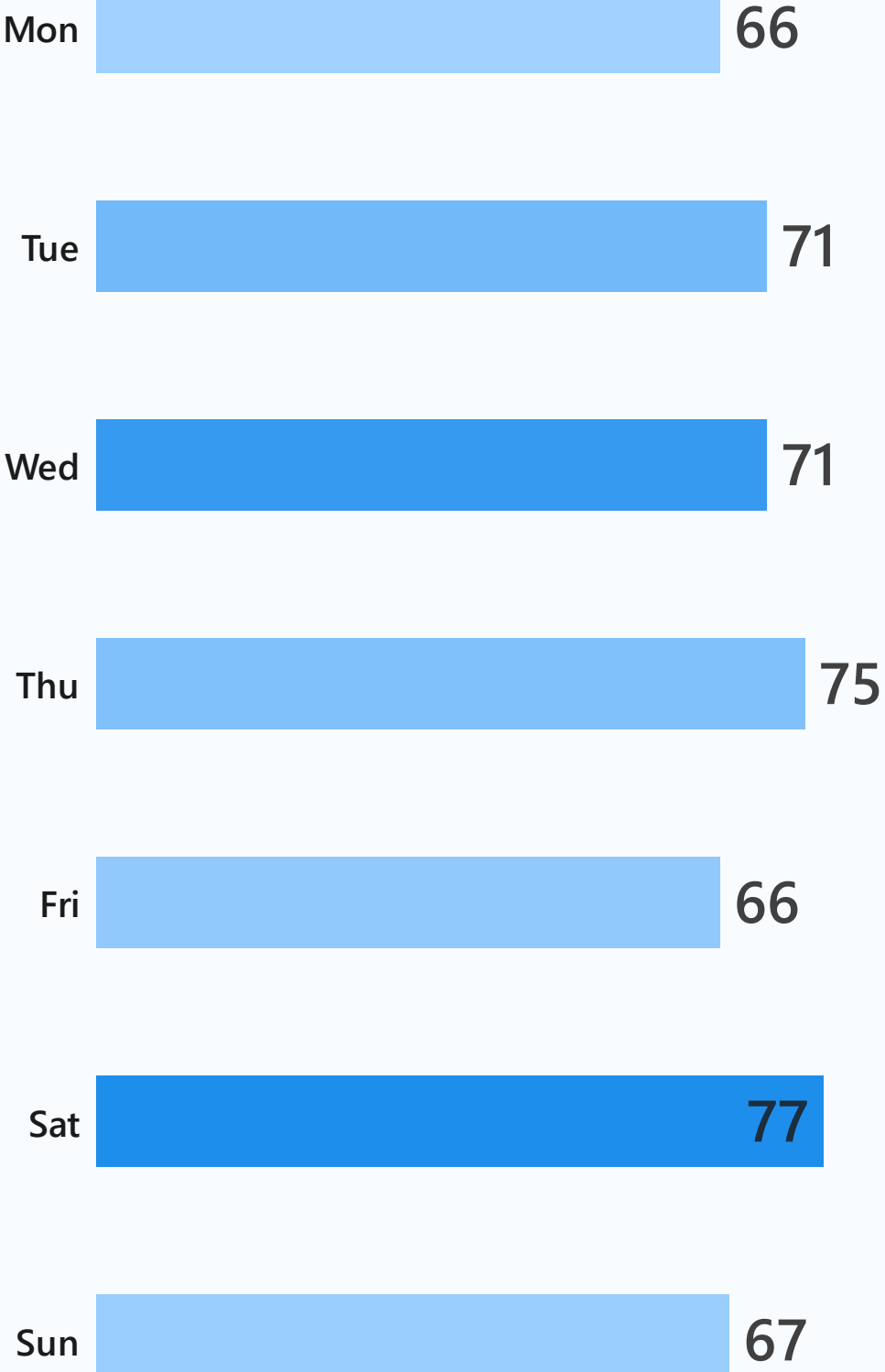
240.0
(49%)



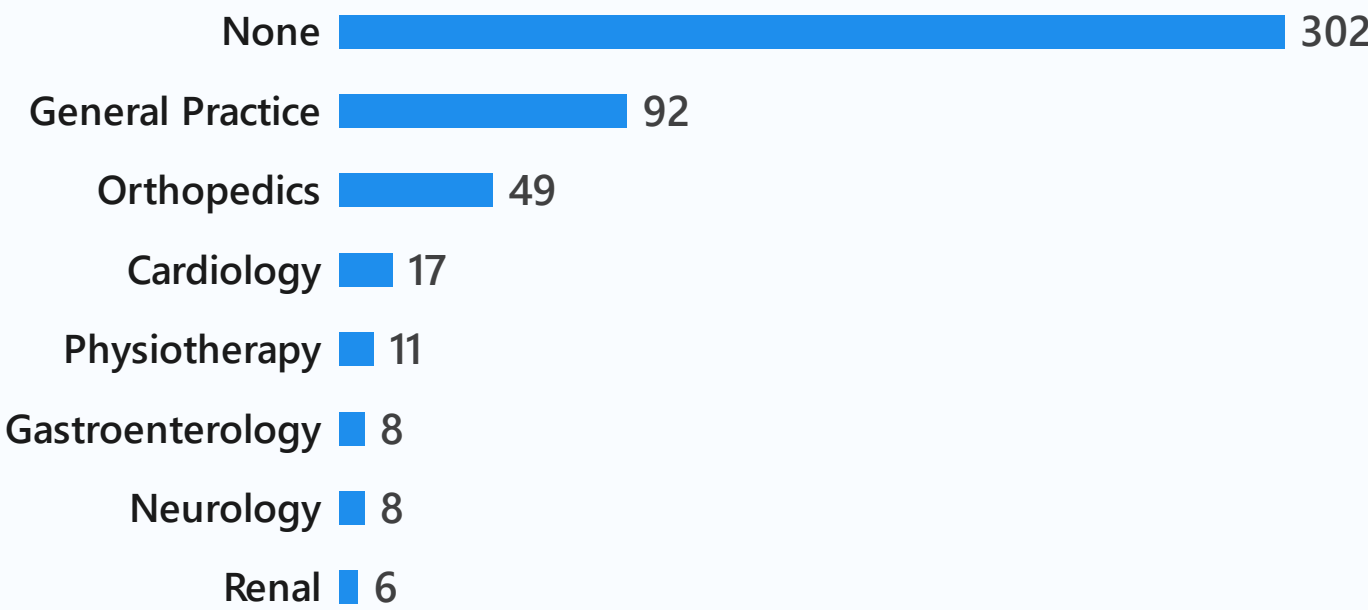
Male
Female

253.0
(51%)

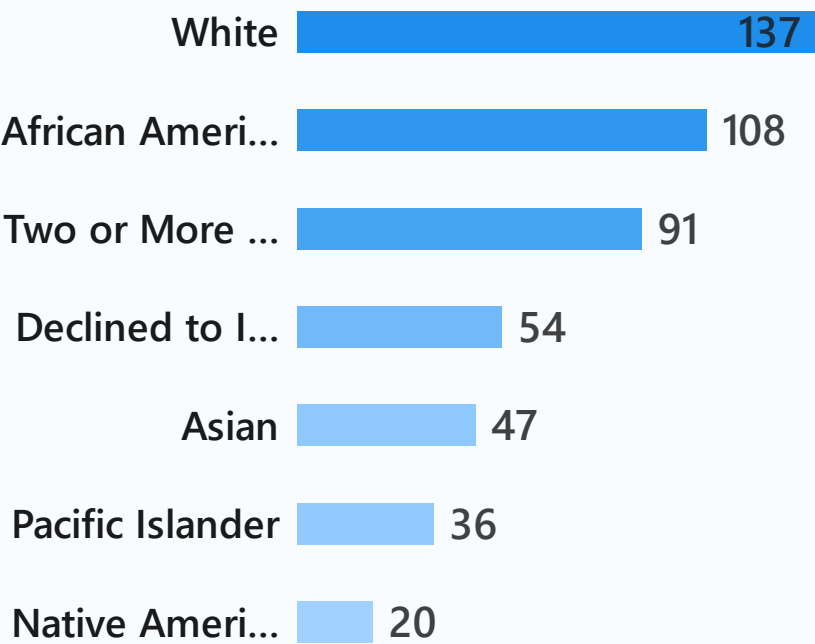
No of Patients by Day name



No of Patients by Department Referral



No of Patients by Patient Race



Monthly view

Consolidated view

Patient Details

Key Takeaways





HOSPITAL EMERGENCY ROOM DASHBOARD

CONSOLIDATED VIEW

4/1/2023

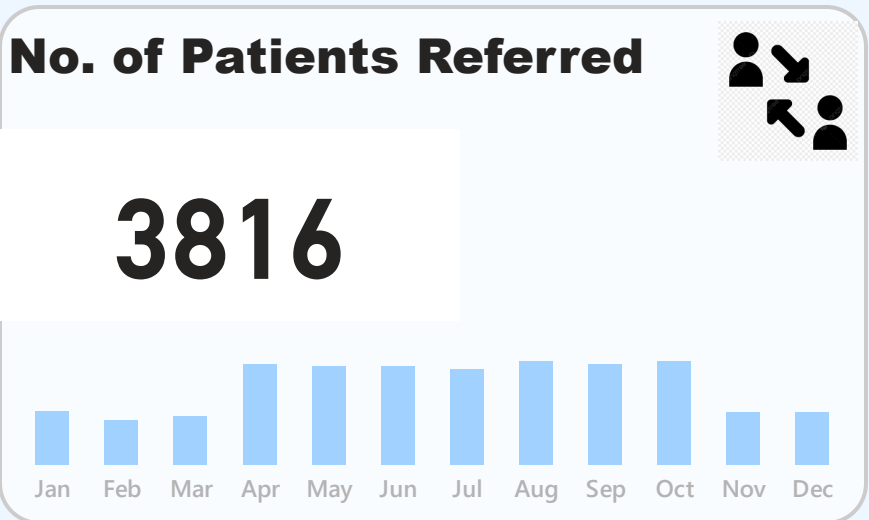
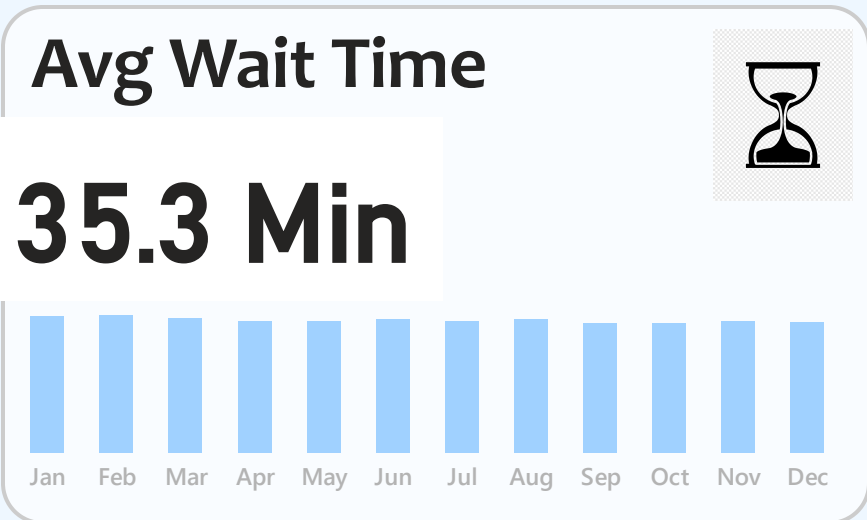
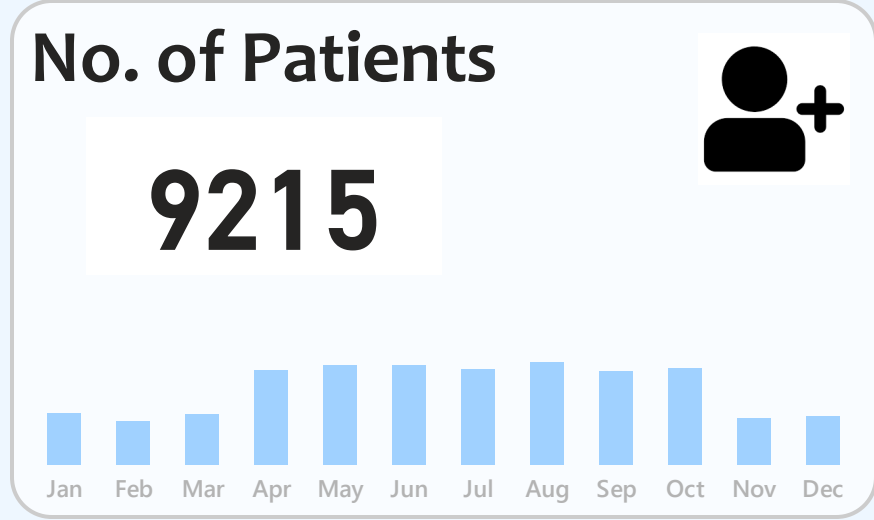
10/30/2024

Monthly view

Consolidated view

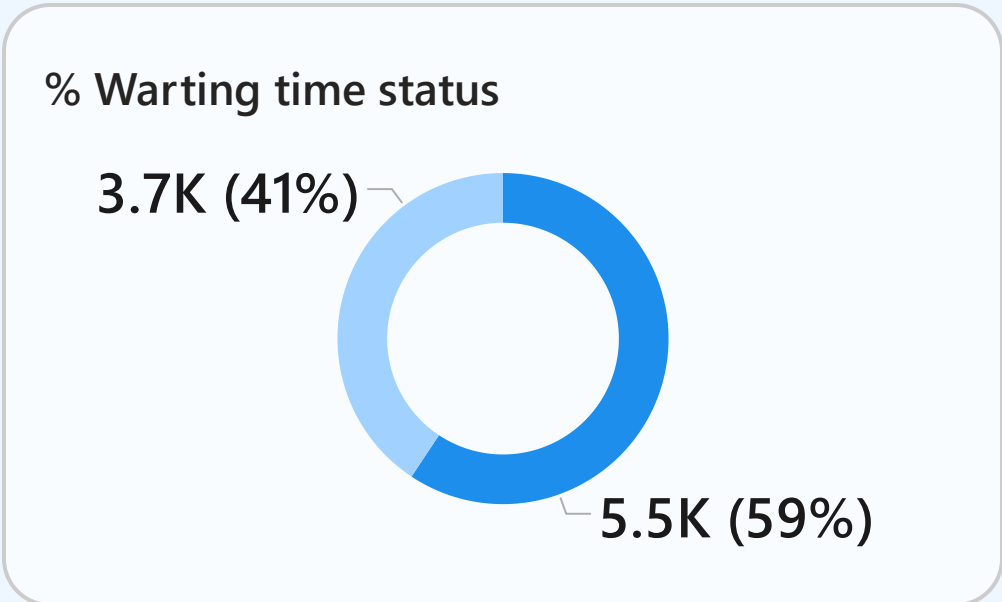
Patient Details

Key Takeaways

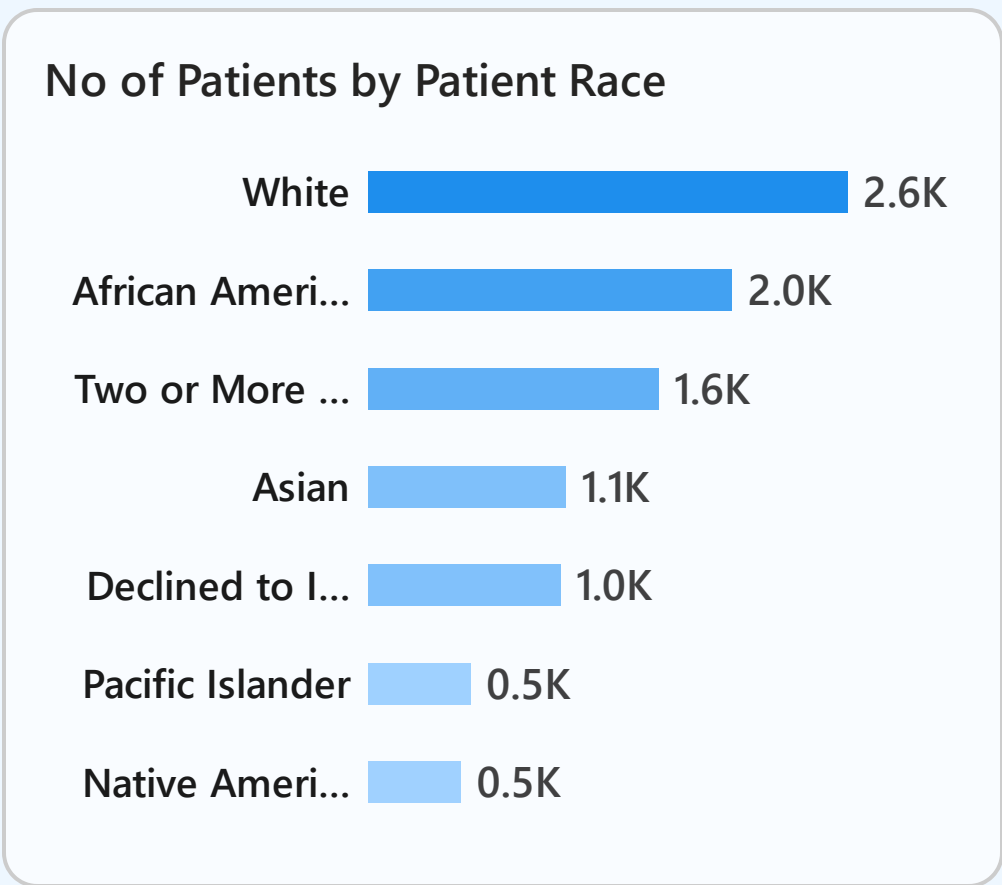
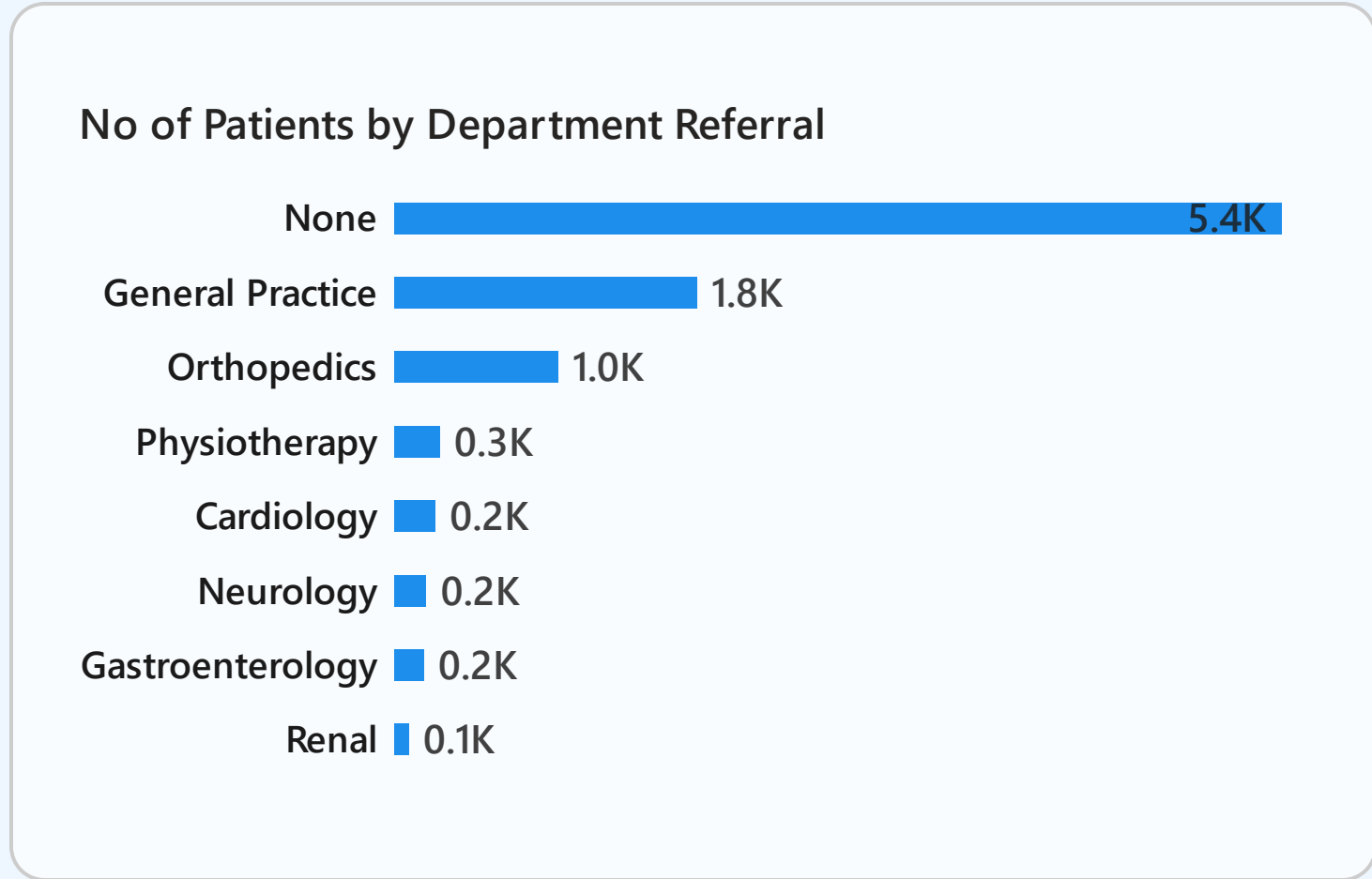
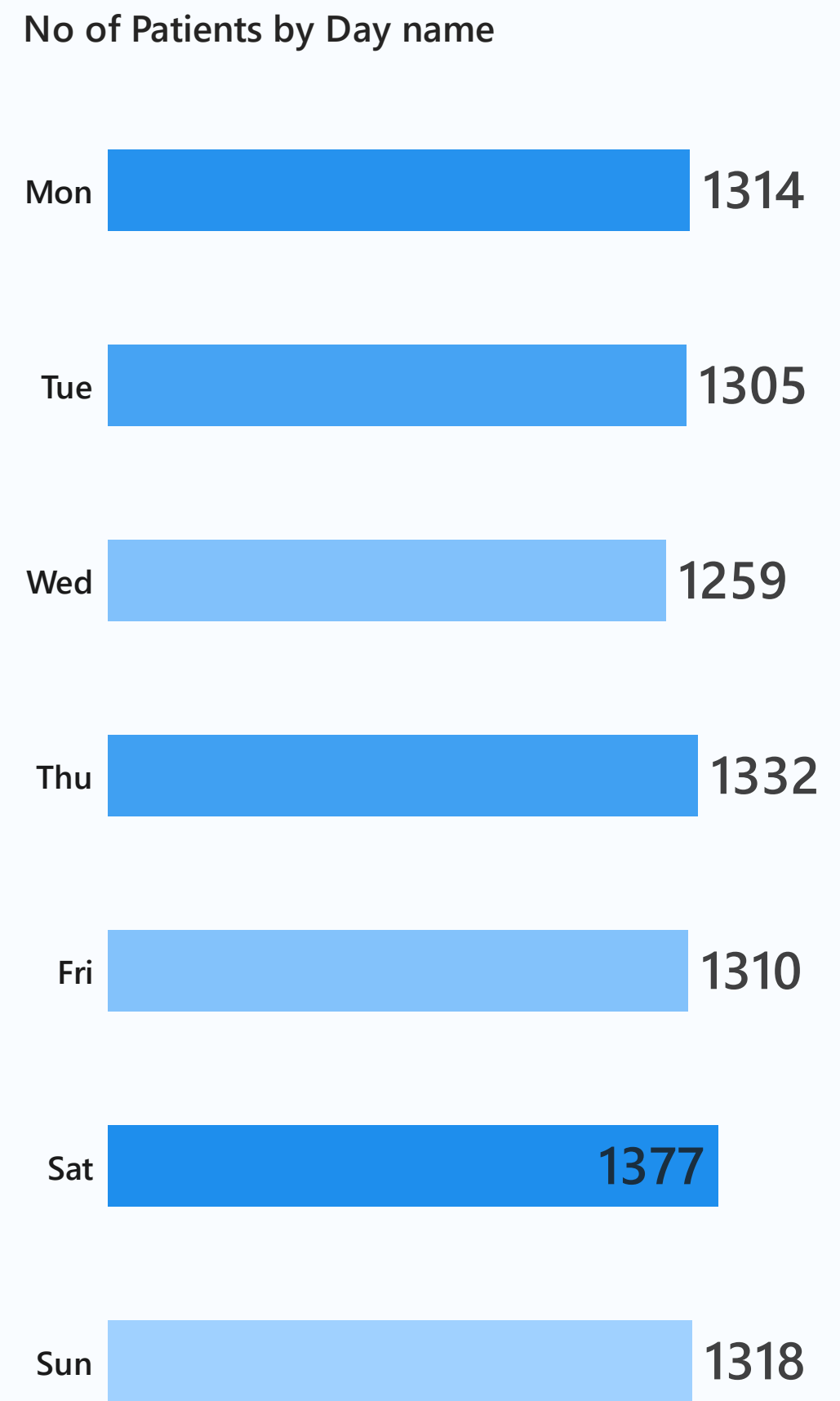
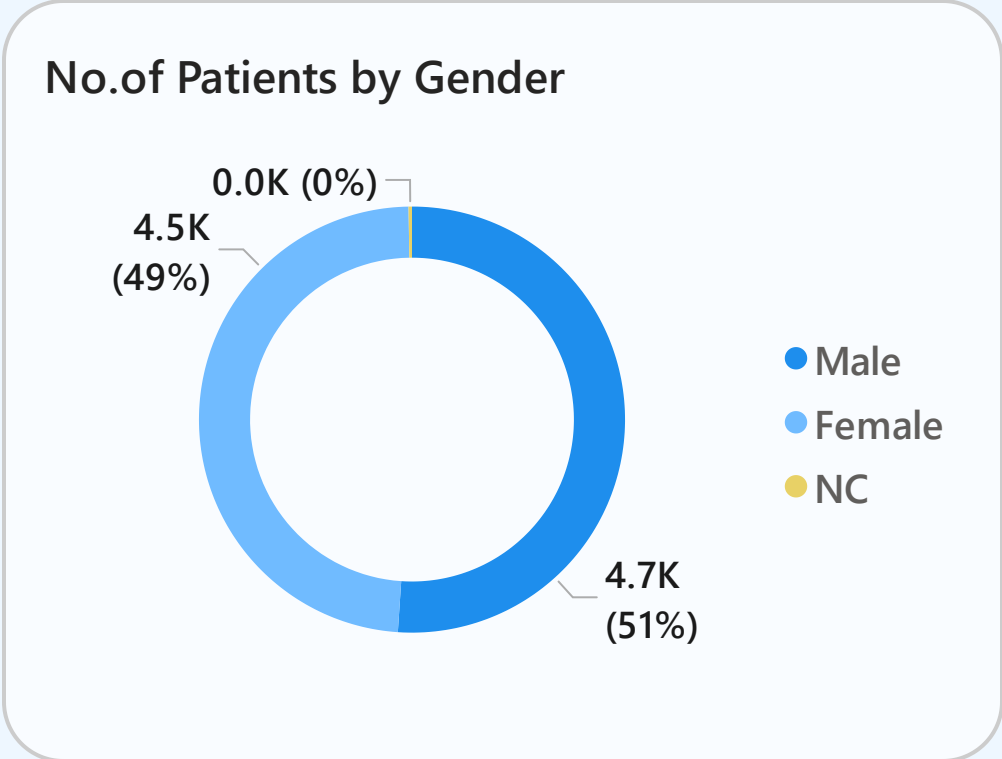
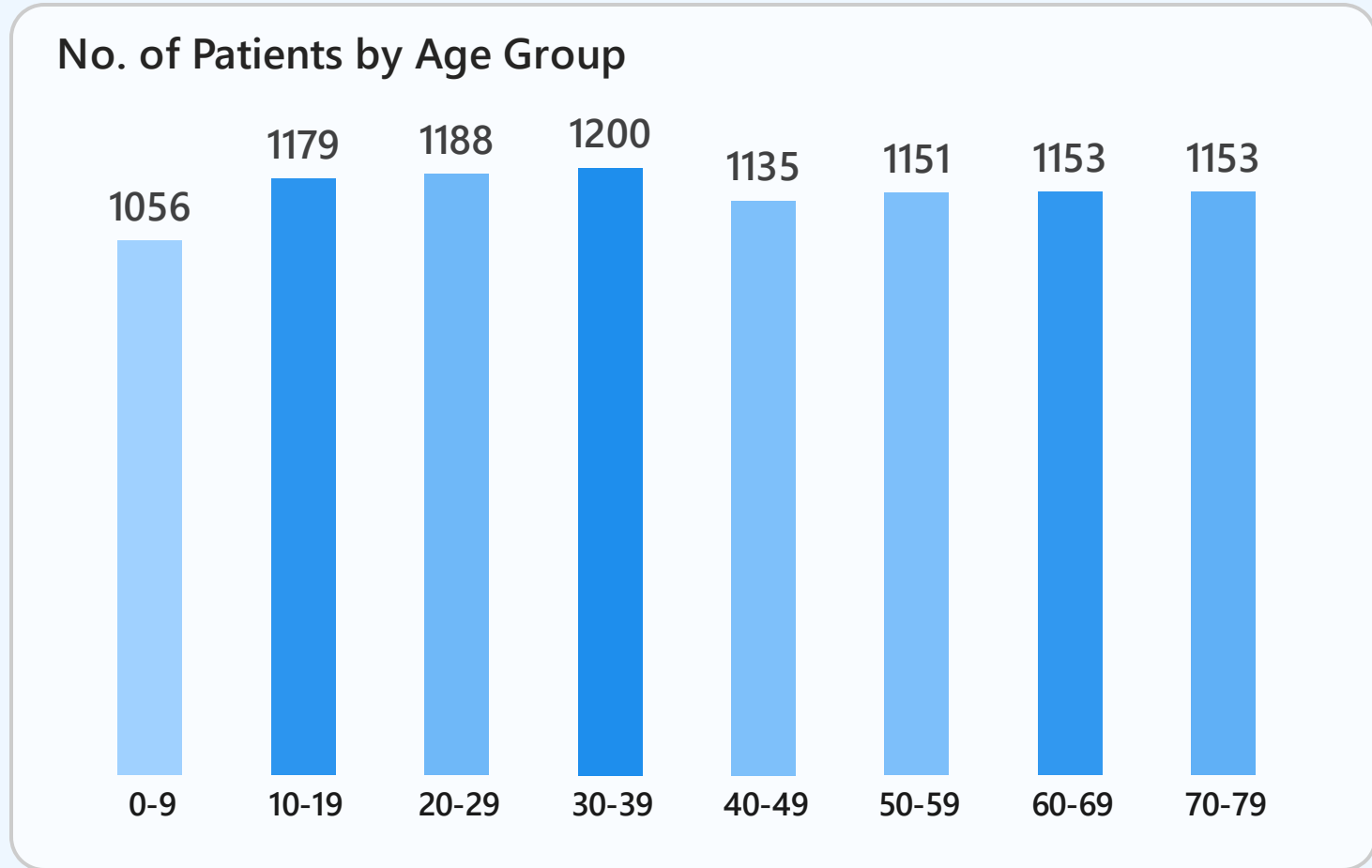


Patients Admission Status

Admitted Status	Patientnts	%of Total
Admitted	4611	50.04%
Not Admitted	4604	49.96%



Warting time status	Mon	Tue	Wed	Thu	Fri	Sat	Sun
Target Missed	802	767	745	770	757	837	712
Within Target	512	538	514	562	553	540	578





HOSPITAL EMERGENCY ROOM DASHBOARD

PATIENT DETAILS

4/1/2023

10/30/2024

Monthly view

Consolidated view

Patient Details

Key Takeaways



Patient Id	Patient Name	Patient Gender	Patient Age	Patient Admission Date	Patient Race	Patient Waittime	Department	Referral	Admission Status
107-06-8299	D Jeynes	Female	50	5 September, 2023	Declined to Identify	10	General Practice		Not Admitted
107-19-6298	K Clendennen	Male	28	15 August, 2024	Asian	10	Orthopedics		Not Admitted
111-90-3138	P Claige	Male	1	17 October, 2023	African American	10	Orthopedics		Admitted
119-06-4805	Q Franzen	Male	75	15 February, 2024	Asian	10	General Practice		Admitted
120-58-8955	N Grayling	Male	69	13 September, 2023	White	10	None		Admitted
126-09-0081	Y Waiting	Female	67	9 June, 2023	African American	10	Orthopedics		Admitted
127-74-5580	B Lambswood	Male	17	27 May, 2024	Two or More Races	10	General Practice		Not Admitted
128-10-0306	P Boyett	Female	45	23 June, 2024	African American	10	None		Not Admitted
132-94-9742	E Nappin	Female	48	27 February, 2024	White	10	General Practice		Admitted
137-21-4628	Q Warrick	Male	34	10 May, 2024	Asian	10	General Practice		Not Admitted
150-06-3104	W Melland	Female	20	14 May, 2024	Asian	10	General Practice		Admitted
153-51-8349	X Mancktelow	Male	18	4 May, 2024	Declined to Identify	10	None		Admitted
156-26-5666	N Keysall	Female	2	20 October, 2024	Declined to Identify	10	General Practice		Admitted
158-96-8777	Z MacCheyne	Male	21	27 June, 2023	White	10	None		Not Admitted
170-12-3064	M Brandrick	Female	22	22 August, 2023	African American	10	General Practice		Not Admitted
176-32-3686	N Brimson	Male	26	8 April, 2023	White	10	Cardiology		Not Admitted
182-51-4982	C Ferreira	Male	52	29 December, 2023	Asian	10	None		Admitted
183-23-8555	R Priestnall	Male	77	23 June, 2024	White	10	None		Admitted
184-86-0569	V Kilcullen	Female	41	21 October, 2023	Asian	10	Gastroenterology		Admitted
187-33-6988	Z Scotfurth	Male	64	21 September, 2024	Asian	10	General Practice		Not Admitted
189-58-3826	G Alekseev	Male	78	5 July, 2023	White	10	None		Admitted
197-06-5889	O Stillert	Male	76	16 April, 2024	White	10	General Practice		Admitted
198-65-1159	Z Crake	Male	24	5 October, 2024	African American	10	None		Admitted
200-87-7696	V Giovani	Female	13	26 August, 2024	African American	10	None		Admitted
200-98-7030	Y Gerckens	NC	65	27 June, 2024	White	10	Gastroenterology		Not Admitted
208-63-9371	V Verralls	Male	42	1 December, 2023	Pacific Islander	10	General Practice		Admitted
219-14-6147	Z Girardengo	Male	63	10 January, 2024	Native American/Alaska Native	10	Renal		Not Admitted
220-02-8548	E Mattiazzo	Male	50	14 December, 2023	White	10	None		Not Admitted
220-45-5150	H Ruddoch	Male	57	18 August, 2024	Declined to Identify	10	None		Admitted
222-26-0023	X Swaite	Female	79	22 September, 2024	White	10	None		Admitted



HOSPITAL EMERGENCY ROOM DASHBOARD

Key Takeaways

Descriptive Analysis

(April 2023 - October 2024)

The emergency room dataset, covering a period of 19 months, records a total of 9,216 unique patients.

Patient Wait Time & Satisfaction :

The Average Wait time was approximately **35.3 minutes**, indicating a need for improvement to enhance patient flow. The **average satisfaction score** was **4.99 out of 10**, suggesting moderate satisfaction and highlighting areas for improving patients experiences.

Department Referral :

A significant number of patients (5400) did not required referrals . Among those referred, the most common were **General Practice (1840 cases)** and Orthopedics (995 Cases), followed by Physiotherapy (276 cases) and Cardiology (248 Cases) .

Peak busy Periods :

The busiest day were **Monday(1377 Patients)**, Saturday (1322 Patients), and Tuesday(1318 Patients), The busiest hours were 11 AM, 7 PM , 01 PM, and 11 PM indicating need of ample staffing during these periods.

Patient Demographics :

Age Groups : Adults(**30 -39 Years**) Formed a large group (**1200 Patients**), followed by young adults (20 - 29 Years) with 1188 Patients. Other significant groups included middle aged as well (40 - 50 Years).

Race Distribution :

The largest racial group was **White (2571)**, followed by African American (1951), multi racial (1557), and Asian (1060) patients. A significant number of patients (1030) declined to identify their race.

Admission Patterns :

Nearly half of the patients (**4612**) were admitted, while the rest (**4640**) were treated and released.

Summary :

The dataset reveals high patients volumes, moderate satisfaction levels, and common referrals to General Practice and Orthopedics. Mondays and late night to early mornings hours are particularly busy. The patient demographics show a diverse age racial composition, with nearly equal numbers of admitted and non admitted patients. These insights can help optimize resource allocation and improve patient care in the emergency room.

Monthly view

Consolidated view

Patient Details

Key Takeaways

