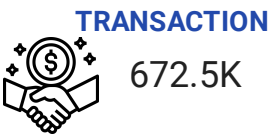


Select date range

Province

Branch



TOTAL SUMMARY  
IN 2020 - 2023

Nett Sales

346.96B

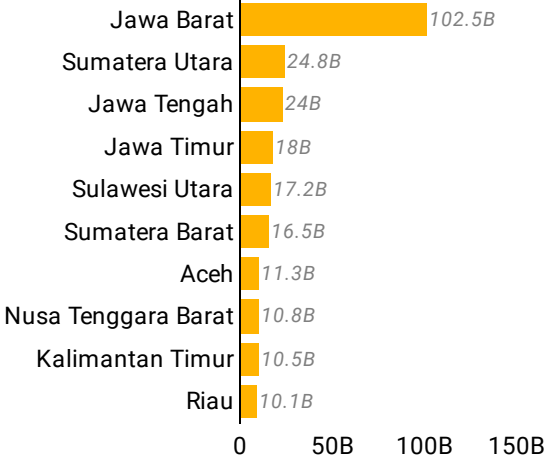
Net Profit

98.54B

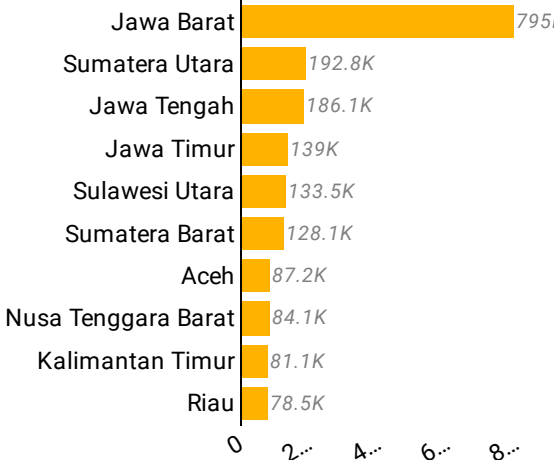
Transaction

672.46K

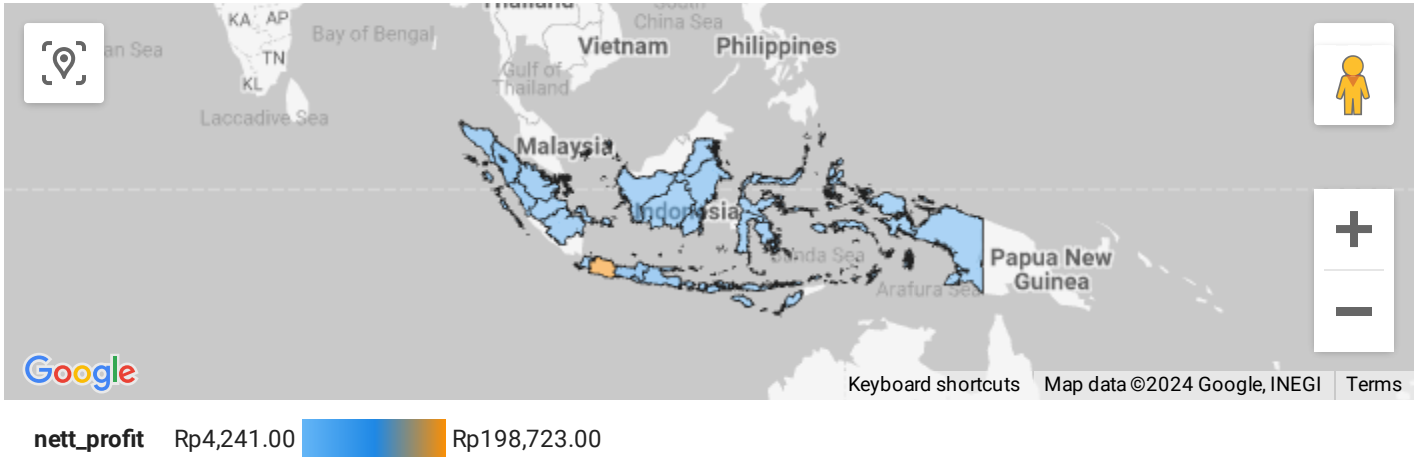
Top 10 Provinces by Nett Sales



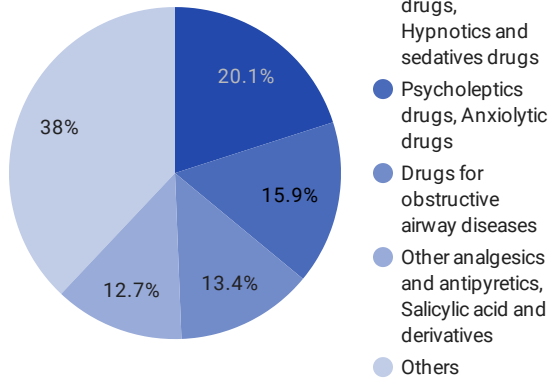
Top 10 Provinces by Transaction



Geographical Map of Total Profit by Province in Indonesia

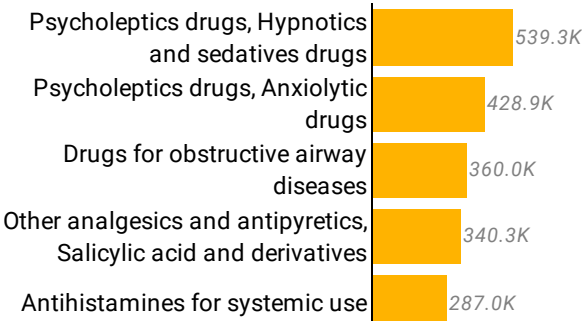


Highest Margins Product

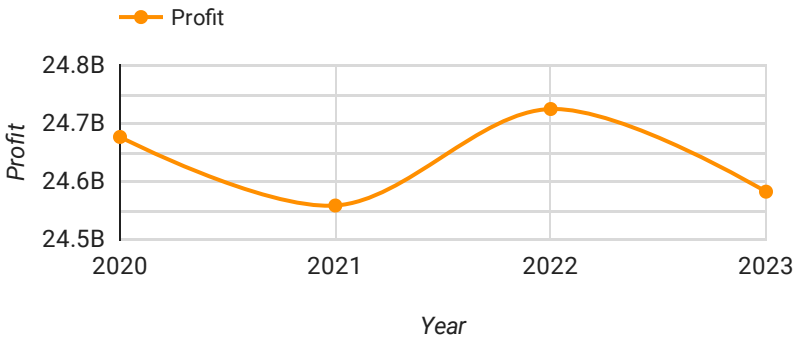


Total Branches  
1,725

Top 5 Transaction Products



Annual Revenue Growth Chart



Top 5 Brances with Hight Ratings but Low Ratings Transactions

Branch	Provinsi	Branch Rating	Transaction Rating
1. Kimia Farma - Klinik-Aptek-	Sumatera Utara	4.38	4.00
2. Kimia Farma - Klinik & Apotek	Sumatera Utara	4.50	4.00
3. Kimia Farma - Apotek	Sumatera Utara	4.53	4.01
4. Kimia Farma - Klinik-Aptek-	Sumatera Selatan	4.41	3.99
5. Kimia Farma - Apotek	Sumatera Selatan	4.35	3.99