



***IES Luis Vélez de Guevara***  
***Dpto. de Informática***

## Unidad 1

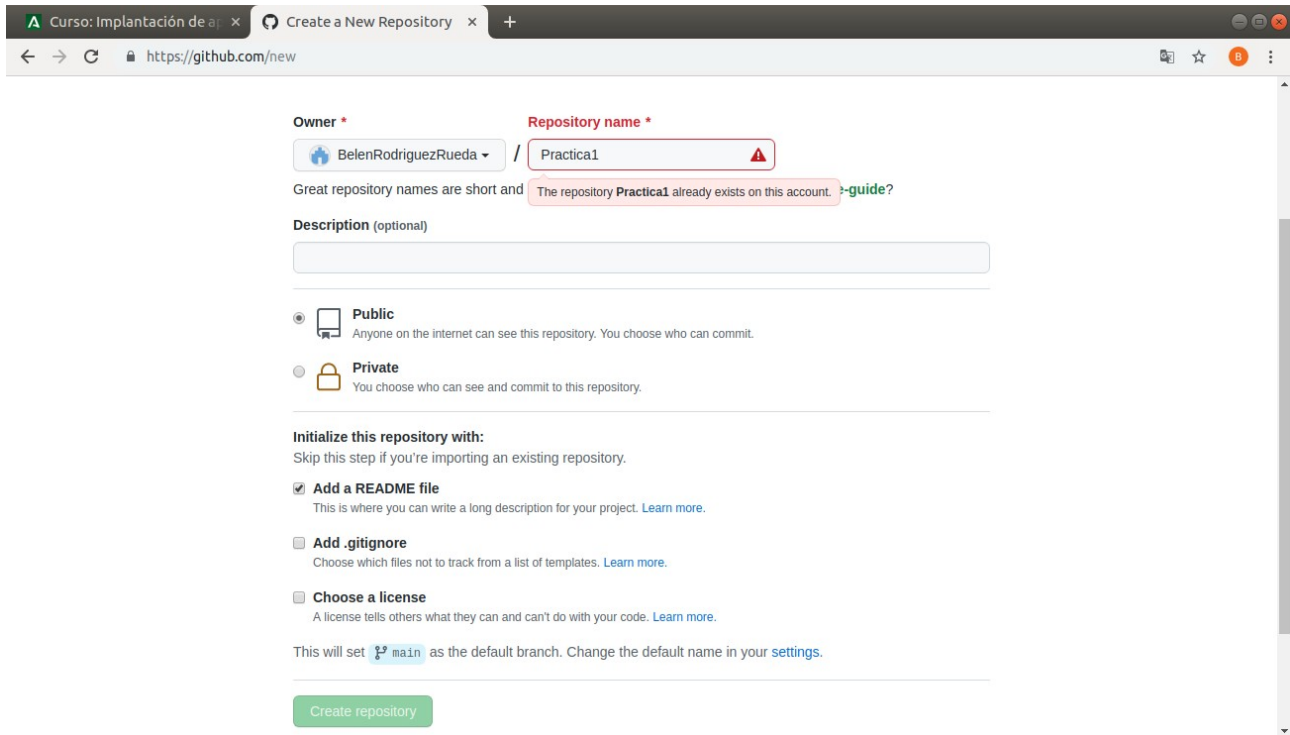
# Repositorio

# Índice

## Índice de contenido

1. Crear repositorio en nuestra cuenta Github.....	3
2. Crear un documento y subirlo a nuestro repositorio en rama “master” .....	3
3. Crear una nueva rama.....	4
4. Modificar el mismo documento y subirlo a la nueva rama.....	4
5. Unir las ramas, revisando posibles conflictos y sinergias.....	4

## 1. Crear repositorio en nuestra cuenta Github



Owner \* **BelenRodriguezRueda** / Repository name \* **Practica1** ⚠

Great repository names are short and The repository **Practica1** already exists on this account. [->guide?](#)

Description (optional)

☒ **Public**  
Anyone on the internet can see this repository. You choose who can commit.

☐ **Private**  
You choose who can see and commit to this repository.

**Initialize this repository with:**  
Skip this step if you're importing an existing repository.

☒ **Add a README file**  
This is where you can write a long description for your project. [Learn more.](#)

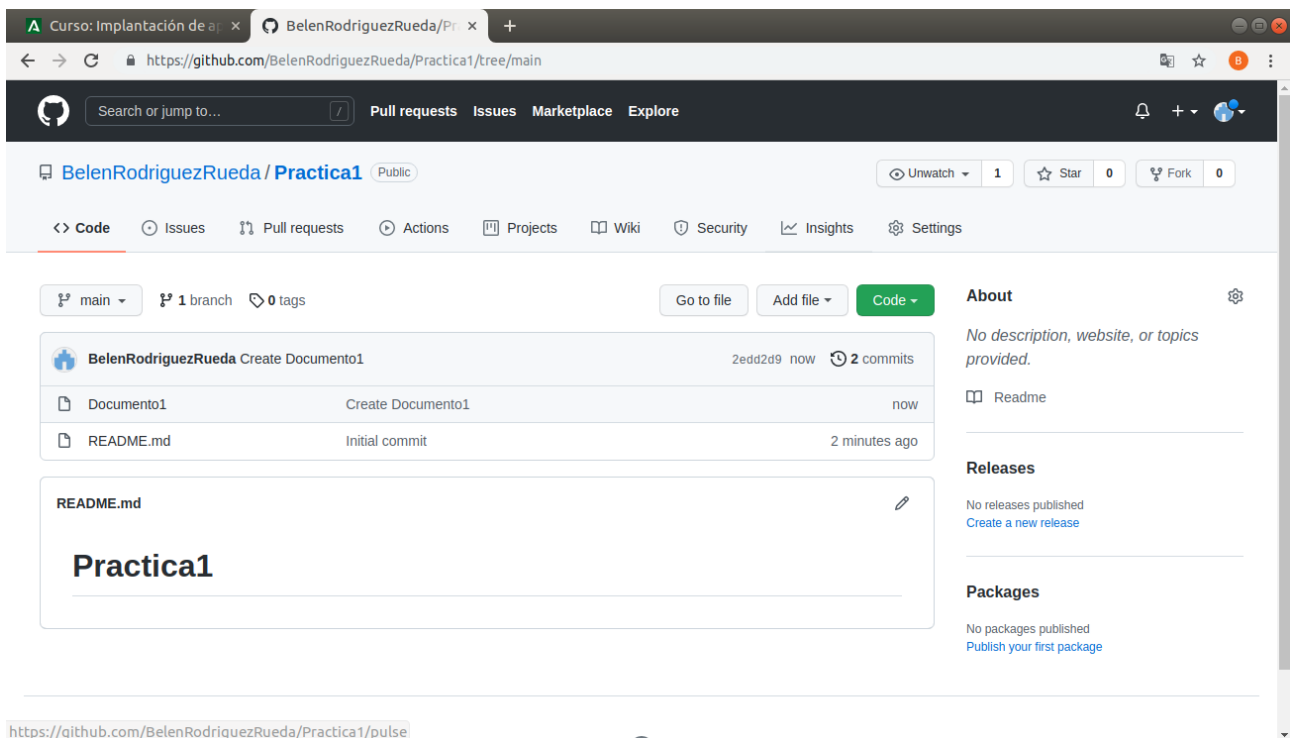
☐ **Add .gitignore**  
Choose which files not to track from a list of templates. [Learn more.](#)

☐ **Choose a license**  
A license tells others what they can and can't do with your code. [Learn more.](#)

This will set `main` as the default branch. Change the default name in your [settings](#).

[Create repository](#)

## 2. Crear un documento y subirlo a nuestro repositorio en rama "master"



Search or jump to... [Pull requests](#) [Issues](#) [Marketplace](#) [Explore](#)

**BelenRodriguezRueda / Practica1** Public Unwatch 1 Star 0 Fork 0

[Code](#) [Issues](#) [Pull requests](#) [Actions](#) [Projects](#) [Wiki](#) [Security](#) [Insights](#) [Settings](#)

`main` 1 branch 0 tags [Go to file](#) [Add file](#) [Code](#)

File	Commit	Time
Documento1	Create Documento1	now
README.md	Initial commit	2 minutes ago

**README.md**

**Practica1**

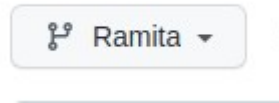
**About**  
No description, website, or topics provided.

**Releases**  
No releases published  
[Create a new release](#)

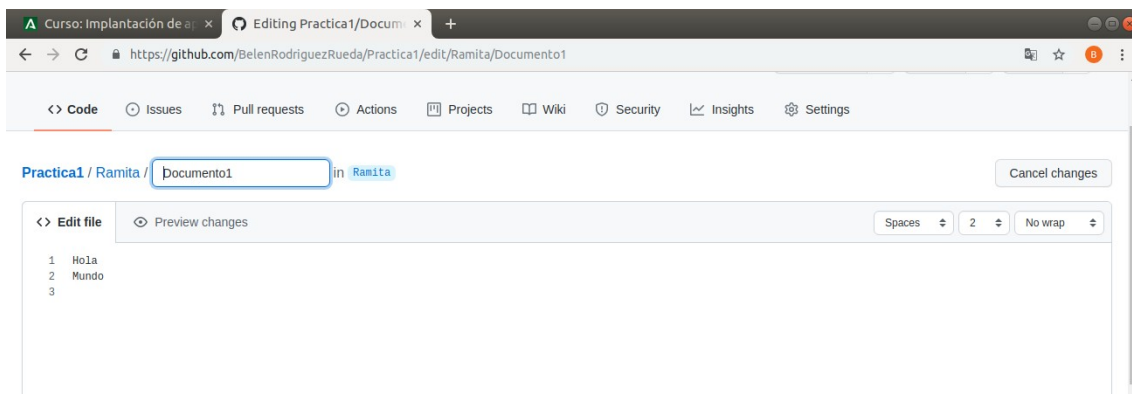
**Packages**  
No packages published  
[Publish your first package](#)

<https://github.com/BelenRodriguezRueda/Practica1/pulse>

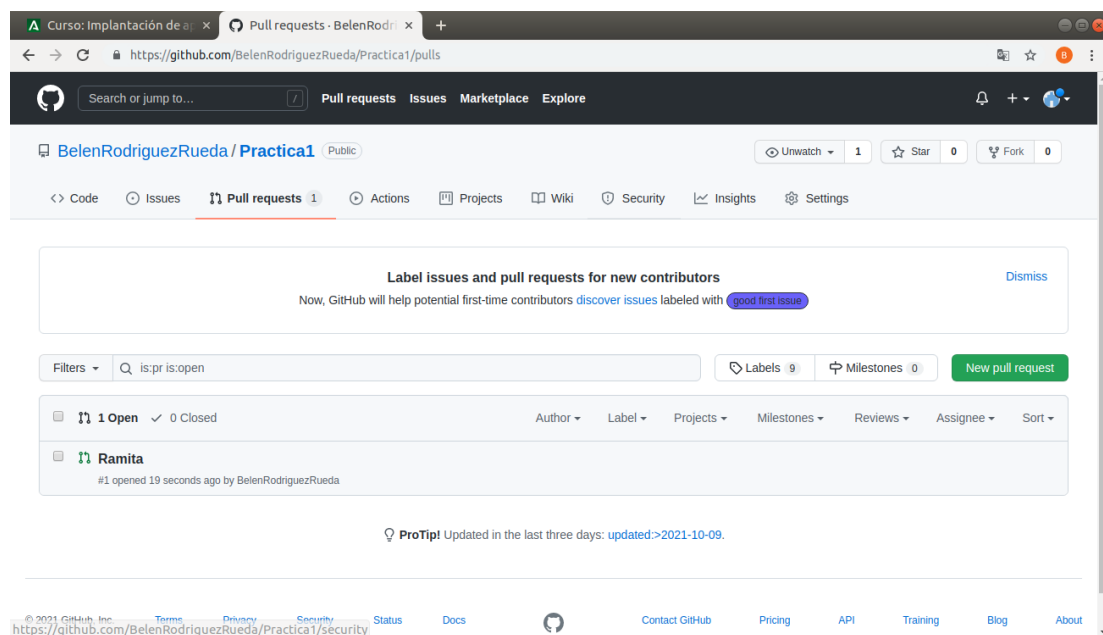
### 3. Crear una nueva rama



### 4. Modificar el mismo documento y subirlo a la nueva rama



### 5. Unir las ramas, revisando posibles conflictos y sinergias.



**Ramita #1**

BelenRodriguezRueda merged 2 commits into `main` from `Ramita` now

Conversation 0 Commits 2 Checks 0 Files changed 2 +2 -1

BelenRodriguezRueda commented 7 days ago  
No description provided.

BelenRodriguezRueda added 2 commits 7 days ago

- Update Documento1 (Verified) 57627da
- Documento1 (Verified) 853d877

BelenRodriguezRueda merged commit 5c24bb7 into `main` now

**Pull request successfully merged and closed**  
You're all set—the `Ramita` branch can be safely deleted.

Reviewers: No reviews  
Assignees: No one—assign yourself  
Labels: None yet  
Projects: None yet  
Milestone: No milestone  
Linked issues: Successfully merging this pull request may close

## 6. Repositorio del compañero

Curso: Implantación de a... BelenRodriguezRueda/Pr... VictorIMWEB/Practica-1

Search or jump to... Pull requests Issues Marketplace Explore

VictorIMWEB / **Practica-1** (Public) Watch 1 Star 0 Fork 0

Code Issues Pull requests 1 Actions Projects Wiki Security Insights

main 2 branches 0 tags

Go to file Add file Code

VictorIMWEB Create Documento 9230754 1 hour ago 2 commits

File	Commit	Time
Documento	Create Documento	1 hour ago
README.md	Initial commit	1 hour ago

README.md

**Pr-ctica-1**

About: No description, website, or topics provided.  
Readme

Releases: No releases published

Packages: No packages published

© 2021 GitHub, Inc. Terms Privacy Security Status Docs Contact GitHub Pricing API Training Blog About

