

BEMNET ASSEGED BEZABIH

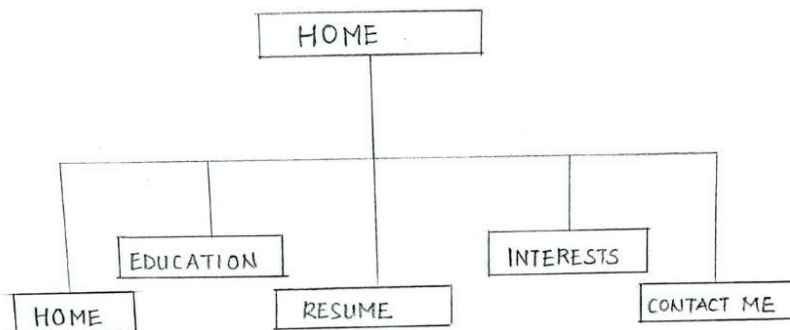
UGR/2591/15

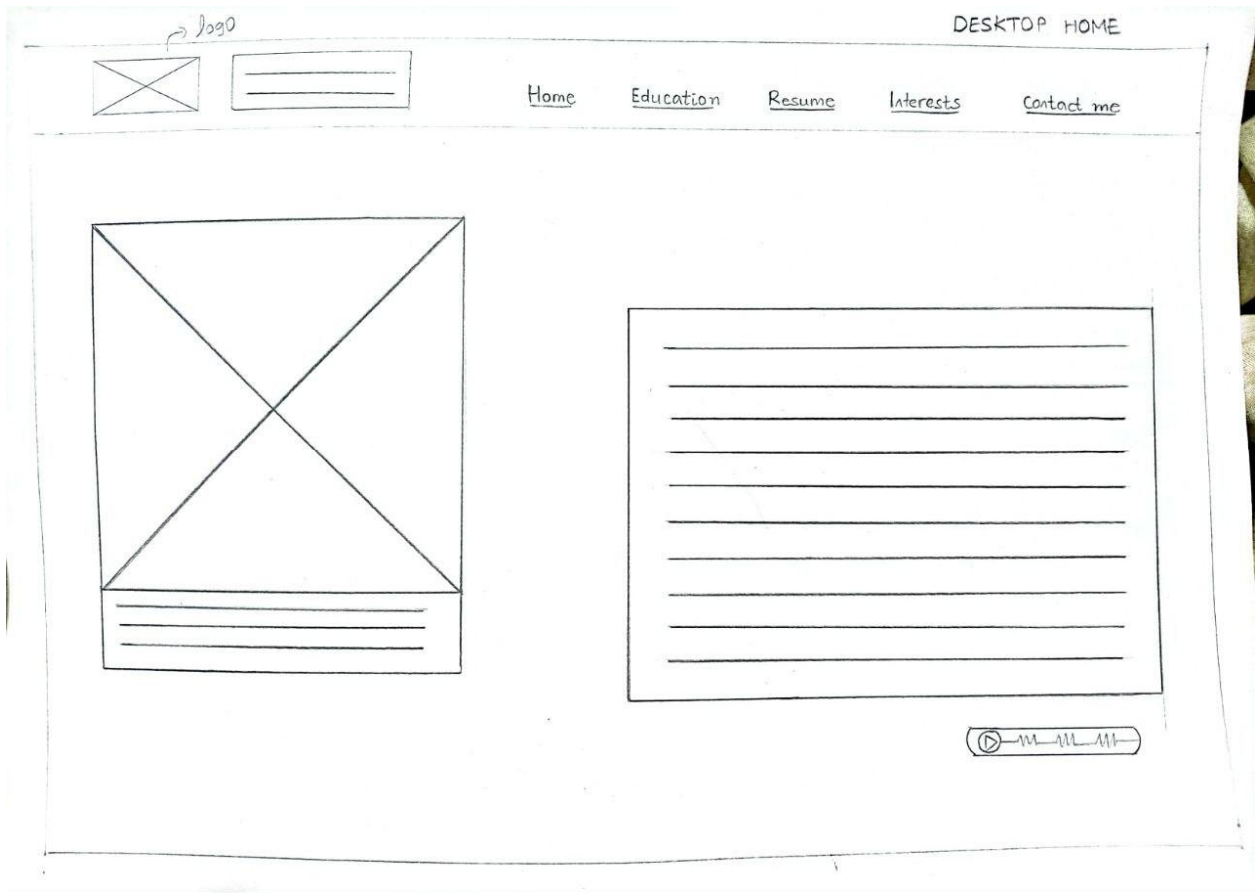
SECTION 2

WEB PROGRAMMING INDIVIDUAL ASSIGNMENT

SITE-DIAGRAM AND WIREFRAMES




SITE-DIAGRAM





--

→ Table




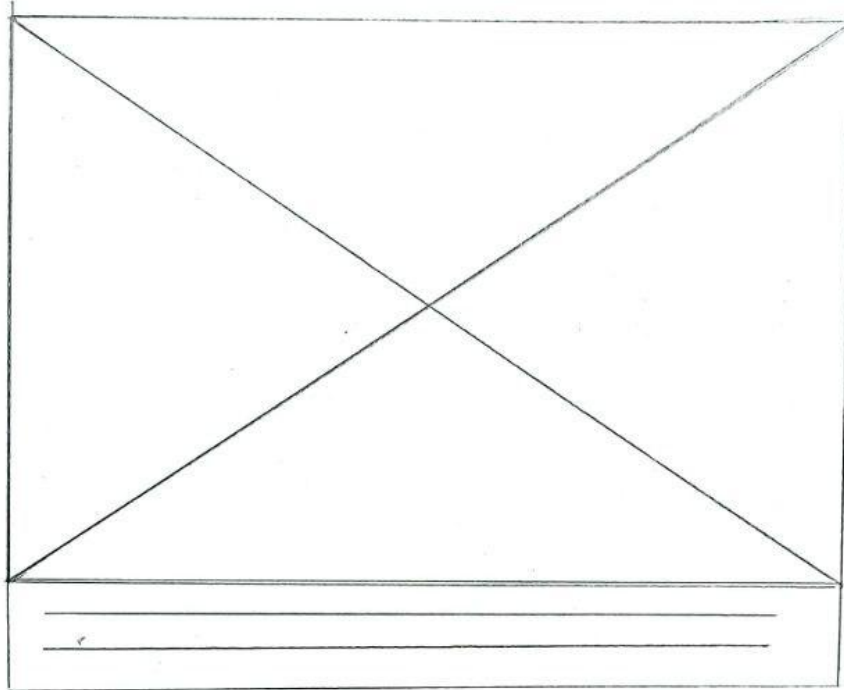

_____	_____
_____	_____
_____	_____

YOUR NAME



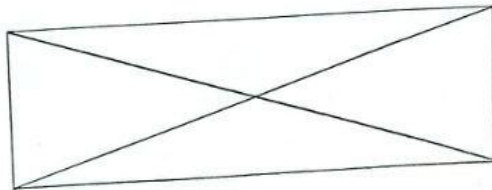
YOUR E-MAIL

SEND ME





_____	_____	_____
_____	_____	_____
_____	_____	_____



TAB-PORTRAIT
RESUME - PAGE

<table border="1"><tr><td>▶</td></tr></table>	▶
▶	

<table border="1"><tr><td>▶</td></tr></table>	▶
▶	

<table border="1"><tr><td>▶</td></tr></table>	▶
▶	


<table border="1"><tr><td>▶</td></tr></table>	▶
▶	


YOUR NAME

YOUR E-MAIL



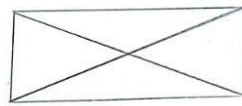
SEND ME







—	—	—
—	—	—
—	—	—




--

--

--

--

TAB - LANDSCAPE
INTERESTS - PAGE




A hand-drawn wireframe of a contact form layout. The form is contained within a rectangular border. On the left side, there are four input fields: a small one at the top, a medium one below it, a label 'YOUR NAME' followed by a medium-length field, and a label 'YOUR EMAIL' followed by a medium-length field. To the right of these is a large rectangular area, likely for a message. Below the email field is another medium-length input field. To the right of this field is a button labeled 'SEND ME'. At the bottom of the form, there is a horizontal bar containing a small rectangular field on the left and three small circles on the right, possibly representing a progress indicator or a decorative element.

YOUR NAME

YOUR EMAIL




SEND ME

MOBILE - PORTRAIT - HOME
PAGE



MOBILE-PORTRIAT-
EDUCATION
PAGE

_____	_____	_____
_____	_____	_____
_____	_____	_____



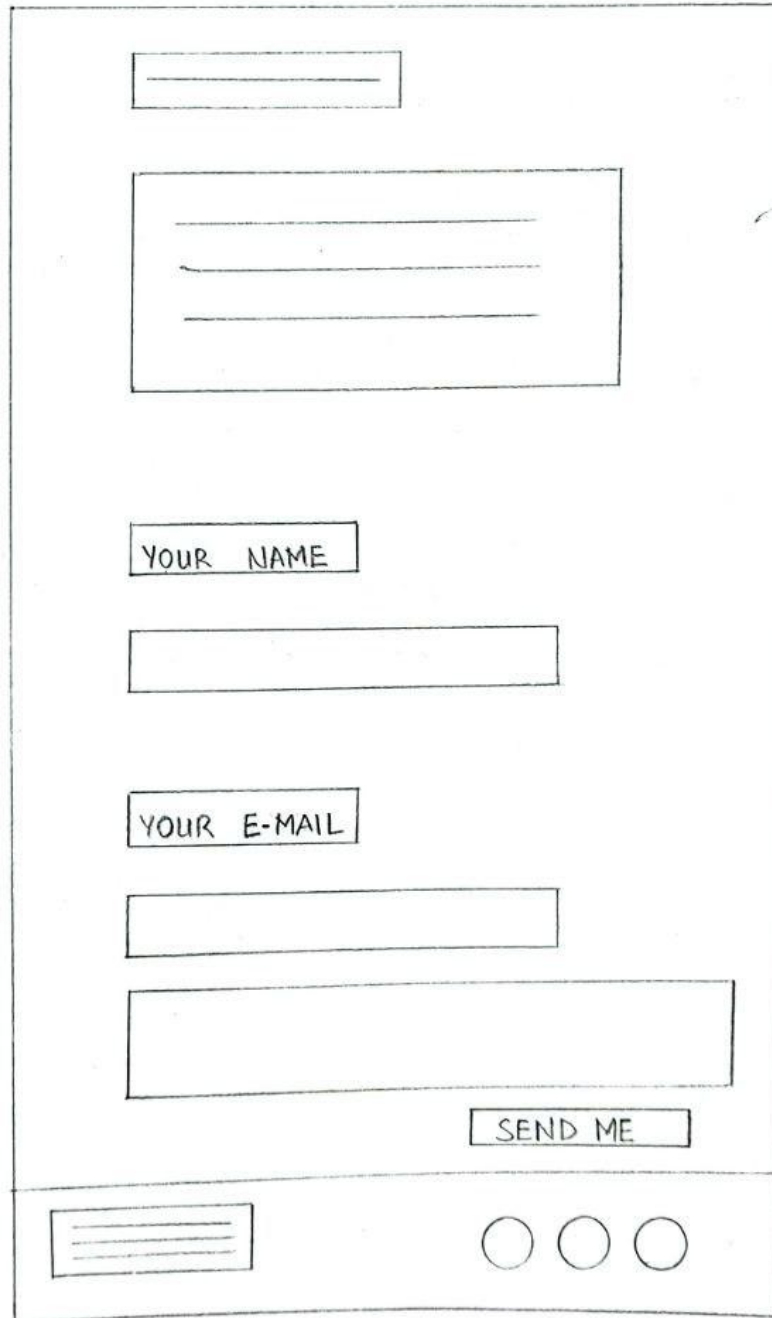
MOBILE- PORTRAIT
RESUME -PAGE

<hr/>	
<hr/>	
<hr/>	<hr/> <hr/> <hr/>
<hr/>	<hr/> <hr/> <hr/>
<hr/>	
<hr/>	<hr/> <hr/> <hr/>
<hr/>	
<hr/> <hr/> <hr/>	<hr/> <hr/> <hr/>

MOBILE-PORTRAIT-
INTERESTS - PAGE

The wireframe is contained within a large rectangular border. At the top is a horizontal rectangle representing a header bar. Below this is a large rectangle representing the main content area. Inside this area, on the left side, is a vertical rectangle representing a sidebar or filter menu. To the right of the sidebar is a list of four items. Each item consists of a horizontal rectangle containing a play button icon (a triangle pointing right) and a horizontal line below it, representing a text label. At the bottom of the main content area is a horizontal rectangle representing a bottom navigation bar.

MOBILE - PORTRIAT -
CONTACT ME - PAGE



A hand-drawn sketch of a mobile contact form. The form is enclosed in a rectangular border. At the top, there is a small rectangular input field. Below it is a larger rectangular area containing three horizontal lines, suggesting a text input field. Further down, there is a label "YOUR NAME" inside a small box, followed by a rectangular input field. Below that is another label "YOUR E-MAIL" inside a small box, followed by two stacked rectangular input fields. To the right of these input fields is a button labeled "SEND ME". At the bottom left, there is a small rectangular area with three horizontal lines, and at the bottom right, there are three circles arranged horizontally, representing a mobile interface design.


YOUR NAME

YOUR E-MAIL

SEND ME

○ ○ ○

MOBILE - LANDSCAPE
HOME - PAGE

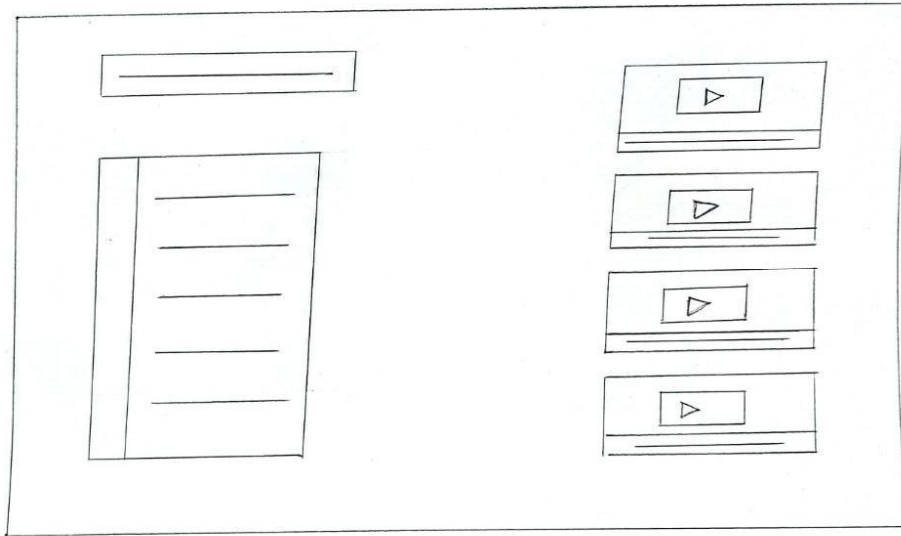


MOBILE - LANDSCAPE -
EDUCATION PAGE

<div></div>		
<div></div>	<div></div>	<div></div>
<div></div>	<div></div>	<div></div>
<div></div>	<div></div>	<div></div>

<div></div>		<div></div>	
<div></div>		<div></div>	
<div></div>	<div></div>	<div></div>	<div></div>
<div></div>		<div></div>	
<div></div>	<div></div>	<div></div>	<div></div>

MOBILE-LANDSCAPE-
INTERESTS-PAGE



MOBILE-LANDSCAPE
CONTACT ME-PAGE

A hand-drawn sketch of a mobile landscape contact page. The layout is contained within a rectangular frame. On the left side, there are five input fields: a single-line text box, a three-line text box, a box labeled 'YOUR NAME', another single-line text box, and a box labeled 'YOUR EMAIL' followed by a single-line text box. On the right side, there is a large rectangular placeholder for a profile picture. Below the profile picture placeholder is a button labeled 'SEND ME'. At the bottom of the frame, there is a single-line text box on the left and three small circles on the right, which are connected by lines to the text 'Contact information' written below them.

Contact
information