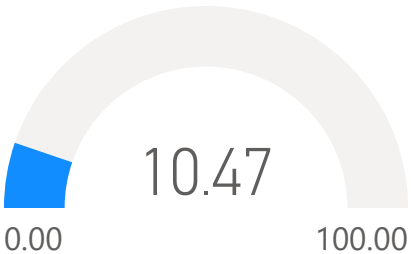


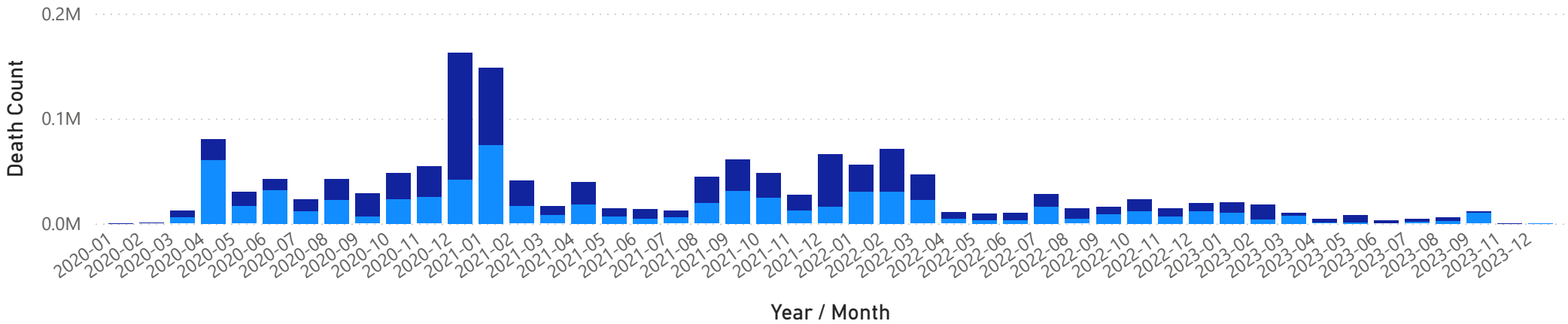
TIME SERIES VISUALIZATION FOR COVID - 19 DATA

Percentage of COVID-19 Deaths



COVID-19 Deaths by Sex in Each Month

Sex ● Female ● Male

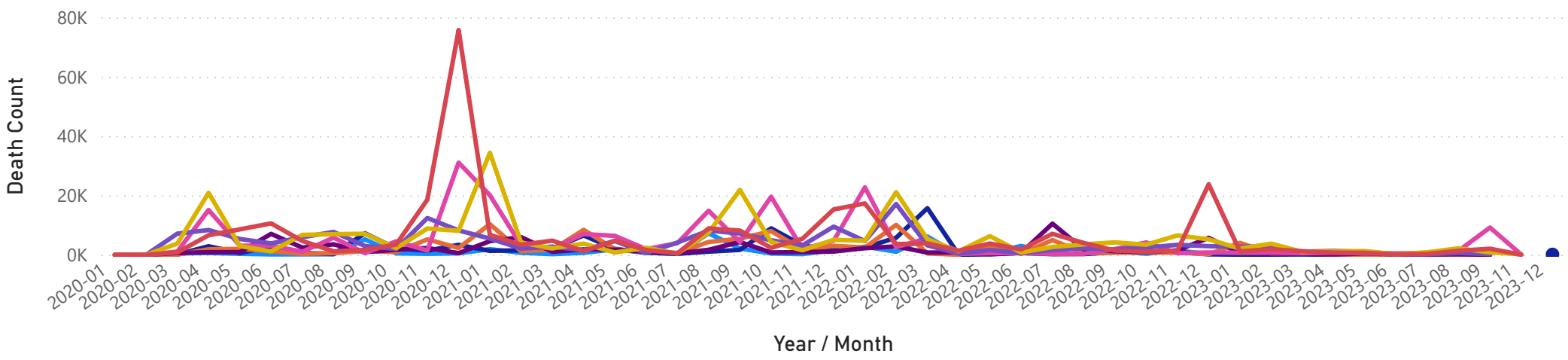


24.79M

Sum of Total Deaths

COVID-19 Deaths by Age Group in Each Month

Age Group ● 0-17 years ● 18-29 years ● 30-39 years ● 40-49 years ● 50-64 years ● 65-74 years ● 75-84 years ● 85 years and over



2.92M

Sum of Pneumonia Deaths

3M

Sum of COVID-19 Deaths

51.50K

Sum of Influenza Deaths