

# BlinkIt

Best Stores

Outlet Location T...

All

Outlet Size

All

\$1.2M

Total Sales

141

Avg Sales

8.523K

No of Sales

3.92

Avg Ratings

Metrics

Total Sales

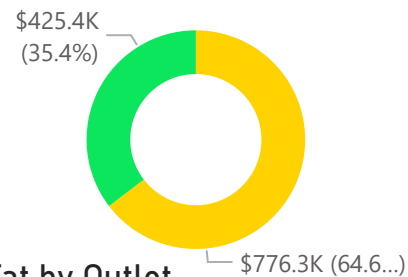
Avg Sales

No of Sales

Rating

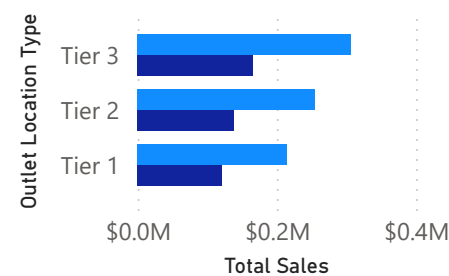
## Total Sales by Item Fat Content

Low Fat Regular



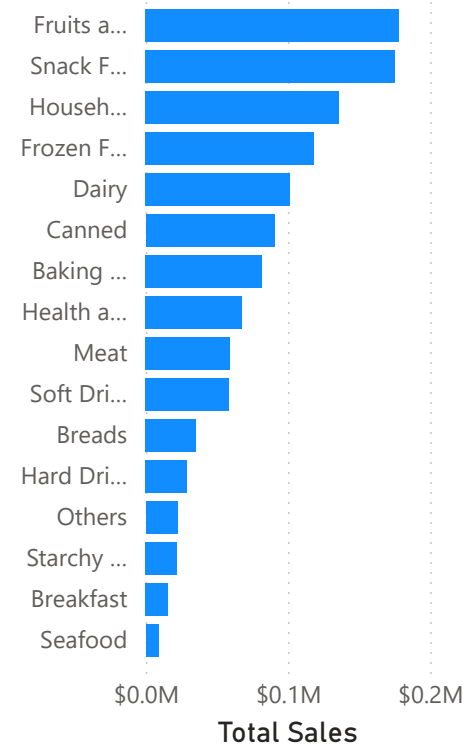
## Fat by Outlet

Item ... Low Fat Regular

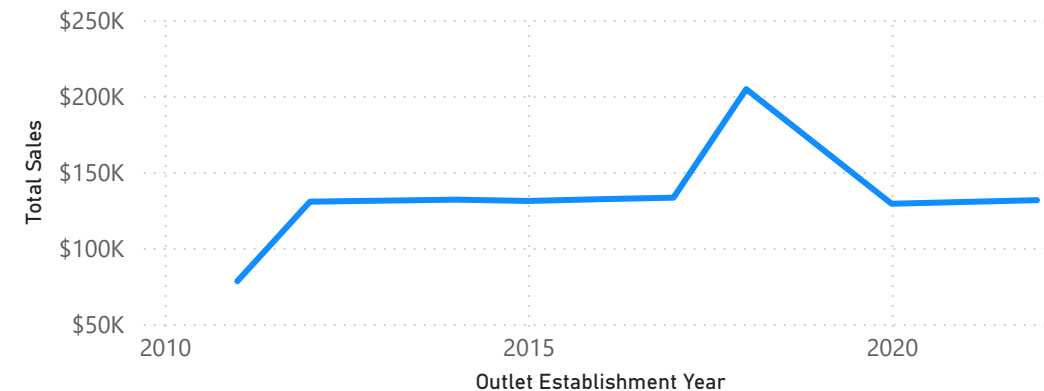


## Total Sales by Item Type

Item Type

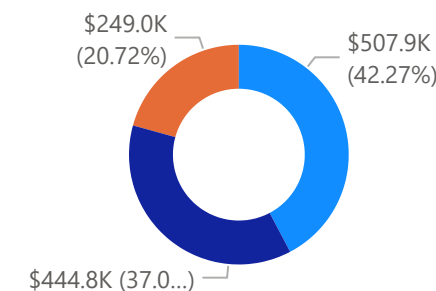


## Total Sales by Outlet Establishment Year

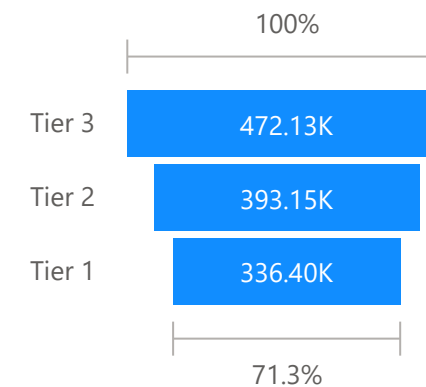


## Total Sales by Outlet Size

Medium Small High



## Sum of Sales by Outlet Location Type



| Outlet Type       | Total Sales   | No of Sales | Avg Sales | Avg Ratings | Sum of Item Visibility |
|-------------------|---------------|-------------|-----------|-------------|------------------------|
| Grocery Store     | \$151,939.1   | 1083        | 140       | 3.93        | 113.57                 |
| Supermarket Type1 | \$787,549.9   | 5577        | 141       | 3.92        | 338.65                 |
| Supermarket Type2 | \$131,477.8   | 928         | 142       | 3.93        | 56.62                  |
| Supermarket Type3 | \$130,714.7   | 935         | 140       | 3.91        | 54.80                  |
| Total             | \$1,201,681.5 | 8523        | 141       | 3.92        | 563.64                 |