

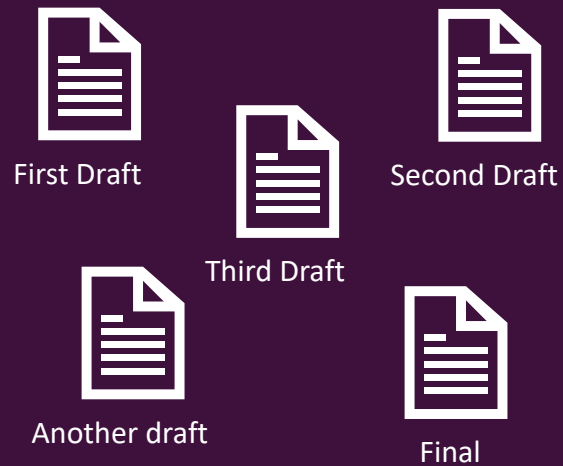
# Getting Started

What & Why?


# What are Git & GitHub?

# What is Version Management/Control?

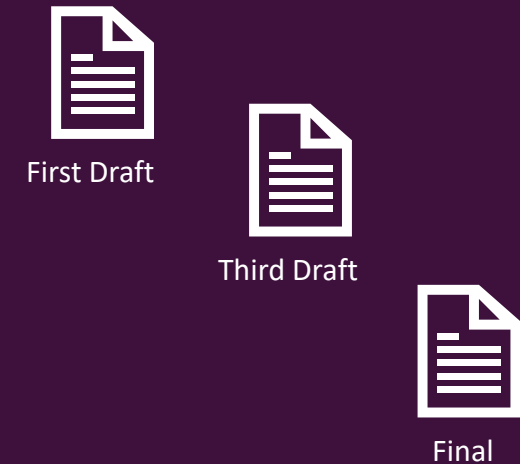
## Multiple Files



## Single File



## Version Management



# Control & tracking of code changes\* over time

# About Git & GitHub



Version Control System

Manage Code History

Track Changes



Largest Development Platform

Cloud Hosting &  
Collaboration Provider

Git Repository Hosting

# Course Content

Windows  
Command Prompt

Mac Terminal  
(Z shell)

Optional

Commits & Branches  
**The Basics**

Merging,  
Rebasing & More  
**Deep Dive**

Git


Local vs  
Remote Repositories  
**The Basics**

Pull Requests,  
Organizations & More  
**Deep Dive**


GitHub

Practice Project

# How To Get The Most Out Of The Course




**Watch the Videos**  
*(choose your pace)*



**Code Along & Practice**  
*(also without us telling you)*



**Debug Errors & Explore Solutions**  
*(also check attachments)*



**Help Each Other & Learn Together**  
*(Discord, Q&A Board)*

# Optional: Command Line Basics

Text Based Computer Interaction



# Module Content

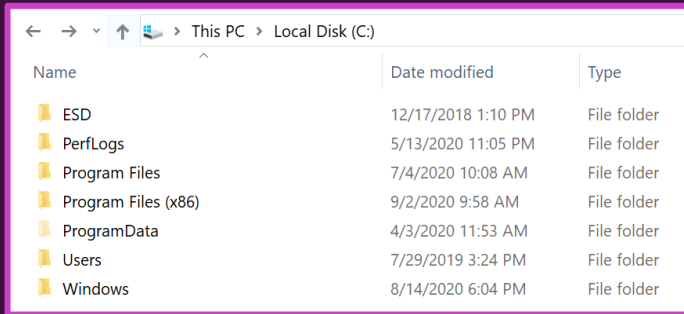
Text Based Computer Interaction – What & Why?

Mac User: Z-Shell Basics

Windows User: Command Prompt Basics

# Text Based Computer Interaction – What & Why

## Graphical User Interface (GUI)



User Friendly

Easy to Explore

## Command Prompt

```

C:\> Command Prompt
Microsoft Windows [Version 10.0.18362.1016]
(c) 2019 Microsoft Corporation. All rights reserved.

C:\Users\Manuel Lorenz>cd ..

C:\Users>cd ..

C:\>
    
```

Time Saving

More Possibilities

Start Servers

Download + Install Tools

Run Code

Execute Files

Working with Git

# Mac Terminology



Terminal

Text Input Environment (“Hardware”)

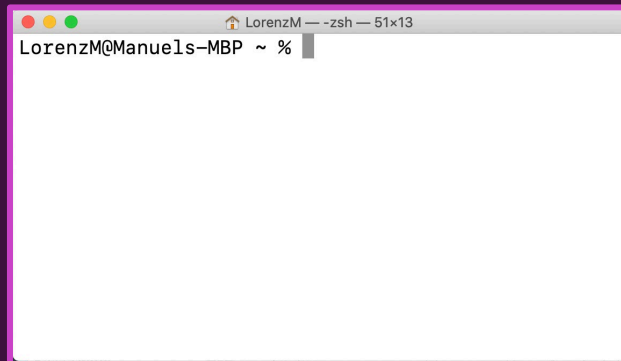


Shell


Text Input Interface  
 (“Software”)

Bash

zsh (Z-Shell)



# Windows Terminology



Command Prompt (cmd)

Initial Windows Shell

```
cmd Command Prompt
Microsoft Windows [Version 10.0.18362.1016]
(c) 2019 Microsoft Corporation. All rights reserved.
C:\Users\Manuel Lorenz>
```

PowerShell

New Shell (Windows 7  
Release)

```
Windows PowerShell
Windows PowerShell
Copyright (C) Microsoft Corporation. All rights reserved.


Try the new cross-platform PowerShell https://aka.ms/pscore6

PS C:\Users\Manuel Lorenz>
```

Git Bash

Bash Emulation for Windows

# Command Line Tools



Command Prompt  
(cmd)

```
cmd Command Prompt
Microsoft Windows [Version 10.0.18362.1016]
(c) 2019 Microsoft Corporation. All rights reserved.
C:\Users\Manuel Lorenz>
```



Terminal  
(z-Shell)

```
LorenzM@Manuels-MBP ~ %
```

# Mac: Terminal (z-Shell) – Useful Commands

**pwd**

(print working directory)

**ls**

(list items)

**cd (..)**

(change directory)

**cd /**

(root directory)

**cd /Users**

(users directory)

**cd or cd ~**

(home directory)

**touch**

(create/ "touch" file)

**mkdir**

(create directory)

**rm**

(delete file)

**rmdir**

(delete empty folder)

**cp**

(copy file/folder)

**mv**

(move file/folder)

# Windows: Command Prompt – Useful Commands

**cd**

(print current path)

**dir**

(list items)

**cls**

(clear command prompt)

**cd (..)**

(change directory)

**echo text > name(.type)**

(create file)

**mkdir foldername**

(create directory)

**del file**

(delete file)

**rmdir folder**

(delete folder)

**copy file**

(copy file)

**move file folder**

(move file or folder)

# Version Management with Git

The Basics



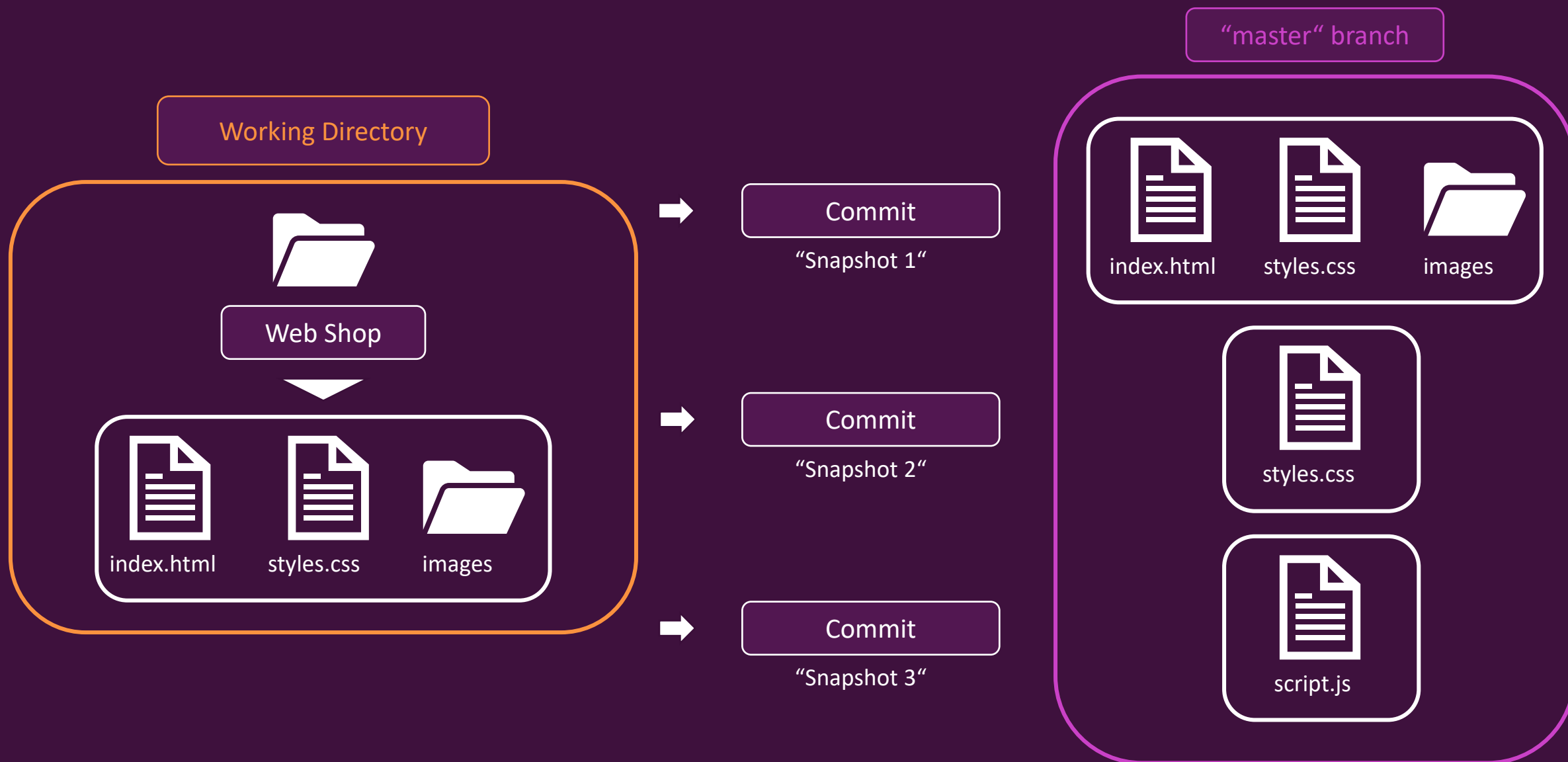
# Module Content

Theory – How Git Works

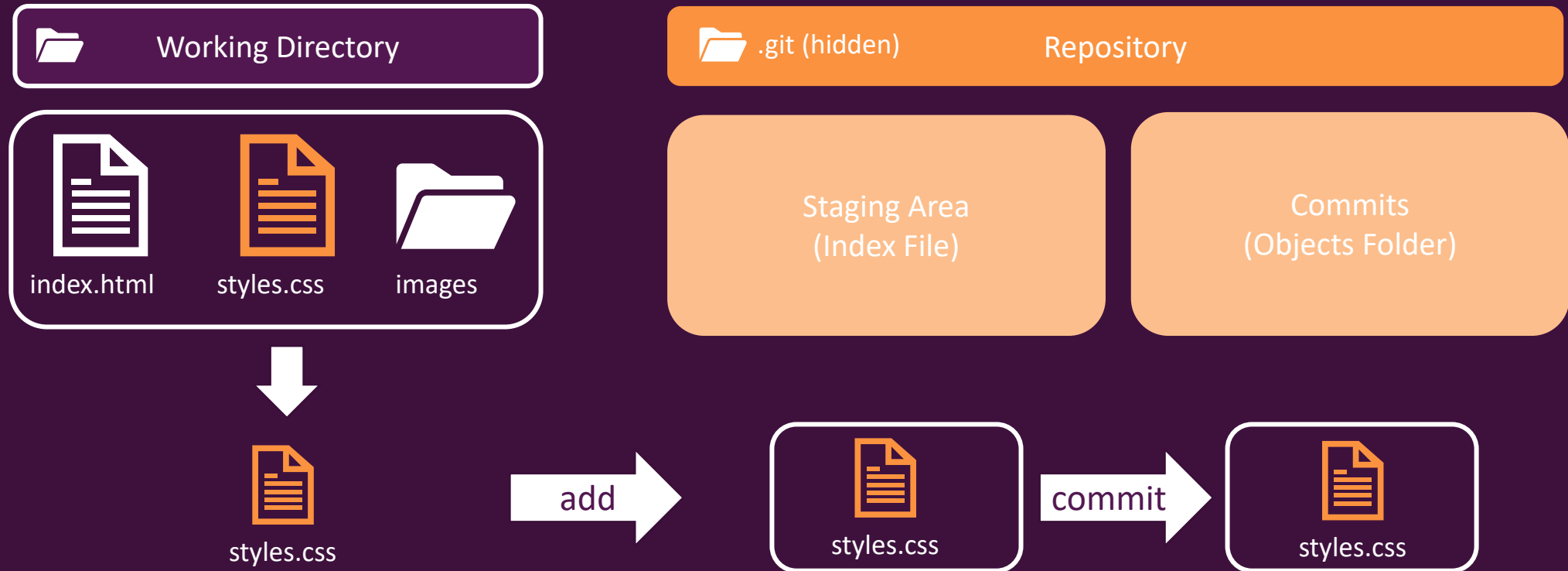
Installation & Development Environment

Repositories, Branches & Commits

# How Does Git Work – Simplified!



# Git under the Hood



Git = Tracking changes - NOT storing files again and again!

# Branches & Commits

Working Directory/Tree



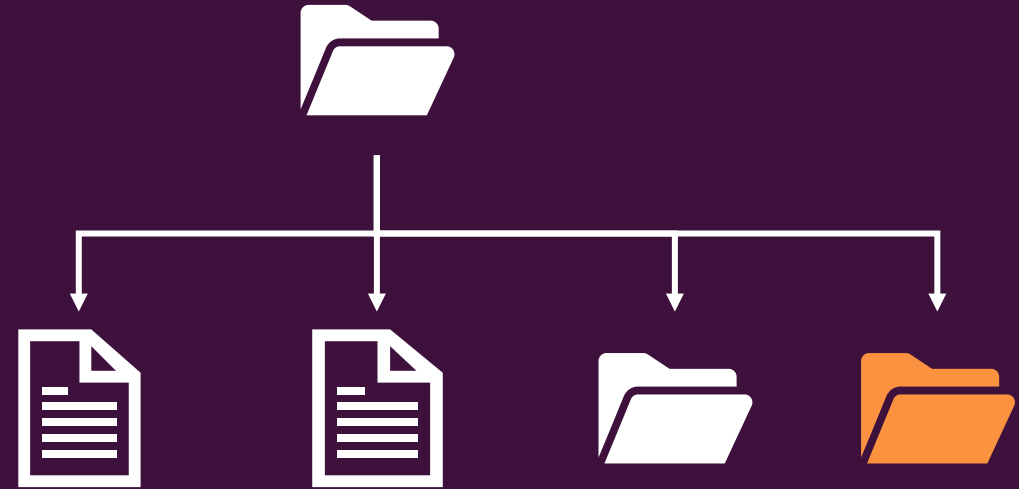
Master Branch

Commit 1

Commit 2

Commit 3

Working Directory/Tree



Landing-Page Branch

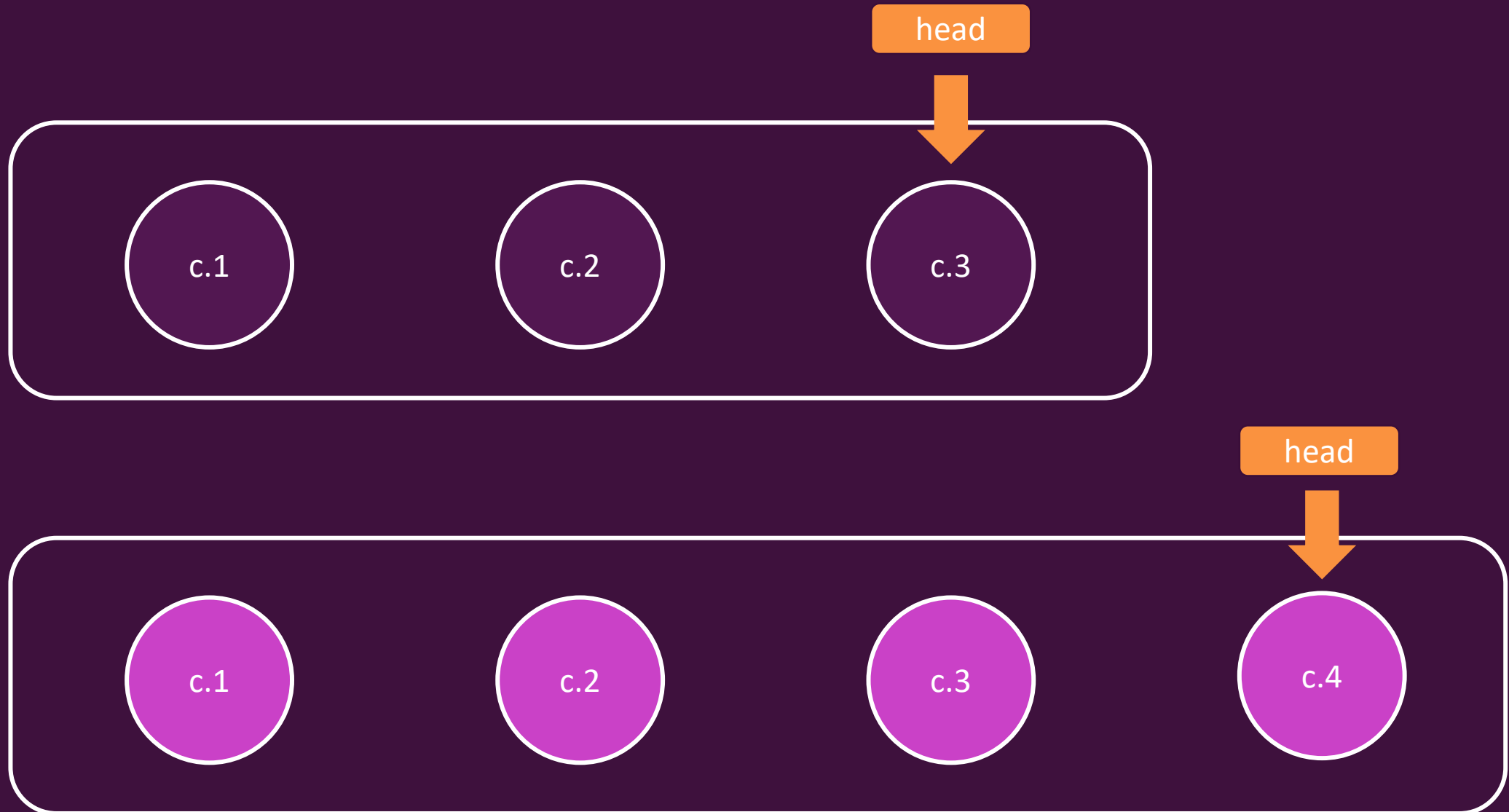
Commit 1

Commit 2

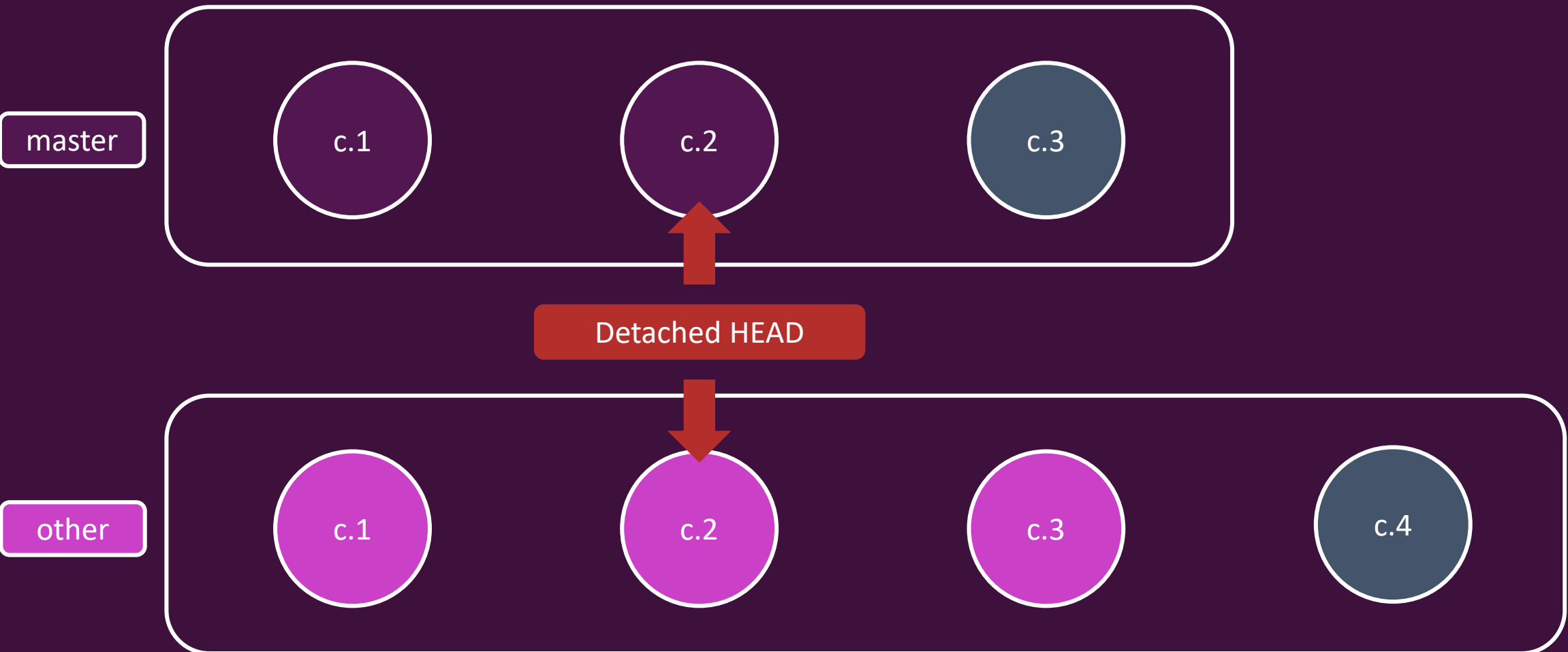
Commit 3

Commit 4

# What is the "HEAD"?



# The “detached HEAD”



## “HEAD” vs “detached HEAD”

HEAD

Indirectly points to commit

`git checkout branchname`

Points to branch which points to commit

Detached HEAD

Directly points to commit

`git checkout commitid`

Points to commit with specified ID

Commit is **not related** to specific branch

# Deleting Data

Working Directory Files  
(already part of previous commit)

Unstaged Changes

Staged Changes

Latest Commit(s)

Branches



## Basic Commands Summary: General

```
git --version
```

Check installed Git version

```
git init
```

Create empty Git repository

```
git status
```

Check working directory &  
staging area status

```
git log
```

Display all commits of current  
branch

```
git ls-files
```

List tracked files

# Basic Commands Summary: Commit Creation & Access

```
git add filename  
git add .
```

Add single file or all WD files to  
staging area

```
git commit -m  
"message"
```

Create new commit

```
git checkout commitid
```

Checkout commit (detached  
head!)

# Basic Commands Summary: Branch Creation & Access

Git 2.23+

```
git branch branchname
```

```
git switch branchname
```

Create new branch

```
git checkout  
branchname
```

Go to branch

```
git checkout -b  
branchname
```

```
git switch -c  
branchname
```

Create and access new branch

```
git merge otherbranch
```

Bring other branch's changes to  
current branch

# Basic Commands Summary: Deleting Data

Delete/Undo

WD File\*

```
git rm filename  
git add filename
```

Run command after file was deleted from working directory

Unstaged Changes

2.23

```
git checkout (--)  
git restore filename or .
```

Revert changes in tracked files

```
git clean -df
```

Delete untracked files

Staged Changes

2.23

```
git reset filename &  
git checkout -- filename  
git restore --staged filename or .
```

Remove file(s) from staging area

Latest Commit(s)

```
git reset HEAD~1  
git reset --soft HEAD~1  
git reset --hard HEAD~1
```

Undo latest ( ~1) commit

Branches

```
git branch -D branchname
```

Delete branch

\* Already part of previous commit

# Diving Deeper Into Git

Beyond The Basics

# Module Content

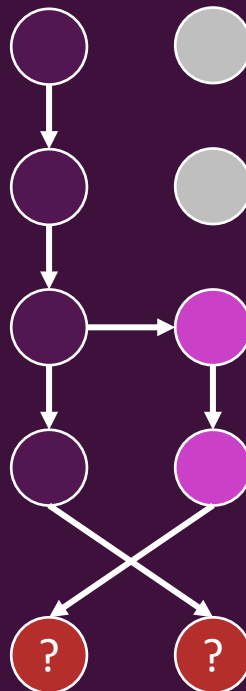
Diving Deeper into Commits

Managing & Combining Different Branches

Resolving Conflicts

# Combining Master & Feature Branches

Master = Main project branch



Feature = Separate branch “based” on master branch

**Goal:**  
Combining master & feature branch

# Merge Types

Fast-Forward

Non Fast-Forward

Recursive

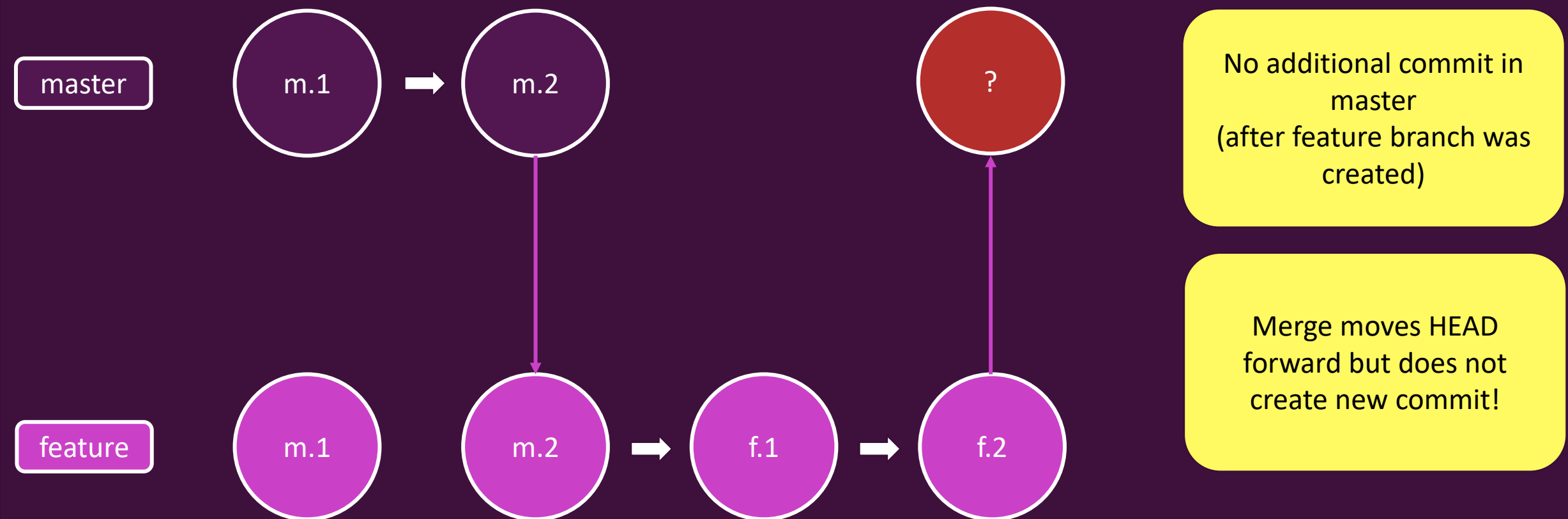
Octopus

Ours

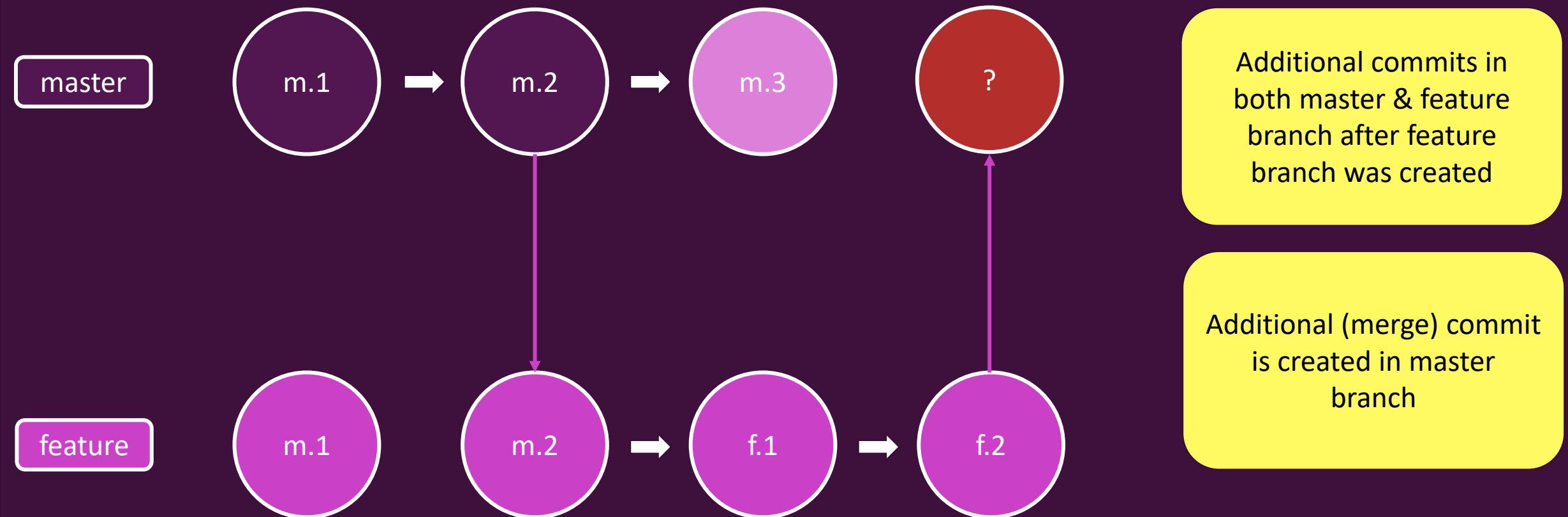
Subtree



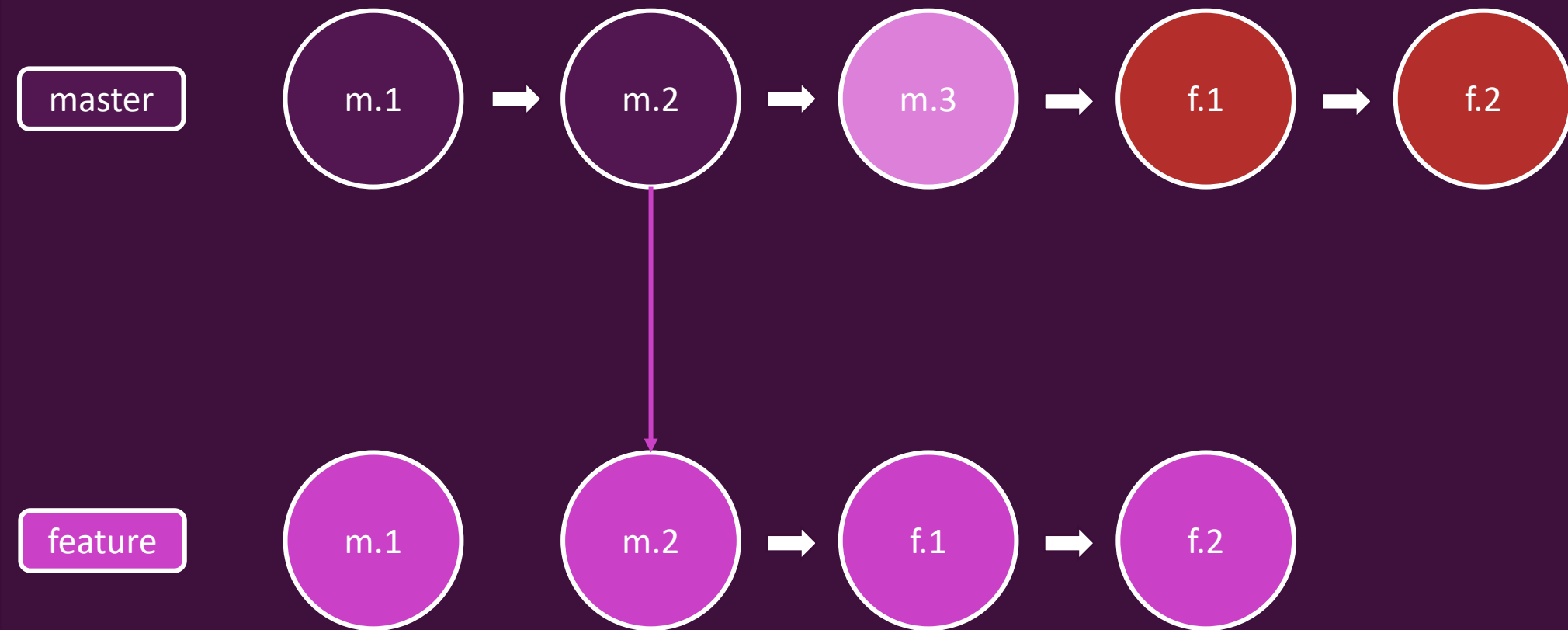
# Master & Feature – Merge (“fast-forward”)



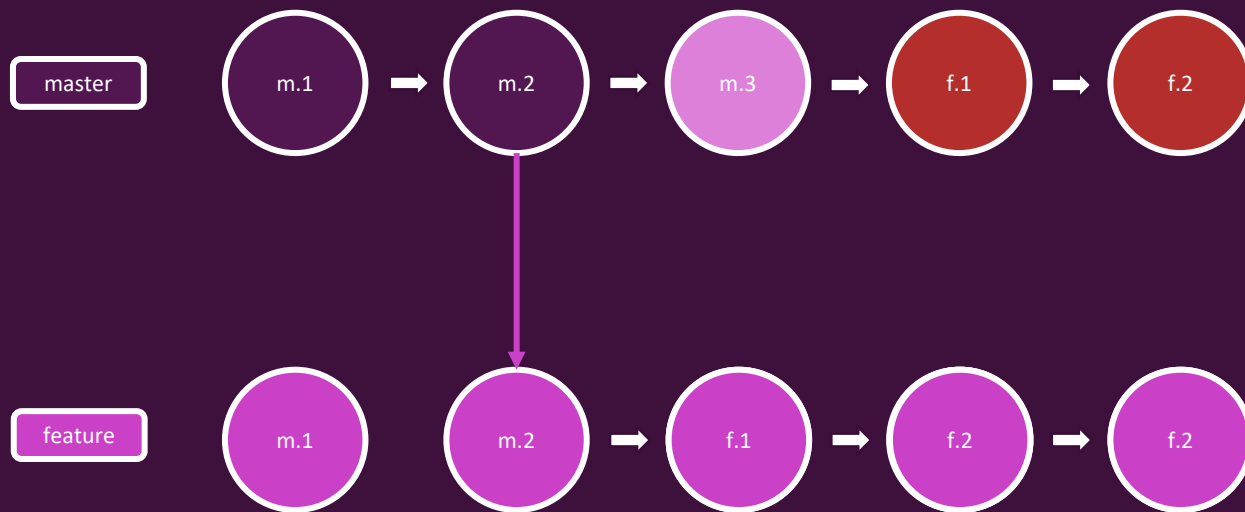
# Master & Feature – Merge (“recursive”)



# Master & Feature – Rebase



# Rebase – What happened?



“m.3” becomes new base commit for commits created in feature branch

rebase master to feature branch

merge rebased feature into master

“rebase” does **not move** commits, it **creates new commits**

---  
Never rebase commits outside your repository!

## Rebase – When to Apply?

New commits in master branch while working in feature branch

Feature relies on additional commits in master branch

Feature is finished – Implementation into master **without merge commit**

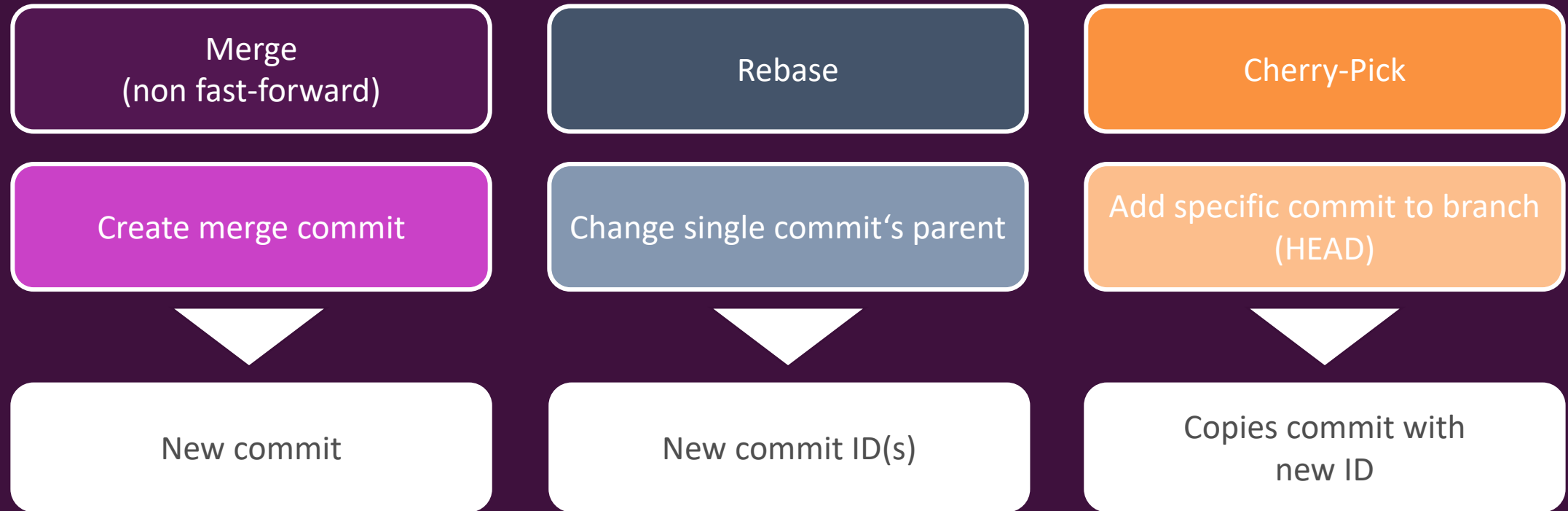
Rebase master into feature branch

Rebase master into feature +  
(fast-forward) merge feature into master



**Remember:** Rebasing re-writes code history!

# Merge vs Rebase vs Cherry-Pick



# Deep Dive Summary

git stash

Temporary storage for unstaged and uncommitted changes

git reflog

A log of all project changes made including deleted commits

git merge

Combining commits from different branches by creating a new merge commit (recursive) or by moving the HEAD (fast-forward)

git rebase

Change the base (i.e. the parent commit) of commits in another branch

git cherry-pick

Copy commit including the changes made only in this commit as HEAD to other branch

# Understanding GitHub

Leaving the Local Repository



## Module Content

What is GitHub &  
How Git & GitHub are Connected

Remote Branches, Remote Tracking Branches & Local Tracking  
Branches

Understanding Upstreams & Git Clone

# About Git & GitHub



Version Control System

Manage Code History

Track Changes



Largest Development Platform

Cloud Hosting &  
Collaboration Provider

Git Repository Hosting

# Connecting Git & Github – Local to Empty Remote Repo



git



GitHub

`git push`

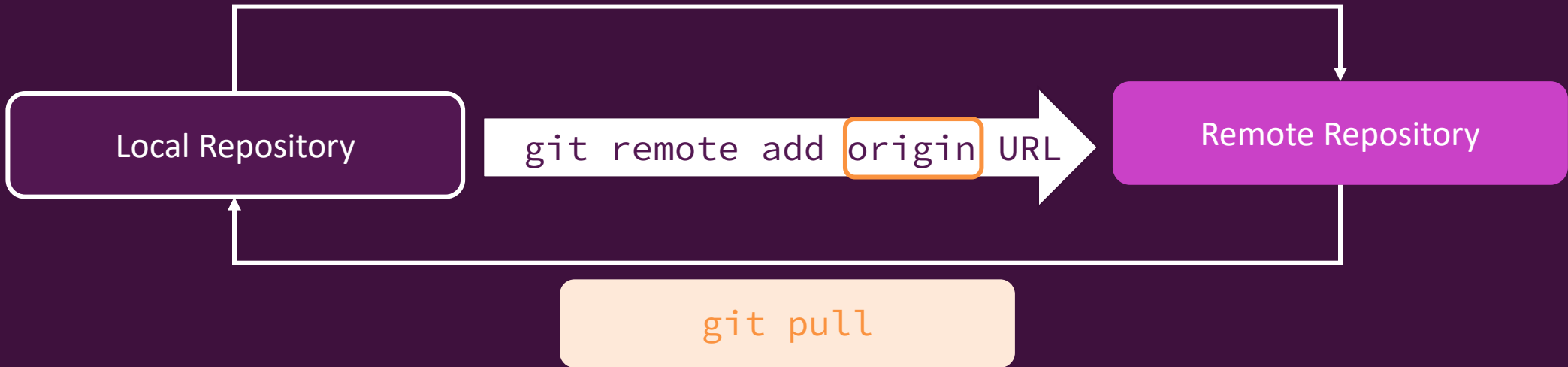
Local Repository

`git remote add origin URL`

Remote Repository

`git pull`

“Name of the remote machine” or  
alias/shorthand of the URL of the remote repository



# More Branches?

Local Branch

```
git push origin master
```

master

```
git pull origin master
```

master

Remote Tracking Branch

remotes/origin/master

remotes/origin/master

```
git merge
```

Remote Branch  
("origin" repository)

master

master

```
git fetch
```

Remote repository's name ("origin") and branch name must always be added

# Branch Types - Overview



Local Branch

Branch on your machine only (as seen in the course)



Remote Branch

Branch in remote location (e.g. in GitHub)



Tracking Branch

Remote Tracking Branch

Local copy of remote branch (not to be edited)

`git fetch`

Local Tracking Branch

Local reference to remote tracking branch (to be edited)

`git push`

`git pull`

# Local & Remote Tracking Branches



Remote Branch

`git remote`

Show remote servers



`git fetch`



Remote Tracking Branch

Local cache of remote branch's content

`git branch -a`

List all branches

`git branch -r`

Show remote tracking branches

`git remote show origin`

Show detailed configuration



`git merge`

`git push`



Local Tracking Branch

Remote repository's name ("origin") and branch name can be omitted

`git branch -vv`

List local tracking branches and their remotes

`git branch --track  
branchname origin/branchname`

Create local tracking branch

# Connecting Git & Github – Remote to Empty Local Repo



git



GitHub

git push

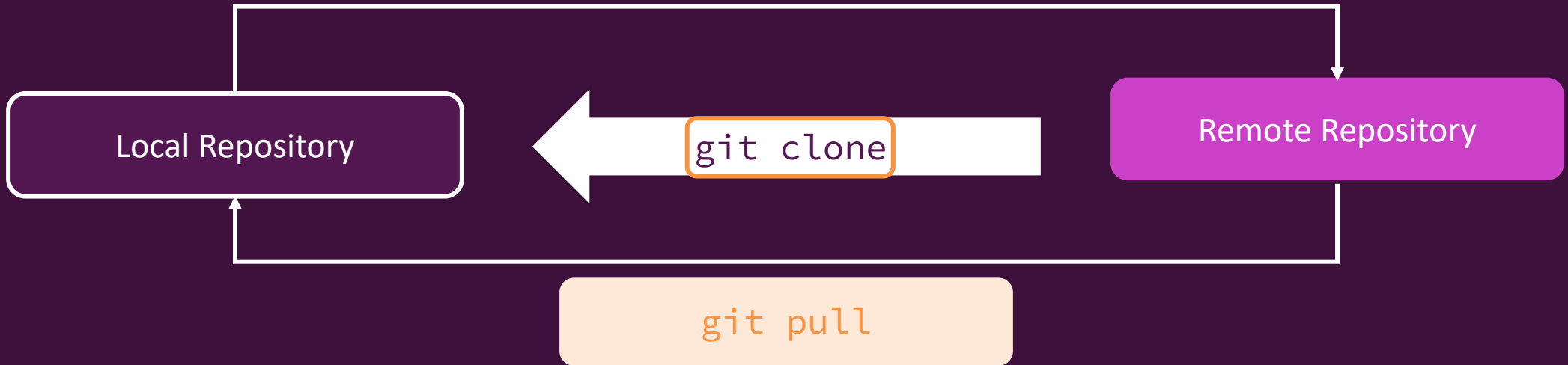
Local Repository

git clone

Remote Repository

git pull

Clone repository into directory



# GitHub – Summary



Repository

Local

Remote

```
git remote add origin URL
```

Branches

Local-Tracking

Remote

```
git branch --track branchname  
origin/branchname
```

Remote-Tracking

```
git pull/push origin branch
```



# GitHub – Deep Dive

Collaboration & Contribution

## Module Content

Understanding GitHub Accounts  
& Repository Types

Collaborating in GitHub  
& Contributing to Open Source Projects

Creating your GitHub Portfolio Page  
& More Features to Explore

# Why We Use GitHub



Cloud Storage



Portfolio Page



Collaboration



Contribution

# Understanding Account Types

## Personal User Account

Every GitHub user's  
user account

Unlimited public & private  
repositories

Unlimited collaborators

Base features included in "Free" pricing plan

## Organizational Account

Shared account for groups of  
people to collaborate

Base features as for  
personal account

Advanced features with  
GitHub Team/Enterprise

## Enterprise Account

Central management of multiple  
GitHub accounts

GitHub Enterprise Cloud & GitHub  
Enterprise Server

Enterprise level only

"Enterprise" pricing only

# GitHub Security & Access



Local Git User

Personal Access Token

GitHub Account

GitHub account  
access via Git

Personal user account

Part of organization

Owner  
access

Collaborator  
access

Member role access

Repository 1

Repository 1

Repository 2

Repository 2

...

...

# Comparing Clone...

Clone



GitHub

Account A



GitHub

Account B

Remote repo

Direct connection

Local copy

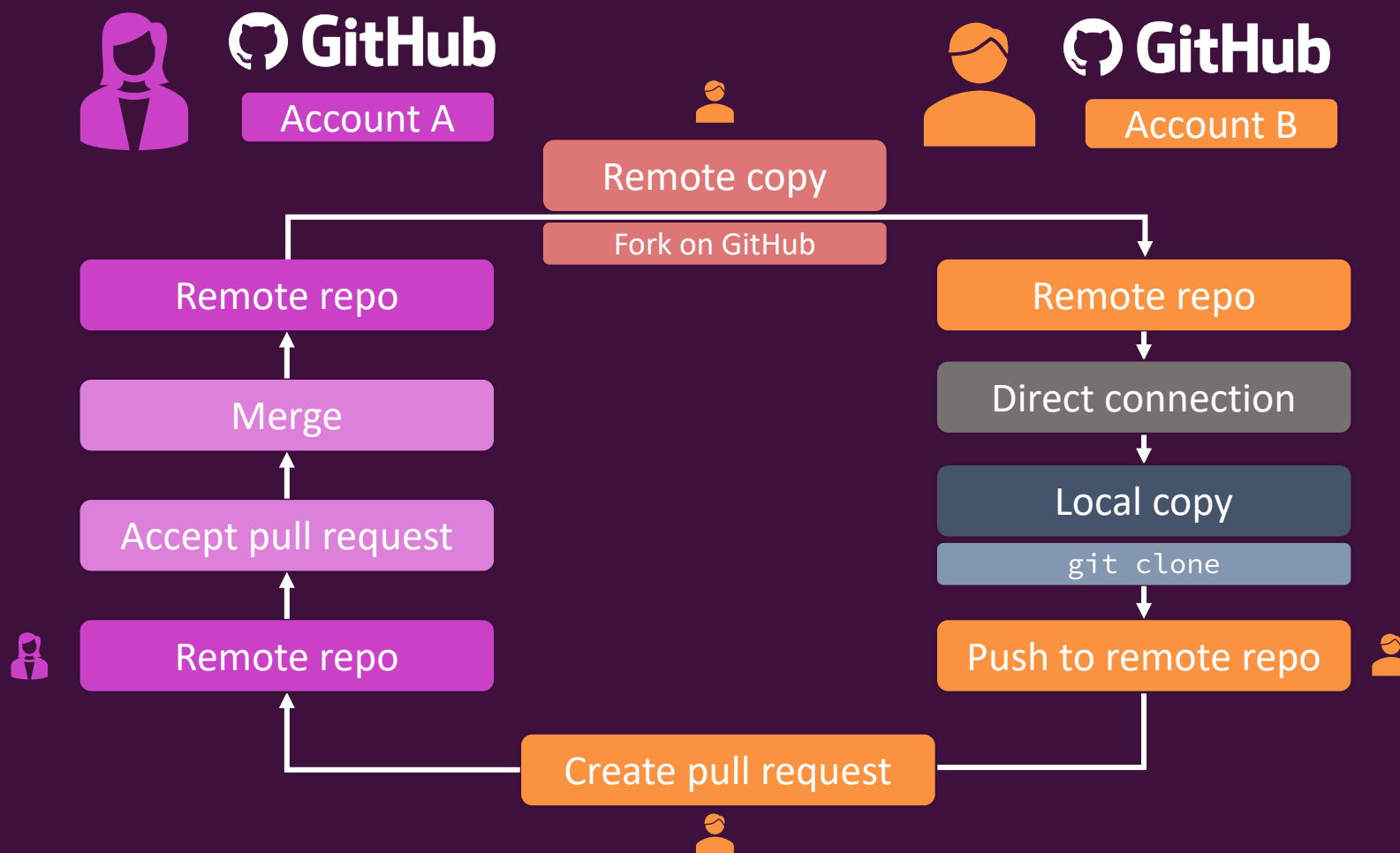
`git clone`

Push to remote repo



# ...with Forks & Pull Requests

## Fork & Pull Request



# Module Summary

## GitHub

Account Types

Repository Types

Security

## Collaboration

Collaborators

Organizations

Teams

## Contribution & Project Management

Forks & Pull Requests

Issues

Projects



# Applying Our Knowledge: Food Order Project

A Real-World Example

# Module Content

Creating & Using A Local Git Repository

Managing Code On Github

Collaboration: Merging & Pull Requests

# Congratulations!

You Finished this Course!

# Congratulations!



CONGRATULATIONS!

Working Directory

Stash

Tags

Staging Area

Reflog

Origin & Remote

Repository

Merge

Clone

Commits & Branches

Rebase

Tracking & Upstreams