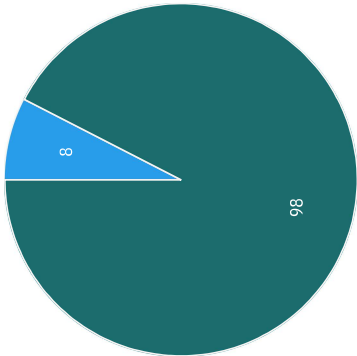


Demographics

Respondent by Gender

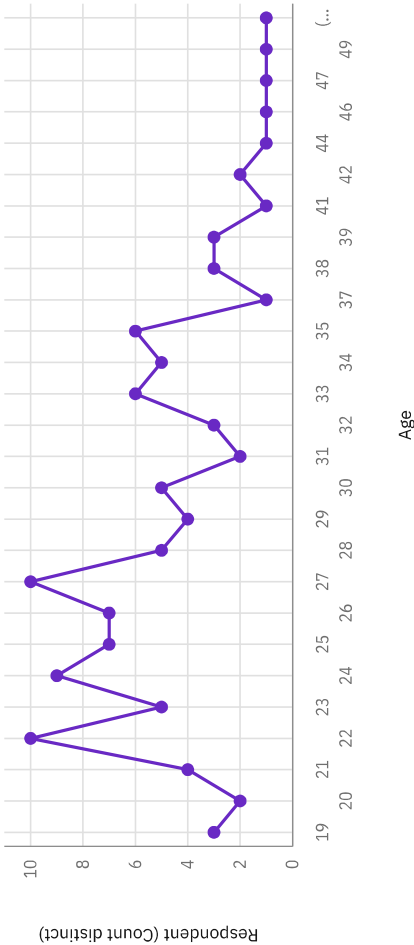


1 Country regions

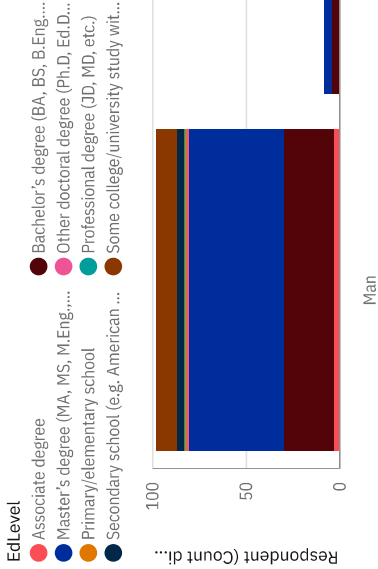


2

Respondent by Age

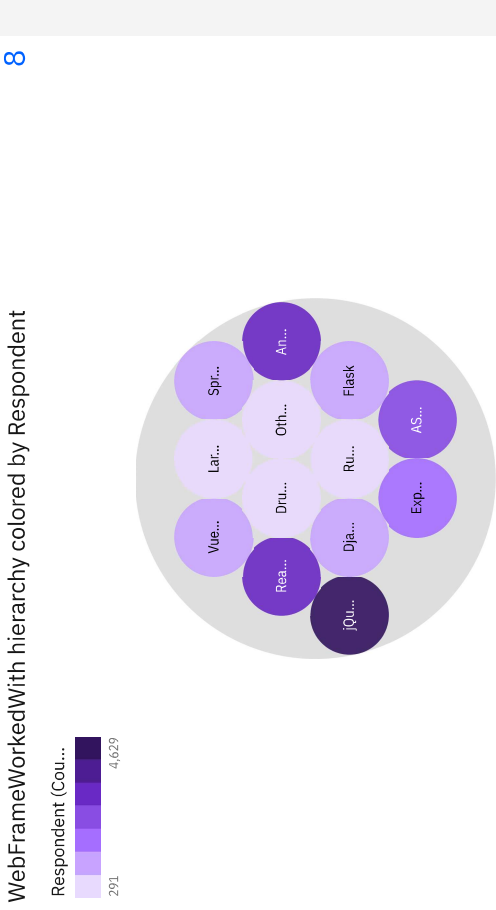

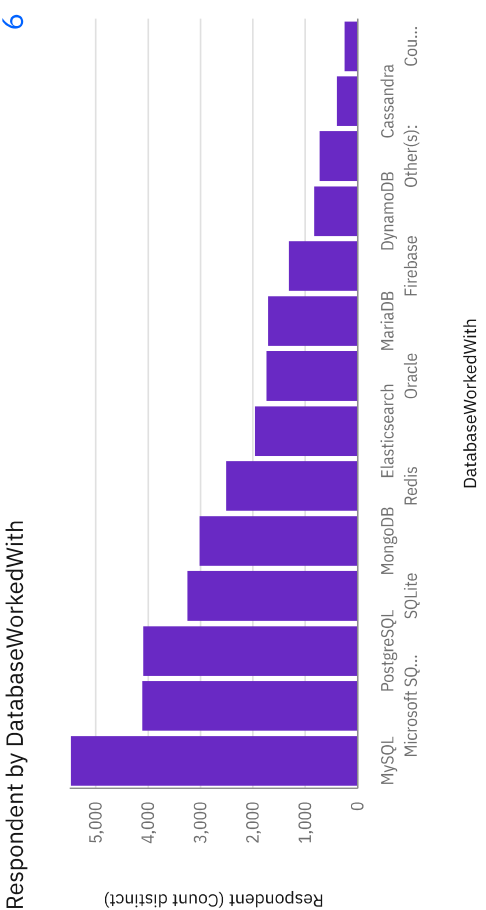
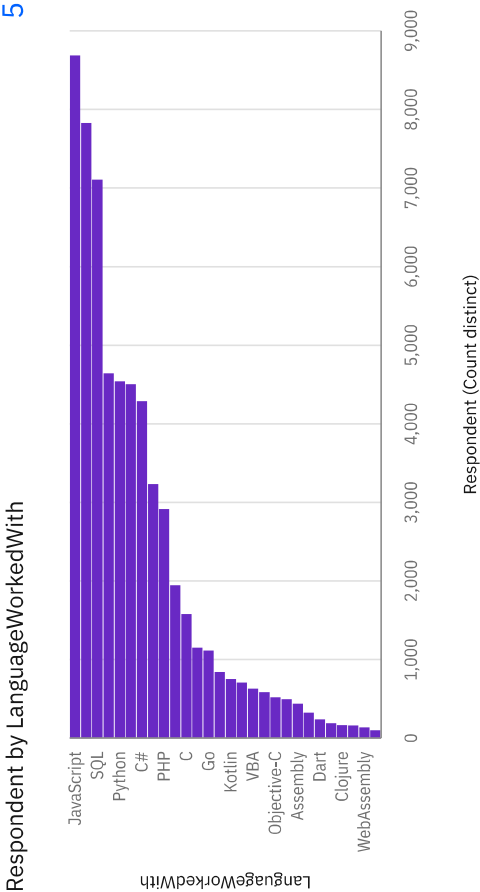


3 Respondent by Gender colored by EdLevel

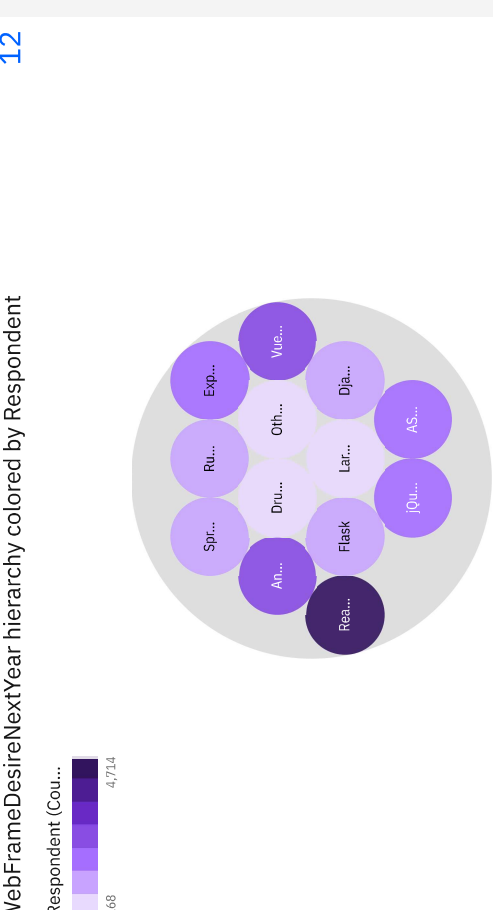
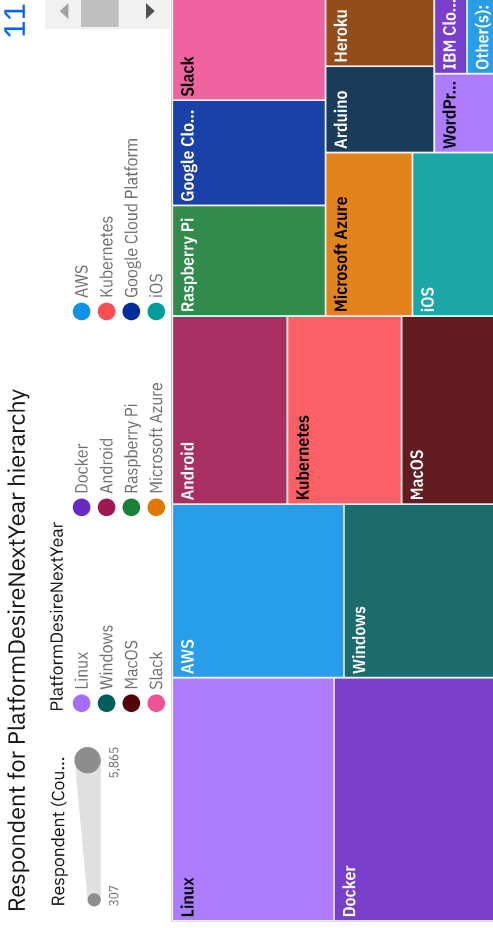
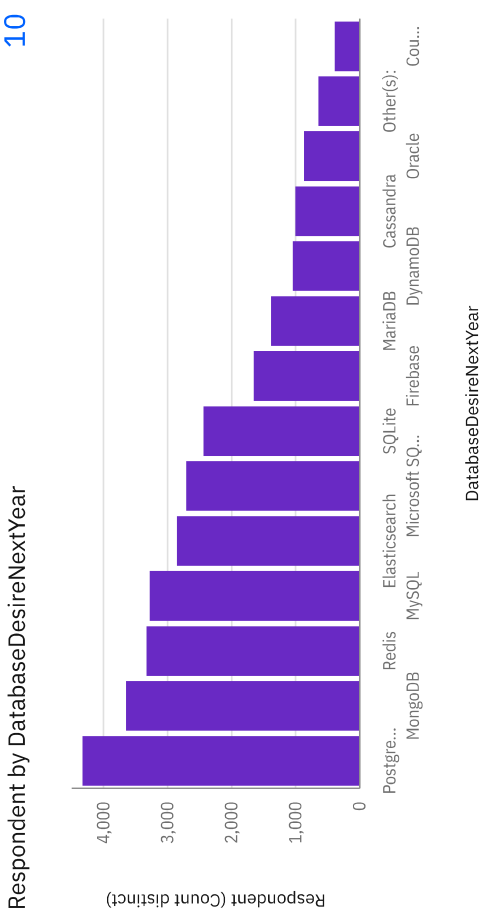
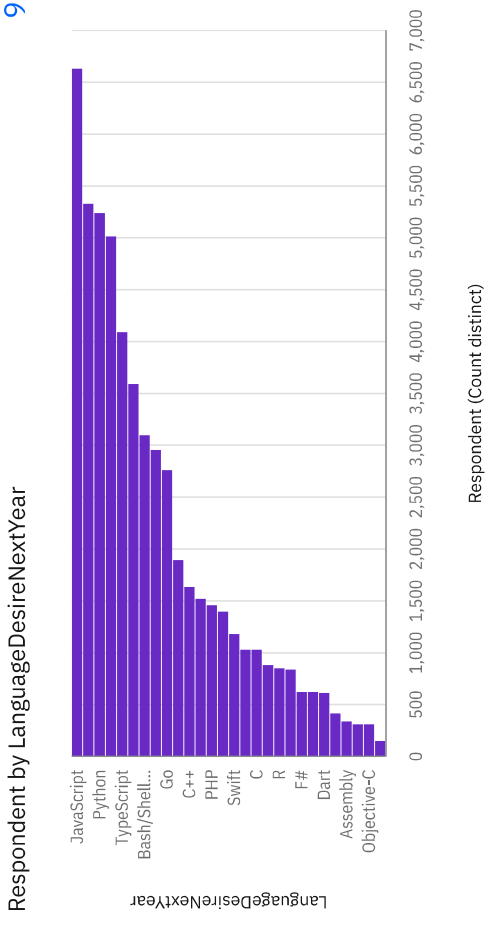


4

Current Technology Usage



Future Technology Trend



Filter(s) applied to the visualization(s):

Widget 1

Gender Excludes: Woman;Man;Non-binary, genderqueer, or gender non-conforming
Gender Excludes: Woman;Man
Gender Excludes: Woman;Non-binary, genderqueer, or gender non-conforming
Gender Excludes: Man;Non-binary, genderqueer, or gender non-conforming
Gender Excludes: Non-binary, genderqueer, or gender non-conforming
Gender Excludes: (no value)
Country Includes: Ukraine

Widget 2

Country Includes: Ukraine

Widget 3

Country Includes: Ukraine

Widget 4

EdLevel Excludes: (no value)
Data points Excluded 1 data points
Data points Excluded 1 data points
Data points Excluded 1 data points
Data points Excluded 1 data points
Gender Excludes: Non-binary, genderqueer, or gender non-conforming
Gender Excludes: Man;Non-binary, genderqueer, or gender non-conforming
Gender Excludes: Woman;Non-binary, genderqueer, or gender non-conforming
Gender Excludes: (no value)
Gender Excludes: Woman;Man
Gender Excludes: Woman;Man;Non-binary, genderqueer, or gender non-conforming
Country Includes: Ukraine

Widget 5

LanguageWorkedWith Excludes: (no value)

Widget 6

DatabaseWorkedWith Excludes: (no value)

Widget 7

PlatformWorkedWith Excludes: (no value)

Widget 8

WebFrameWorkedWith Excludes: (no value)

Widget 9

LanguageDesireNextYear Excludes: (no value)

Widget 10

DatabaseDesireNextYear Excludes: (no value)

Widget 11

PlatformDesireNextYear Excludes: (no value)

Widget 12

WebFrameDesireNextYear Excludes: (no value)