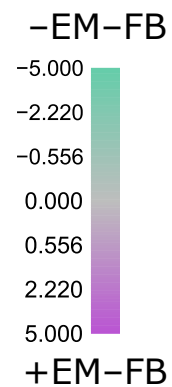
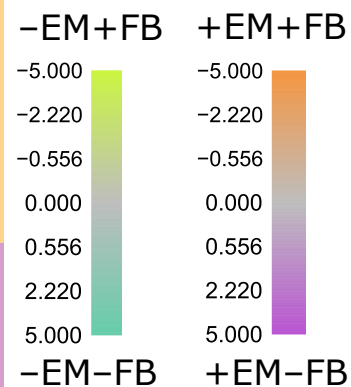
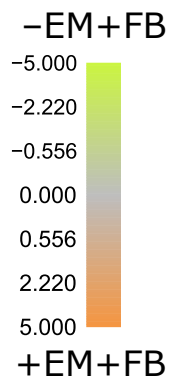


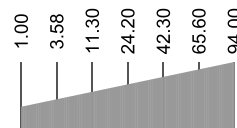
-EM
+FB

+EM
+FB

Node color:
log₂[fold change]



Node size: relative
abundance in %



A

D

C

B