

Credit Card Transaction Report

Q4

Q3

Q2

Q1

Week_Start_Date

All

Revenue

55M

Transaction
Amount

45M

Total Interest

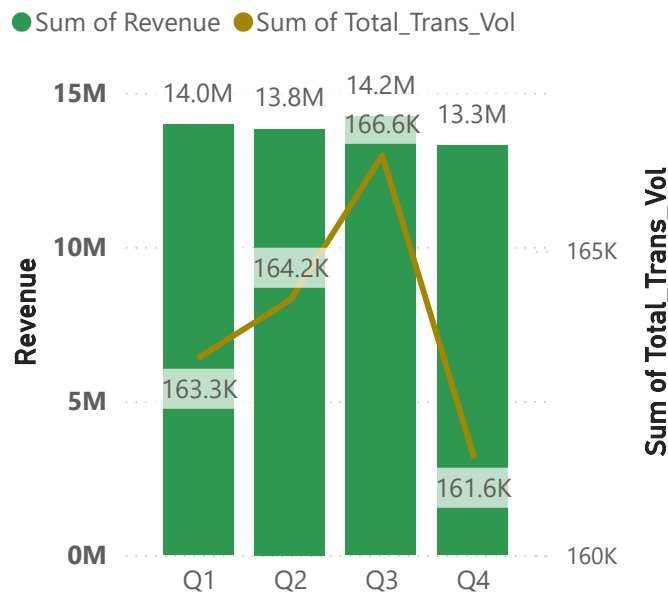
8M

Trans Count

656K

Card_Category	Sum of Revenue	Sum of Total_Trans_Amt	Sum of Interest_Earned
Blue	46139398	36957875	6495888
Silver	5586332	4586746	812081
Gold	2454072	2024078	373784
Platinum	1135608	953314	161629
Total	55315410	44522013	7843382

QTR Revenue and Total trans Count



F

M

Silver

Blue

Gold

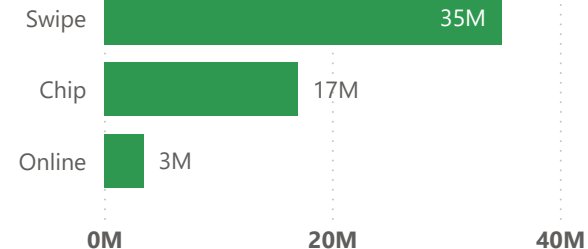
Platinum

Med

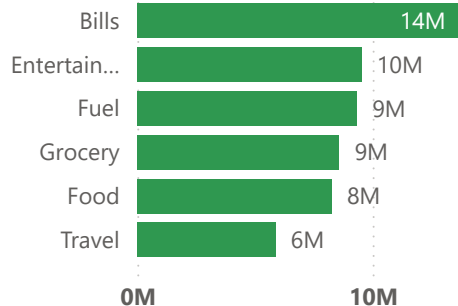
Low

High

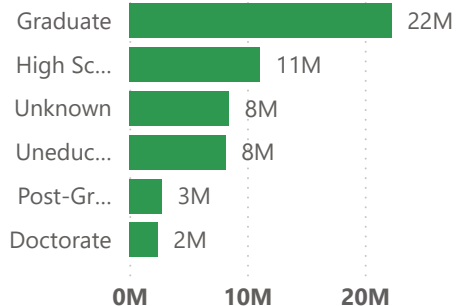
Revenue by Use Chip



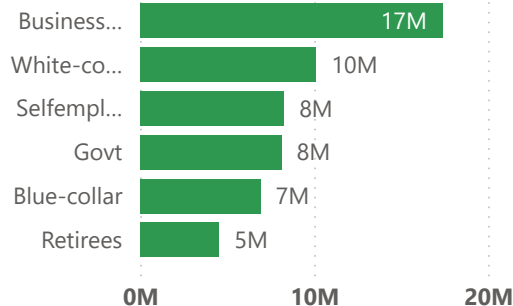
Revenue by Exp Type



Revenue by Education Level



Revenue by Job Type



Revenue by Card Category

