

# Credit Card Transaction Report

Revenue

55M

Interest

7.8...

Transaction

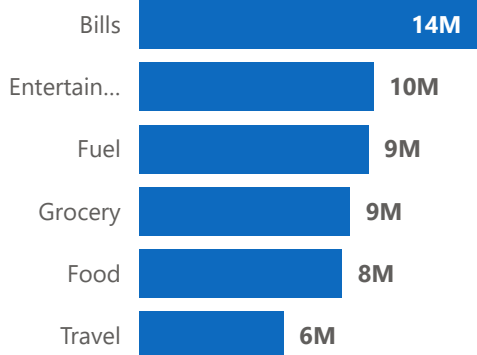
45M

Count

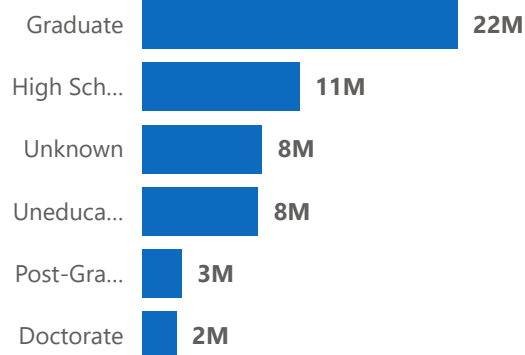
656K

Card_Category	Sum of Revenue	Sum of Total_Trans_Amt	Sum of Interest_Earned
Blue	46139398	36957875	64,95,887.74
Silver	5586332	4586746	8,12,081.28
Gold	2454072	2024078	3,73,784.16
Platinum	1135608	953314	1,61,629.05
Total	55315410	44522013	78,43,382.23

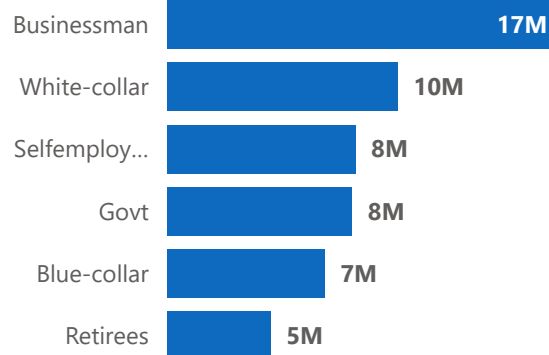
## Revenue by Expenditure



## Revenue by Student Education



## Revenue From Profession



Week\_Start\_Date

All

F

M

Silver

Blue

Gold

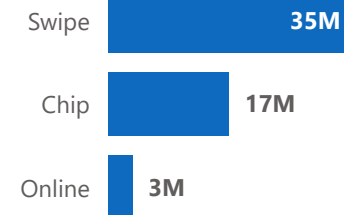
Platinum

Med

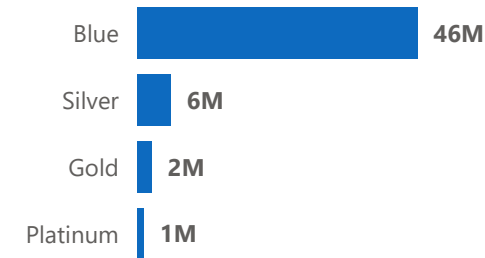
Low

High

## Revenue From Modes



## Revenue From Cards



Q4

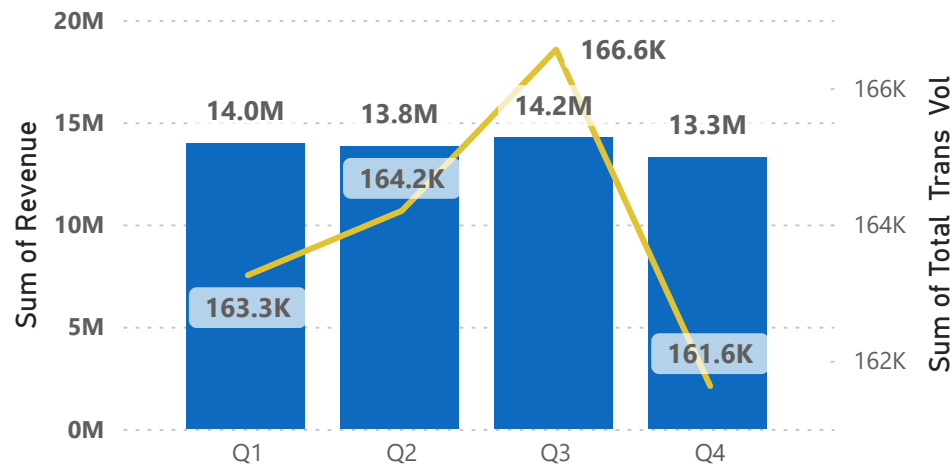
Q3

Q2

Q1

## Revenue and Total\_Transaction count

Sum of Revenue Sum of Total\_Trans\_Vol





# Credit Card Customer Report

Revenue

55M

Interest

7.84M

Income

576M

CSS

3.19

Q4

Q3

Q2

Q1

Week\_Start\_Date

All

Swipe

Online

Chip

Silver

Blue

Gold

Platinum

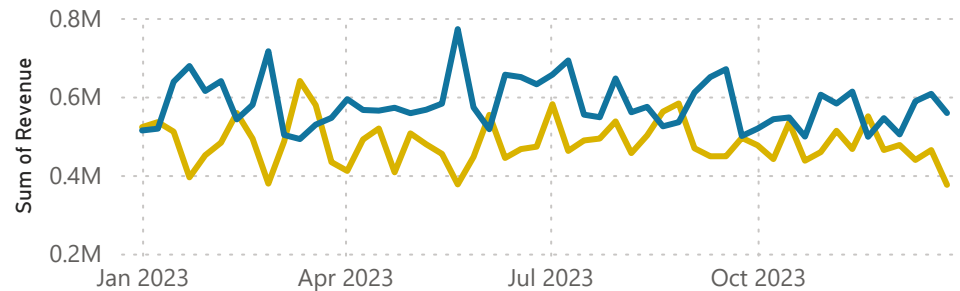
M

30M

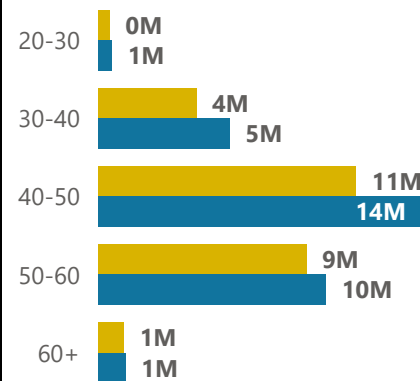
F

25M

Revenue by Week

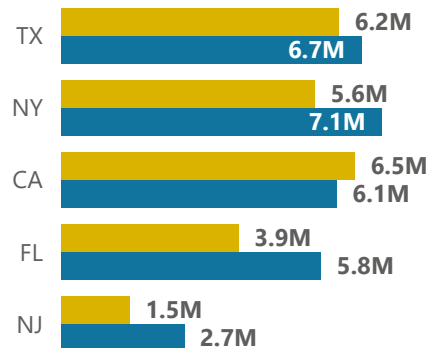


Age Group

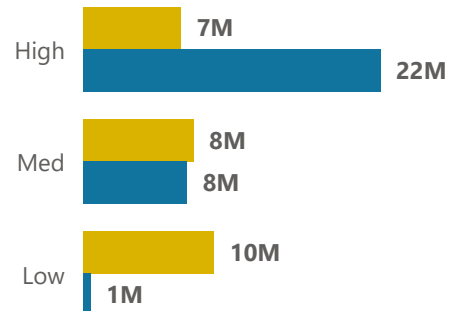


Customer_Job	Sum of Revenue	Sum of Income	Sum of Interest_Earned
Blue-collar	6904279	72262158	9,52,800.57
Businessman	17387832	186959919	25,39,390.31
Govt	8111701	88773989	11,60,016.37
Retirees	4535184	48675030	6,30,359.24
Selfemployeed	8261758	75313288	11,19,741.81
White-collar	10114656	103930055	14,41,073.93
Total	55315410	575914439	78,43,382.23

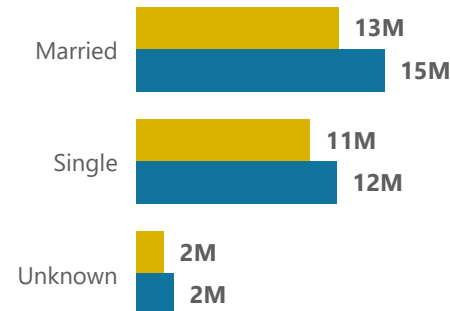
State Wise Revenue



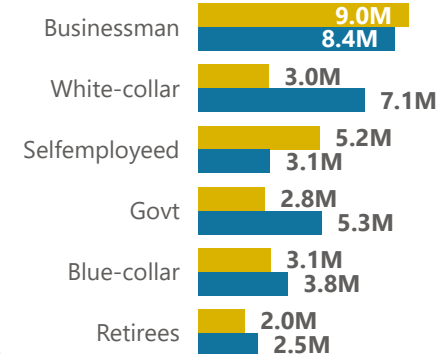
Income Group



Marital Status



Customer Job



Education Level

