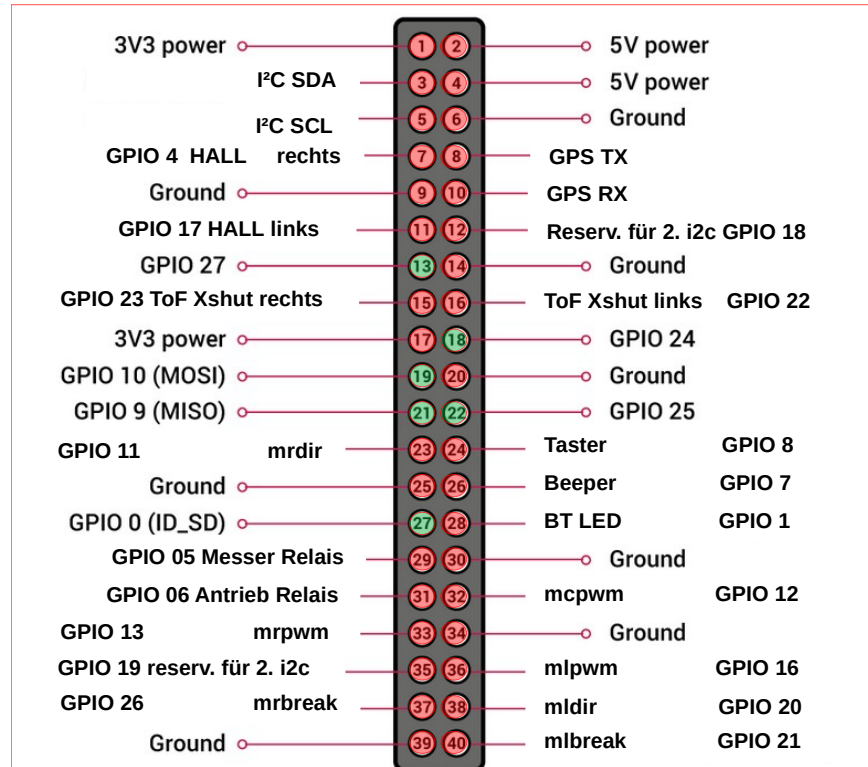



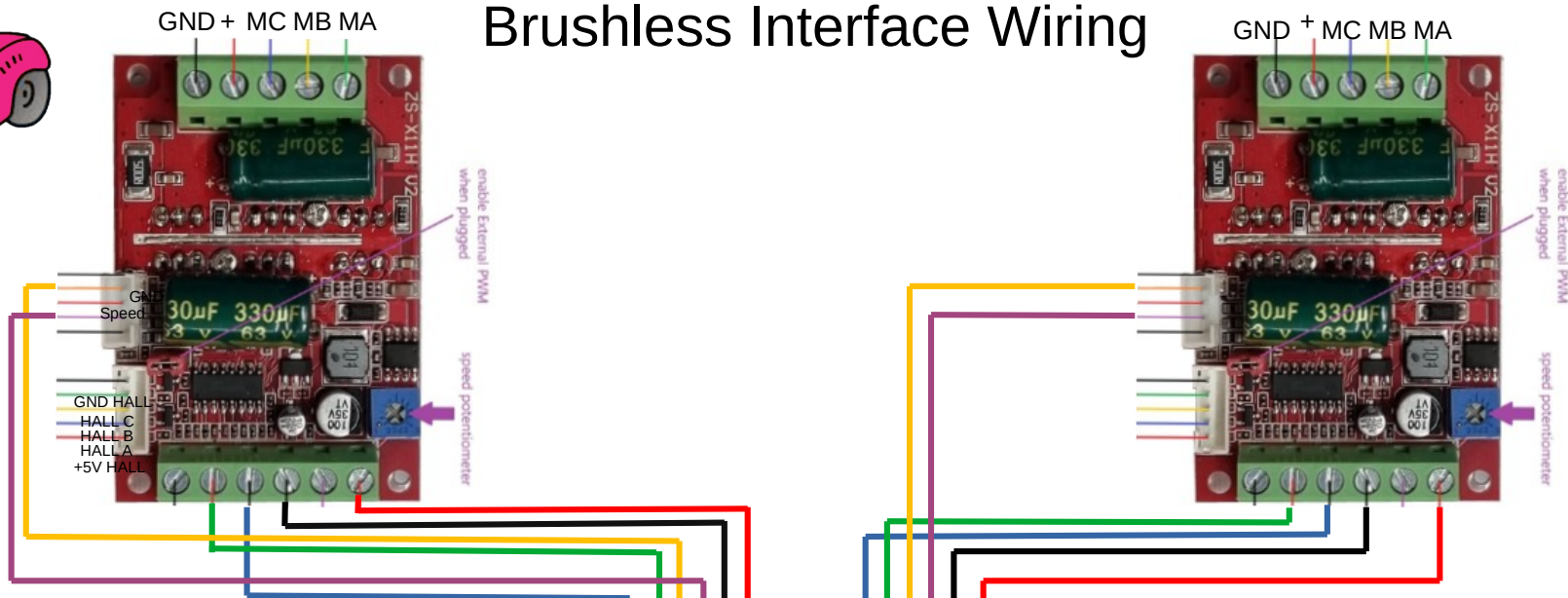
Pinout ro π LawnMow



mlpwm	Motor Links PWM
mrpwm	Motor Rechts PWM
mcpwm	Motor Cutter PWM
mldir	Motor Links Richtung
mrdir	Motor Rechts Richtung
mlbreak	Motor Links Bremse
mrbreak	Motor Rechts Bremse




Brushless Interface Wiring



A1	PI
1 ml pwm	GPIO 16
2 ml dir	GPIO 20
3 ml break	GPIO 21

A2	PI
1 BT scan	GPIO 8
2 Beeper	GPIO 7
3 BT LED	GPIO 1



A3	PI
1 ml speed	GPIO 17
2 mr speed	GPIO 4
3 GND	PIN 6
4 +3.3V	PIN 1

A4	PI
1 mr pwm	GPIO 13
2 mr dir	GPIO 11
3 mr break	GPIO 26

