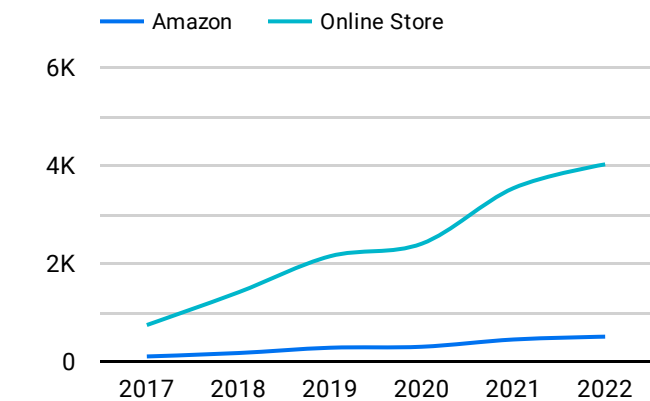
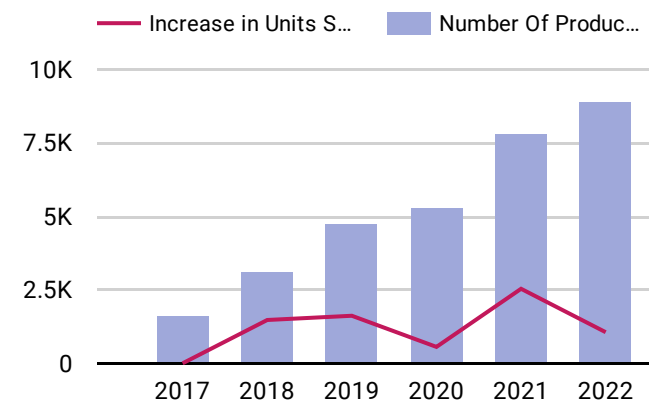
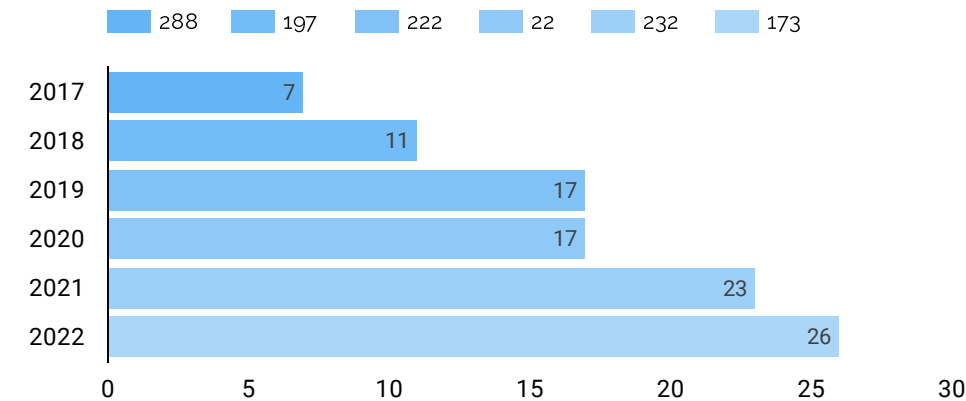
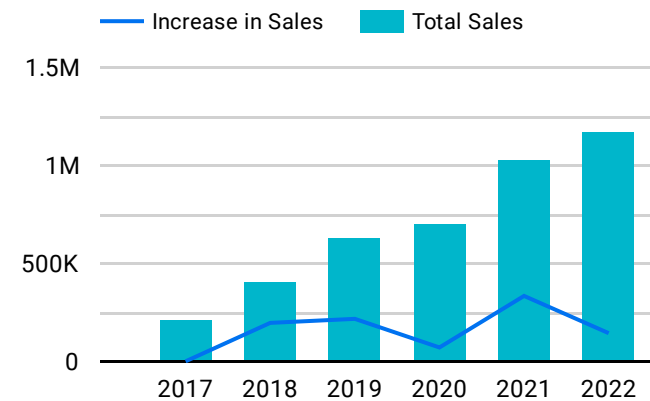


	Year	2017 ▾	2018	2019	2020	2021	Predicted 2022
1.	Total Sales	216,921.3	412,931.29	629,517.64	700,173.16	1,033,732.17	1,177,353.11
2.	Number Of Products Sold	1,657	3,130	4,747	5,305	7,839	8,897
3.	Top Units Sold	288	197	222	22	354	173
4.	Top Products Sales	13	13	13	13	13	13
5.	Increase in Sales	0	196,009.99	216,586.35	70,655.52	333,559.01	143,620.94
6.	Increase in Units Sold	0	1,473	1,617	558	2,534	1,058

1 - 6 / 6



	Location	Top Product 2022	Predicted Sales	Units
1.	Walmart	13	\$35,670	25
2.	Gift Shops	62	\$23,976	24
3.	Amazon	92	\$5,069.68	26
4.	7-Eleven	54	\$12,828.93	25
5.	Online Store	69	\$35,090	24

1 - 5 / 5

