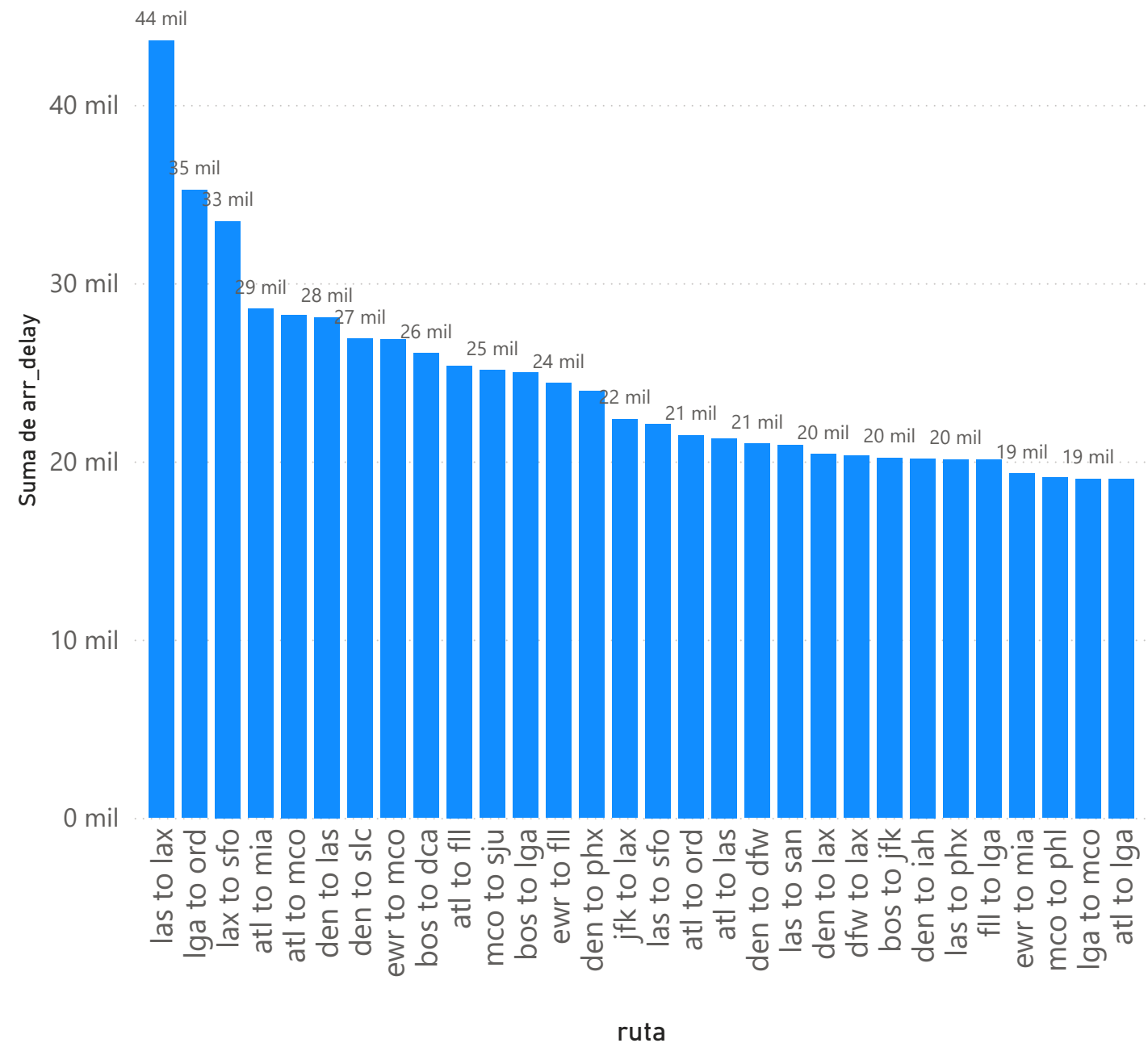


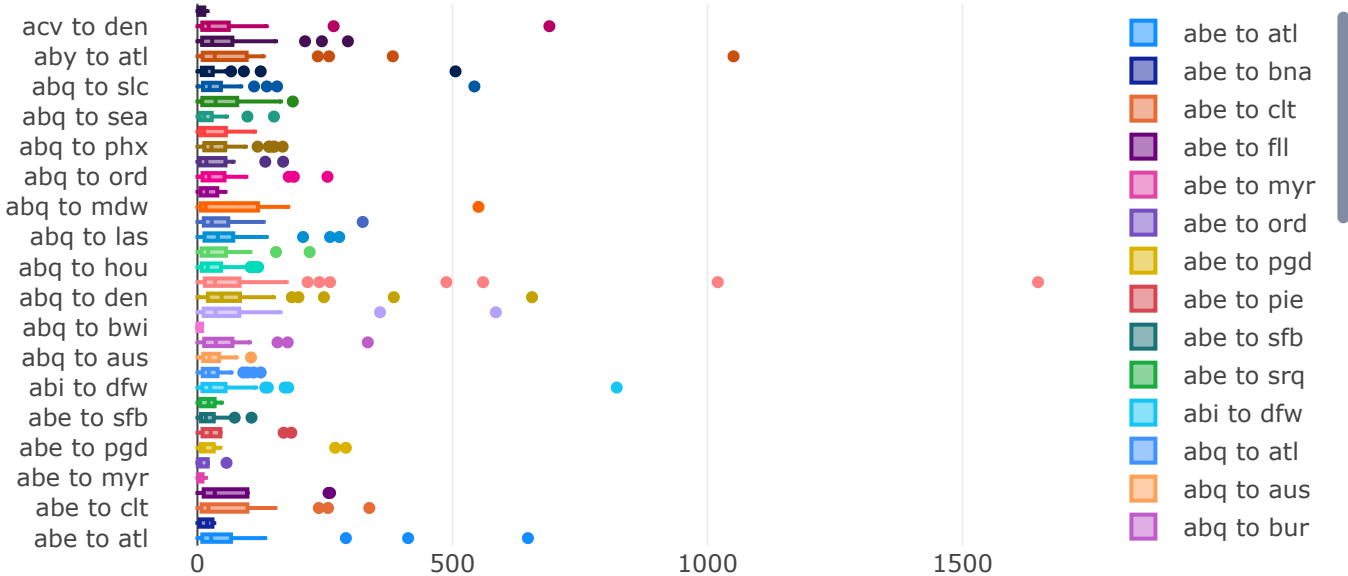
ruta	Suma de arr_delay
las to lax	43609
lga to ord	35233
lax to sfo	33469
atl to mia	28550
atl to mco	28222
den to las	28088
den to slc	26874
ewr to mco	26826
bos to dca	26078
atl to flt	25374
mco to sjv	25119
bos to lga	24967
ewr to flt	24389
den to phx	23941
jfk to lax	22371
Total	8666535

Suma de arr_delay por ruta





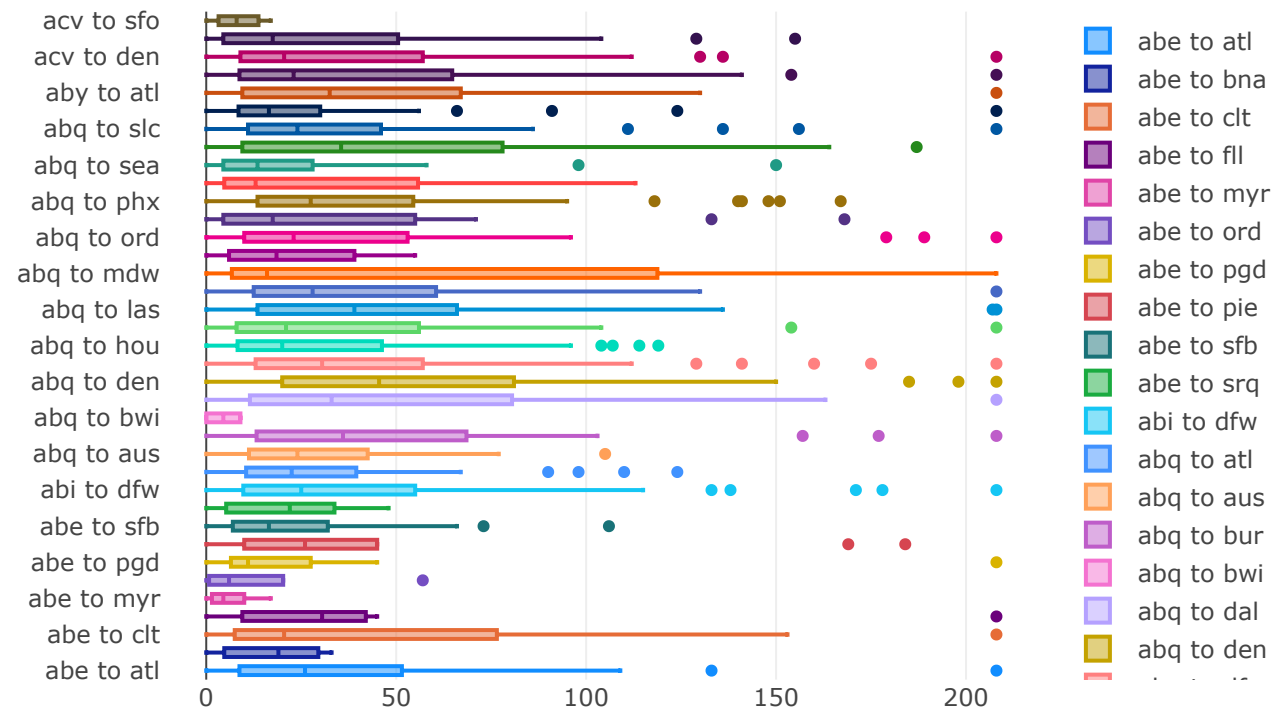
ruta y arr_delay				
ruta	Recuento de ruta	Mín. de arr_delay	Máx. de arr_delay	Pro de
bos to vps	1	1496	1525	
lga to mtj	1	319	1181	
btr to iah	1	0	1137	
flf to pie	1	321	321	
aus to srq	1	236	250	
gfk to sfb	1	0	1755	
anc to dfw	1	0	649	
mco to ont	1	0	1077	
aus to tys	1	0	384	
hsv to iah	1	0	823	
fsd to pie	1	0	1467	
Total	2797	0	3063	

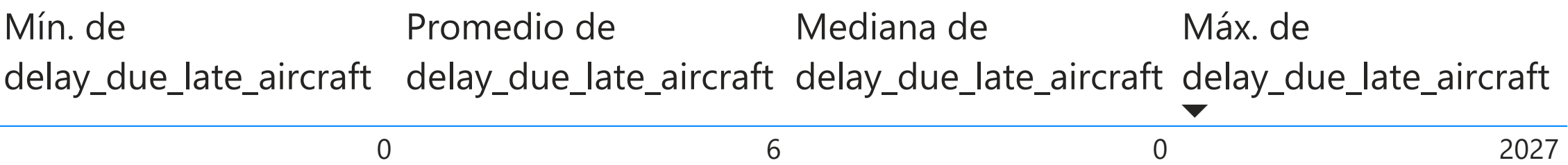
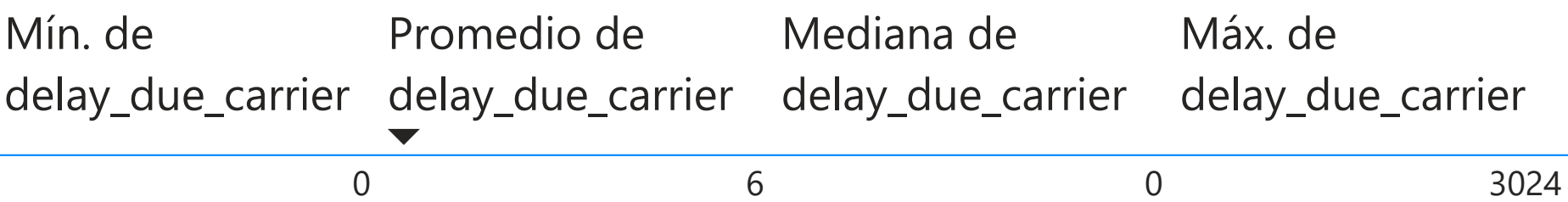
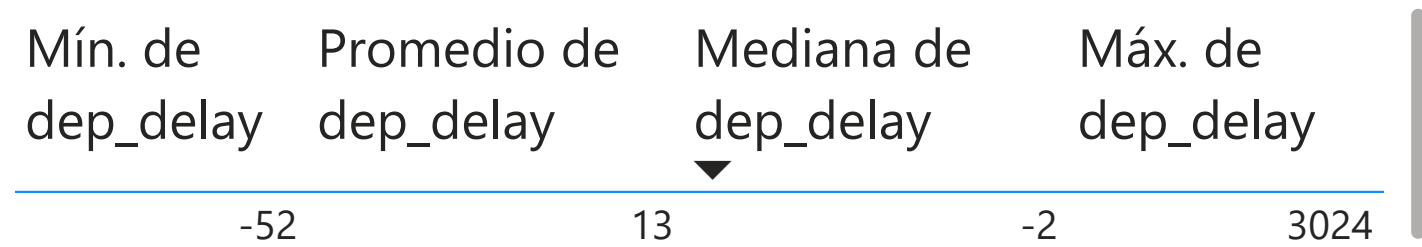
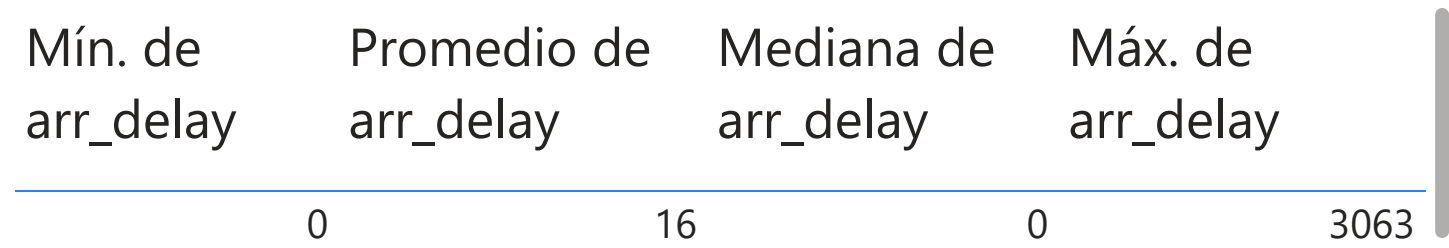




ruta	Mín. de arr_delay_ winsoriz ed	Máx. de arr_delay_ winsorize d	Promedio de arr_delay_wi nsorized	Me arr nsc
abe to atl	0.00	208.00	13.61	
abe to bna	0.00	33.00	1.53	
abe to clt	0.00	208.00	10.93	
abe to flt	0.00	208.00	29.00	
abe to myr	0.00	17.00	2.72	
abe to ord	0.00	57.00	3.84	
abe to pgd	0.00	208.00	20.73	
abe to pie	0.00	184.00	17.37	
abe to sfh	0.00	106.00	6.70	
Total	0.00	208.00	14.33	

ruta y arr_delay_winsorized





Mín. de
delay_due_nas

Promedio de
delay_due_nas

Mediana de
delay_due_nas

Máx. de
delay_due_nas

▼

0

3

0

1343

Mín. de delay_due_security

Promedio de delay_due_security

Mediana de delay_due_security

Máx. de delay

0

0

0

Mín. de delay_due_weather

Promedio de delay_due_weather

Mediana de delay_due_weather

Máx. de del

0

1

0

Mín. de arr_delay_winsorized	Promedio de arr_delay_winsorized	Mediana de arr_delay_winsorized	Máx. de arr_delay_winsorized
0.00	14.33	0.00	208.00

Mín. de dep_delay_winsorized	Promedio de dep_delay_winsorized	Mediana de dep_delay_winsorized	Máx. de dep_delay_winsorized
-13.00	10.93	-2.00	210.00

Mín. de delay_due_carrier_winsorized	Promedio de delay_due_carrier_winsorized	Mediana de delay_due_carrier_winsorized	Máx. de delay_due_carrier_winsorized
0.00	4.42	0.00	108.64

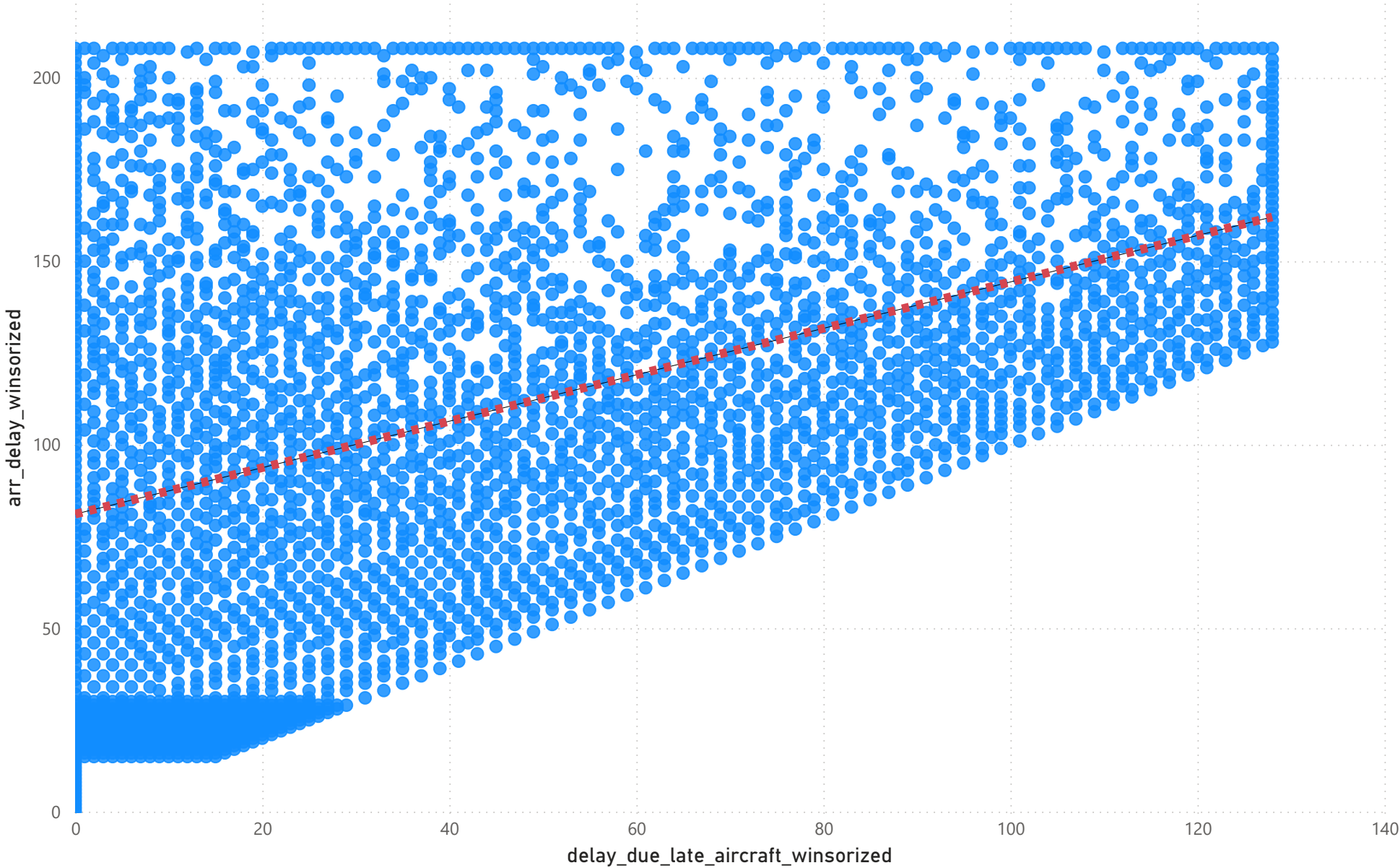
Mín. de delay_due_late_aircraft_winsorized	Promedio de delay_due_late_aircraft_winsorized	Mediana de delay_due_late_aircraft_winsorized	Máx. de delay_due_late_aircraft_winsorized
0.00	4.71	0.00	128.00

Mín. de	Promedio de	Mediana de	Máx. de
delay_due_nas_winsorized	delay_due_nas_winsorized	delay_due_nas_winsorize d	delay_due_nas_winsorize
0.00		2.75	0.00

Mín. de	Promedio de	Mediana de	Máx. de
delay_due_security_winsorized	delay_due_security_ winsorized	delay_due_security_ _winsorized	delay_due_security_ winsorized
0.00	0.00	0.00	0.00

Mín. de	Promedio de	Mediana de	Máx. de
delay_due_weather_ winsorized	delay_due_weather_ winsorized	delay_due_weather_ _winsorized	delay_due_weather_ winsorized
0.00	0.12	0.00	11.00

delay_due_late_aircraft_winsorized y arr_delay_winsorized



Fly Date

Y Q M W D
Día

ene 1 2023 - ene 31 2023

2023

Q1

ene

W1

W2

W3

W4

W5

1 2 3 4 5 6 7 8 9 10 11 12 13 14 15 16 17 18 19 20 21 22 23 24 25 26 27 28 29



Vuelos

538.84 mil

Recuento de fl_number

Rutas

2797

Recuento de ruta

Aerolíneas

15

Airline Code

Horas de Vuelo

1.03 mill.

Suma de air_time_horas

Vuelos Cancelados

10 mil

Suma de cancelled

Millas recorridas

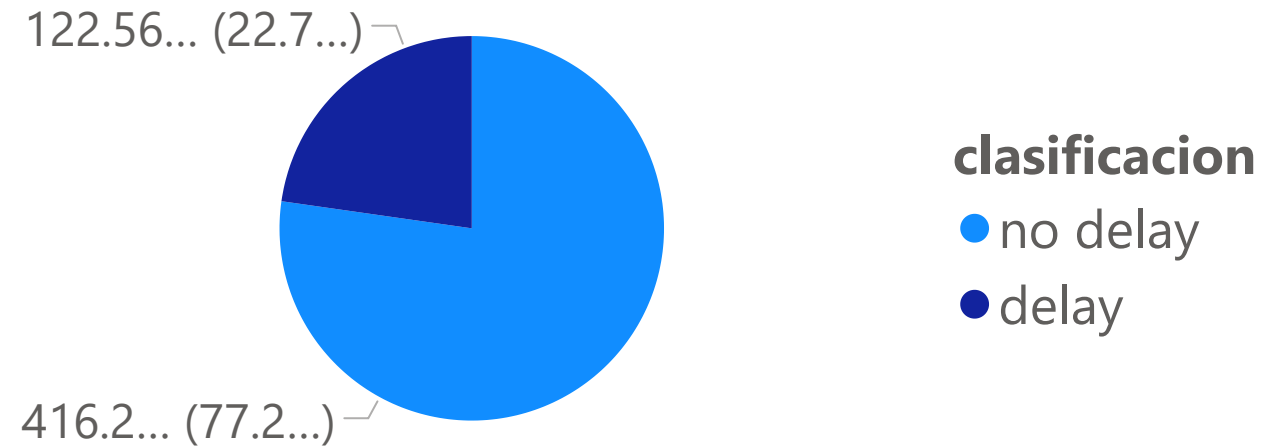
445.14 mill.

Suma de distance_winsorized

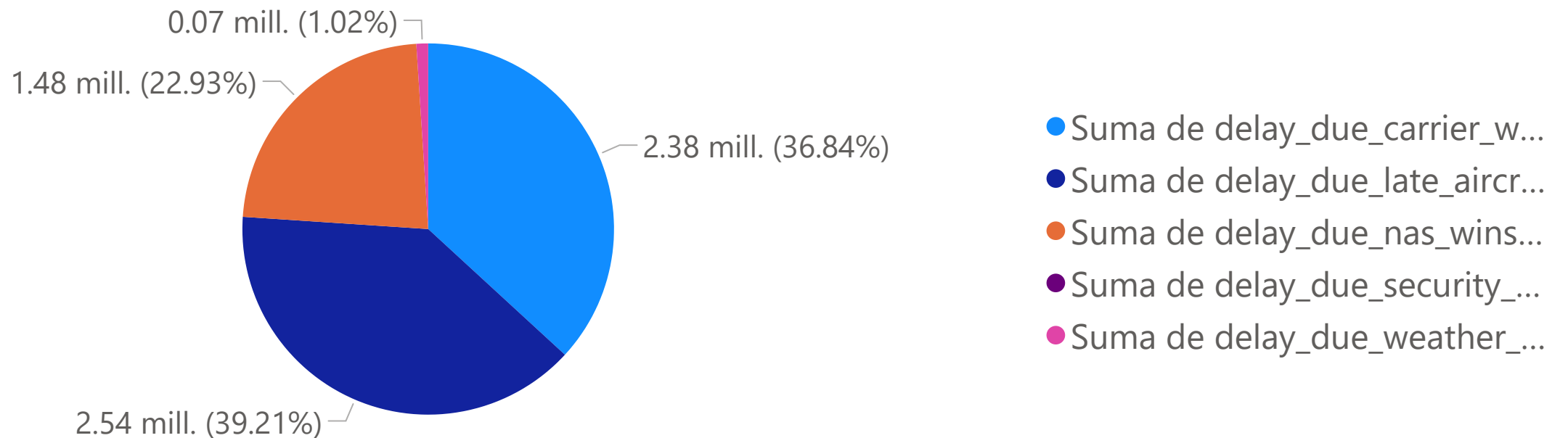
clasificacion Recuento de clasificacion

delay	122561
no delay	416276
Total	538837

Recuento de clasificacion por clasificacion



Suma de delay_due_carrier_winsorized, Suma de delay_due_late_aircraft_winsorized, Suma de delay_due_nas_winsorized, Suma de delay_due_security_winsorized y Suma de delay_due_weather_winsorized



ruta	Promedio de arr_delay_winsorized
aus to srq	208.00
bos to vps	208.00
flf to pie	208.00
lga to mtj	208.00
cos to hou	158.50
iah to lit	138.00
hou to rsw	124.50
jax to lax	124.50
btr to iah	114.75
ida to pdx	114.00
btr to dca	112.00
aus to tys	104.00
flf to orf	95.00
Total	14.33

Promedio de arr_delay_winsorized por ruta

