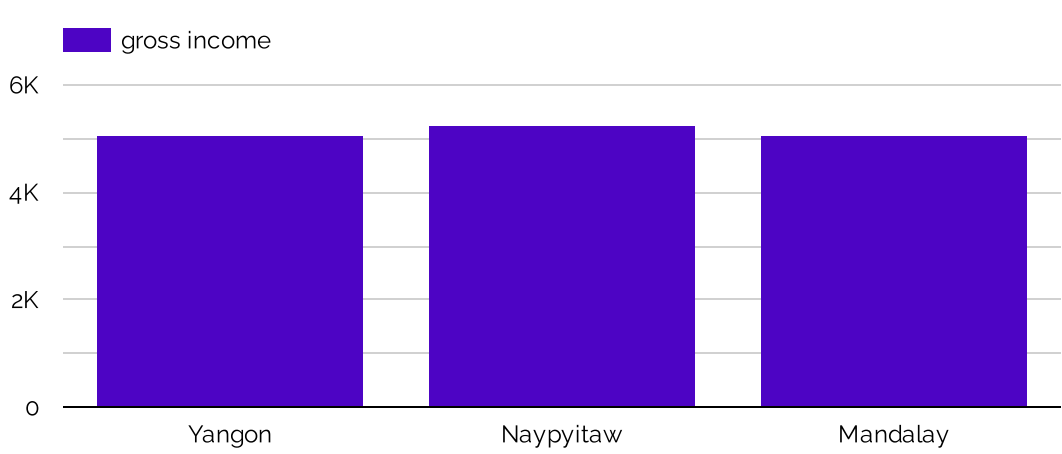


Supermarket sales - 3 different supermarkets

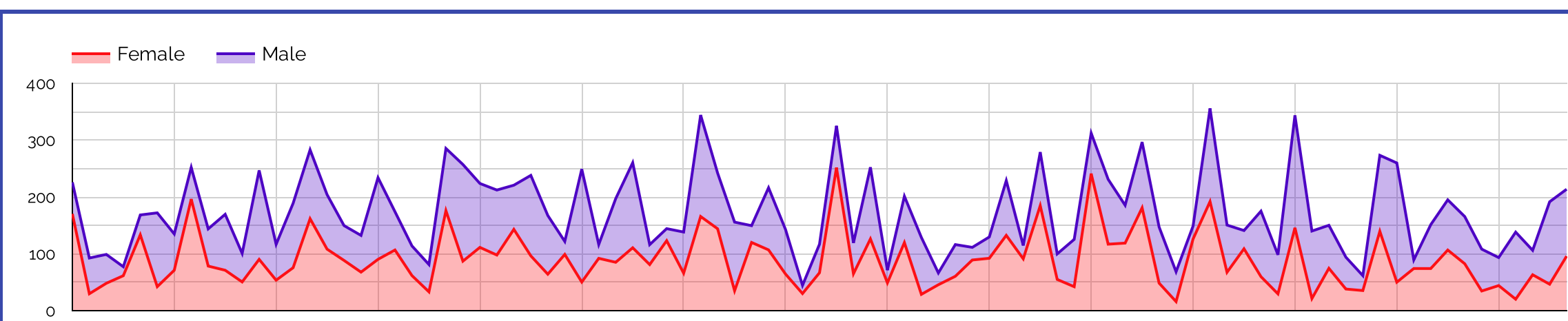
Data source - Branchs

Invoi...	Branch	Recor...	Unit ...	Quan...	Tax 5%	Total	cogs	gross ...
148-41-...	C	1	9996	7	34.99	734.71	699.72	4.76
219-22-...	B	1	9996	9	44.98	944.62	899.64	4.76
641-62-...	B	1	9992	6	29.98	629.5	599.52	4.76
437-53-...	B	1	9989	2	9.99	209.77	199.78	4.76
667-92-...	A	1	9983	6	29.95	628.93	598.98	4.76
446-47-...	C	1	9982	2	9.98	209.62	199.64	4.76
702-83-...	C	1	9982	9	44.92	943.3	898.38	4.76

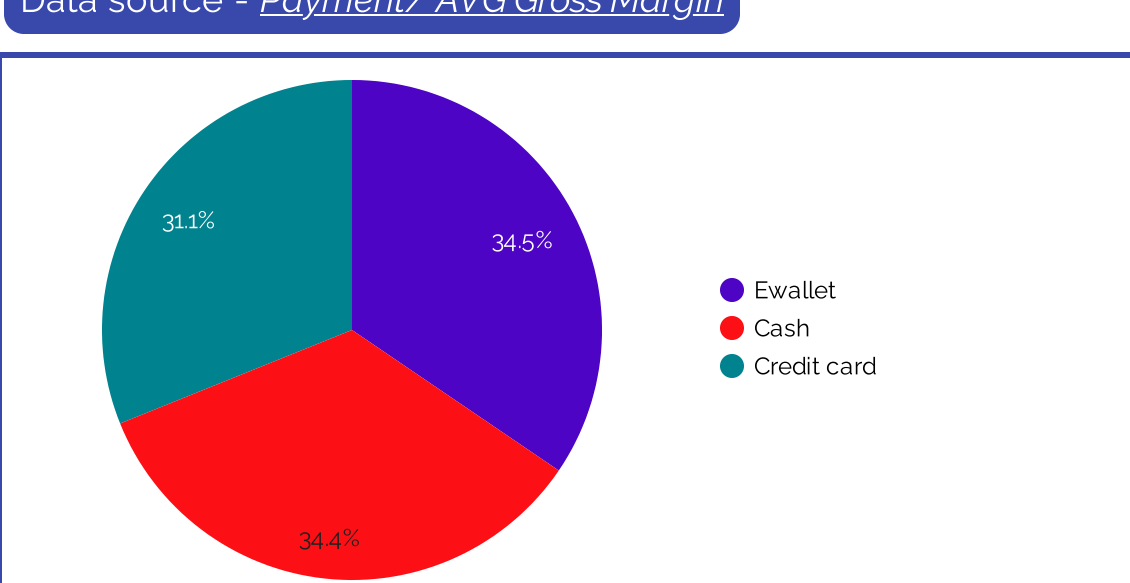
1 - 100 / 1000 < >



Data source - Gender / Gross Income



Data source - Payment / AVG Gross Margin



Data source - City / AVG Gross Margin

