



A Short Project Report

On

**HBSE ATM**

**GROUP 1**

## CONTENTS

<b>1. Team Members-----</b>	<b>1</b>
<b>2. Problem Statement &amp; Text Files-----</b>	<b>2</b>
<b>3. Options &amp; Home Screen -----</b>	<b>3</b>
<b>4. After Each Option-----</b>	<b>4</b>
<b>5. Cash Withdrawal -----</b>	<b>5</b>
<b>6. Pin Change -----</b>	<b>7</b>
<b>7. Cash Deposit -----</b>	<b>8</b>
<b>8. Balance Inuquiry -----</b>	<b>10</b>
<b>9. IMT -----</b>	<b>11</b>
<b>10. Recharge Mobile -----</b>	<b>12</b>
<b>11. Pay Premium -----</b>	<b>14</b>
<b>12. Account Based Transfer -----</b>	<b>15</b>
<b>13. Transaction History-----</b>	<b>16</b>
<b>14. Role of Team Members &amp; References -----</b>	<b>17</b>

## **TEAM MEMBERS:**

Sr. No.	Name of Team Members	Roll No.
1	BHAVESH BORSE	200010005
2	ESHITA PAGARE	200010016
3	HARRITHHA B	200010018
4	SHASHANK P	200010048

# PROBLEM STATEMENT

Write a C program to mimic the ATM machine:

- ✓ On execution of the code -A welcome message should be displayed. Then following options for the User to be displayed - withdrawal, pin change, cash deposit, check balance, money transfer.
- ✓ In each of the above options, necessary computations and messages display should be done.

## TEXT FILES

### 1. ATM CARDS

In total 5 ATM cards will be implemented with one .txt file per ATM card: card1, card2, card3, card4, card5.txt. The format is:

"Name  
Mob. No.  
Acc. No.  
Balance  
Pin  
Exp. Month  
Exp. Year  
Pending Premium  
Transaction History"


### 2. ATM INVENTORY

The ATM inventory atm.txt contains number of notes of each denomination.

"Number of 2000 notes  
Number of 500 notes  
Number of 200 notes  
Number of 100 notes"

### 3. PREMIUM RECORD

The premium record prem1.txt, prem2.txt contains year of payment of paid premium.

 \*prem2

File Edit Fi

2020

2021

## CODE

Code of all members combined into single .c zip file.

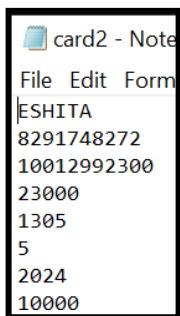
## OPTIONS

PLEASE SELECT AN OPTION:

- |                    |                           |
|--------------------|---------------------------|
| 1. Cash Withdrawal | 6. Recharge Mobile        |
| 2. Pin Change      | 7. Pay Premium            |
| 3. Cash Deposit    | 8. Account Based Transfer |
| 4. Balance Inquiry | 9. Transaction History    |
| 5. IMT             |                           |

## HOME SCREEN

Text file before entering pin



### Execution of Program

#### 1. Main Screen

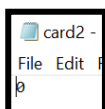
```
WELCOME TO HBSE BANK ATM!!!  
PLEASE INSERT YOUR CARD AND ENTER YOUR 4-DIGIT PIN  
CARD: 
```

#### 2. After entering card number ATM asks to enter PIN

#### 3. If pin is entered wrong three times the card gets blocked

```
PIN: 1301  
RE-ENTER PIN  
PIN: 1302  
RE-ENTER PIN  
PIN: 1303  
YOUR CARD IS BLOCKED
```

#### 4. Data in text file is truncated



5. The card is permanently blocked and "YOUR CARD IS BLOCKED" is displayed each time user inputs the blocked card.
6. If card is expired: Year of expiry below is 2020

```
JOHN
9970442020
15120001512
20000
6969
1
2020
10000
```

```
WELCOME TO HBSE BANK ATM!!!
PLEASE INSERT YOUR CARD AND ENTER YOUR 4-DIGIT PIN
CARD: 5
SORRY YOUR CARD IS EXPIRED!
```

7. If card is not yet expired:

```
WELCOME SHASHANK
PLEASE SELECT AN OPTION:
1. CASH WITHDRAWAL
2. PIN CHANGE
3. CASH DEPOSIT
4. BALANCE INQUIRY
5. IMT
6. RECHARGE MOBILE
7. PAY PREMIUM
8. ACCOUNT BASED TRANSFER
9. SHOW TRANSACTION HISTORY

OPTION:
```

### **AFTER EACH OPTION**

1. After Successful Transaction:

```
IF YOU WANT TO CONTINUE FURTHER TRANSACTION
ENTER 'YES' AND IF NOT ENTER 'NO'
```

2. If 'YES':

```
WELCOME SHASHANK
PLEASE SELECT AN OPTION:
1. CASH WITHDRAWAL
2. PIN CHANGE
3. CASH DEPOSIT
4. BALANCE INQUIRY
5. IMT
6. RECHARGE MOBILE
7. PAY PREMIUM
8. ACCOUNT BASED TRANSFER
9. SHOW TRANSACTION HISTORY

OPTION:
```

3. If 'NO':

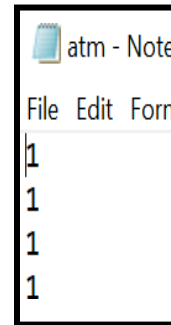
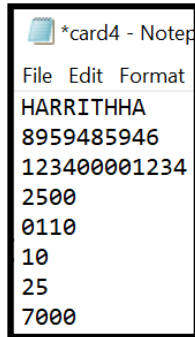
```
NO
PLEASE COLLECT YOUR CARD

THANK YOU!!!
```

## CASH WITHDRAWAL

Initial Balance: Rs. 2500

ATM Inventory: Total amount available: Rs.2800



### Execution of Program

1. PLEASE ENTER AMOUNT TO BE WITHDRAWN :

2. PLEASE ENTER AMOUNT TO BE WITHDRAWN :  
600

DO YOU WISH TO WITHDRAW Rs. 600 ?:  
3. TYPE 'YES' FOR PROCEEDING OR 'NO' FOR RE-ENTERING AMOUNT

NO:

DO YOU WISH TO WITHDRAW Rs. 100 ?:  
TYPE 'YES' FOR PROCEEDING OR 'NO' FOR RE-ENTERING AMOUNT  
NO  
4. PLEASE ENTER AMOUNT TO BE WITHDRAWN :

YES:

5. If cash is available in ATM and enough bank balance is also available (Ideal case)

```
PLEASE ENTER AMOUNT TO BE WITHDRAWN :
600

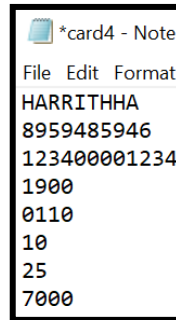
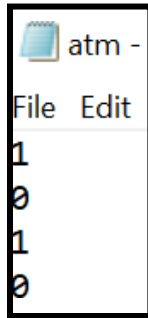
DO YOU WISH TO WITHDRAW Rs. 600 ? :
TYPE 'YES' FOR PROCEEDING OR 'NO' FOR RE-ENTERING AMOUNT
yes

PLEASE WAIT
TRANSACTION IS PROCESSING...

-----
PLEASE COLLECT YOUR CASH :
-----
| DENOMINATION | NUMBER OF NOTES |
-----
| 2000         | 0               |
-----
| 500          | 1               |
-----
| 200          | 0               |
-----
| 100          | 1               |
-----
AVAILABLE BALANCE : Rs.1900.000000

-----
IF YOU WANT TO CONTINUE FURTHER TRANSACTION
ENTER 'YES' AND IF NOT ENTER 'NO'
```

6. Updated ATM inventory and bank balance in files



7. If amount > Rs. 15000 is withdrawn

```
PLEASE ENTER AMOUNT TO BE WITHDRAWN :  
20000  
PER DAY LIMIT TO WITHDRAW CASH IS Rs. 15000  
SORRY FOR THE INCONVENIENCE!
```

8. If amount is entered is not in multiples of 100

```
-----  
PLEASE ENTER AMOUNT IN MULTIPLES OF 100!!!  
-----  
DO YOU WISH TO CONTINUE CASH WITHDRAWAL?  
TO CONTINUE ENTER 'YES', TO GO TO OPTIONS ENTER 'NO'
```

YES - Directs user to enter amount again

NO - Directs user to Options Page

9. If amount to be withdrawn is more than amount in atm inventory

```
PLEASE ENTER AMOUNT TO BE WITHDRAWN :  
2700  
THE CASH IS NOT AVAILABLE!  
SORRY FOR THE INCONVENIENCE!
```

10. If amount to be withdrawn is more than the account balance

```
PLEASE ENTER AMOUNT TO BE WITHDRAWN :  
2000  
ACCOUNT BALANCE IS LESS THAN AMOUNT TO BE WITHDRAWN!  
SORRY FOR THE INCONVENIENCE!
```

11. If enough notes of a denomination are not available

```
PLEASE ENTER AMOUNT TO BE WITHDRAWN :  
1700  
ENOUGH NOTES NOT AVAILABLE  
SORRY FOR THE INCONVENIENCE!
```

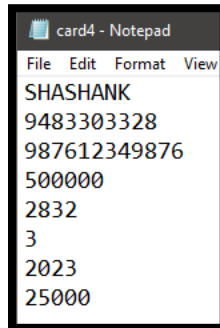
12. If amount to be withdrawn is greater than both atm inventory & account balance

```
PLEASE ENTER AMOUNT TO BE WITHDRAWN :  
2100  
ACCOUNT BALANCE IS LESS THAN AMOUNT TO BE WITHDRAWN AND ENOUGH CASH IS NOT AVAILABLE IN THE ATM INVENTORY  
SORRY FOR THE INCONVENIENCE!
```



## PIN CHANGE

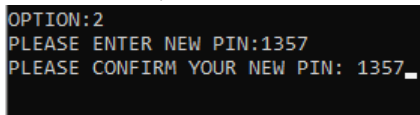
PIN in txt file: 2832.



```
card4 - Notepad
File Edit Format View
SHASHANK
9483303328
987612349876
500000
2832
3
2023
25000
```

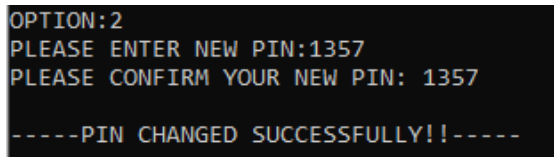
### Execution of Program

1. Enter new pin & confirm, or else Re-enter:

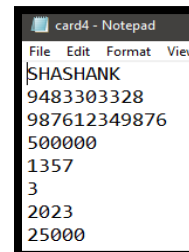


```
OPTION:2
PLEASE ENTER NEW PIN:1357
PLEASE CONFIRM YOUR NEW PIN: 1357_
```

2. New PIN updated in txt file, after a confirmation message.



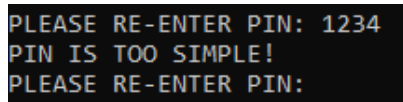
```
OPTION:2
PLEASE ENTER NEW PIN:1357
PLEASE CONFIRM YOUR NEW PIN: 1357
-----PIN CHANGED SUCCESSFULLY!!-----
```



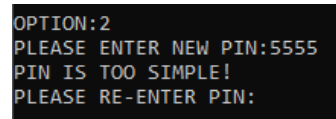
```
card4 - Notepad
File Edit Format View
SHASHANK
9483303328
987612349876
500000
1357
3
2023
25000
```

3. Re-Enter Cases:

➤ If PIN is too simple like, 2222, 5555, 1234 etc

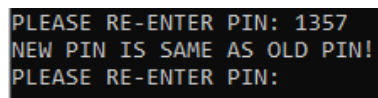


```
PLEASE RE-ENTER PIN: 1234
PIN IS TOO SIMPLE!
PLEASE RE-ENTER PIN:
```



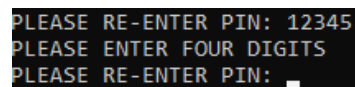
```
OPTION:2
PLEASE ENTER NEW PIN:5555
PIN IS TOO SIMPLE!
PLEASE RE-ENTER PIN:
```

➤ If new PIN is same as old pin:



```
PLEASE RE-ENTER PIN: 1357
NEW PIN IS SAME AS OLD PIN!
PLEASE RE-ENTER PIN:
```

➤ If number of digits are not four:

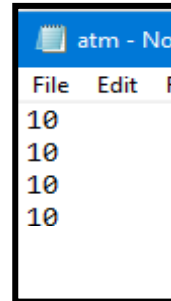
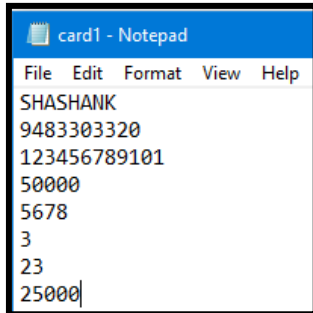


```
PLEASE RE-ENTER PIN: 12345
PLEASE ENTER FOUR DIGITS
PLEASE RE-ENTER PIN: _
```

## CASH DEPOSIT

Initial Balance: Rs. 50000

ATM Inventory: 10, 10, 10, 10 [2000, 500, 200, 100]



### Execution of Program

1. Depositing all at once:

```
3
PLEASE PLACE THE CASH IN THE TRAY PROVIDED:
2000 500 200 100:2 2 2 2
CALCULATING, PLEASE WAIT.....
DENOMINATION    NUMBER
2000            2
500             2
200             2
100            2
TOTAL = 5600
DO YOU WISH TO 'CONFIRM' or 'ADD?':
CONFIRM

YOUR TRANSACTION WAS SUCCESSFUL!!
Your available balance is Rs.55600

IF YOU WANT TO CONTINUE FURTHER TRANSACTION
ENTER 'YES' AND IF NOT ENTER 'NO'
```

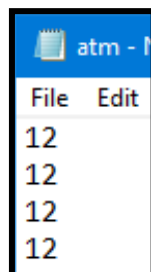
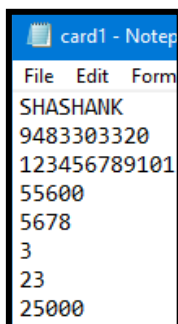
2. Depositing after adding more:

```
PLEASE PLACE THE CASH IN THE TRAY PROVIDED:
2000 500 200 100:1 1 1 1
CALCULATING, PLEASE WAIT.....
DENOMINATION    NUMBER
2000            1
500             1
200             1
100            1
TOTAL = 2800
DO YOU WISH TO 'CONFIRM' or 'ADD?':
ADD
PLEASE PLACE THE CASH IN THE TRAY PROVIDED:
2000 500 200 100:1 1 1 1
CALCULATING, PLEASE WAIT.....
DENOMINATION    NUMBER
2000            2
500             2
200             2
100            2
TOTAL = 5600
DO YOU WISH TO 'CONFIRM' or 'ADD?':
Confirm

YOUR TRANSACTION WAS SUCCESSFUL!!
Your available balance is Rs.55600

IF YOU WANT TO CONTINUE FURTHER TRANSACTION
ENTER 'YES' AND IF NOT ENTER 'NO'
```

3. Updated ATM inventory and bank balance in files:



4. If amount > Rs. 2, 00,000 is deposited:

```
PLEASE PLACE THE CASH IN THE TRAY PROVIDED:
2000 500 200 100:200 800 900 600
CALCULATING, PLEASE WAIT.....
DENOMINATION      NUMBER
2000              200
500               800
200               900
100               600
TOTAL = 1040000
DO YOU WISH TO 'CONFIRM' or 'ADD'? :
CONFIRM
Daily limit for cash deposit is 200000 Rs.
Please take the cash back from the tray
```

## **BALANCE INQUIRY**

Contents of card 1:

```
BHAVESH
8999637818
15131151311
200000
1512
10
2025
100000
```

### **Execution of Program**

#### **Main Screen**

```
WELCOME TO HBSE BANK ATM!!!
PLEASE INSERT YOUR CARD AND ENTER YOUR 4-DIGIT PIN
CARD: 1
PIN: 1512
```

1. After entering card number and pin select option

```
WELCOME BHAVESH
PLEASE SELECT AN OPTION:
1. CASH WITHDRAWAL
2. PIN CHANGE
3. CASH DEPOSIT
4. BALANCE INQUIRY
5. IMT
6. RECHARGE MOBILE
7. PAY PREMIUM
8. ACCOUNT BASED TRANSFER
```

2. After selection of option Balance Inquiry enter card number

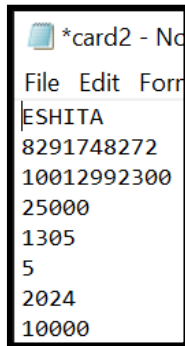
```
OPTION:4
ENTER THE CARD NUMBER:1
YOUR ACCOUNT BALANCE WILL BE DISPLAYED SHORTLY . . .

AVAILABLE BALANCE: Rs.200000

IF YOU WANT TO CONTINUE FURTHER TRANSACTION
ENTER YES AND IF NOT ENTER NO
```

## IMT (INSTANT MONEY TRANSFER)

INITIAL BALANCE: 25000



### Execution of program

1. ENTER MOBILE NUMBER :

2. ENTER YOUR MOBILE NO:

Entered mobile number matches with registered mobile number:

3. ENTER 4 DIGIT SENDER CODE :

ENTER 4 DIGIT SENDER CODE AGAIN :

4. User correctly enters 4-digit code second time

ENTER AMOUNT  
2000

5. Amount entered is available in account and is a multiple of 100.

-----  
PLEASE CONFIRM YOUR IMT DETAILS  
REMT MOB NO :8291748272  
BENF MOB NO :5748394583  
OTP :2324  
AMOUNT :Rs.2000  
-----  
CONFIRM ?.....YES/NO ☐

After confirming updated account balance

card2 - Not  
File Edit Form  
ESHITA  
8291748272  
10012992300  
23000  
1305  
5  
2024  
10000

6. User fails to enter registered mobile number

MOBILE NUMBER INCORRECT

7. If user fails to enter 4-digit code second time

ENTERED CODE DOES NOT MATCH

8.If amount entered is not a multiple of 100

PLEASE ENTER AMOUNT IN MULTIPLES OF 100

## RECHARGE MOBILE

Initial balance in account:



### Execution of Program

1. After Entering PIN and Selecting Option:

```
OPTION:6  
PLEASE ENTER 10-DIGIT MOBILE NUMBER  
7856359420
```

2. After Entering Non-Valid Mobile No.:

```
OPTION:6  
PLEASE ENTER 10-DIGIT MOBILE NUMBER  
123456789  
RE-ENTER MOBILE NUMBER  
12345678900  
RE-ENTER MOBILE NUMBER  
1234567890  
SELECT THE PLAN AMOUNT FOR RECHARGE  
Rs.50  
Rs.100  
Rs.500  
Rs.1000
```

3. After Selecting the Amount of Recharge:

```
3  
TO CONFIRM PRESS '1'  
TO CHANGE CHOICE OF RECHARGE AMOUNT PRESS '2'
```

4. If User Chooses '1' and the Account Balance is Sufficient

```
1  
YOUR TRANSACTION IS UNDER PROCESS . . .  
THE ENTERED MOBILE NUMBER HAS BEEN RECHARGED SUCCESSFULLY!!!  
ACCOUNT BALANCE : Rs.199500
```

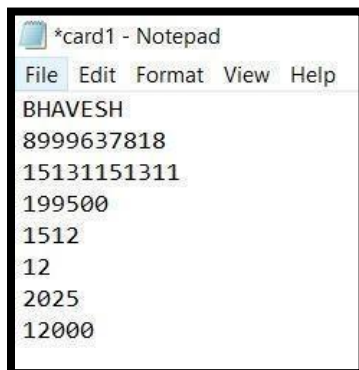
5. Or If Account Balance is Not Sufficient:

```
1
ENOUGH BALANCE NOT AVAILABLE IN YOUR ACCOUNT!
SORRY FOR THE INCONVINIENCE.
```

6. If User Chooses '2':

```
2
SELECT THE PLAN AMOUNT FOR RECHARGE
Rs.50
Rs.100
Rs.500
Rs.1000
```

7. Updated txt Files After Successful Transaction:



\*card1 - Notepad

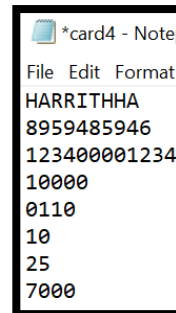
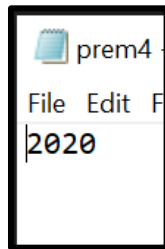
File Edit Format View Help

BHAVESH  
8999637818  
15131151311  
199500  
1512  
12  
2025  
12000



## **PREMIUM PAYMENT**

Premium amount in txt file: Rs.7000 and Acc. balance: Rs. 10000(Record Starts from Year 2020)



### **Execution of Program**

1. Confirmation Screen

```
ARE YOU SURE TO PAY THE PREMIUM? (YES/NO)
```

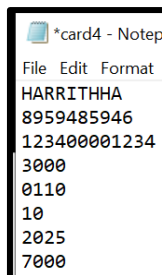
2. User enters: YES & Previous Year Premium is Paid & Present Year Premium is not Paid

```
ARE YOU SURE TO PAY THE PREMIUM? ('YES' OR 'NO')
YES

PLEASE WAIT TRANSACTION IS PROCESSING...

-----
PREMIUM OF Rs.7000 WAS SUCCESSFULLY PAID!!!
AVAILABLE BALANCE: Rs.3000
-----
```

3. Account Balance deducted



4. User enters: NO

```
ARE YOU SURE TO PAY THE PREMIUM? ('YES' OR 'NO')
NO
```

Takes back to the options screen

5. If user again wants to pay premium for same year

```
YOUR PREMIUM HAS BEEN PAID ALREADY FOR YEAR 2021!
IF YOU WANT TO CONTINUE FURTHER TRANSACTION
ENTER 'YES' AND IF NOT ENTER 'NO'
```

6. If previous year premium is not paid

```
-----
YOUR INSURANCE POLICY HAS EXPIRED AS YOU DID NOT PAY PREMIUM IN 2020!!!
-----
```

## ACCOUNT BASED TRANSFER

Initial balance in both accounts:

```
card2 - Notepad
File Edit Format View Help
ESHITA
8291748272
10012992300
25000
1305
5
2024
1234
```

```
card3 - Notepad
File Edit Format View Help
BHAVESH
8999637818
15131151311
250000
1121
12
2025
15000
```

### Execution of Program

- ENTER YOUR TO ACCOUNT NUMBER:
- 1.
  2. If the account number does not match

```
ACCOUNT NUMBER IS NOT VALID
ENTER YOUR TO ACCOUNT NUMBER:
```

3. If the account number matches with any one of the 5 cards.

```
ENTER AMOUNT
```

4. If amount entered is available in account and if user chooses to confirm the transfer.

```
-----
CONFIRMATION SCREEN
-----
FROM ACCOUNT NUMBER :10012992300
TO ACCOUNT NUMBER   :15131151311
AMOUNT               :Rs. 5000
-----
DO YOU WISH TO CONFIRM?...YES OR NO
YES
YOUR TRANSFER IS BEING PROCESSED...
TRANSFER PROCESSED SUCCESSFULLY!!
ACCOUNT BALANCE: Rs. 20000
```

5. The txt file updates are as follows:

```
card3 - Notepad
File Edit Format View Help
BHAVESH
8999637818
15131151311
255000
1121
12
2025
15000
```

## TRANSACTION HISTORY

1. Transaction history saved in the respective card.txt, after every transaction with Date and Time of transaction.

```
card4 - Notepad
File Edit Format View Help
Transaction History:
-----
Wed Jun 09 18:17:31 2021
                        - Rs.12500
CASH WITHDRAWAL
FROM ACC. NO.
987612349876

AVAILABLE BALANCE IS      Rs.487500
-----
Wed Jun 09 18:29:56 2021
                        + Rs.30800
CASH DEPOSIT
TO ACC. NO.
987612349876

AVAILABLE BALANCE IS      Rs.530800
-----
Wed Jun 09 18:42:06 2021
                        - Rs.200
IMT
FROM ACC. NO.
987612349876
TO MOBILE NO.
9876543210

AVAILABLE BALANCE IS      Rs.530600
```

2. On selecting option 9, the transaction history is displayed in the console. And a prompt is given, whether to continue transaction or not.

```
OPTION:9
PLEASE WAIT WHILE WE COLLECT THE DATA...
Transaction History:
-----
Wed Jun 09 18:17:31 2021
                        - Rs.12500
CASH WITHDRAWAL
FROM ACC. NO.
987612349876

AVAILABLE BALANCE IS      Rs.487500
-----
Wed Jun 09 18:29:56 2021
                        + Rs.30800
CASH DEPOSIT
TO ACC. NO.
987612349876

AVAILABLE BALANCE IS      Rs.530800
-----
Wed Jun 09 18:42:06 2021
                        - Rs.200
IMT
FROM ACC. NO.
987612349876
TO MOBILE NO.
9876543210

AVAILABLE BALANCE IS      Rs.530600
-----
Wed Jun 09 18:44:13 2021
                        - Rs.1000
MOBILE RECHARGE
FROM ACC. NO.
987612349876
TO MOBILE NO.
9876543210
```

## **ROLE OF TEAM MEMBERS**

TEAM MEMBERS	ROLE
BHAVESH BORSE	IMPLEMENTED BALANCE INQUIRY AND MOBILE RECHARGE.
ESHITA PAGARE	IMPLEMENTED IMT (INSTANT MONEY TRANSFER) AND ACCOUNT BASED TRANSFER.
HARRITHHA B	IMPLEMENTED CASH WITHDRAWAL AND PREMIUM PAYMENT
SHASHANK P	IMPLEMENTED CASH DEPOSIT, PIN CHANGE AND TRANSACTION HISTORY

## **REFERENCES**

In order to work on this project - *HBSE ATM*, we have referred to the following sources during various phases of development of the project.

1. Current Time: <https://www.geeksforgeeks.org/ctime-function-in-c-c/>
2. System Time: <https://docs.microsoft.com/en-us/windows/win32/api/minwinbase/ns-minwinbase-systemtime>
3. PIN Change: [https://www.youtube.com/watch?v=WbasTn5sGTA&t=15s&ab\\_channel=howtobank](https://www.youtube.com/watch?v=WbasTn5sGTA&t=15s&ab_channel=howtobank)
4. Cash Deposit: [https://www.youtube.com/watch?v=GI1LF\\_jPyZ0&ab\\_channel=PiBiNi](https://www.youtube.com/watch?v=GI1LF_jPyZ0&ab_channel=PiBiNi)
5. IMT: <https://www.youtube.com/watch?v=k18951R7NL4>
6. Change colour: <https://www.youtube.com/watch?v=IOHhUDDZaRk>

## **THANK YOU!**