



Credit Card Transaction Report

Revenue

55M

Interest

7.84M

Amount

45M

Count

656K

Card_Category	Sum of Revenue	Sum of Total_Trans_Amt	Sum of Interest_Earned
Blue	46139398	36957875	6,495,887.74
Gold	2454072	2024078	373,784.16
Platinum	1135608	953314	161,629.05
Silver	5586332	4586746	812,081.28
Total	55315410	44522013	7,843,382.23

4

3

2

1

Week_Start_Date

All

F

M

Silver

Blue

Gold

Platinum

Med

unknown

Low

High

Revenue by Use

Swipe

35M

Chip

17M

Online

3M

Revenue by Expenditure Type

Bills

14M

Entertai...

10M

Fuel

9M

Grocery

9M

Food

8M

Travel

6M

Revenue by Education level

Graduate

22M

High Sch...

11M

Unknown

8M

Uneduca...

8M

Post-Gra...

3M

Doctorate

2M

Revenue by Card Type

Blue

46M

Silver

6M

Gold

2M

Platinum

1M

Revenue by Customer Job

Busines...

17M

White-c...

10M

Selfempl...

8M

Govt

8M

Blue-collar

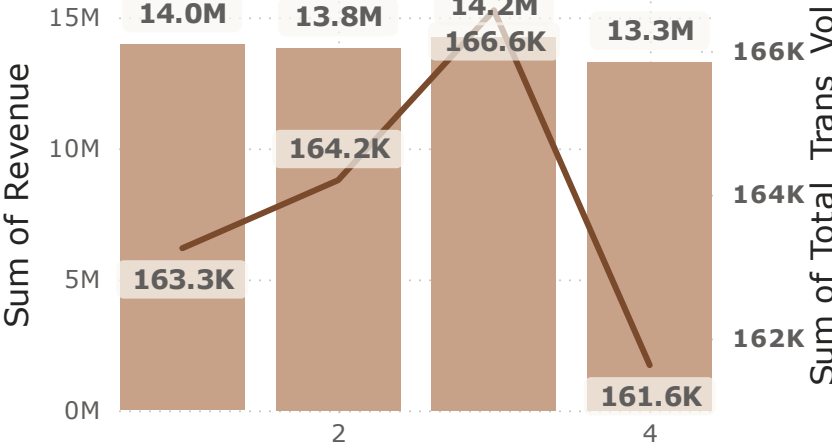
7M

Retirees

5M

QTR Revenue and Total Trans Count

Sum of Revenue Sum of Total_Trans_Vol



Credit Card Customer Report

Revenue
55M

Interest
7.84M

Income
576M

CSS
3.19

4

3

2

1

Week_Start_Date

All

M

F

Silver

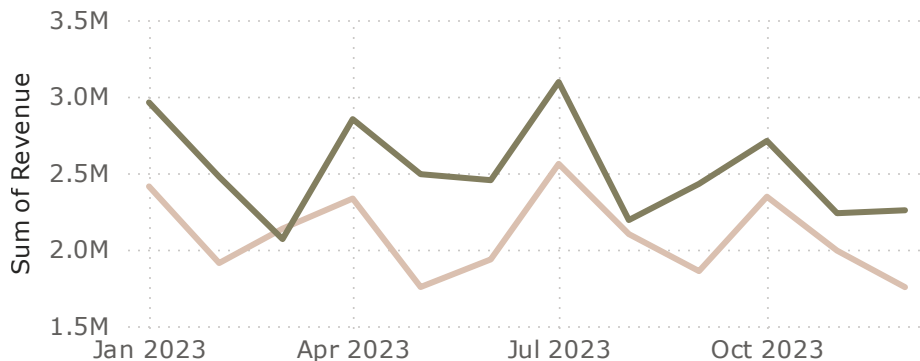
Blue

Gold

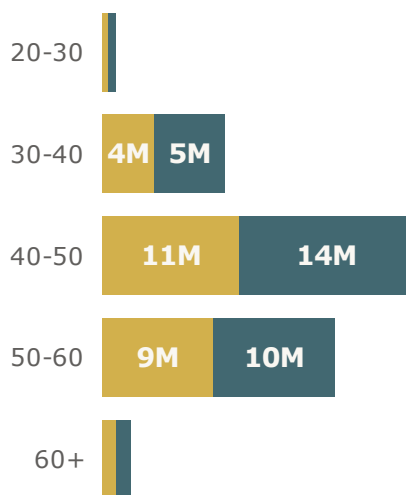
Platin...

Revenue By Week

Gender ● F ● M

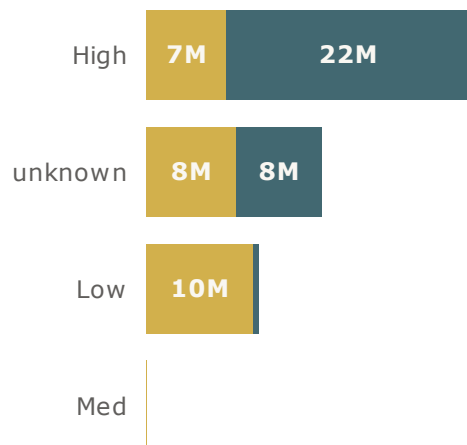


Revenue by Age

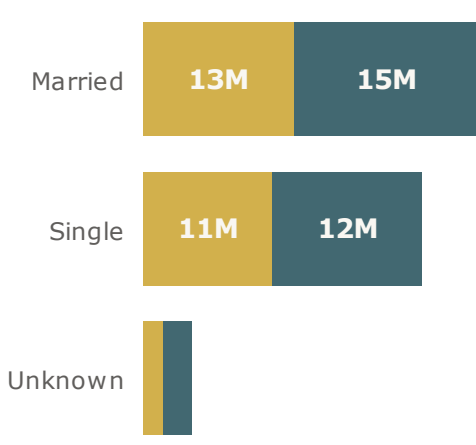


Customer_Job	Sum of Revenue	Sum of Income	Sum of Interest_Earned
Blue-collar	6904279	72262158	952,800.57
Businessman	17387832	186959919	2,539,390.31
Govt	8111701	88773989	1,160,016.37
Retirees	4535184	48675030	630,359.24
Selfemployeed	8261758	75313288	1,119,741.81
White-collar	10114656	103930055	1,441,073.93
Total	55315410	575914439	7,843,382.23

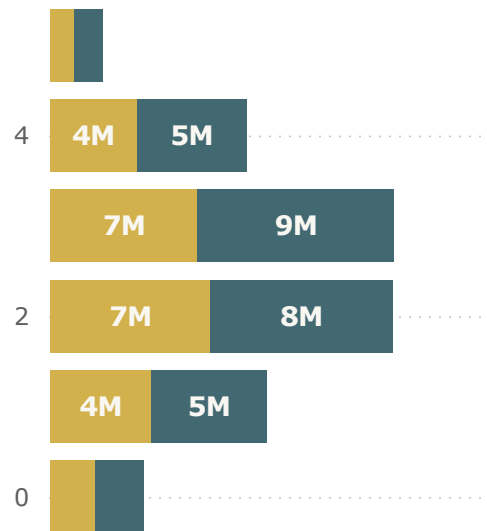
Revenue by Income



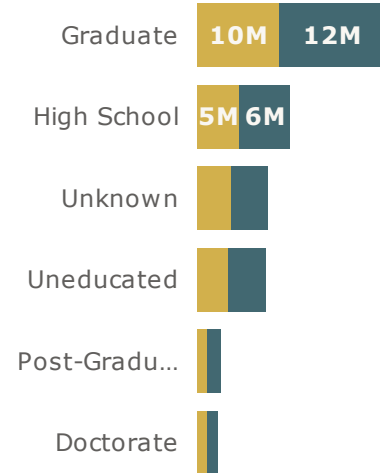
Revenue by Dependent



Revenue by Dependent



Revenue by Education



Top 5 State

