

Credit Card Transaction Report

Revenue

55M

Total Interest

7.8M

Amount

45M

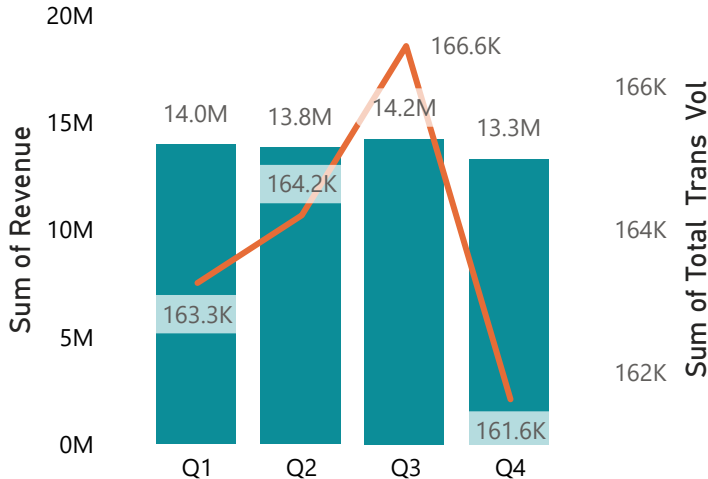
Count

656K

Card_Category	Sum of Revenue	Sum of Total_Trans_Amt	Sum of Interest_Earned
Blue	46139398	36957875	6495887.7
Gold	2454072	2024078	373784.2
Platinum	1135608	953314	161629.1
Silver	5586332	4586746	812081.3
Total	55315410	44522013	7843382.2

QTR Revenue and total transaction count

Sum of Revenue Sum of Total_Trans_Vol



Week_Start_Date

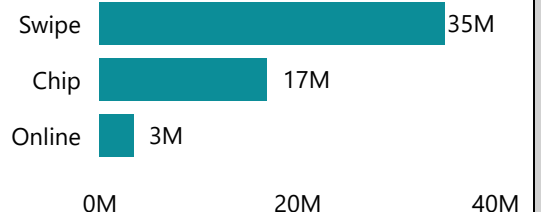
All

F M

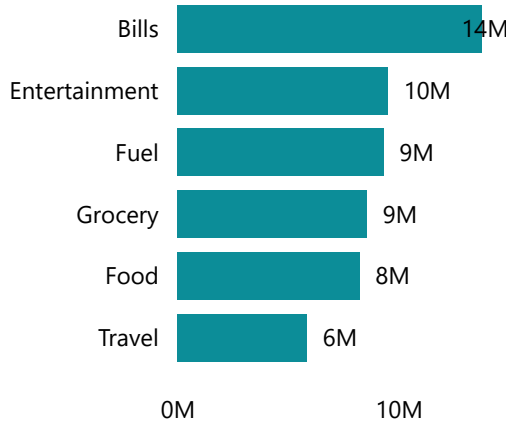
Silver Blue Gold Platinum

Med Low High

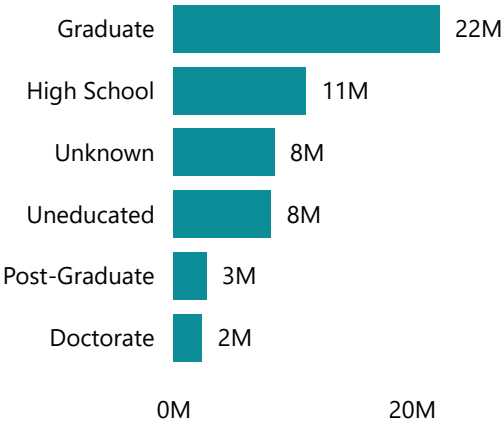
Revenue by Use Chip



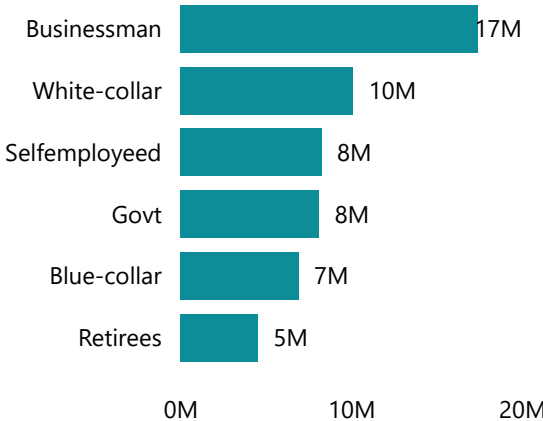
Revenue by Expenditure Type



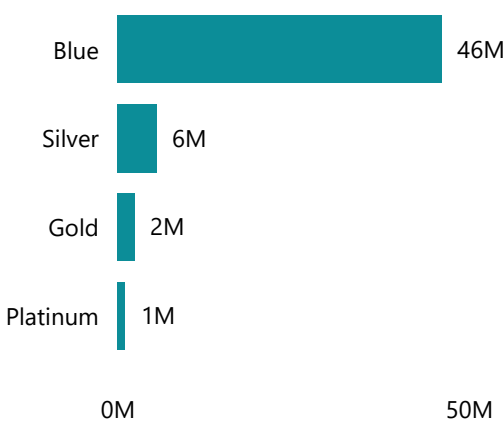
Revenue by Education



Revenue by Job



Revenue by Card Category



Credit Card Transaction Report

Revenue

55M

Total Interest

8M

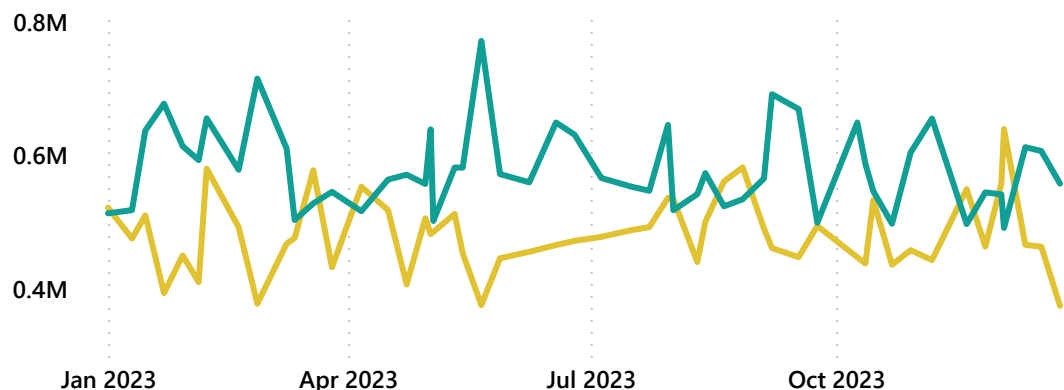
Income

576M

CSS

3.19

Revenue by Week



Q2

Q3

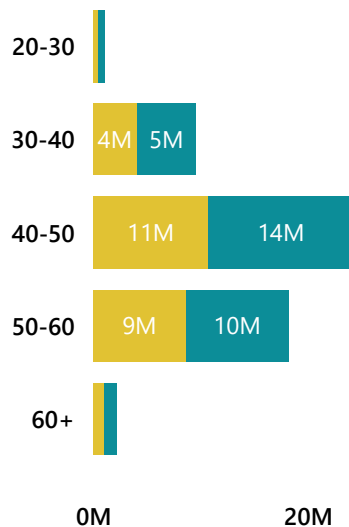
Q1

Q4

Week_Start_Date

All

Revenue by Age Group



Silver

Blue

Gold

Platinum

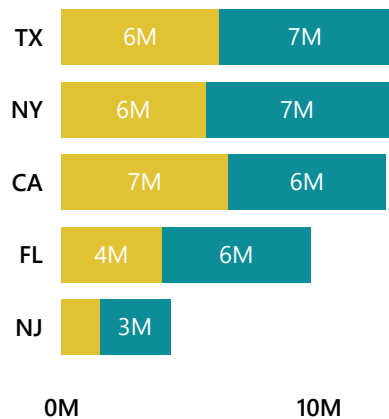
Swipe

Online

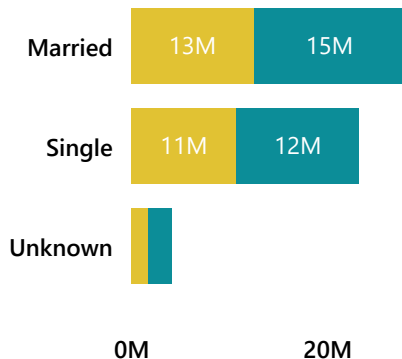
Chip

Customer_Job	Sum of Revenue	Sum of Interest_Earned	S
Businessman	17387832	2539390.3	
White-collar	10114656	1441073.9	
Selfemployed	8261758	1119741.8	
Govt	8111701	1160016.4	
Total	55315410	7843382.2	

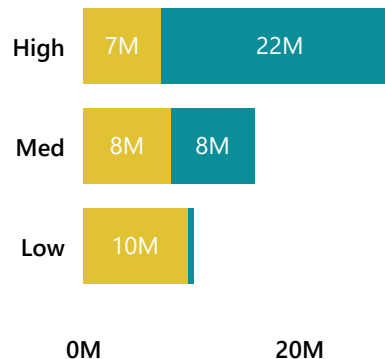
Top 5 States



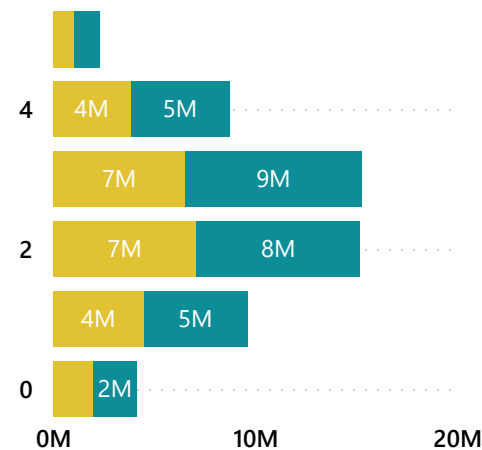
Revenue by Marital Status



Revenue by Income Group



Revenue by Dependent



Revenue by Education

