

Credit Card Transaction Report

Q4

Q3

Q2

Q1

Week_Start_Date

All

Revenue

55M

Total interest

44.5M

Amount

8M

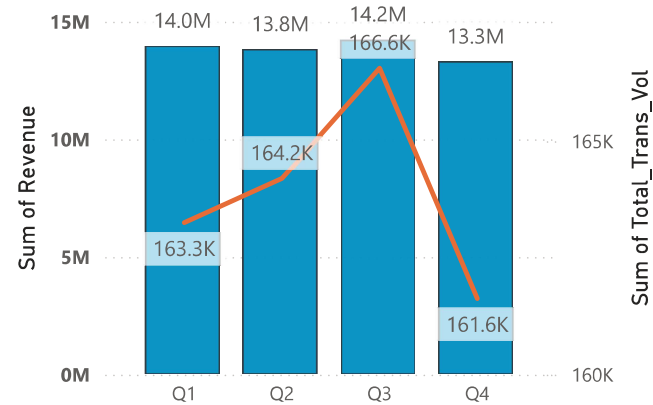
Count

656K

Card_Category	Sum of Revenue	Sum of Interest_Earned	Sum of Total_Trans_Amt
Blue	46139398	6495888	36957875
Silver	5586332	812081	4586746
Gold	2454072	373784	2024078
Platinum	1135608	161629	953314
Total	55315410	7843382	44522013

QTR Revenue and Total Trans Count

legend ● Sum of Revenue ● Sum of Total_Trans_Vol



F

M

Silver

Blue

Gold

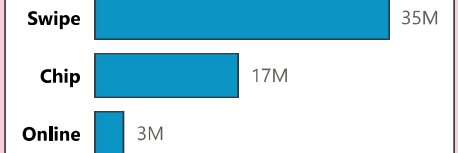
Platinum

Med

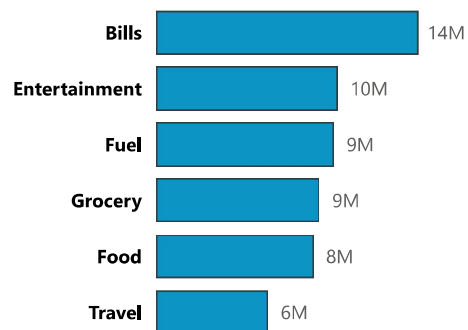
Low

High

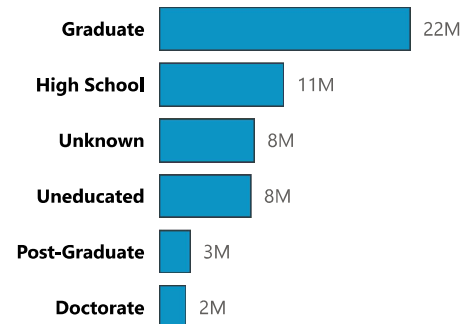
Revenue by Use Chip



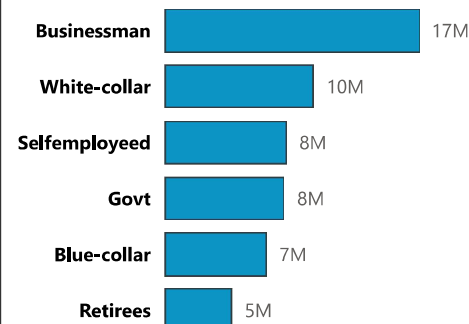
Revenue by Exp Type



Revenue by Education level



Revenue by Customer job



Revenue by Card Category

