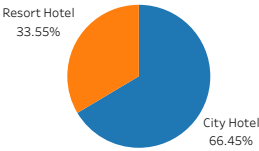
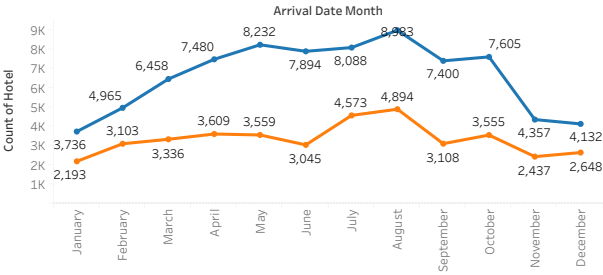


HOTEL BOOKING EXPLORATORY DATA ANALYSIS

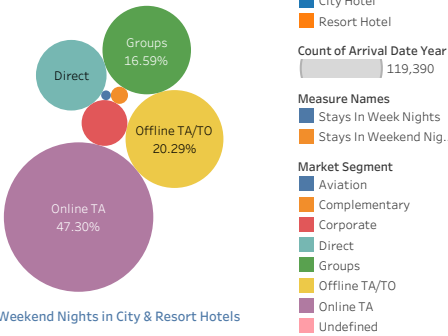
Total Bookings in Resort and City Hotel



Bookings of City & Resort Hotel According to Month

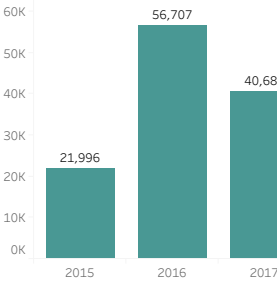


Bookings According to Market Segments

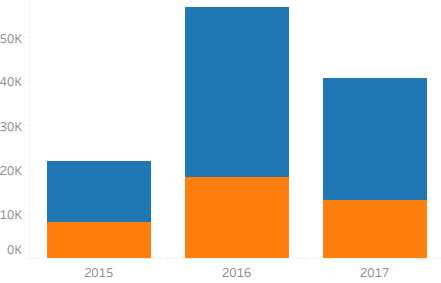


- Hotel**
- City Hotel
 - Resort Hotel
- Count of Arrival Date Year**
- 119,390
- Measure Names**
- Stays In Week Nights
 - Stays In Weekend Nig..
- Market Segment**
- Aviation
 - Complementary
 - Corporate
 - Direct
 - Groups
 - Offline TA/TO
 - Online TA
 - Undefined

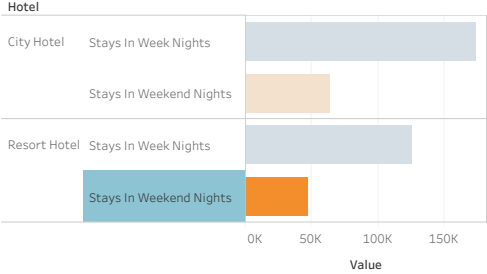
Total Bookings In consecutive Years



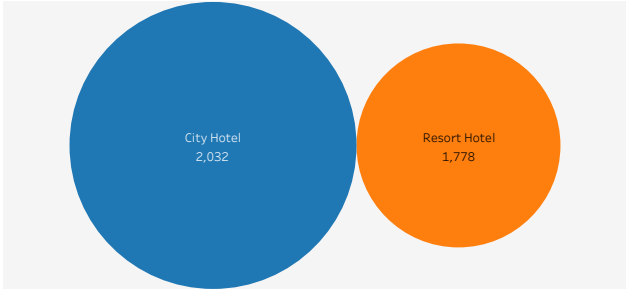
Total Bookings of Resort & City Hotel In consecutive Years



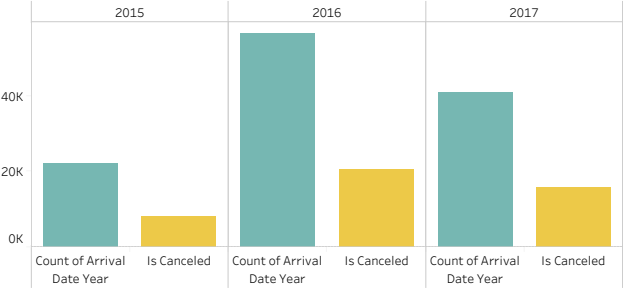
Stays in Week Nights & Weekend Nights in City & Resort Hotels



Repeated Guest in City & Resort Hotels



Cancellations of Hotels per Year With Number Of Bookings



Guests Visiting From Different Countries

