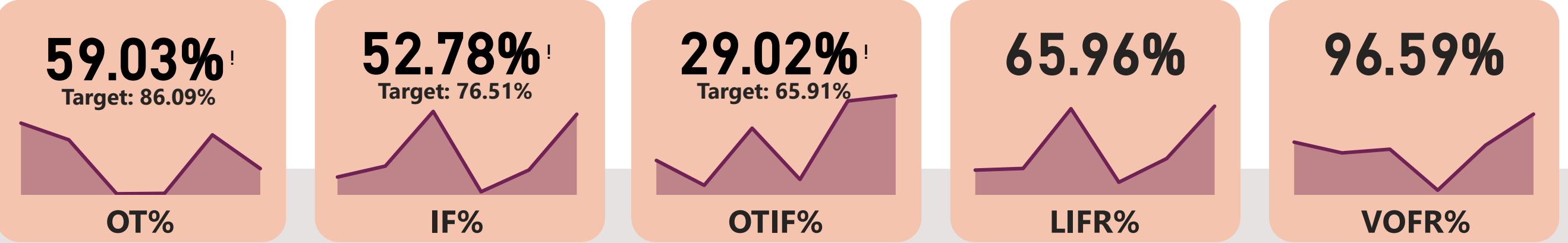
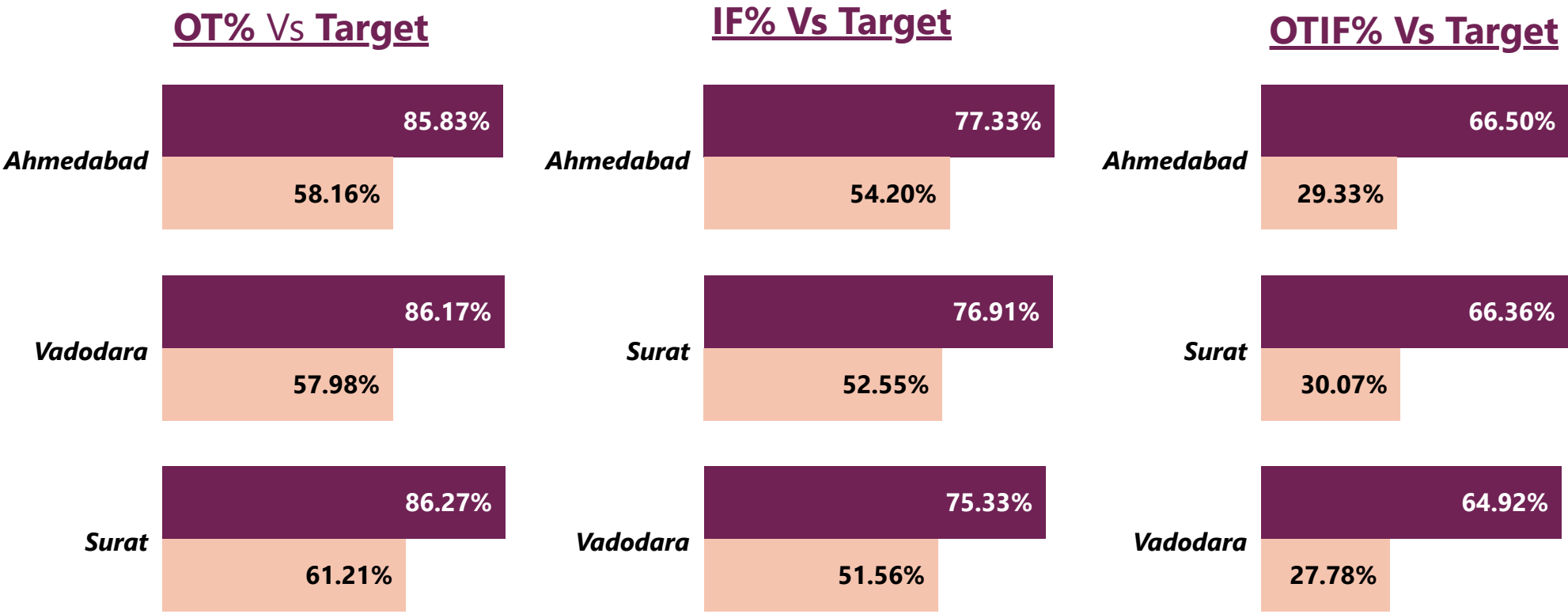




AtliQ Mart - Supply Chain Analysis



SPILIT BY CITIES



customer name

All

product_name

All

city

All

category

All

week_no

All

Month

All

Product Insights

product_name	Sum of order_qty	LIFR%	LIFR% by Month	VOFR	VOFR by Month	Avg_Delay
AM Curd 100	1105K	66.73%		96.62%		1.72
AM Ghee 100	186K	65.75%		96.59%		1.72
AM Butter 100	943K	66.66%		96.59%		1.71
AM Biscuits 250	563K	65.16%		96.58%		1.71
AM Milk 250	1279K	65.91%		96.61%		1.71
AM Butter 250	933K	63.52%		96.36%		1.70
AM Curd 50	1119K	65.55%		96.62%		1.70
AM Milk 100	1276K	65.55%		96.54%		1.69
AM Biscuits 500	558K	66.10%		96.49%		1.69
AM Tea 500	397K	66.14%		96.52%		1.68
AM Butter 500	983K	65.19%		96.46%		1.68
AM Curd 250	1099K	67.05%		96.72%		1.68
AM Biscuits 750	557K	68.05%		96.85%		1.68
AM Tea 250	392K	65.16%		96.52%		1.67
AM Ghee 150	194K	66.72%		96.69%		1.67
AM Tea 100	395K	65.32%		96.59%		1.66
AM Milk 500	1254K	67.51%		96.71%		1.66
AM Ghee 250	191K	65.25%		96.53%		1.66
Total	13427K	65.96%		96.59%		1.69

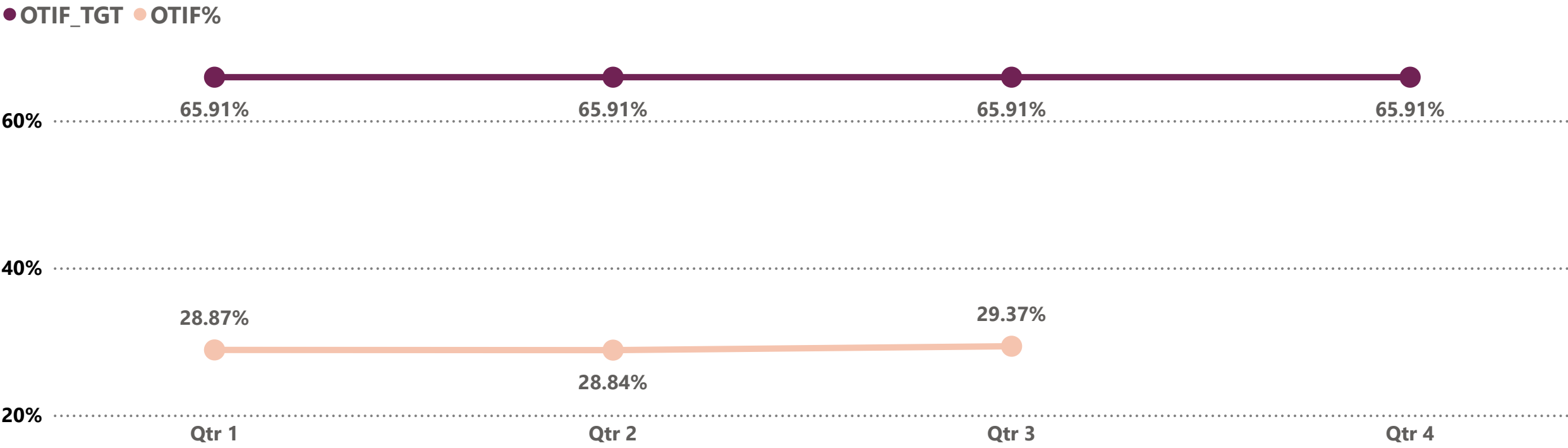
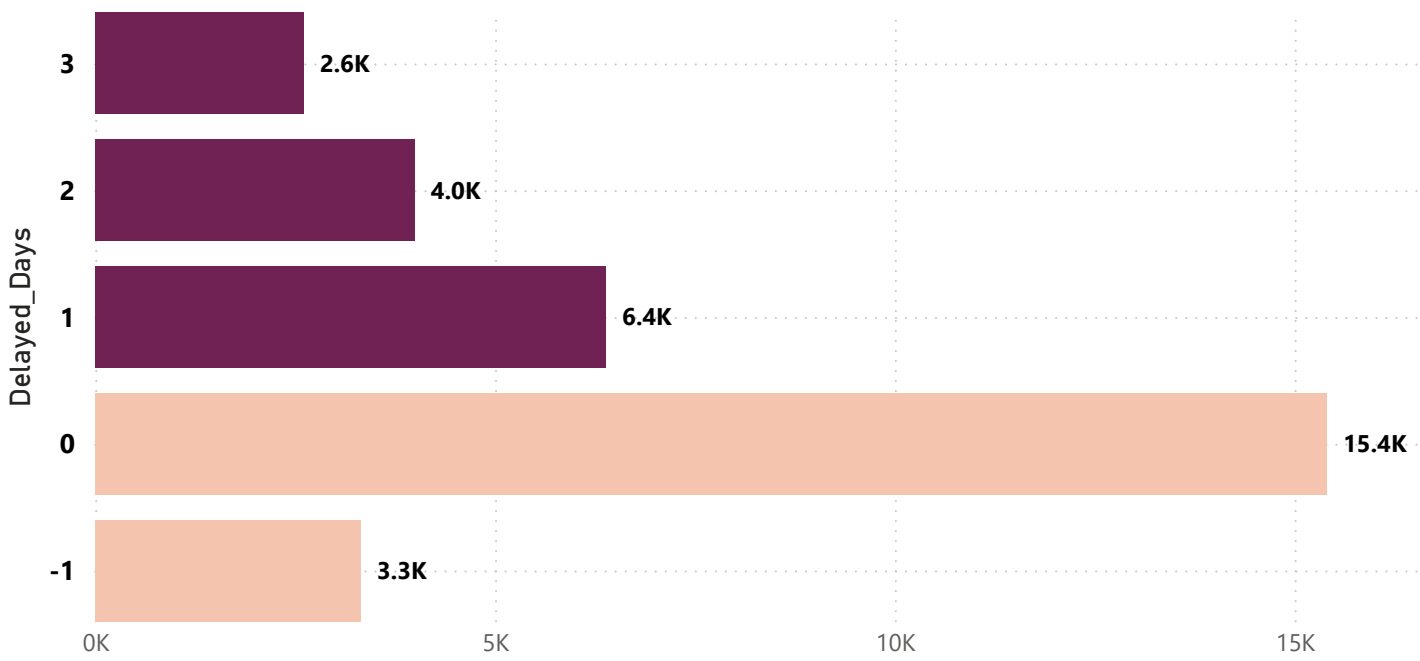
Customer Insights

customer_name	OT%	IF%	OTIF%	LIFR%	VOFR	total_orders	Avg_Delay
Coolblue	29.13%	44.73%	13.75%	51.53%	95.08%	2437	1.83
Lotus Mart	28.11%	53.35%	16.34%	60.08%	96.01%	3550	1.82
Acclaimed Stores	29.43%	52.36%	15.47%	58.93%	95.85%	3510	1.81
Viveks Stores	70.61%	60.07%	39.44%	75.06%	97.57%	1633	1.57
Expression Stores	69.92%	60.83%	38.39%	75.28%	97.54%	1662	1.56
Info Stores	70.94%	41.16%	25.52%	53.05%	95.24%	1669	1.55
Logic Stores	70.82%	60.14%	38.78%	74.39%	97.45%	1676	1.52
Rel Fresh	72.32%	58.69%	38.18%	74.54%	97.43%	2457	1.52
Vijay Stores	72.45%	44.98%	28.28%	59.23%	95.87%	2468	1.50
Atlas Stores	71.81%	59.78%	39.55%	75.48%	97.58%	1646	1.49
Expert Mart	72.54%	59.81%	39.11%	75.48%	97.44%	1657	1.48
Sorefoz Mart	72.67%	39.19%	25.89%	53.40%	95.33%	1661	1.48
Elite Mart	72.45%	37.94%	24.37%	52.74%	95.29%	1637	1.47
Chiptec Stores	71.62%	60.35%	38.73%	75.61%	97.58%	1642	1.46
Propel Mart	73.64%	59.74%	40.92%	75.62%	97.70%	2424	1.45
Total	59.03%	52.78%	29.02%	65.96%	96.59%	31729	1.69

On an average, Orders getting delayed 1.69 days to be delivered from the agreed delivery date

13K Orders has been delivered late from the agreed delivery date.

total orders by Delayed_Days



OTIF%

OT%

IF%

LIFR%

VOFR