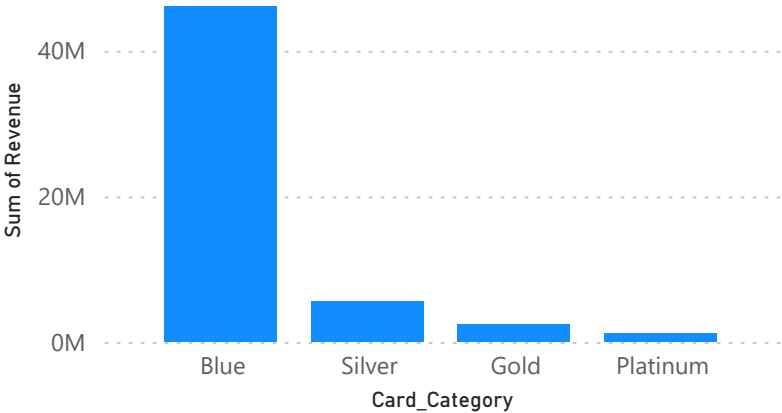


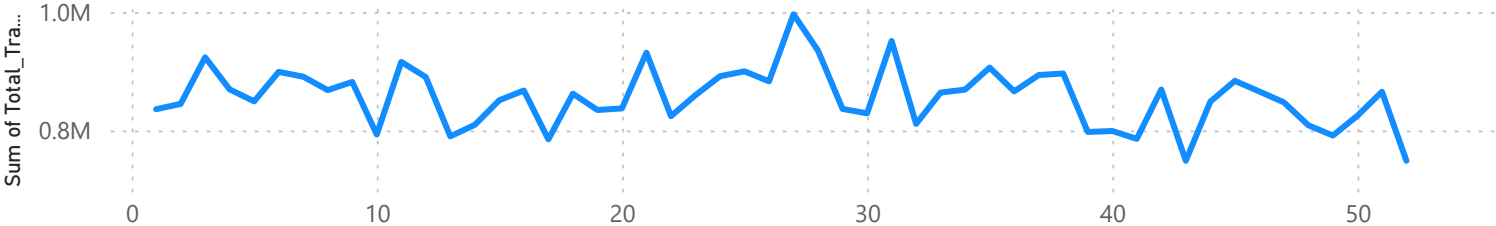


Sum of Revenue by Card_Category



week_num2	Previous_week_Revenue	Current_week_Revenue	wow_revenue
52	10,70,439.10	9,33,134.43	-0.13
51	10,26,549.11	10,70,439.10	0.04
50	9,80,152.37	10,26,549.11	0.05
49	10,08,776.60	9,80,152.37	-0.03
48	10,47,120.33	10,08,776.60	-0.04
47	10,78,915.24	10,47,120.33	-0.03
46	10,94,926.59	10,78,915.24	-0.01
45	10,63,063.37	10,94,926.59	0.03
44	9,34,631.07	10,63,063.37	0.14
43	10,80,205.07	9,34,631.07	-0.13
42	9,82,974.09	10,80,205.07	0.10

Sum of Total_Trans_Amt by week_num2



Delinquent_Acc	Blue-collar	Businessman	Govt	Retirees	Selfemployeed	White-collar	Total
0	14.76%	17.81%	13.97%	9.15%	23.82%	14.41%	93.93%
1	0.86%	1.00%	1.12%	0.60%	1.65%	0.84%	6.07%
Total	15.62%	18.81%	15.09%	9.75%	25.47%	15.26%	100.00%

Activation_30_Days	%GT Count of Activation_30_Days
0	42.53%
1	57.47%
Total	100.00%

Credit Card Transaction Report



Week_Start_Date

All

Revenue

55M

Total Interest

8M

Amount

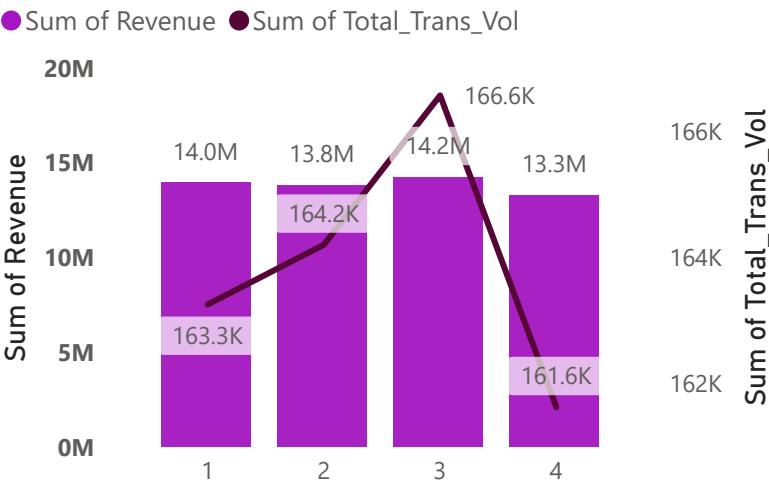
45M

Count

656K

Card_Category	Sum of Revenue	Sum of Total_Trans_Amt	Sum of Interest_Earned
Platinum	1135608	953314	161629
Gold	2454072	2024078	373784
Silver	5586332	4586746	812081
Blue	46139398	36957875	6495888
Total	55315410	44522013	7843382

QTR Revenue And Total Count



Silver

Blue

Gold

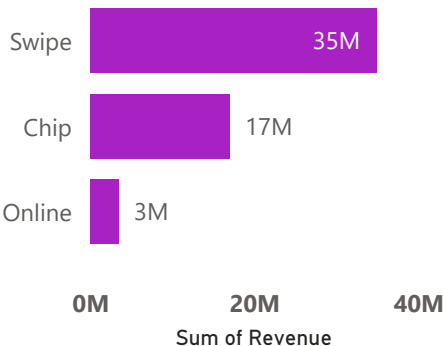
Platinum

Med

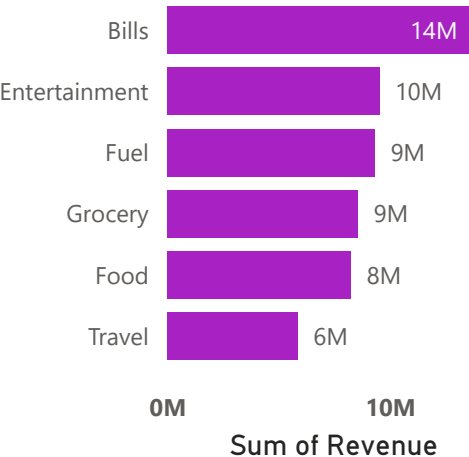
Low

High

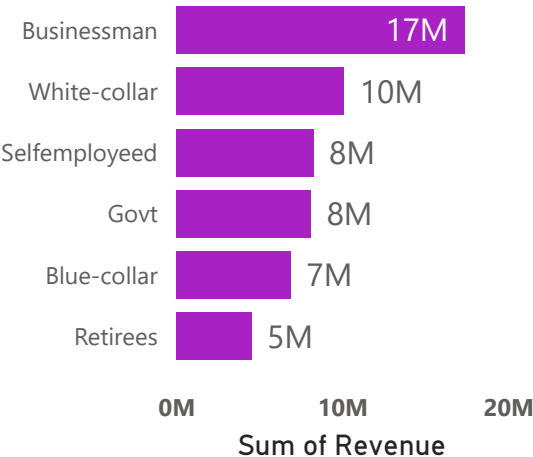
Revenue By Card Type



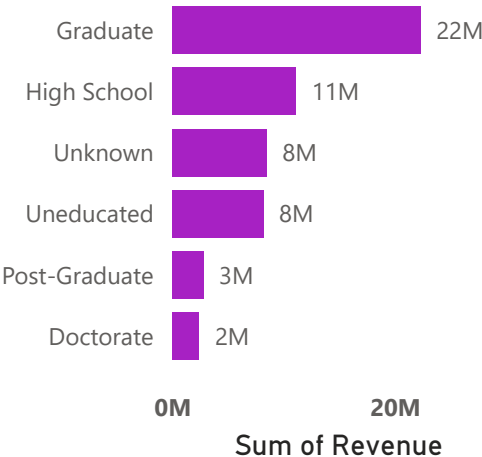
Revenue By Card Type



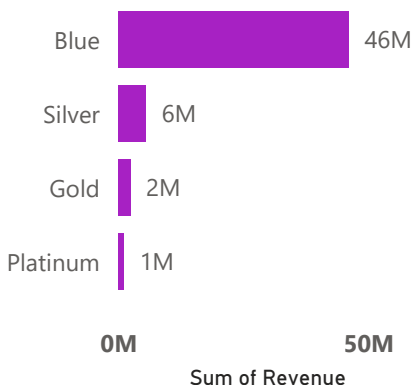
Revenue By Job Type



Revenue By Education Type



Revenue By Card Category



Credit Card Customer Report

Revenue

55M

Total Interest

8M

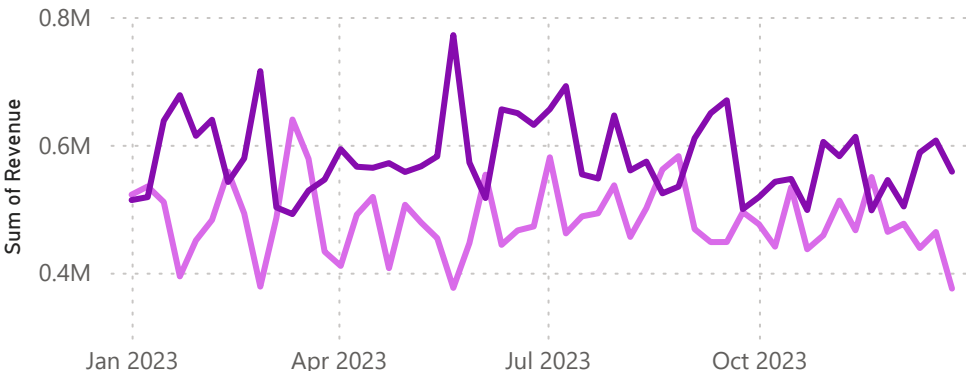
Income

576M

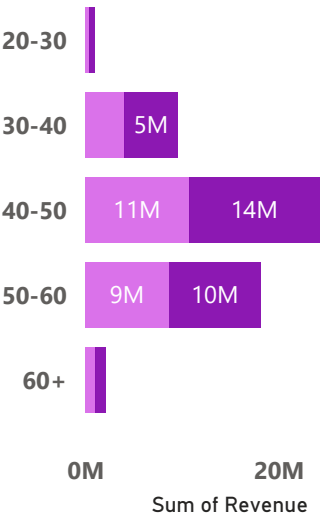
CSS

3.19

Revenue by Week



Revenue By Age Group



M

30M

F

25M

Week_Start_Date

All

Swipe

Online

Chip

Silver

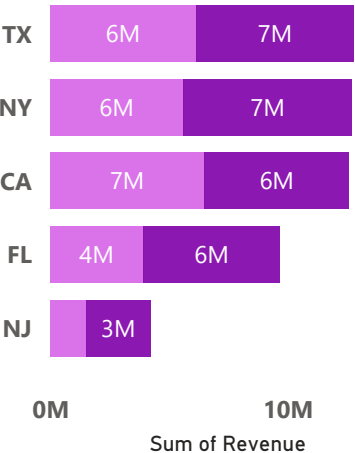
Blue

Gold

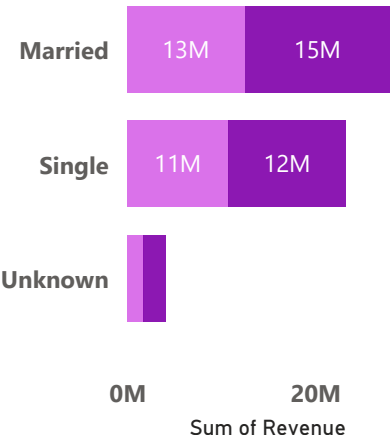
Platinum

Customer_Job	Sum of Revenue	Sum of Interest_Earned	Sum of Income
Blue-collar	6904279	952801	72262158
Businessman	17387832	2539390	186959919
Govt	8111701	1160016	88773989
Retirees	4535184	630359	48675030
Selfemployed	8261758	1119742	75313288
Total	55315410	7843382	575914439

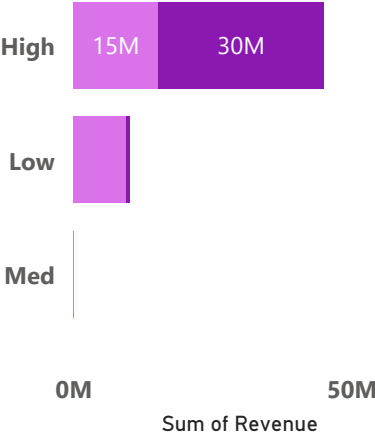
Top 5 States



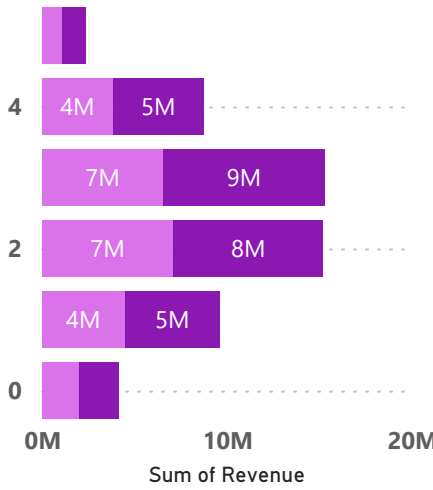
Revenue By Marital Status



Revenue By Income Group



Revenue By Dependent



Revenue By Education

