

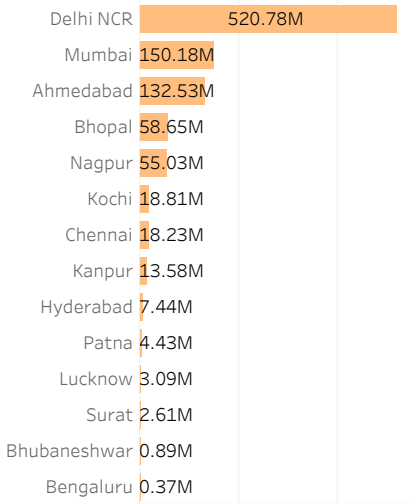
2017 2018 2019 2020

Jan	Feb	Mar	Apr	May	Jun	Jul	Aug	Sep	Oct	Nov	Dec
-----	-----	-----	-----	-----	-----	-----	-----	-----	-----	-----	-----

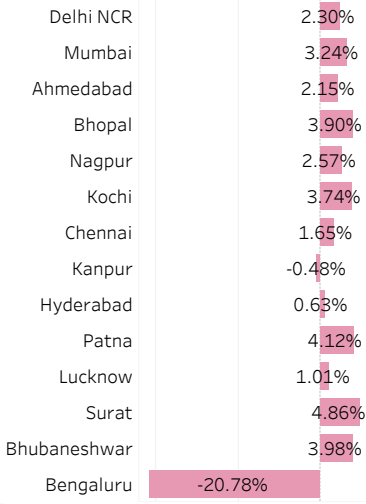
Total Revenue
₹987M

Profit
24.66M

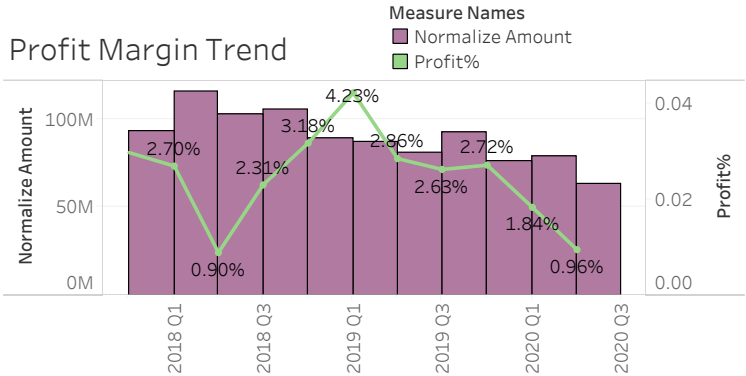
Revenue by Markets



Profit Margin by Markets



Profit Margin Trend



Customer Table

Custmer Name	Profit	Profit M..	Revenue
Acclaimed Stores	0.32M	1.51%	21.20M
All-Out	0.15M	2.55%	6.07M
Atlas Stores	0.30M	1.78%	16.67M
Control	0.83M	2.60%	31.77M
Electricalsara Stores	9.31M	2.25%	413.33M
Electricalsbea Stores	0.00M	0.82%	0.34M
Electricalslance Stor..	-0.04M	-2.01%	1.87M
Electricalslytical	1.69M	3.40%	49.64M
Electricalsocity	0.72M	4.14%	17.49M
Electricalsopedia St..	0.33M	3.21%	10.28M
Electricalsequipo Sto..	0.09M	6.59%	1.33M
Elite	0.21M	4.39%	4.84M
Epic Stores	0.33M	1.76%	18.75M
Excel Stores	0.68M	1.38%	49.12M
Expression	0.02M	3.51%	0.43M
Flawless Stores	0.31M	3.43%	9.16M
Forward Stores	0.56M	2.67%	21.03M

Pie Chart

