

Global Furniture Sales 2021-22

Sum of No. Items

8516

Avg of Revenue

2.60K

Count of Revenue

909

North East

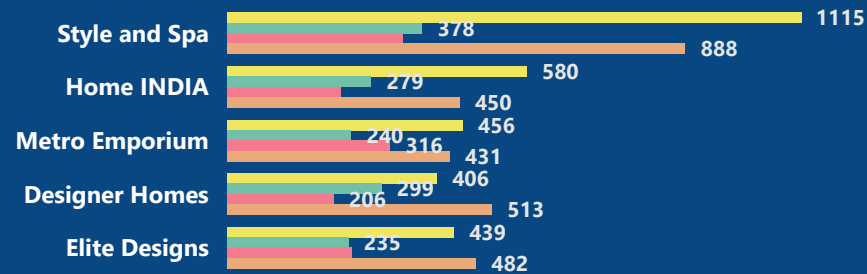
North West

South East

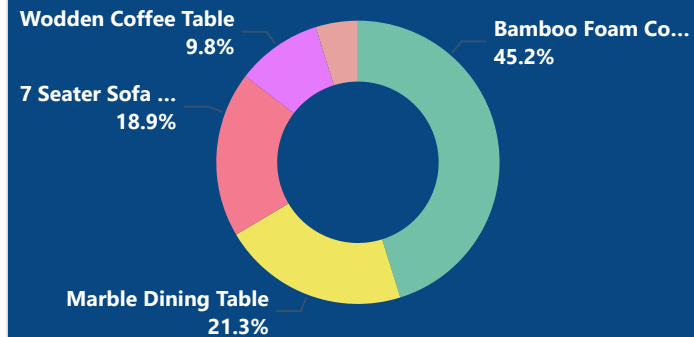
South West

Sum of No.Items by Customer and Region

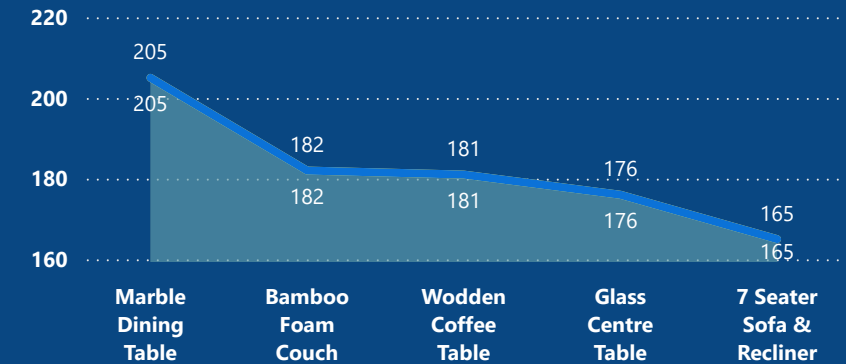
● North East ● North West ● South East ● South West



Avg of Revenue by Product

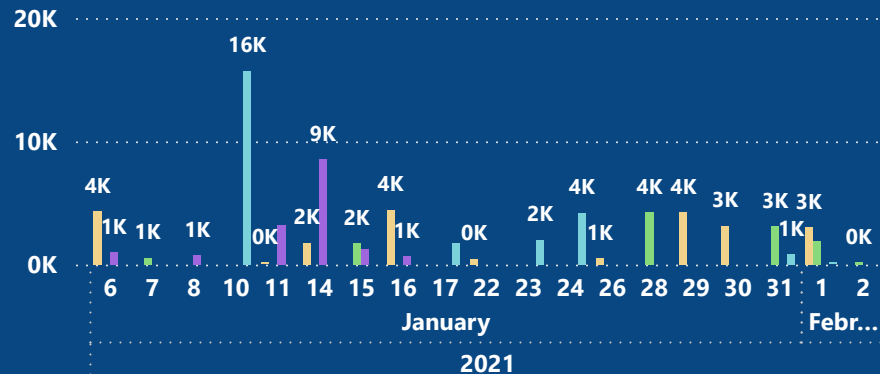


Count of Date and Region by Product




Sum of Revenue by Date, Day and Region

● North East ● North West ● South East ● South West



Sum of No.Items by Product and Region

● North East ● North West ● South East ● South West



Sum of Revenue and Count of Salesperson

2.36M

0.00

909.00