

Financial Analysis



Years of sales

All

Type of product

All

Total Revenue

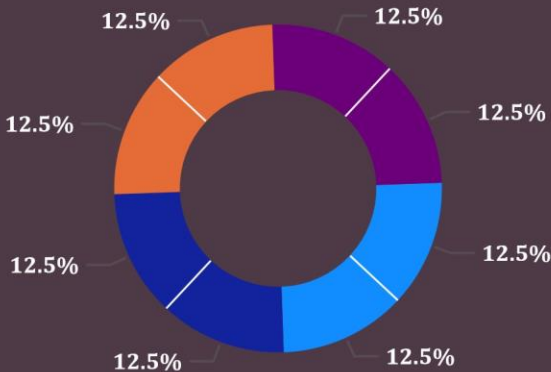
127.41M

Count of Sales months

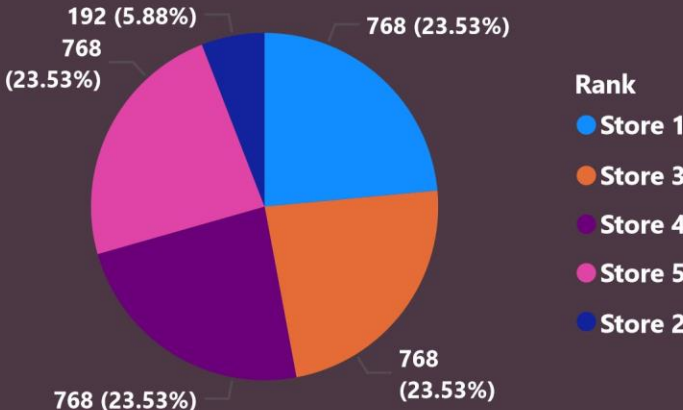


Rank Products

Products ● Assessories ● Laptops ● Smartphones ● Tablets



Quarter of Rank



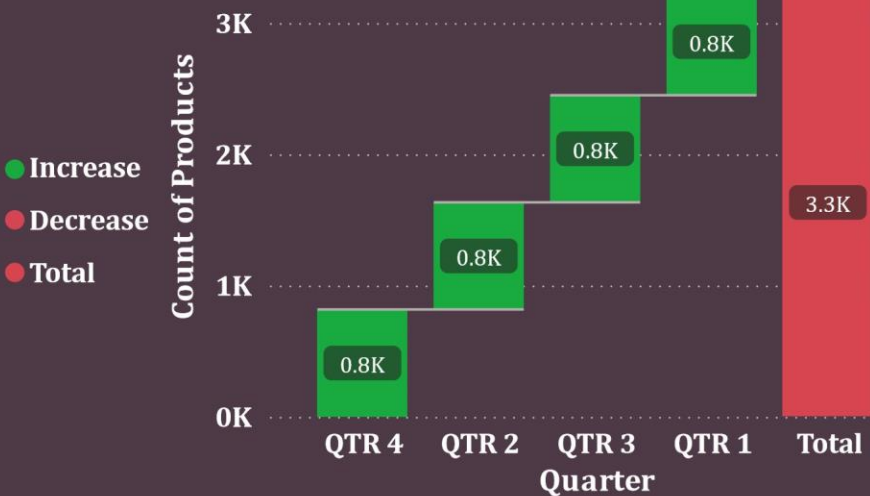
Rank

5

Rank products based on quarter


Rank Levels	Products	Count of Quarter
A1	Assessories	192
A1	Laptops	192
A1	Smartphones	192
A1	Tablets	192
B2	Assessories	192
Total		3264

Count of Products by Quarter



Month and Count of Products by Country

Country ● Hong Kong ● England



Region for products sale



» Quick measure