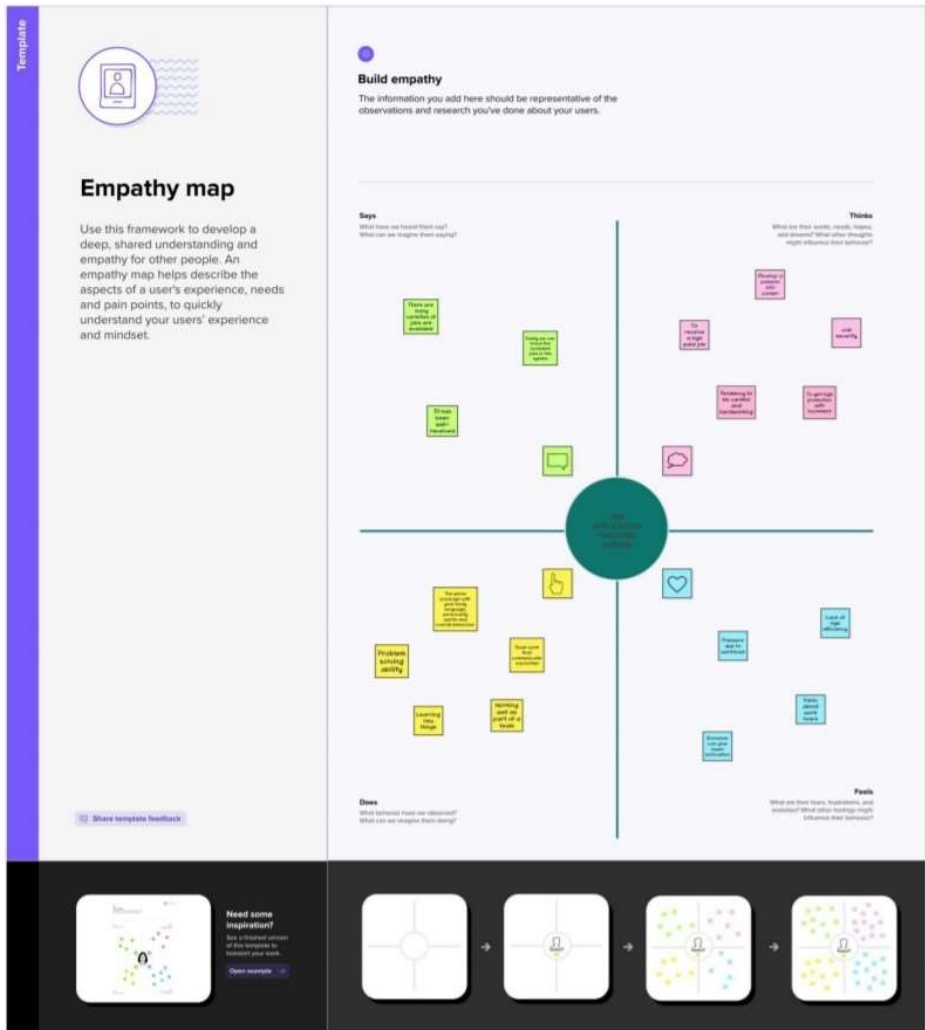


Ideation Phase

Empathize & Discover

Date	24 March 2023
Team ID	NM2023TMID18025
Project Name	Project – RECRUITING ASSISTANT FOR HR MANAGERS
Maximum Marks	5 Marks

Empathy Map (IMPLEMENTING CRM FOR RESULT TRACKING OF A CANDIDATE WITH INTERNAL MARKS)



Ideation Phase

Brainstorm & Idea Prioritization Template

Date	24 March 2023
Team ID	NM2023TMID18025
Project Name	PROJECT- RECRUITING ASSISTANT FOR HR MANAGERS
Maximum Marks	5 Marks


Brainstorm & Idea Prioritization Template:

Brainstorming provides a free and open environment that encourages everyone within a team to participate in the creative thinking process that leads to problem solving. Prioritizing volume over value, out-of-the-box ideas are welcome and built upon, and all participants are encouraged to collaborate, helping each other develop a rich amount of creative solutions.

Use this template in your own brainstorming sessions so your team can unleash their imagination and start shaping concepts even if you're not sitting in the same room.

Reference: <https://www.mural.co/templates/empathy-map-canvas>

Step-1: Team Gathering, Collaboration and Select the Problem Statement



Brainstorm & idea prioritization

Use this template in your own brainstorming sessions so your team can unleash their imagination and start shaping concepts even if you're not sitting in the same room.

10 minutes to prepare
1 hour to collaborate
2-8 people recommended

Share template feedback

Before you collaborate

A little bit of preparation goes a long way with this session. Here's what you need to do to get going.

10 minutes

- A** Team gathering
Define who should participate in the session and send an invite. Share relevant information or prework ahead.
- B** Set the goal
Think about the problem you'll be focusing on solving in the brainstorming session.
- C** Learn how to use the facilitation tools
Use the Facilitation Superpowers to run a happy and productive session.

Open article

1 Define your problem statement

What problem are you trying to solve? Frame your problem as a How Might We statement. This will be the focus of your brainstorm.

5 minutes

PROBLEM

What challenges are faced by the HR Manager while handling recruitment?

Key rules of brainstorming

To run a smooth and productive session

- Stay in topic.
- Encourage wild ideas.
- Defer judgment.
- Listen to others.
- Go for volume.
- If possible, be visual.



Need some inspiration?
See a featured version of this template to kickstart your work.

Open example

Step-2: Brainstorm, Idea Listing and Grouping

2

Brainstorm

Write down any ideas that come to mind that address your problem statement.

🕒 10 minutes

S.SINEKA



A.SHAJETA NAZ



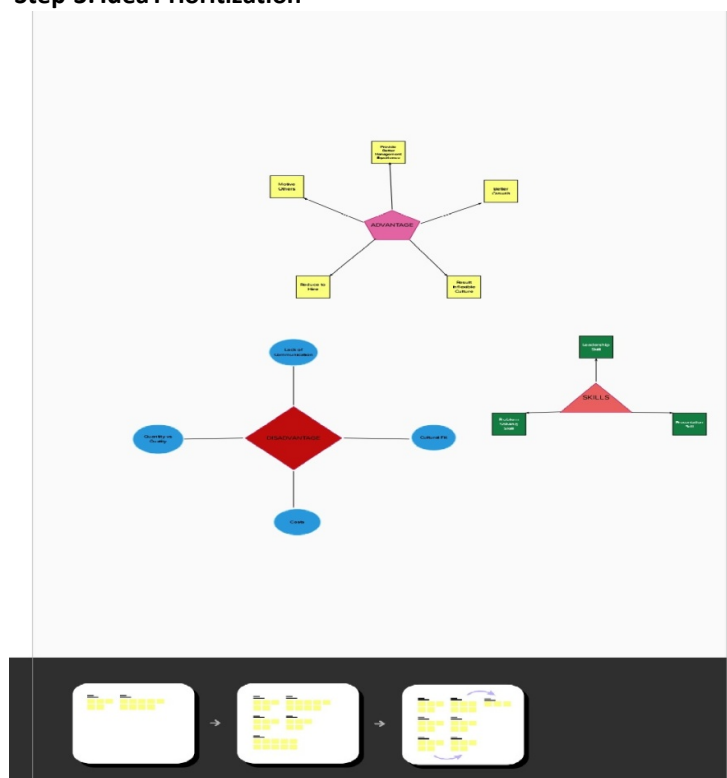
R.THARANI



A.RASIGA



Step-3: Idea Prioritization

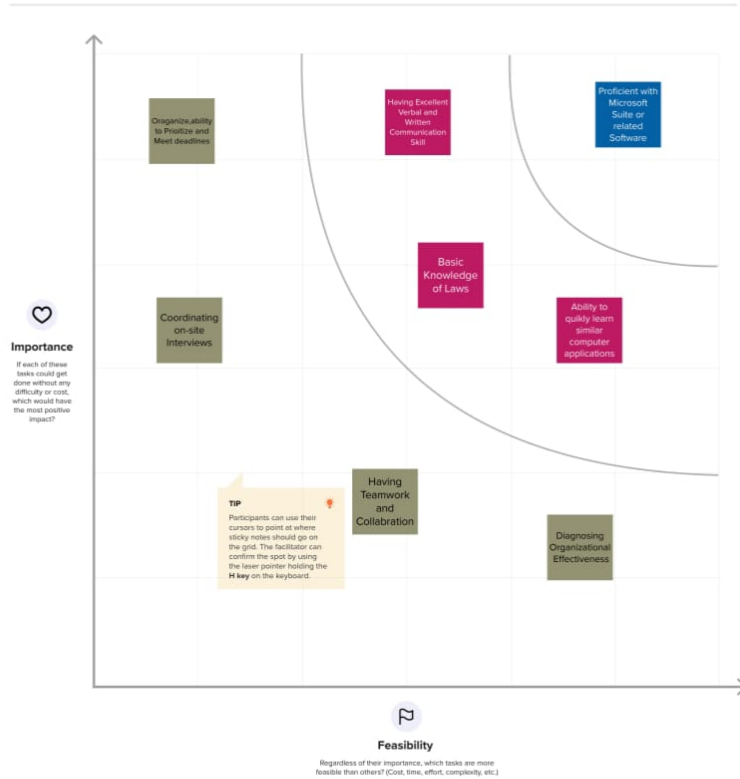


4

Prioritize

Your team should all be on the same page about what's important moving forward. Place your ideas on this grid to determine which ideas are important and which are feasible.

🕒 20 minutes



➔

After you collaborate

You can export the mural as an image or pdf to share with members of your company who might find it helpful.

Quick add-ons

- A Share the mural**
Share a view link to the mural with stakeholders to keep them in the loop about the outcomes of the session.
- B Export the mural**
Export a copy of the mural as a PNG or PDF to attach to emails, include in slides, or save in your drive.

Keep moving forward

- Strategy blueprint**
Define the components of a new idea or strategy.
[Open the template →](#)
- Customer experience journey map**
Understand customer needs, motivations, and obstacles for an experience.
[Open the template →](#)
- Strengths, weaknesses, opportunities & threats**
Identify strengths, weaknesses, opportunities, and threats (SWOT) to develop a plan.
[Open the template →](#)

[Share template feedback](#)

