

## Sales Revenue Generation

### Total SUM

**\$18.25M**

Sum of Unit Price

### Average Unit Price

**\$9.12M**

Unit Price Sum

### Sales Delivery Year

Year



2018

2019

2020

2021

### City Name

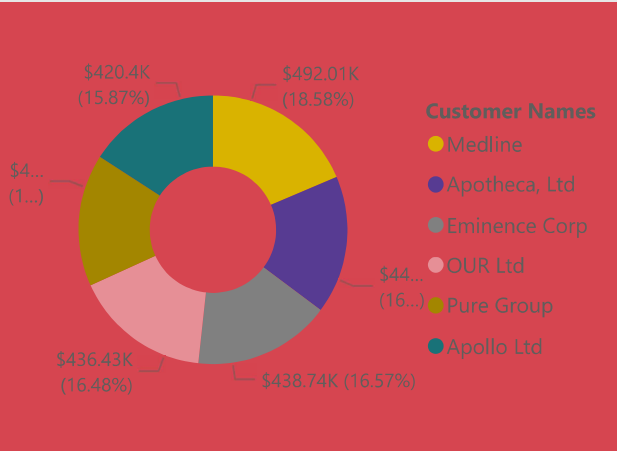


### Delivery Days

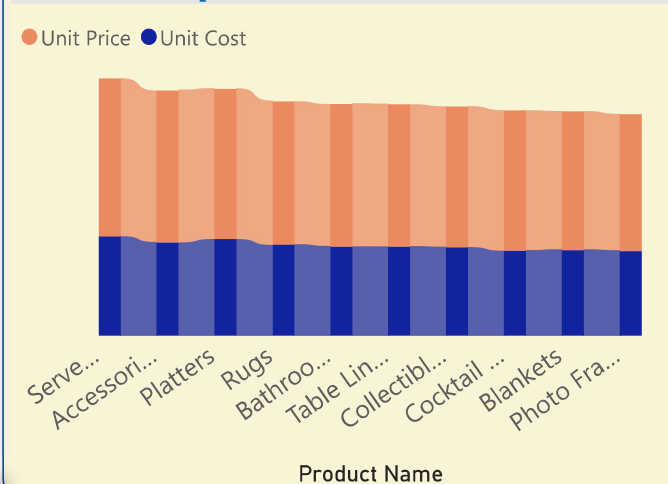
**20.67**

Average of Delivery Days

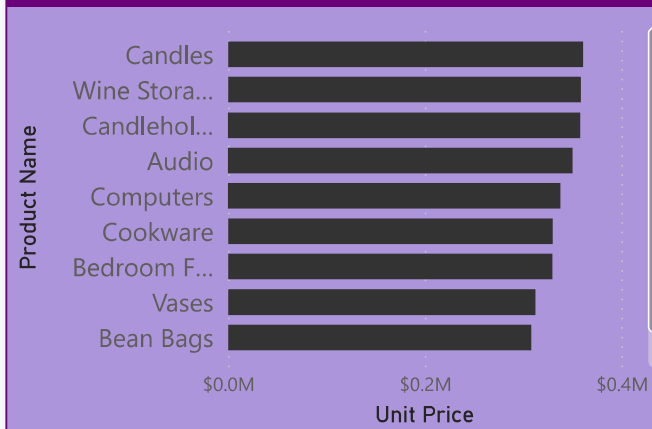
## Top 5 Customer Names



## Top 10 Product Names



## Least 10 Product Names



### Region

Midwest

Northeast

South

West

## Least 5 Customer Name

