



Empathy map

Use this framework to develop a deep, shared understanding and empathy for other people. An empathy map helps describe the aspects of a user's experience, needs and pain points, to quickly understand your users' experience and mindset.

[Share template feedback](#)

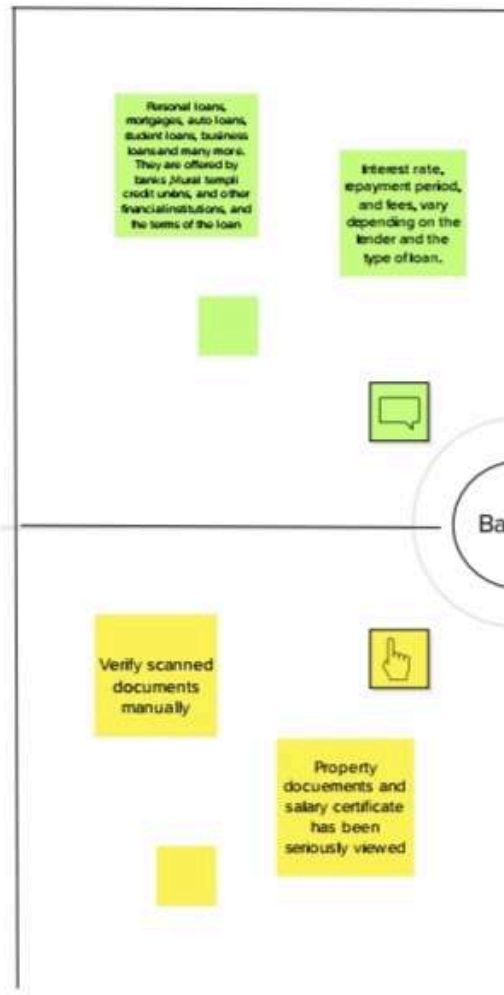


Build empathy

The information you add here should be representative of the observations and research you've done about your users.

Says

What have we heard them say?
What can we imagine them saying?



Does


What behavior have we observed?
What can we imagine them doing?



Need some inspiration?

See a finished version of this template to kickstart your work.

[Open example](#)



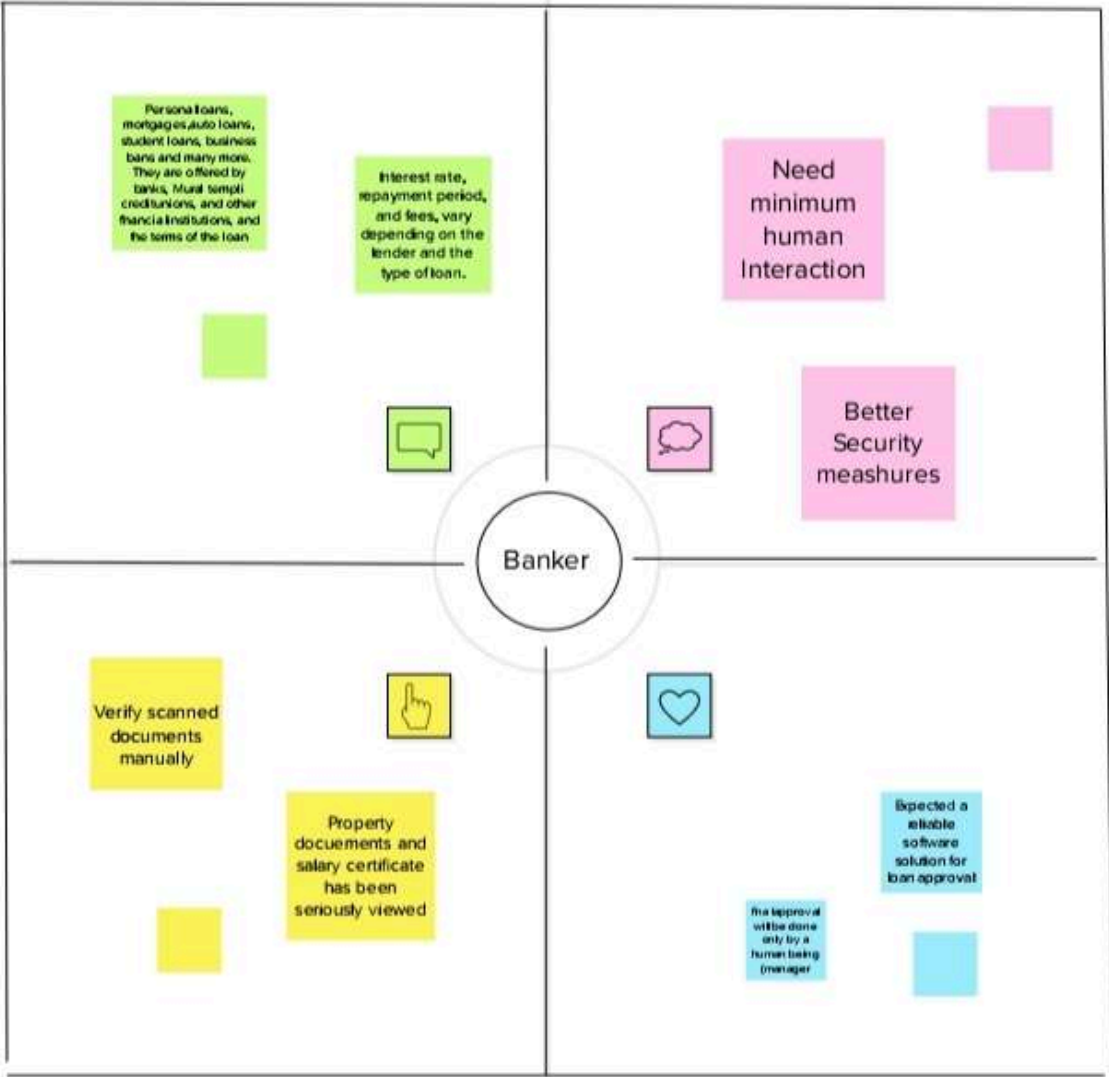


Build empathy

The information you add here should be representative of the observations and research you've done about your users.

Says

What have we heard them say?
What can we imagine them saying?



Does

What behavior have we observed?
What can we imagine them doing?

Feels

What are their fears, frustrations, and anxieties? What other feelings might influence their behavior?





Brainstorm & idea prioritization

Use this template in your own brainstorming sessions so your team can unleash their imagination and start shaping concepts even if you're not sitting in the same room.

- 🕒 10 minutes to prepare
- 🕒 1 hour to collaborate
- 👤 2-8 people recommended

💬 Share template feedback



Before you collaborate

A little bit of preparation goes a long way with this session. Here's what you need to do to get going.

🕒 10 minutes

- Team gathering**
Define who should participate in the session and send an invite. Share relevant information or pre-work ahead.
- Set the goal**
Think about the problem you'll be focusing on solving in the brainstorming session.
- Learn how to use the facilitation tools**
Use the IFacilitation Superpowers to run a happy and productive session.

[Open article](#) →



Need some inspiration?

See finished version of this template to get started your work.

[Open example](#) →

1

Define your problem statement

What problem are you trying to solve? Frame your problem as a How Might We statement. This will be the focus of your brainstorm.

🕒 5 minutes

PROBLEM

Reducing personal loan approval using machine learning analysis a borrower's financial data and credit history to determine the likelihood of loan approval. This can help financial institutions to make more informed decisions about which loan applications to approve and which to deny.



Key rules of brainstorming

To run a smooth and productive session



Stay in topic.



Encourage wild ideas.



Defer judgment.



Listen to others.



Go for volume.



If possible, be visual.

2

Brainstorm

Write down any ideas that come to mind that address your problem statement.

🕒 10 minutes

Person 1

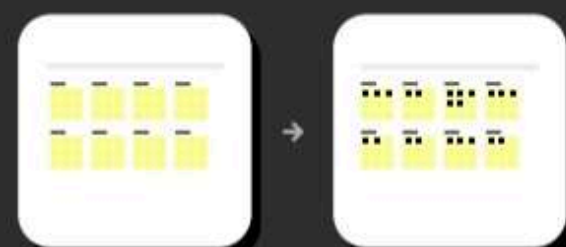
Build a credit score for a borrower to help them get a loan.	Use a machine learning model to predict loan approval.	

Person 2

Use a machine learning model to predict loan approval.	Use a machine learning model to predict loan approval.	

Person 5

Person 6



Brainstorm

Write down any ideas that come to mind that address your problem statement.

⌚ 10 minutes

TIP

You can select a sticky note and hit the pencil (switch to sketch) icon to start drawing!

Person 1

Guest friendly library referrals	I want appraisals from friends who help me to see and reach out to people better	

Person 2

Security Pin/Password for smartphone or laptop	Do I have known colleagues from high school attending to and benefit for me	

Person 3

Learn a new skill from books recommended by friends (e.g. online courses or %)	Present my idea for a new product for a company or entrepreneurial business	

Person 4

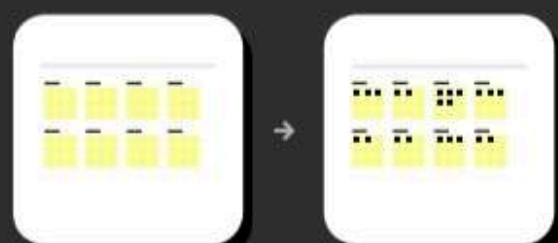
The future we believe in may be an idea that will change the way we live today	Strong Can meet a challenge and be a strong person without making a mistake	

Person 5

Person 6

Person 7

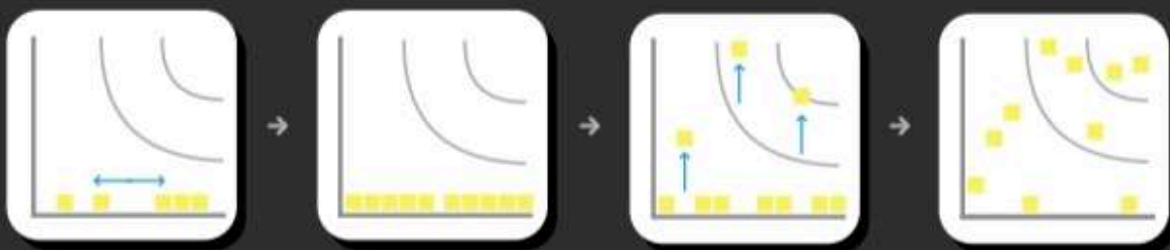
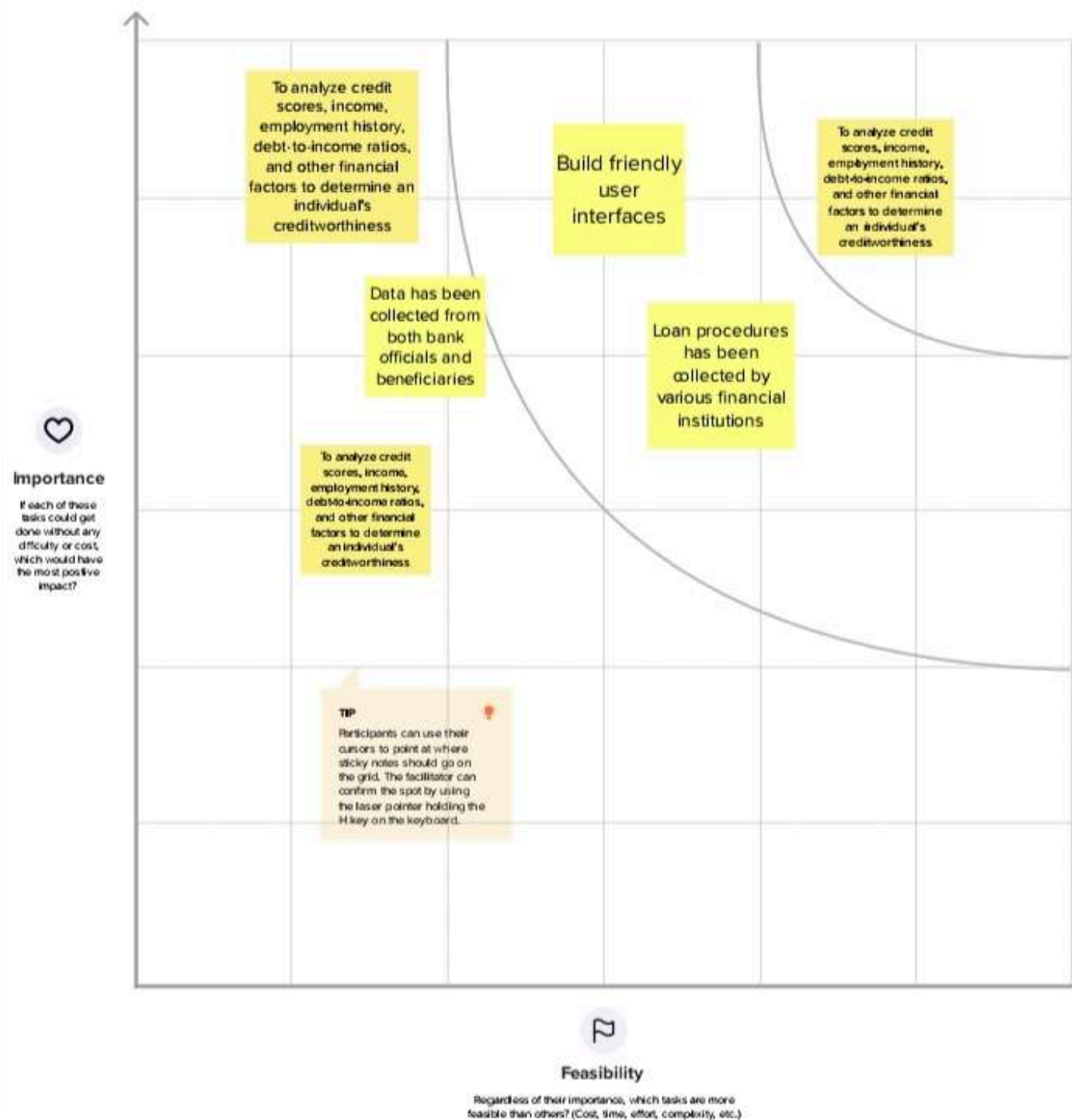
Person 8



Prioritize

Your team should all be on the same page about what's important moving forward. Place your ideas on this grid to determine which ideas are important and which are feasible.

🕒 20 minutes



Financial analysis of banks

Top Banks According Rank And Assets

Bank	Total Assets Us B	Rank
Agricultural Bank of China	3,233,233	1
Bank of America	2,281,281	2
Bank of China	2,989,989	3
BNP Paribas	2,342,348	4
China Construction Bank C.	3,397,397	5
China Development Bank	2,202,202	6
HSBC Holdings	2,522,522	7
Industrial & Commercial B.	4,006,006	8
JPMorgan Chase & Co	2,534,534	9
Mitsubishi UFJ Financial G..	2,774,774	10

Country With Total Asset Using Funnel Chart In Increasing Order

Country	Total Assets Us B
China	27,459
USA	12,868
Japan	11,122
France	8,725
UK	7,112

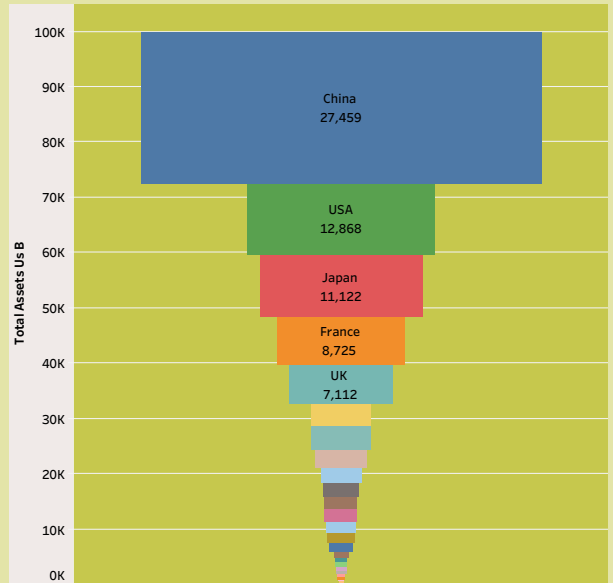
Top banks according to country based on total assets

Bank	Total Assets Us B
Citigroup Inc	2,281,281
BNP Paribas	2,342,348
Postal Savings Bank of China	2,989,989
Barclays PLC	2,522,522
JPMorgan Chase & Co	2,534,534
Groupe BPCE	2,774,774
Agricultural Bank of China	3,233,233
Sumitomo Mitsui Financial Group	3,397,397
Mitsubishi UFJ Financial Group	3,597,397
Bank of China	4,006,006
Industrial & Commercial Bank of China	4,006,006
Credit Agricole Group	4,006,006
China Development Bank	4,006,006
Bank of Communications	4,006,006
China Construction Bank Corp	4,006,006
Mizuho Financial Group	4,006,006
Bank of America	4,006,006
Japan Post Bank	4,006,006
Deutsche Bank	4,006,006
HSBC Holdings	4,006,006
Banco Santander	4,006,006
Societe Generale	4,006,006
Royal Bank of Canada	4,006,006
Wells Fargo	4,006,006

Bank	Total Assets US \$
Agricultural Bank of China	3,233,233
Bank of America	2,281,281
Bank of China	2,989,989
BNP Paribas	2,348,348
China Construction Bank Co.	3,397,397
China Development Bank	2,202,202
HSBC Holdings	2,522,522
Industrial & Commercial B.	4,006,006
JPMorgan Chase & Co	2,534,534
Mitsubishi UFJ Financial G.	2,774,774

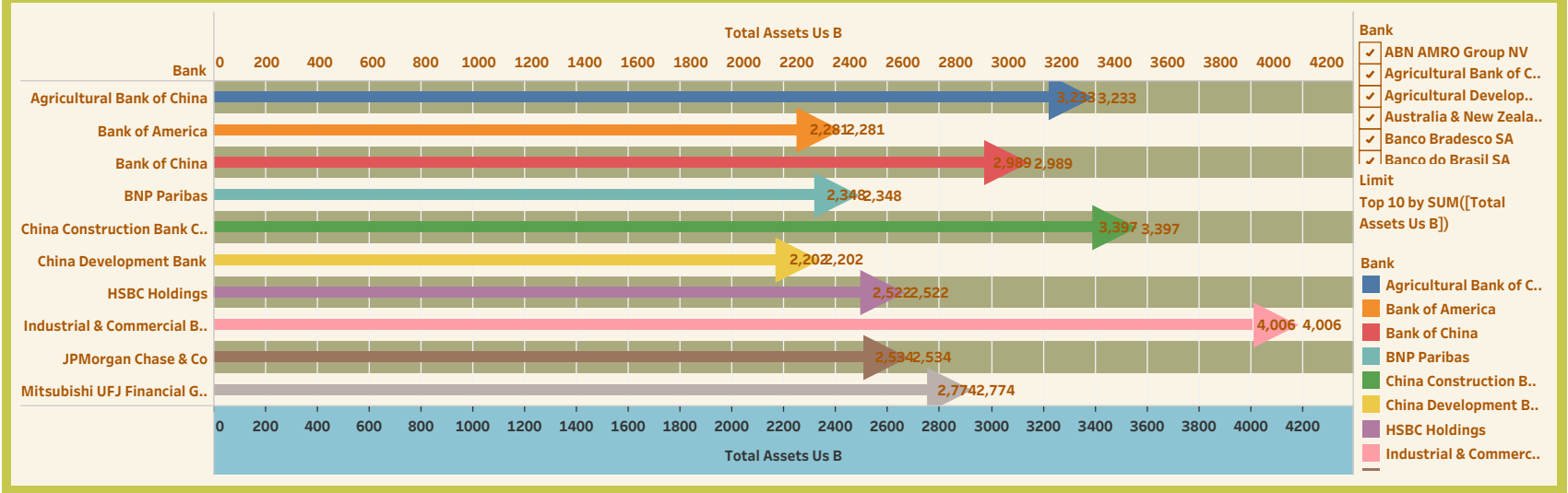


Country	Total Assets (US\$ B)
China	27,459
USA	12,868
Japan	11,122
France	8,725
UK	7,112



Story board

This graph explains me about the total asses..	Total assets of banks around world	Top Banks According To Country Based On ..	Top 10 Countries With Assets Proportion	Country With Total Asset Using Funnel C..	Total Assets Analysis According To Year An..
--	------------------------------------	--	---	---	--



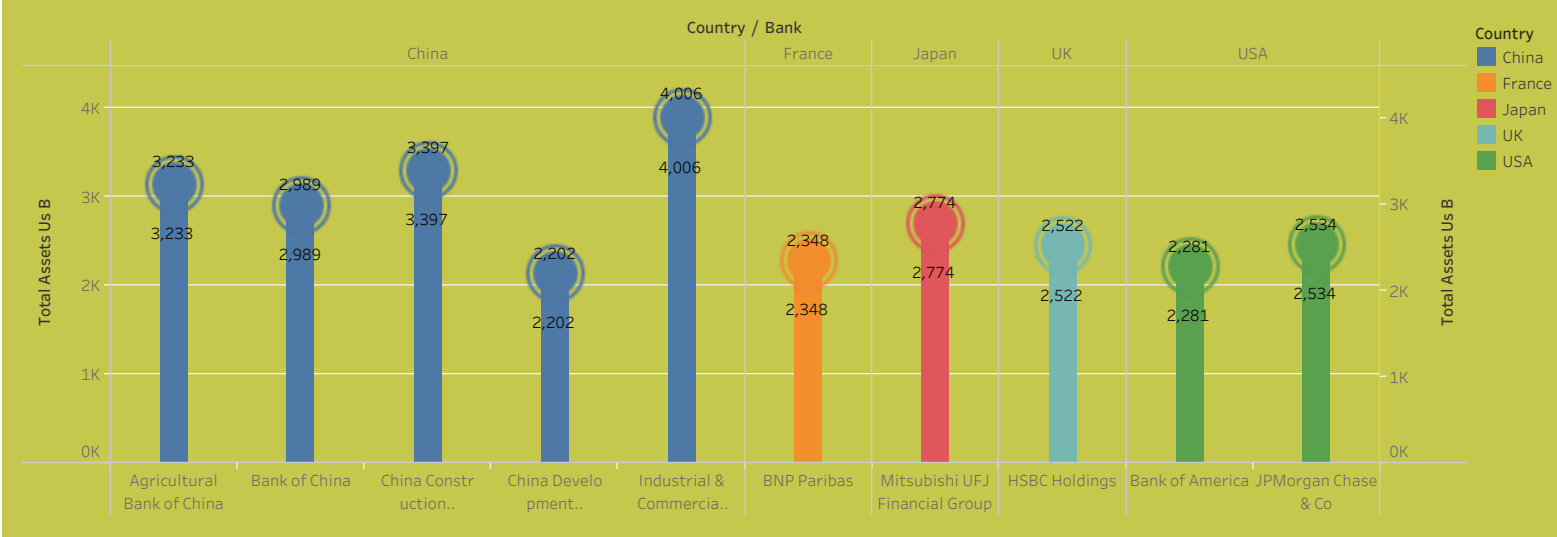
Story board

This graph explains me about the total asses..	Total assets of banks around world	Top Banks According To Country Based On ..	Top 10 Countries With Assets Proportion	Country With Total Asset Using Funnel C..	Total Assets Analysis According To Year An..
--	------------------------------------	--	---	---	--



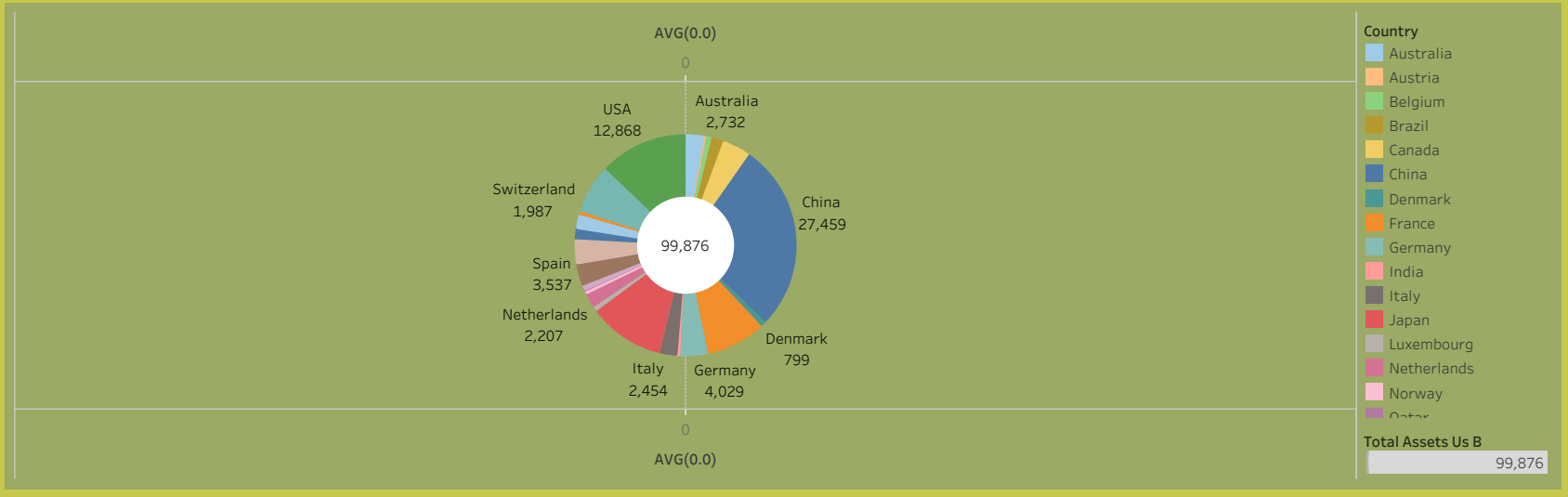
Story board

This graph explains me about the total asses..	Total assets of banks around world	Top Banks According To Country Based On ..	Top 10 Countries With Assets Proportion	Country With Total Asset Using Funnel C..	Total Assets Analysis According To Year An..
--	------------------------------------	--	---	---	--



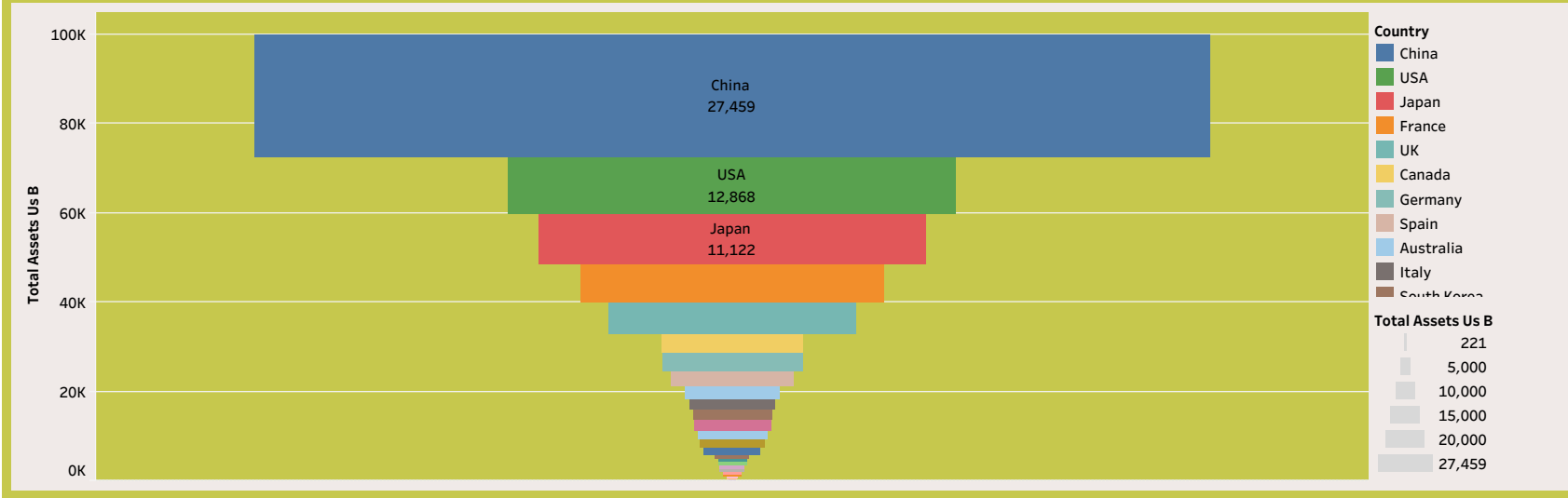
Story board

This graph explains me about the total asses..	Total assets of banks around world	Top Banks According To Country Based On ..	Top 10 Countries With Assets Proportion	Country With Total Asset Using Funnel C..	Total Assets Analysis According To Year An..
--	------------------------------------	--	---	---	--



Story board

- This graph explains me about the total asses..
- Total assets of banks around world
- Top Banks According To Country Based On ..
- Top 10 Countries With Assets Proportion
- Country With Total Asset Using Funnel C..
- Total Assets Analysis According To Year An..



Story board

This graph explains me about the total asses..

Total assets of banks around world

Top Banks According To Country Based On ..

Top 10 Countries With Assets Proportion

Country With Total Asset Using Funnel C..

Total Assets Analysis According To Year An..

