

Sales By Category Dashboard

At 76,381.39, California had the highest Sum of Profit and was 1,270.08% higher than Colorado, which had the lowest Sum of Profit at -6,527.86.

Category

All

State

All

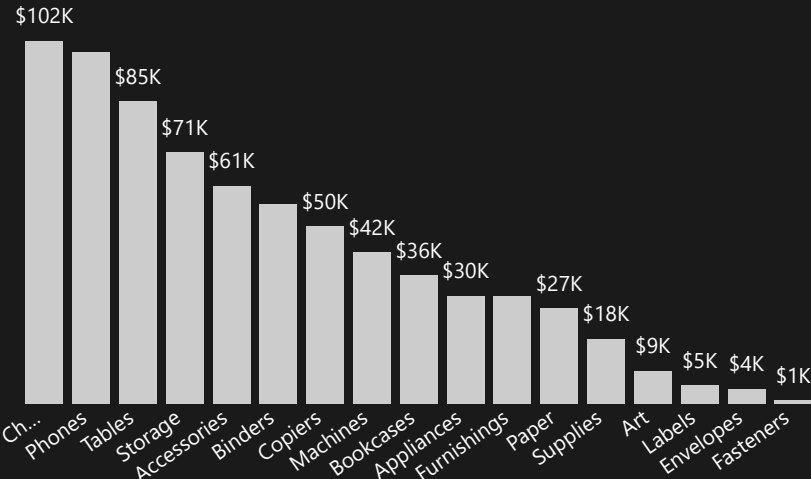
\$108.42K

Sum of Profit

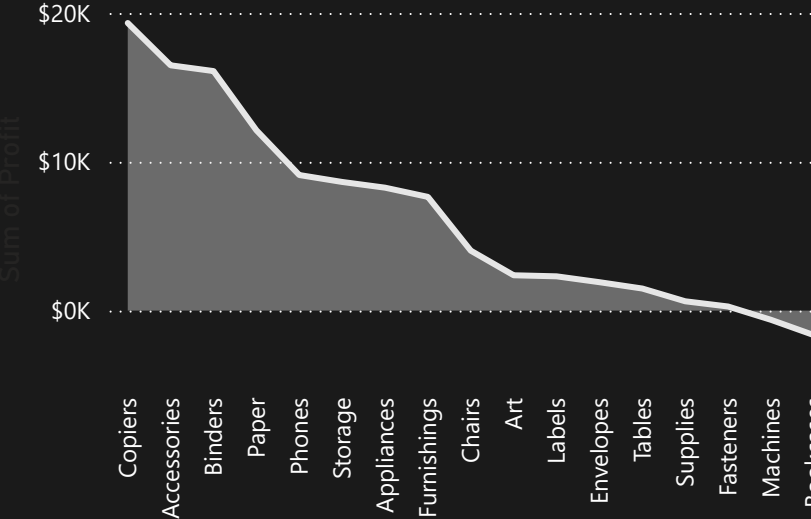
\$725.46K

Sum of Sales

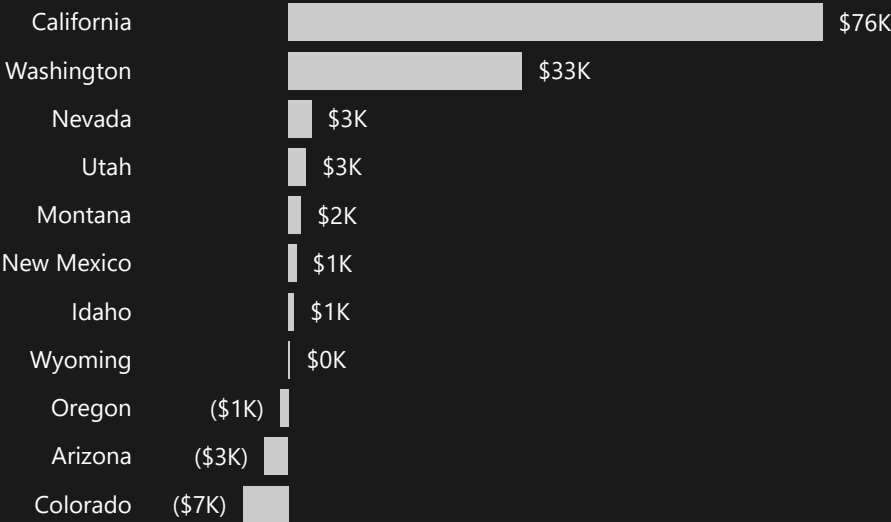
Sum of Sales by Category



Sum of Profit by Category



Sum of Profit by State



Product Name	Sum of Sales	Sum of Profit
Canon imageCLASS 2200 Advanced Copier	\$13,999.96	\$6,719.9808
High Speed Automatic Electric Letter Opener	\$13,100.24	\$524.0096
Global Troy Executive Leather Low-Back Tilter	\$10,019.6	\$626.225
Fellowes PB500 Electric Punch Plastic Comb Binding Machine with Manual Bind	\$8,134.336	\$3,050.376
GuestStacker Chair with Chrome Finish Legs	\$8,030.016	\$803.0016
Okidata MB760 Printer	\$7,834.4	\$881.37
Bretford Rectangular Conference Table Tops	\$7,710.665	\$180.5424
Logitech P710e Mobile Speakerphone	\$7,467.21	\$1,418.7699
Canon PC1060 Personal Laser Copier	\$6,719.904	\$2,267.9676
Hewlett Packard LaserJet 3310 Copier	\$6,239.896	\$2,183.9636
SAFCO Arco Folding Chair	\$5,744.96	\$646.308
Zebra GX420t Direct Thermal/Thermal Transfer Printer	\$5,521.88	\$621.2115
Samsung Galaxy Mega 6.3	\$5,375.872	\$403.1904
Apple iPhone 5	\$5,198.64	\$454.881
Toshiba e-STUDIO 2500	\$5,144.208	\$705.51
Total	\$1,16,241.877	\$21,577.3074