



MOBILE SALES  
DASHBOARD



Mobile Model  
All

Brand  
All

Payment Method  
All

MTD Report

Same Period Last  
Year

January

February

March

April

May

June

July

August

September

October

November

December

Total Sales

769M



Total Quantity Sold

19K



Total transactions

4K

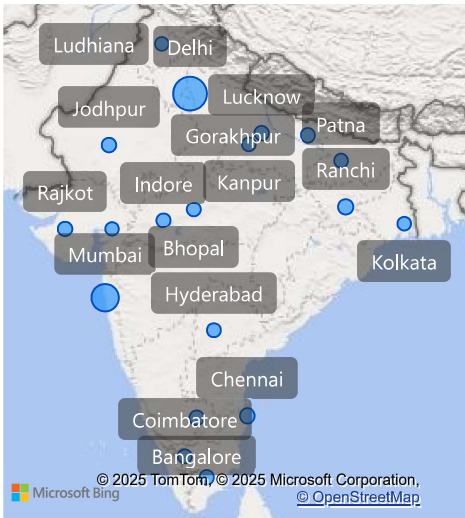


Average Price

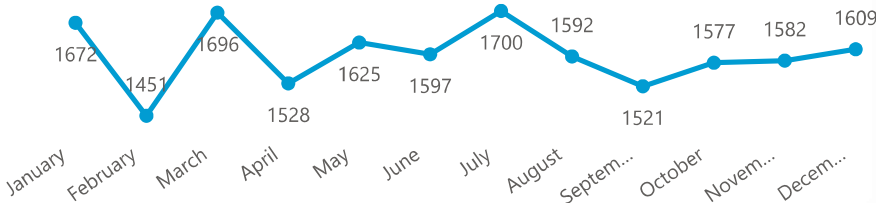
40.11K



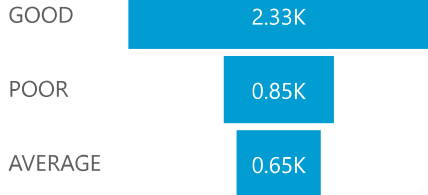
Total Sales by City



Total Quantity Sold by Month



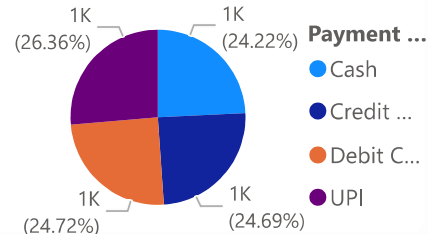
Customer Ratings



Total Sales by Mobile Model

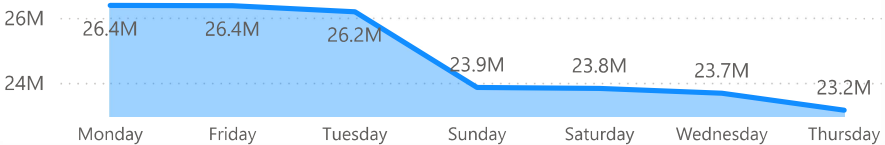


Transactions by Payment Method

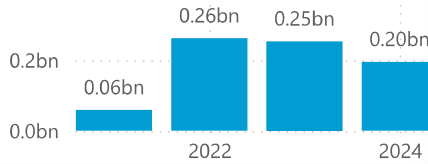


Brand	Total Sales	Transactions
Xiaomi	143,753,337	743
Vivo	150,078,428	766
OnePlus	153,719,439	768
Samsung	160,038,055	775
Apple	161,615,730	783
Total	769,204,988	3835

Total Sales by Day Name



Total Sales by Year





MOBILE SALES  
DASHBOARD



Mobile Model  
All

Brand  
All

Year  
2024

Dashboard

Same Period Last  
Year

Total Sales  
22M



Total Quantity Sold  
523



Total transactions  
105

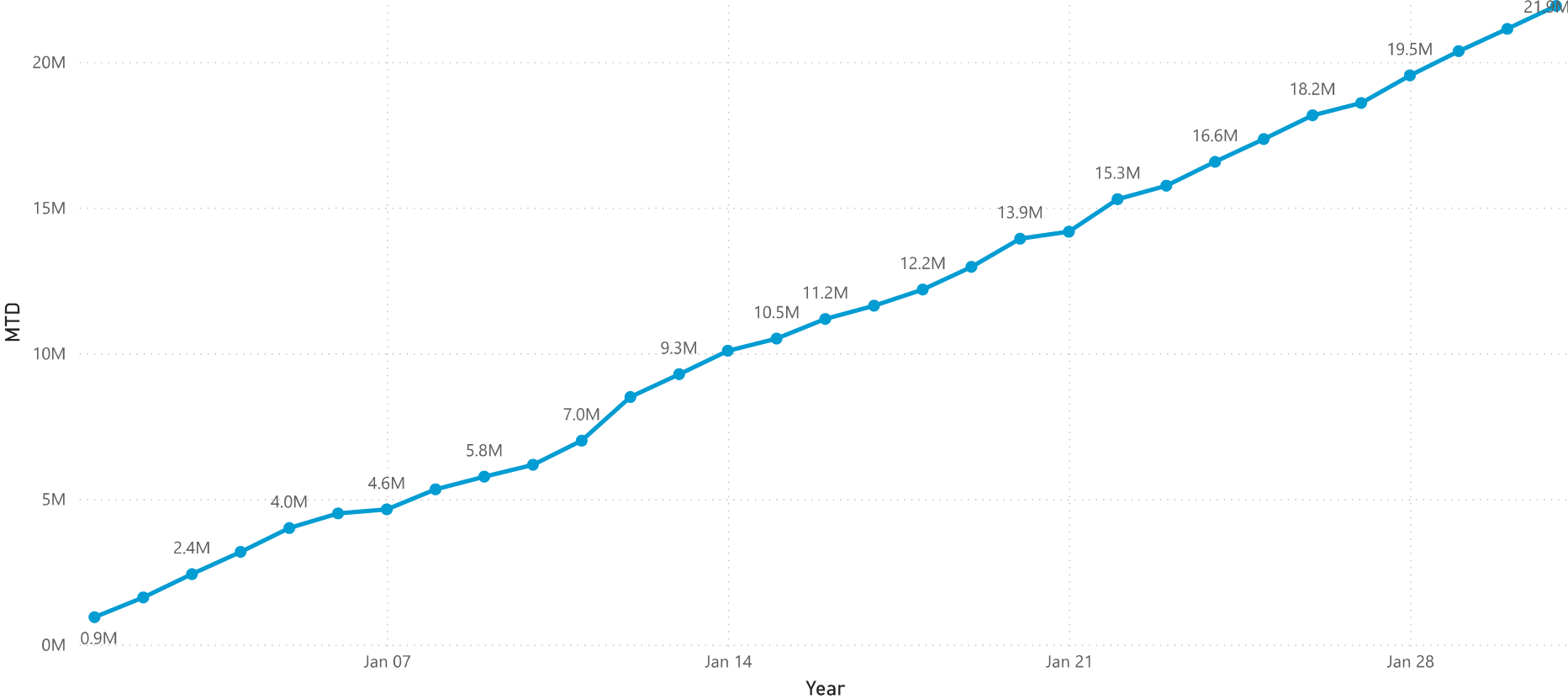


Average Price  
43.76K



MTD by Year, Quarter, Month and Day

- January
- February
- March
- April
- May
- June
- July
- August
- September
- October
- November
- December





MOBILE SALES  
DASHBOARD



Mobile Model  
All

Brand  
All

Year  
All

Dashboard

MTD Report

- January
- February
- March
- April
- May
- June
- July
- August
- September
- October
- November
- December

Total Sales  
**769M**

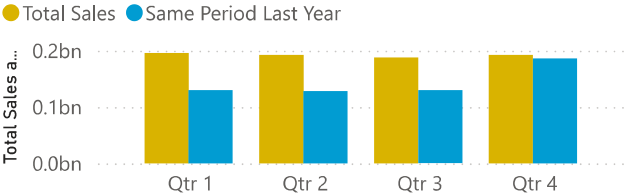
Total Quantity Sold  
**19K**

Total transactions  
**4K**

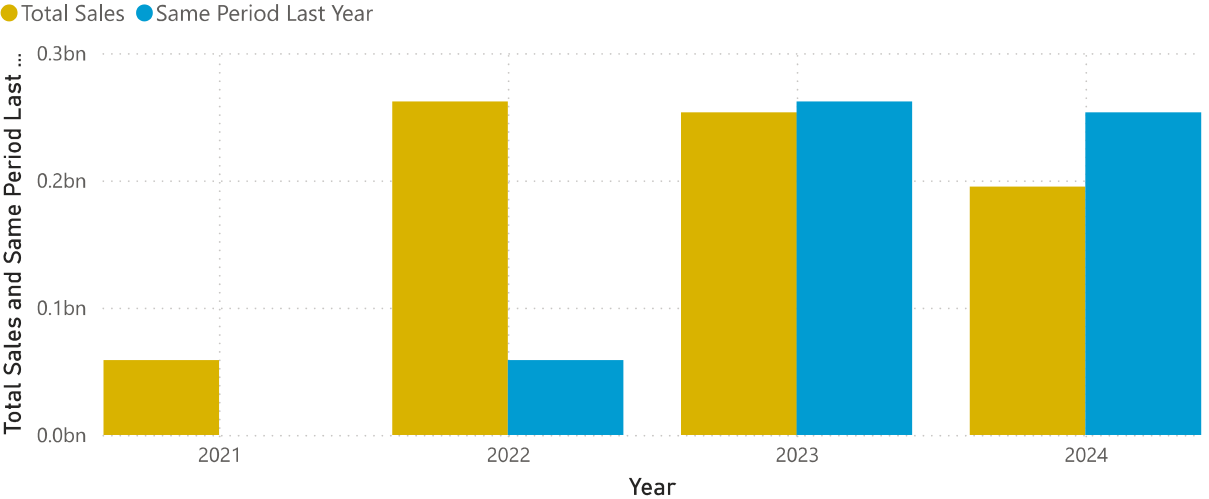
Average Price  
**40.11K**

Year	Quarter	Total Sales	Same Period Last Year
2021	Qtr 4	58,815,520	
2022	Qtr 1	66,946,186	
2022	Qtr 2	63,949,060	
2022	Qtr 3	66,594,369	
2022	Qtr 4	64,500,226	58,815,520.38
2023	Qtr 1	62,889,301	66,946,186.07
2023	Qtr 2	64,392,563	63,949,060.03
2023	Qtr 3	62,957,202	66,594,368.64
2023	Qtr 4	63,075,154	64,500,225.52
2024	Qtr 1	66,187,436	62,889,300.56
2024	Qtr 2	64,058,249	64,392,562.93
2024	Qtr 3	58,557,474	62,957,201.97
2024	Qtr 4	6,282,249	63,075,153.57
Total		769,204,988	574,119,579.67

Total Sales and Same Period Last Year by Quarter



Total Sales and Same Period Last Year by Year



Total Sales and Same Period Last Year by Year and Quarter

