



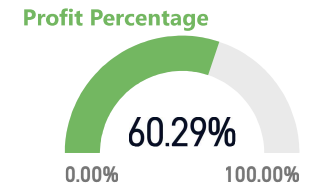
\$34M
Total sales

2M
Total boxes

6113
Total shipments

13.52M
Total cost

20.52M
Profit



Measure selector

Total sales

Total boxes

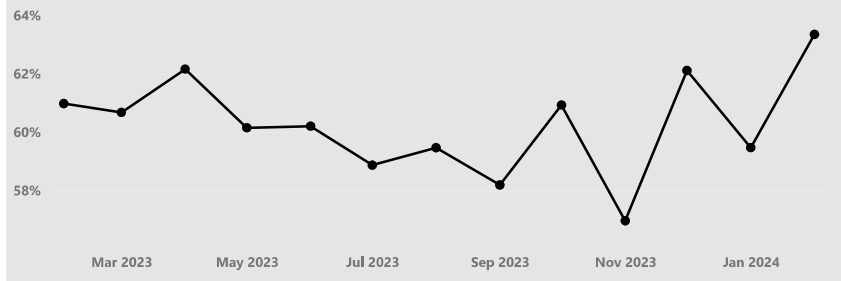
Total shipments

Total cost

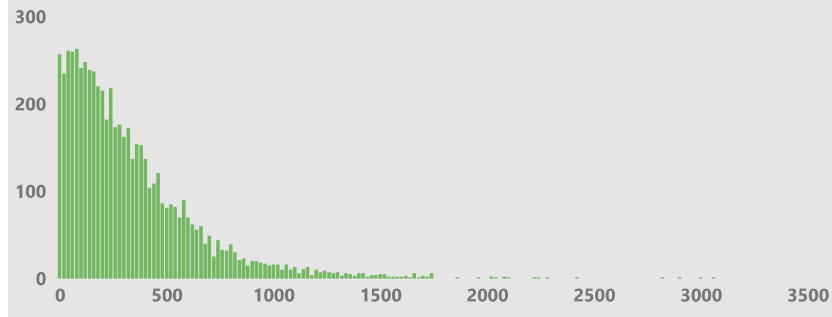
Profit

Profit...

Profit Percentage by Start of Month



Shipment Analysis



Sales person	Picture	Total sales	Profit Percentage	Profit	LBS %
Wilone O'Kielt		\$1,341K	59.67%	800K	13.64%
Van Tuxwell		\$1,377K	64.65%	890K	8.87%
Roddy Speechley		\$1,330K	60.67%	807K	8.64%
Rafaelita Blaksland		\$1,503K	63.81%	959K	8.24%
Oby Sorrel		\$1,400K	57.39%	803K	9.20%
Marney O'Brien		\$1,325K	66.71%	884K	13.48%
Mallorie Waber		\$1,266K	58.38%	739K	12.86%
Madelene Upcott		\$1,304K	53.91%	703K	9.68%
Kelci Walkden		\$1,518K	65.12%	988K	10.53%
Karlen McCaffrey		\$1,312K	57.36%	752K	9.24%
Kaine Padly		\$1,380K	61.21%	845K	10.93%
Jehu Rudeforth		\$1,388K	61.46%	853K	7.26%
Jan Morforth		\$1,372K	57.46%	789K	10.76%