



SAMPLE REPORT FOR MONITORING MACHINES

Oil Level Slicer



Temp Slicer



No.of Machines

1000

Temp Threshold
Analysis

215

Pressure Threshold
Analysis

643

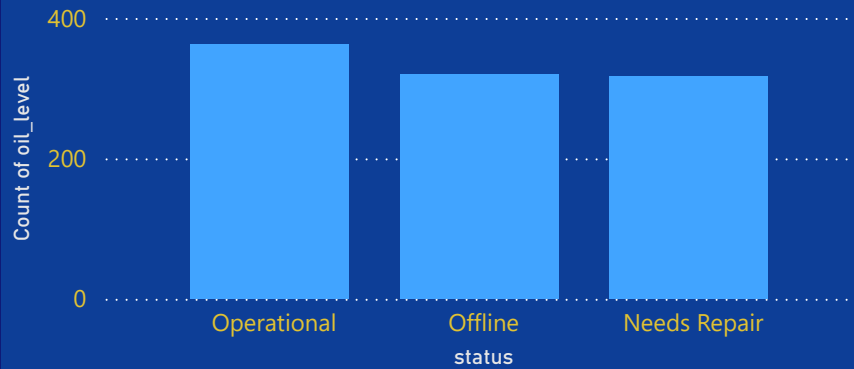
Vibration Threshold
Analysis

502

Oil Level Threshold
Analysis

92

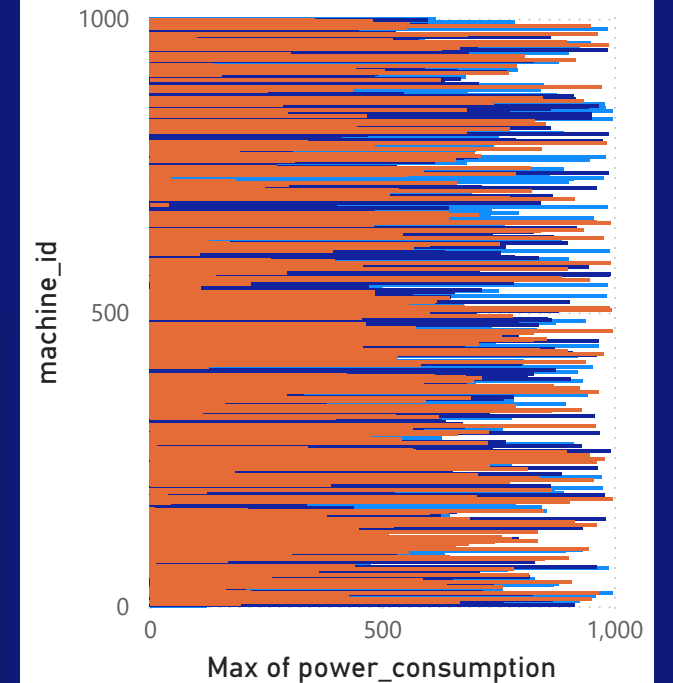
Count of oil_level by status



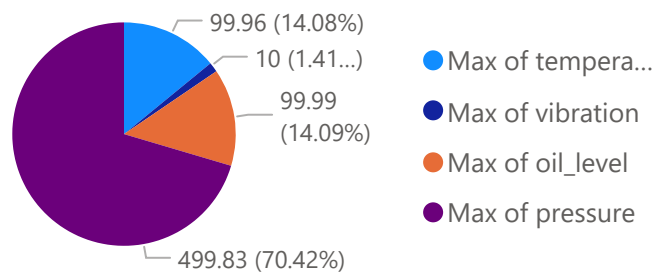
machine_id	temperature	pressure	oil_level	Sum of vibration
311	98.27	181.67	11.02	10.00
535	95.51	359.73	59.96	9.99
810	68.22	135.36	86.57	9.98
652	79.50	307.60	87.89	9.97
148	37.56	210.37	62.06	9.92
775	70.13	415.21	38.67	9.92
888	47.40	193.13	43.81	9.91
221	88.05	281.50	81.46	9.90
Total				5,032.51

Max of power_consumption by machine_id and location

location ● Area A ● Area B ● Area C



Max of temperature, Max of vibration, Max of oil_level and Max of pressure



Threshold Analysis

