



HOME PAGE

STATE VIEW

MARKET SHARE

state

All

maker

All

2022

2023

2024

Q1

Q2

Q3

Q4

2-Wheelers

4-Wheelers

PENETRATION RATE

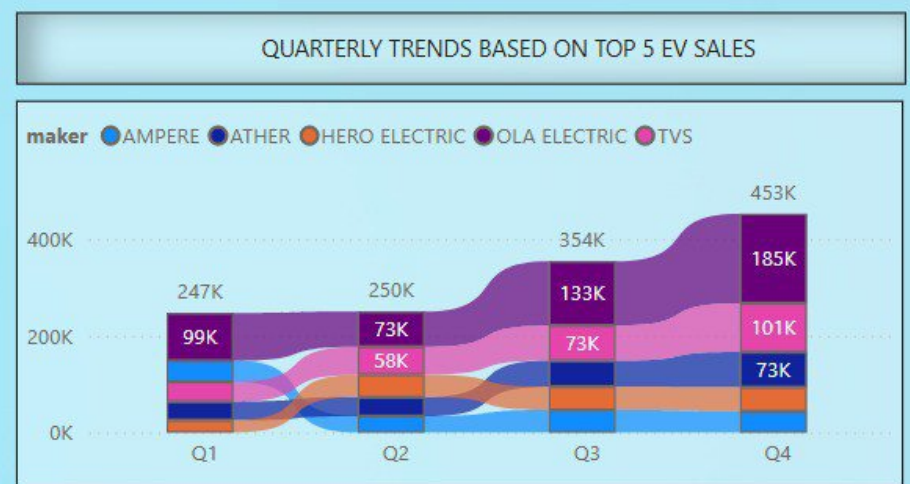
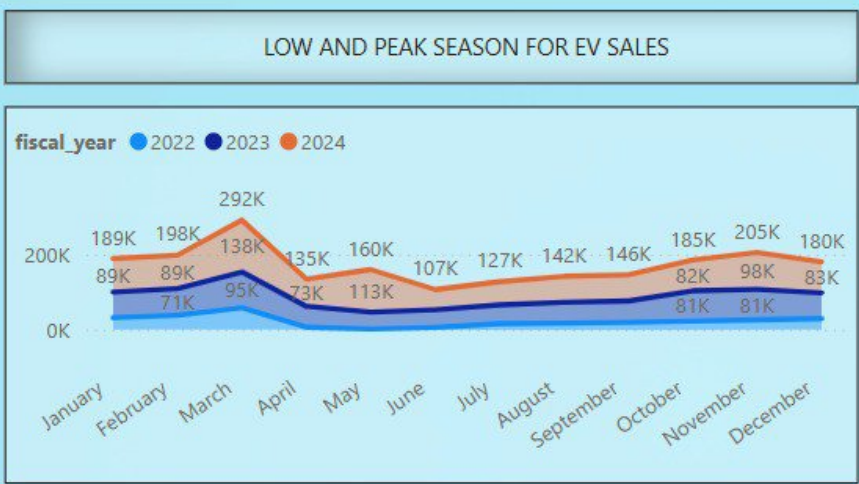
3.61%

RGR FOR 2022 VS 2024

324.92%

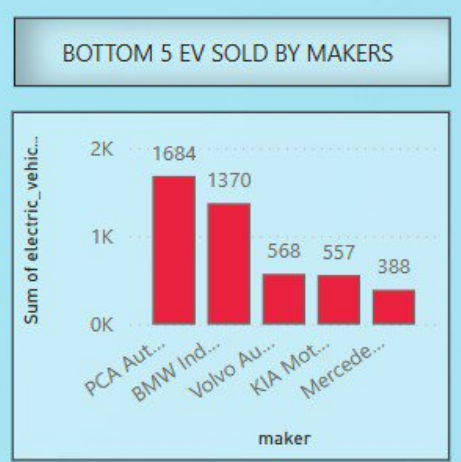
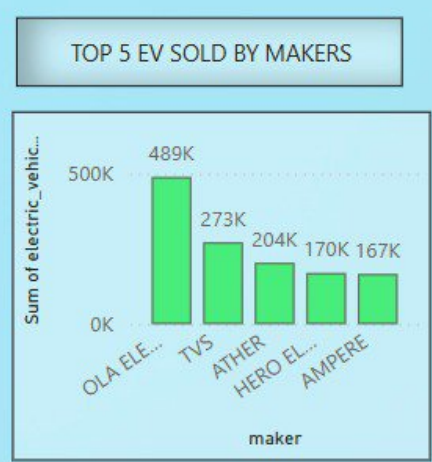
RGR FOR 2023 VS 2024

57.53%



CAGR FOR TOP 10 MAKERS

maker	ev_sold by makers	CAGR maker
TVS	272575	330.80%
Tata Motors	88935	94.71%
OTHERS	156471	77.89%
OLA ELECTRIC	489473	373.22%
OKINAWA	165231	-34.23%
Mahindra & Mahindra	41193	140.33%
HERO ELECTRIC	170394	-58.52%



CAGR = compound anual growth rate, PR = penetration rare , RGR = revenue growth rate