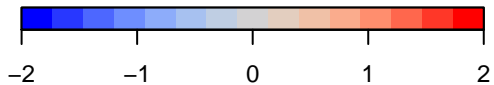
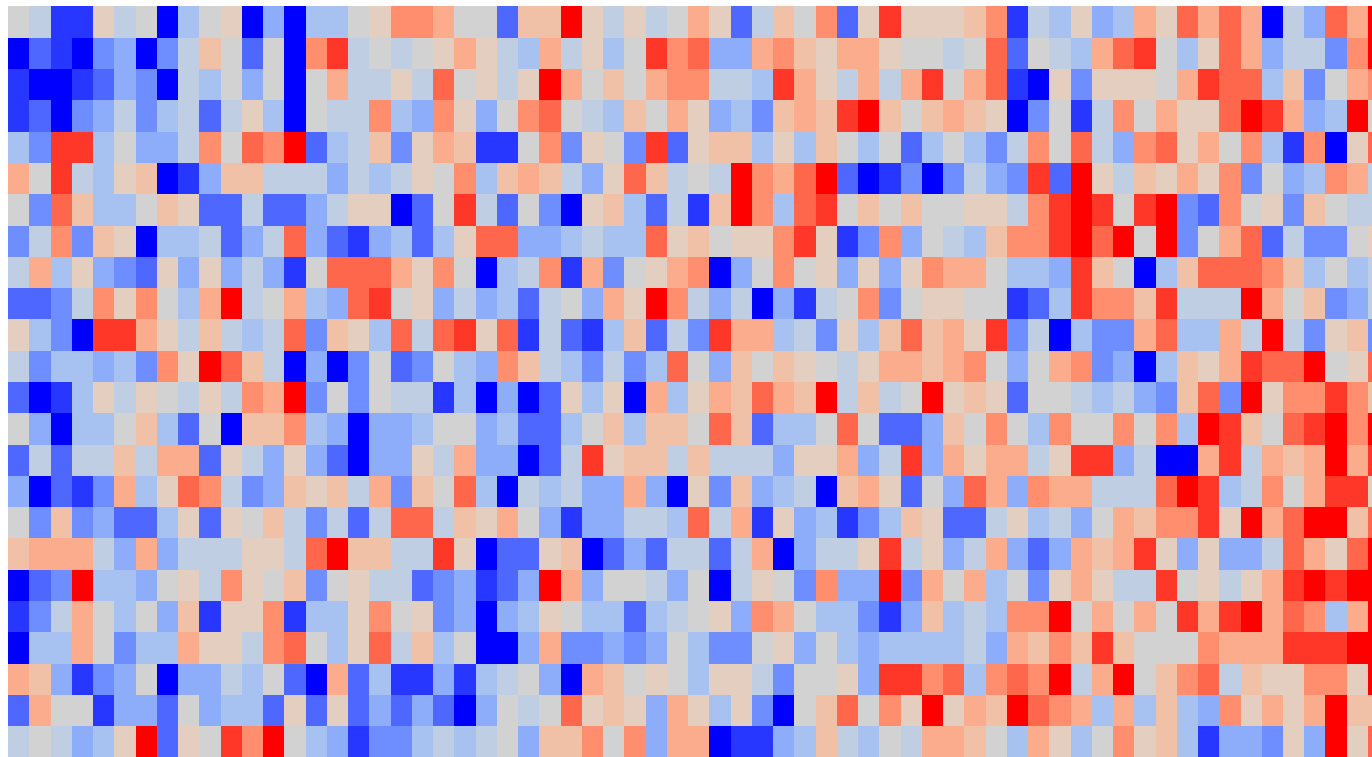
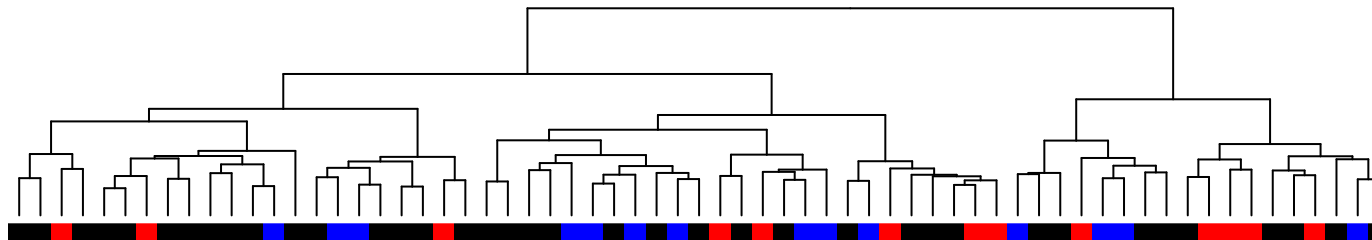


Color key



Low SSQ  
Mid SSQ  
High SSQ



cc\_cABR\_MatLab\_DR  
HF\_filteredcABR\_DR  
F1\_filteredcABR\_DR  
F0\_filteredcABR\_DR  
PeakO\_L  
Advantage\_index\_DR  
DDT\_both\_DR  
NEB  
W3A\_L\_DR  
DPOAE\_10k\_16k\_left\_DR  
LDL\_DR  
W1A\_L\_DR  
W5A\_L\_DR  
PTA\_3k\_6k\_left  
PTA\_500\_1k\_2k\_left  
W1L\_L  
PTA\_12k\_16k\_left  
QuickSIN\_Average\_SNRloss  
PeakV\_L  
W5L\_L  
W3L\_L  
DPOAE\_4k\_9k\_left\_DR  
DPOAE\_1k\_4k\_left\_DR  
Average\_ART\_left

56 62 89 91 110 68 83 105 65 41 50 58 73 42 92 45 63 94 74 49 88 90 99 46 55 104 76 85 100 59 96 86 43 71 52 70 98 54 53 48 102 107 81 101 47 82 57 66 84 72 69 97 78 44 75 60 95 93 103 108 51 106 67 61