

ECOMMERCE SALES ANALYSIS DASHBOARD

SALES



PROFIT

\$2,86,397.02



QUANTITY

37873



NO OF ORDERS

9994



PROFIT MARGIN

12.47%

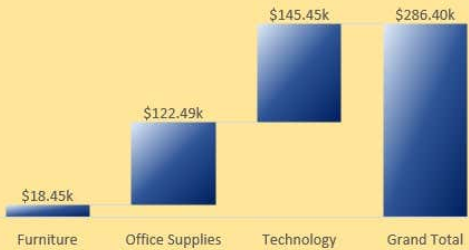


SALES AND PROFIT ANALYSIS

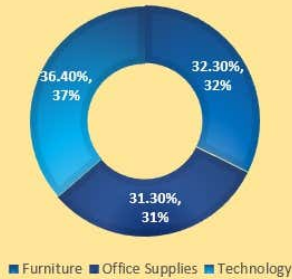
■ Sum of Profit ▲ Sum of Sales




CATEGORY WISE PROFIT



CATEGORY WISE SALES SHARE %





FILTERS

Year	Segment	Region
2011	Consumer	Central
2012	Corporate	East
2013	Home Office	South
2014		West