

# Credit Card Transaction Report

4

3

2

1

Week\_Start\_Date



All



55.32M

Sum of Revenue

7.84M

Sum of Interes...

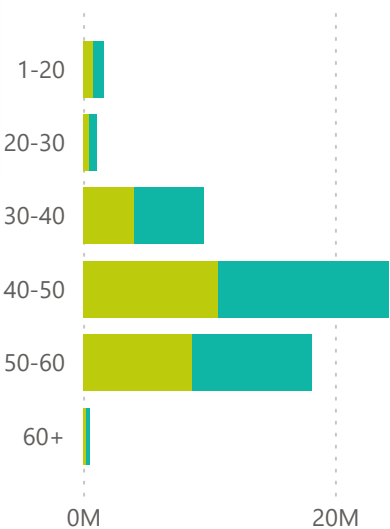
45M

Sum of Total\_T...


55.32M

Sum of Revenue

Revenue by Agegroup and Gender



Revenue by Gender



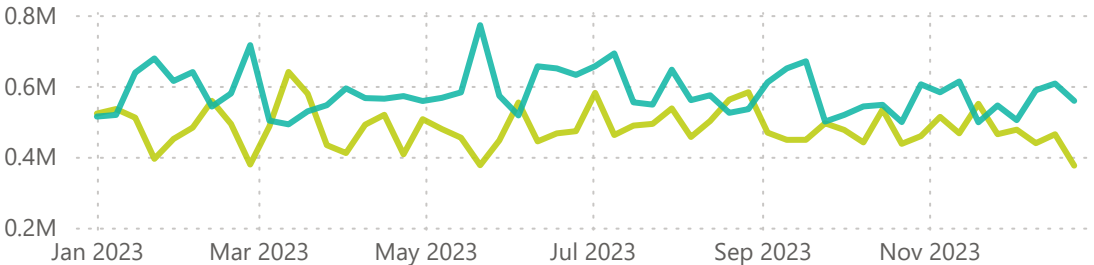
Silver

Blue

Gold

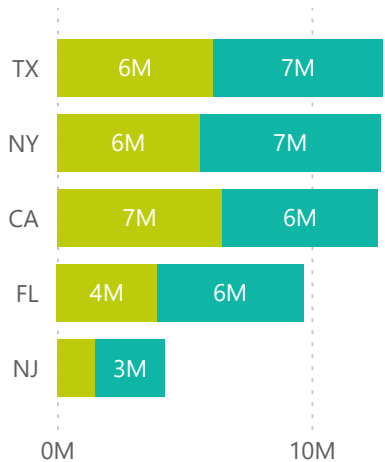
Platinum

Revenue by Year, Quarter, Month, Day and Gender

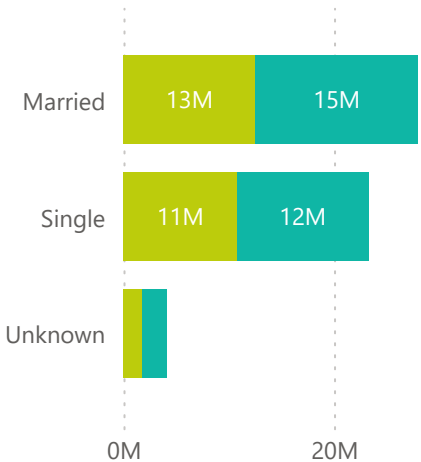


Card_Category	Sum of Revenue	Sum of Interest_Earned	Sum of Income
Blue	4,61,39,397.74	64,95,887.74	478817411
Silver	55,86,332.28	8,12,081.28	57970246
Gold	24,54,072.16	3,73,784.16	26457162
Platinum	11,35,608.05	1,61,629.05	12669620
Total	5,53,15,410.23	78,43,382.23	575914439

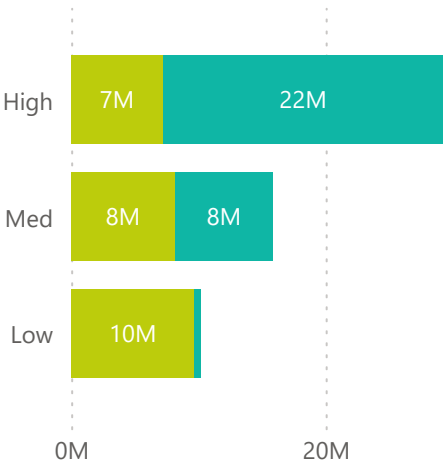
Top 5 States



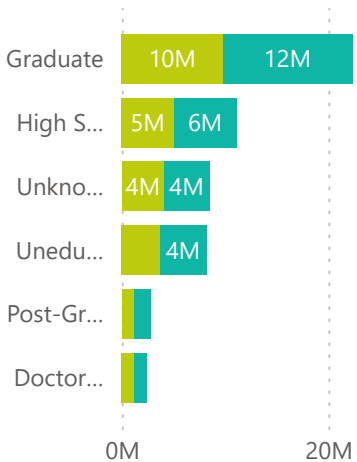
Revenue by Marital\_Status and Gender



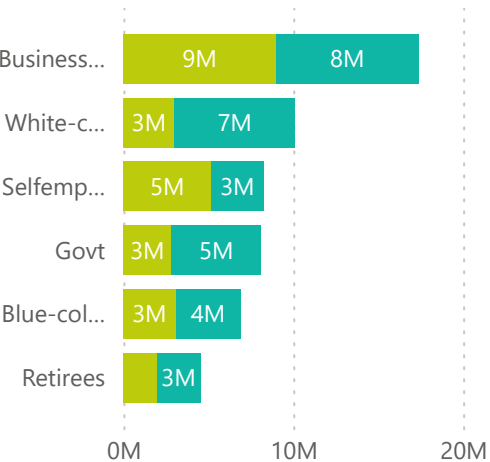
Revenue by Income\_group




Revenue by Education



Revenue by Customer\_Job and Gender



# Credit Card Transaction Report



Week\_Start\_Date

All

week_num2	current_week_revenue	Previous_week_revenue	wow_revenue
52	9,33,134.43	10,70,439.10	-0.13
51	10,70,439.10	10,26,549.11	0.04
50	10,26,549.11	9,80,152.37	0.05
49	9,80,152.37	10,08,776.60	-0.03
48	10,08,776.60	10,47,120.33	-0.04
47	10,47,120.33	10,78,915.24	-0.03
46	10,78,915.24	10,94,926.59	-0.01
45	10,94,926.59	10,63,063.37	0.03
44	10,63,063.37	9,34,631.07	0.14
43	9,34,631.07	10,80,205.07	-0.13
42	10,80,205.07	9,82,974.09	0.10
41	9,82,974.09	9,94,113.68	-0.01
40	9,94,113.68	9,94,184.42	0.00
39	9,94,184.42	11,17,637.54	-0.11
38	11,17,637.54	10,97,403.01	0.02
37	10,97,403.01	10,78,572.94	0.02
36	10,78,572.94	11,16,900.64	-0.03
35	11,16,900.64	10,85,576.37	0.03
34	10,85,576.37	10,74,740.72	0.01
33	10,74,740.72	10,15,951.26	0.06
32	10,15,951.26	11,82,651.53	-0.14
31	11,82,651.53	10,40,273.26	0.14
30	10,40,273.26	10,41,928.77	0.00
29	10,41,928.77	11,53,364.56	-0.10
28	11,53,364.56	12,36,294.67	-0.07
27	12,36,294.67	11,03,545.22	0.12
Total	9,33,134.43	10,70,439.10	-0.13

